

HR ANALYTICS DASHBOARD

Education
All

Employee Count

1,470

Attrition Count

237

Attrition Rate

16.12%

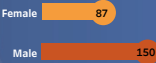
Active Employees

1,233

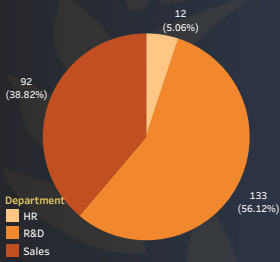
Avg. Age

37

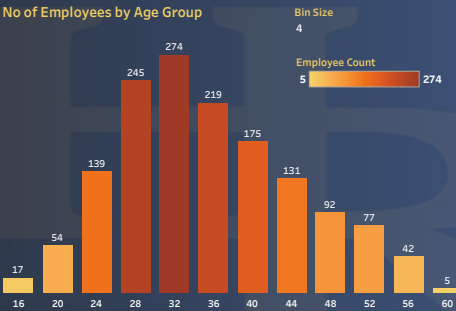
Attrition by Gender



Department wise Attrition



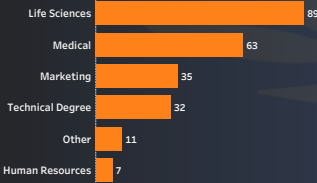
No of Employees by Age Group



Job Satisfaction Rating

Job Role	Job Satisfaction				Grand Total
	1	2	3	4	
Healthcare Representative	26	19	43	43	131
Human Resources	10	16	13	13	52
Laboratory Technician	56	48	75	80	259
Manager	21	21	27	33	102
Manufacturing Director	26	32	49	38	145
Research Director	15	16	27	22	80
Research Scientist	54	53	90	95	292
Sales Executive	69	54	91	112	326
Sales Representative	12	21	27	23	83
Grand Total	289	280	442	459	1,470

Education Field Fise Attrition



Attrition Rate by gender for different age group

