

# Current Health Expenditure Across Nations: A Comparative Analysis

Location

All

Region

All

Code

All

Year

All

Income

All

0.10

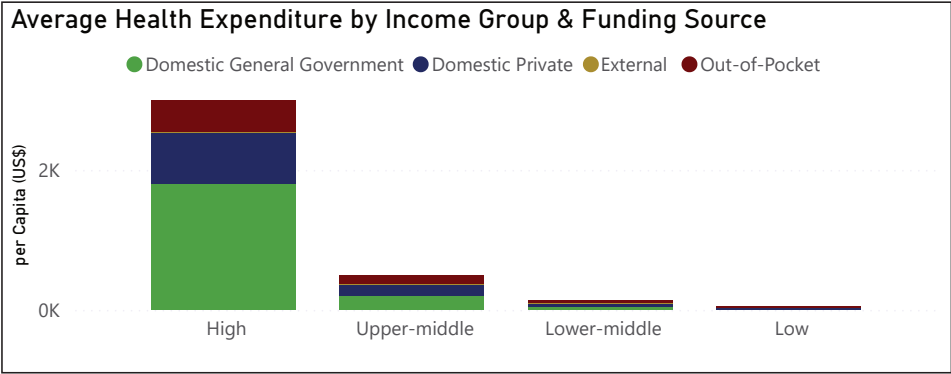
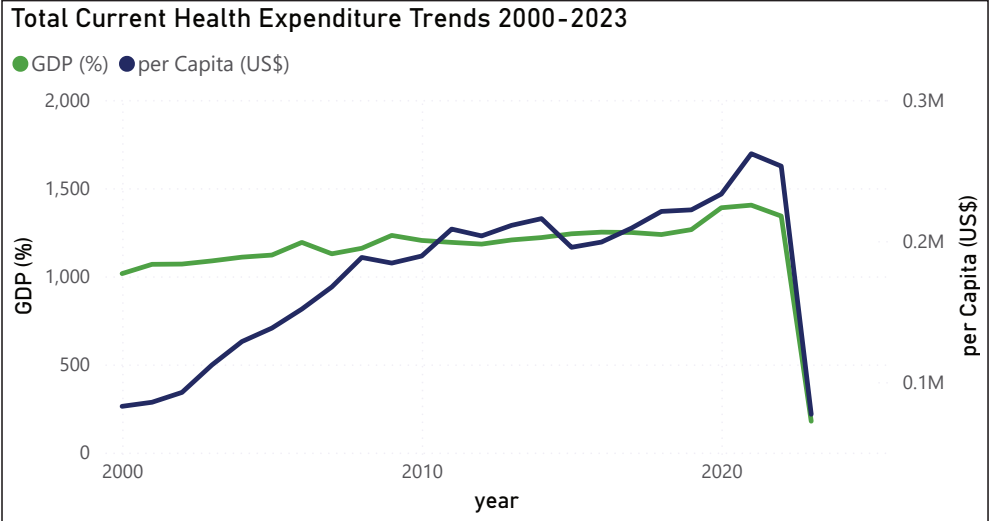
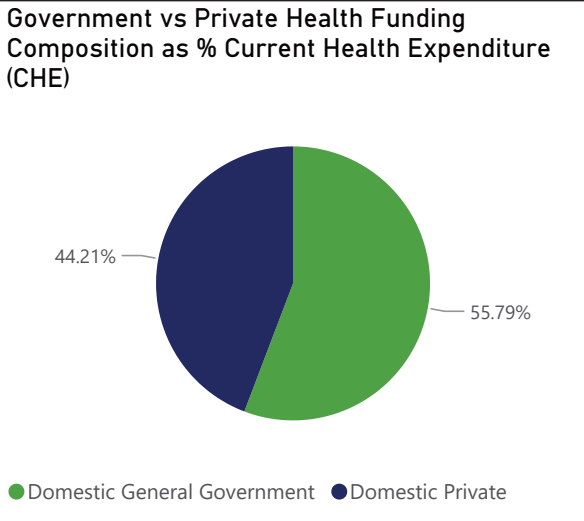
Health Expenditure Growth Rate (CAGR)

1.26

Public-Private Funding Ratio

1.00

Relative to Global Average



Country-Level Health Expenditure Comparison				
Location	Year	GDP (%)	per Capita (US\$)	
United States of America	2022	15.70	8,202.72	
Switzerland	2022	10.49	7,763.35	
Norway	2022	9.07	7,044.90	
Monaco	2022	4.22	6,820.90	
Luxembourg	2023	5.98	6,050.45	
Denmark	2023	9.77	5,441.31	
Sweden	2023	9.60	4,908.95	
Iceland	2023	8.75	4,784.12	
Total	2023	6.30	961.51	