



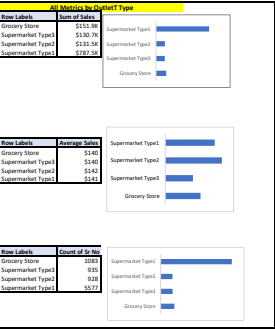

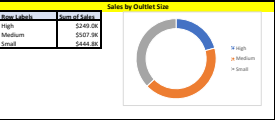
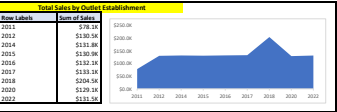
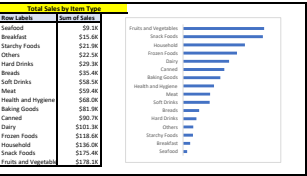
KPI's Requirements				
Sum of Sales	Running Sales	Number	Average of Rating	
1,000,000,000	140,000,000	80.0	5.00000000	
Total Sales	Avg Sales	No of Rg	Avg Rating	3.0
\$1,200,000	\$150,000	80.0	5.00000000	

Outlet Size	
High	
Medium	
Small	

Outlet Location Type	
Tier 1	
Tier 2	
Tier 3	



Item Type	
Baking Goods	
Breads	
Breakfast	
Canned	
Dairy	
Frozen Foods	
Fruits and Vegetables	
Hard Drinks	



FILTER PANEL

Outlet Size

High

Medium

Small

Outlet Location

Tier 1

Tier 2

Tier 3

Item Type

Meat

Others

Seafood

Snack Foods

Soft Drinks

Starchy Foods



\$1.20M
TOTAL SALES



8523
NO OF ITEMS



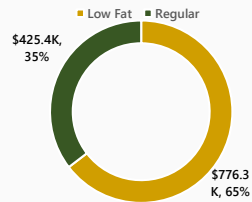
\$141
AVG SALES



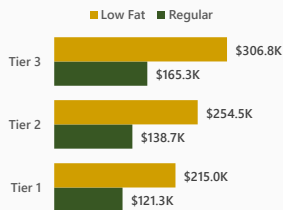
3.9
AVG RATING



FAT CONTENT



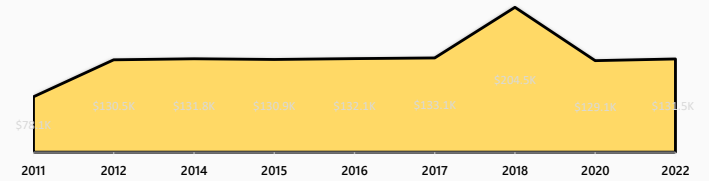
FAT BY OUTLET



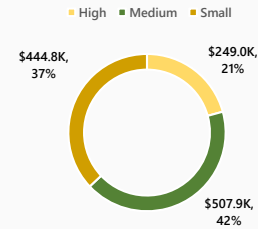
ITEM TYPE




OUTLET ESTABLISHMENT



OUTLET SIZE



OUTLET LOCATION



OUTLET TYPE

