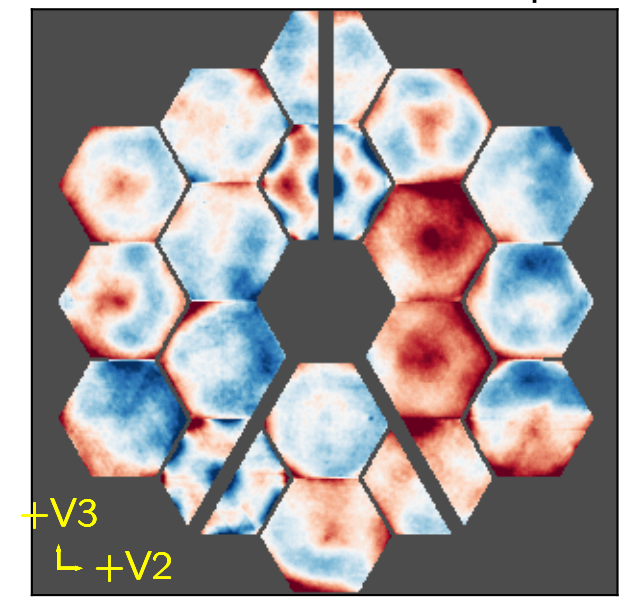



NIRISS, filter= F380M

Phase after
JWST Entrance Pupil




m

Phase after
OTE exit pupil




m

Phase after
NIRISS internal WFE at
 $V2V3=(-4.85,-11.64)'$, near
ISIM14




m

Intensity after
CLEARP



m

Intensity at NIRISS detector



arcsec

Calculation with 9 wavelengths (3.72161 - 3.93696 μm)