

# Pit Test Coverage Report

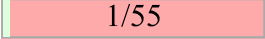
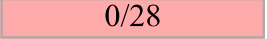
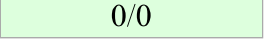
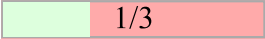
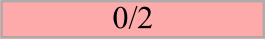
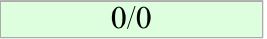
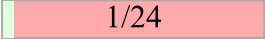
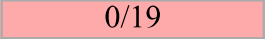
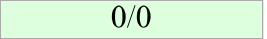
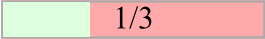
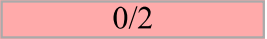
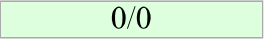
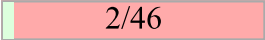
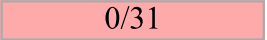
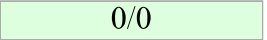
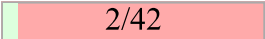
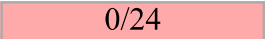
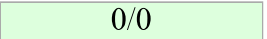
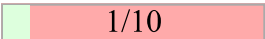
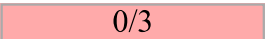
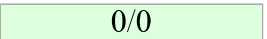
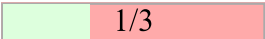
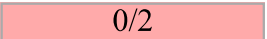
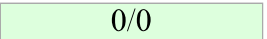
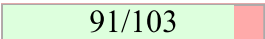
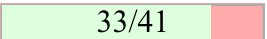
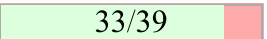
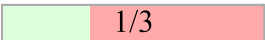
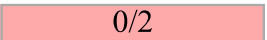
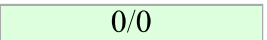
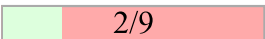
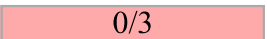
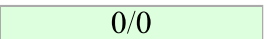
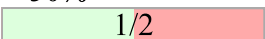
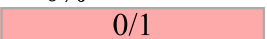
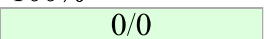
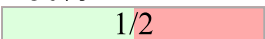
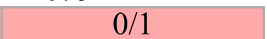
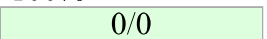
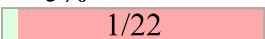
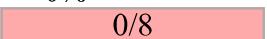
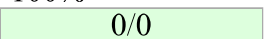
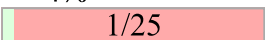
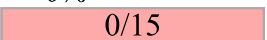
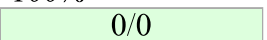
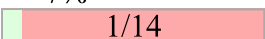
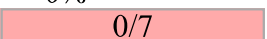
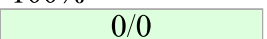
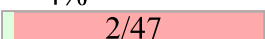
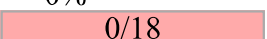
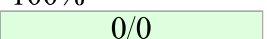
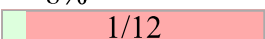
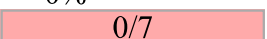
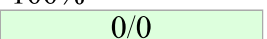
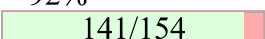
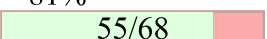
## Package Summary

net.originmobi.pdv.service

Number of Classes	Line Coverage	Mutation Coverage	Test Strength
38	31% <div><div></div><div>302/983</div></div>	18% <div><div></div><div>91/499</div></div>	72% <div><div></div><div>91/126</div></div>

## Breakdown by Class

Name	Line Coverage	Mutation Coverage	Test Strength
<a href="#">AjusteProdutoService.java</a>	3% <div><div></div><div>1/31</div></div>	0% <div><div></div><div>0/15</div></div>	100% <div><div></div><div>0/0</div></div>
<a href="#">AjusteService.java</a>	3% <div><div></div><div>1/38</div></div>	0% <div><div></div><div>0/18</div></div>	100% <div><div></div><div>0/0</div></div>
<a href="#">CaixaLancamentoService.java</a>	6% <div><div></div><div>2/33</div></div>	0% <div><div></div><div>0/19</div></div>	100% <div><div></div><div>0/0</div></div>
<a href="#">CaixaService.java</a>	1% <div><div></div><div>1/80</div></div>	0% <div><div></div><div>0/54</div></div>	100% <div><div></div><div>0/0</div></div>
<a href="#">CategoriaService.java</a>	29% <div><div></div><div>2/7</div></div>	0% <div><div></div><div>0/3</div></div>	100% <div><div></div><div>0/0</div></div>
<a href="#">CfopService.java</a>	50% <div><div></div><div>1/2</div></div>	0% <div><div></div><div>0/1</div></div>	100% <div><div></div><div>0/0</div></div>
<a href="#">CidadeService.java</a>	33% <div><div></div><div>1/3</div></div>	0% <div><div></div><div>0/2</div></div>	100% <div><div></div><div>0/0</div></div>
<a href="#">CstCsosnService.java</a>	50% <div><div></div><div>1/2</div></div>	0% <div><div></div><div>0/1</div></div>	100% <div><div></div><div>0/0</div></div>
<a href="#">CstService.java</a>	50% <div><div></div><div>1/2</div></div>	0% <div><div></div><div>0/1</div></div>	100% <div><div></div><div>0/0</div></div>
<a href="#">EmpresaParametrosService.java</a>	25% <div><div></div><div>1/4</div></div>	0% <div><div></div><div>0/1</div></div>	100% <div><div></div><div>0/0</div></div>
<a href="#">EmpresaService.java</a>	2% <div><div></div><div>1/53</div></div>	0% <div><div></div><div>0/23</div></div>	100% <div><div></div><div>0/0</div></div>
<a href="#">EnderecoService.java</a>	17% <div><div></div><div>2/12</div></div>	0% <div><div></div><div>0/5</div></div>	100% <div><div></div><div>0/0</div></div>
<a href="#">EstadoService.java</a>	50% <div><div></div><div>1/2</div></div>	0% <div><div></div><div>0/1</div></div>	100% <div><div></div><div>0/0</div></div>
<a href="#">FornecedorService.java</a>	84% <div><div></div><div>26/31</div></div>	13% <div><div></div><div>3/24</div></div>	16% <div><div></div><div>3/19</div></div>
<a href="#">GrupoService.java</a>	29% <div><div></div><div>2/7</div></div>	0% <div><div></div><div>0/3</div></div>	100% <div><div></div><div>0/0</div></div>
<a href="#">GrupoUsuarioService.java</a>	3% <div><div></div><div>1/36</div></div>	0% <div><div></div><div>0/19</div></div>	100% <div><div></div><div>0/0</div></div>
<a href="#">ImagemProdutoService.java</a>	3% <div><div></div><div>1/37</div></div>	0% <div><div></div><div>0/14</div></div>	100% <div><div></div><div>0/0</div></div>
<a href="#">PagamentoTipoService.java</a>	18% <div><div></div><div>2/11</div></div>	0% <div><div></div><div>0/5</div></div>	100% <div><div></div><div>0/0</div></div>
<a href="#">PagarParcelaService.java</a>	8% <div><div></div><div>1/13</div></div>	0% <div><div></div><div>0/8</div></div>	100% <div><div></div><div>0/0</div></div>

Name	Line Coverage	Mutation Coverage	Test Strength
<a href="#">PagarResultService.java</a>	2% 	0% 	100% 
<a href="#">PagarResultService.java</a>	33% 	0% 	100% 
<a href="#">ParcelaService.java</a>	4% 	0% 	100% 
<a href="#">PermissoesService.java</a>	33% 	0% 	100% 
<a href="#">PessoaService.java</a>	4% 	0% 	100% 
<a href="#">ProdutoService.java</a>	5% 	0% 	100% 
<a href="#">ReceberService.java</a>	10% 	0% 	100% 
<a href="#">RecebimentoParcelaService.java</a>	33% 	0% 	100% 
<a href="#">RecebimentoService.java</a>	88% 	80% 	85% 
<a href="#">RegimeTributarioService.java</a>	33% 	0% 	100% 
<a href="#">TelefoneService.java</a>	22% 	0% 	100% 
<a href="#">TipoAmbienteServer.java</a>	50% 	0% 	100% 
<a href="#">TituloTipoService.java</a>	50% 	0% 	100% 
<a href="#">TransferenciaService.java</a>	5% 	0% 	100% 
<a href="#">TributacaoRegraService.java</a>	4% 	0% 	100% 
<a href="#">TributacaoService.java</a>	7% 	0% 	100% 
<a href="#">UsuarioService.java</a>	4% 	0% 	100% 
<a href="#">VendaProdutoService.java</a>	8% 	0% 	100% 
<a href="#">VendaService.java</a>	92% 	81% 	81% 