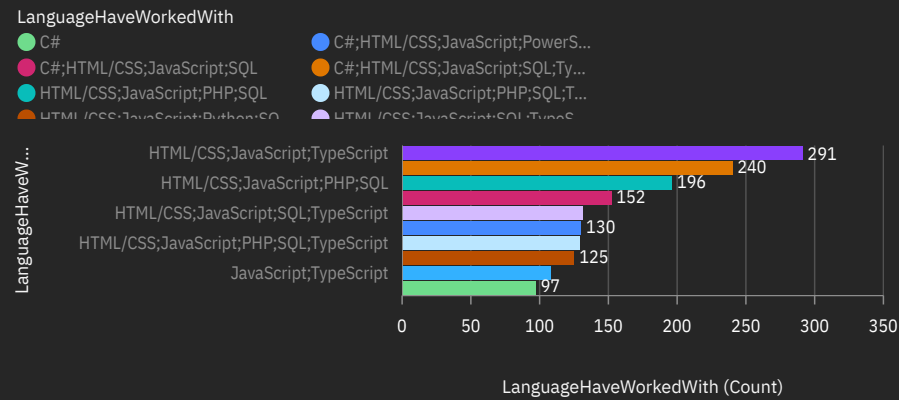
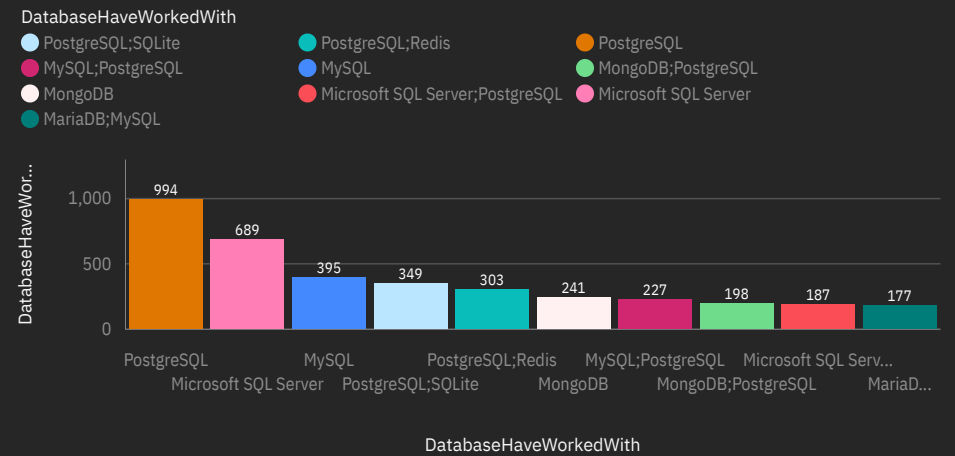


Current Technology Usage

Top 10 LanguageHaveWorkedWith



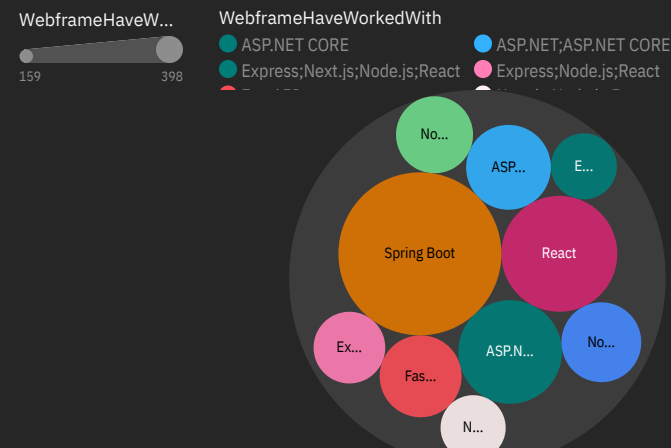
Top 10 DatabaseHaveWorkedWith



Top 10 PlatformHaveWorkedWith



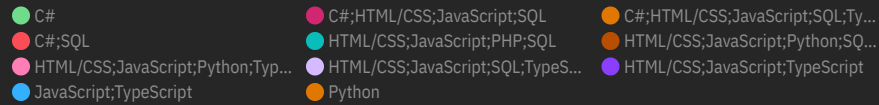
Top 10 WebFrameHaveWorkedWith



Future Technology Trend

Top 10 LanguageWantToWorkWith

LanguageWantToWorkWith



LanguageWantToWorkWith (Count)

Top 10 DatabaseWantToWorkWith

DatabaseWantToWorkWith





DatabaseWantToWorkWith

Top 10 PlatformWantToWorkWith

PlatformWantToW...

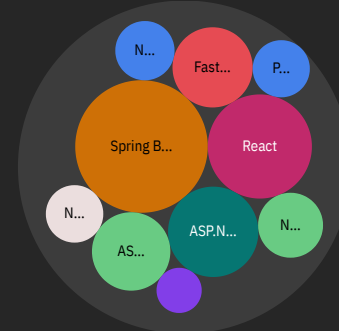
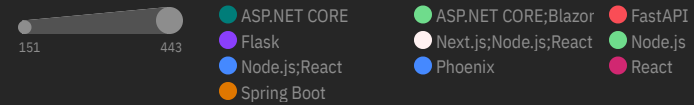
PlatformWantToW...



Top 10 WebframeWantToWorkWith

WebframeWantTo...

WebframeWantToWorkWith

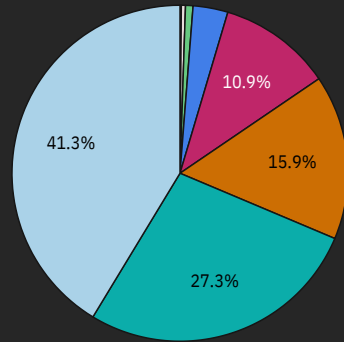


Demographics

Respondent distribution by Age

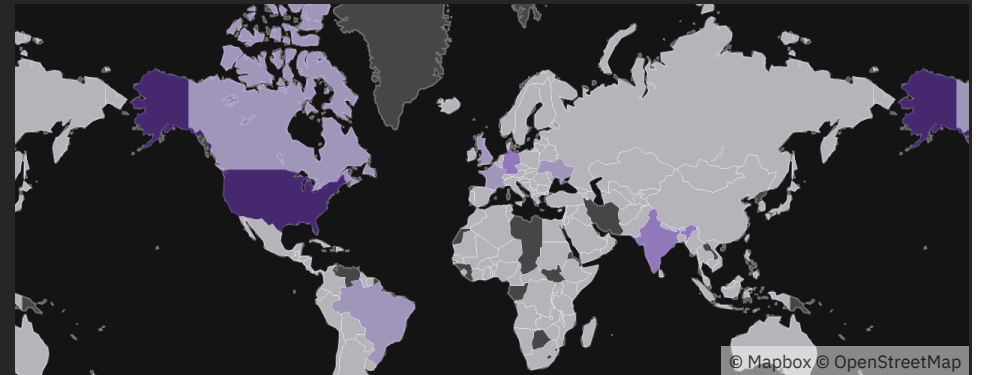
Age

- Prefer not to say
- 18-24 years old
- 65 years or older
- 35-44 years old
- Under 18 years old
- 25-34 years old
- 55-64 years old
- 45-54 years old

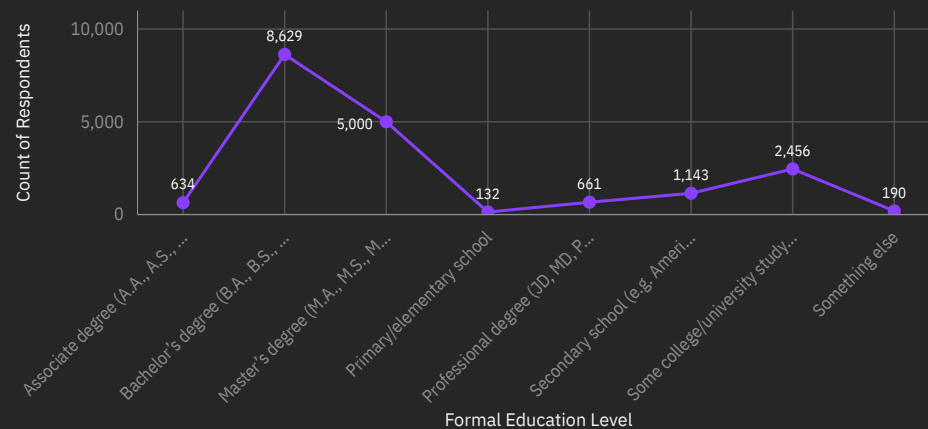


Respondent Count by Country

Country (Count)



Respondent distribution by Formal Education Level



Respondent Count by Age, classified by Education Level

EdLevel

- Associate degree (A.A., A.S., etc.)
- Primary/elementary school
- Some college/university study without degree
- Bachelor's degree (B.A., B.S., B.E., etc.)
- Professional degree (JD, MD, Ph.D., etc.)
- Something else
- Master's degree (M.A., M.S., M.En., etc.)
- Secondary school (e.g. American high school)

