



SUMMARY

OVERVIEW

DETAILS

grade

A

B

C

D

E

F

G

purpose

medical

moving

other

renewable\_energy

small business

## BANK LOAN REPORT | SUMMARY

Total Loan Applications

38.6K

MTD

4.3K

MoM

6.9%

Total Funded Amount

\$435.8

MTD

\$54.0

MoM

13.0

Total Amount Received

\$473.1

MTD

\$58.1

MoM

15.8

Avg Interest Rate

12.05

MTD

12.36

MoM

3.5%

Avg DTI

13.33

MTD

13.67

MoM

2.7%

GOOD LOAN ISSUED



Good Loan Total Applications

33.2K

Good Loan Funded Amount

\$370.2M

Good Loan Amount Received

\$435.8M

BAD LOAN ISSUED



Bad Loan Total Applications

5.3K

Bad Loan Funded Amount

\$65.5M

Bad Loan Amount Received

\$37.3M

LOAN APPLICATIONS

Fully Paid

32.1K

Charged Off

5.3K

Current

1.1K

FUNDED AMOUNT

\$351.4 M

\$65.5 M

\$18.9 M

AMOUNT RECEIVED

\$411.6 M

\$37.3 M

\$24.2 M

INTEREST RATE

11.64 %

13.88 %

15.10 %

DTI

13.17 %

14.00 %

14.00 %

Plot Area

Sheet3

Design Sheet

Summary Dashboard

Overview Dashboard

DATA

+



SUMMARY

OVERVIEW

DETAILS

grade

A

B

C

D

E

F

G

purpose

car

credit card

Debt consolidation

educational

home improvement

## BANK LOAN REPORT | OVERVIEW

Total Loan Applications

38.6K

MTD

4.3K

MoM

6.9%

Total Funded Amount

\$435.8

MTD

\$54.0

MoM

13.0

Total Amount Received

\$473.1

MTD

\$58.1

MoM

15.8

Avg Interest Rate

12.05

MTD

12.36

MoM

3.5%

Avg DTI

13.33

MTD

13.67

MoM

2.7%

Total Loan Applications by Month



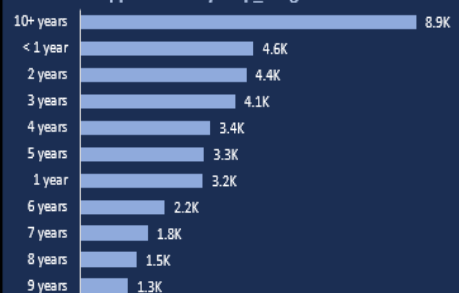
Total Loan Applications by State



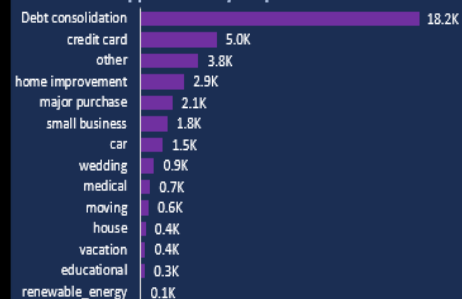
Total Loan Applications by Term



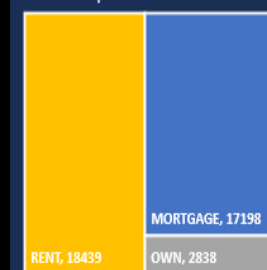
Total Loan Applications by Emp\_Length



Total Loan Applications by Purpose



Total Loan Applications by Home Ownership



Sheet3

Design Sheet

Summary Dashboard

Overview Dashboard

DATA

+