

# LOK SABHA ELECTIONS 2024 ANALYSIS REPORT

The project contains a detailed analysis of the 2024 Indian general elections, including visual representations of key electoral data. It mainly covers various aspects such as voter turnout, party performance, seat projections, and state-wise analysis. It also includes comparative charts or tables showing polling trends, vote share distribution among major political parties like the NDA and the INDIA alliance, and possible outcomes based on different opinion polls.



LOK SABHA  
ELECTIONS  
RESULT  
ANALYSIS  
2024

Alliance

All

Party

All

State

All

City

All

Total Constituencies

543



NATIONAL DEMOCRATIC  
ALLIANCE(NDA)

Total Votes

292

▼ 17.75%

BJP Votes

240

▼ 20.79%

Vs. 2019 elections



INDIAN NATIONAL  
ALLIANCE

Total Votes

233

▲ 156.04%

Congress Votes

99

▲ 90.38%

Vs. 2019 elections

Others

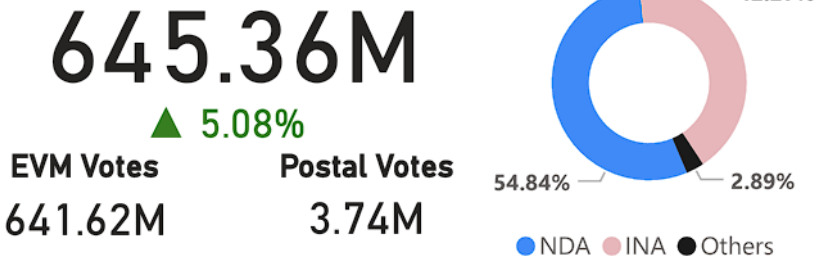
Total Votes

18

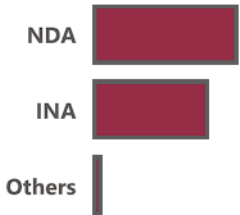
▼ 81.44%

Vs. 2019 elections

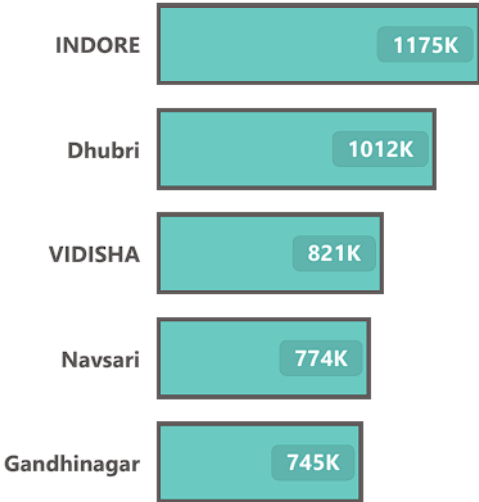
Total no. of Votes



%of Vote Share



Top 5 constituencies by Margin



Constituency	State	Winning Candidate	Winning Pa
Hingoli	Maharashtra	AASHTIKAR PATIL NAGESH BAPURAO	Shiv Sena (U
BARAMULLA	Jammu and Kashmir	ABDUL RASHID SHEIKH	Independent
Aurangabad	Bihar	ABHAY KUMAR SINHA	Rashtriya Jan
Tamluk	West Bengal	ABHIJIT GANGOPADHYAY	Bharatiya Jan
Diamond harbour	West Bengal	ABHISHEK BANERJEE	All India Trin



LOK SABHA  
ELECTIONS  
RESULT  
ANALYSIS  
2024

Alliance

All

Winning Party

All

State

All

City

All

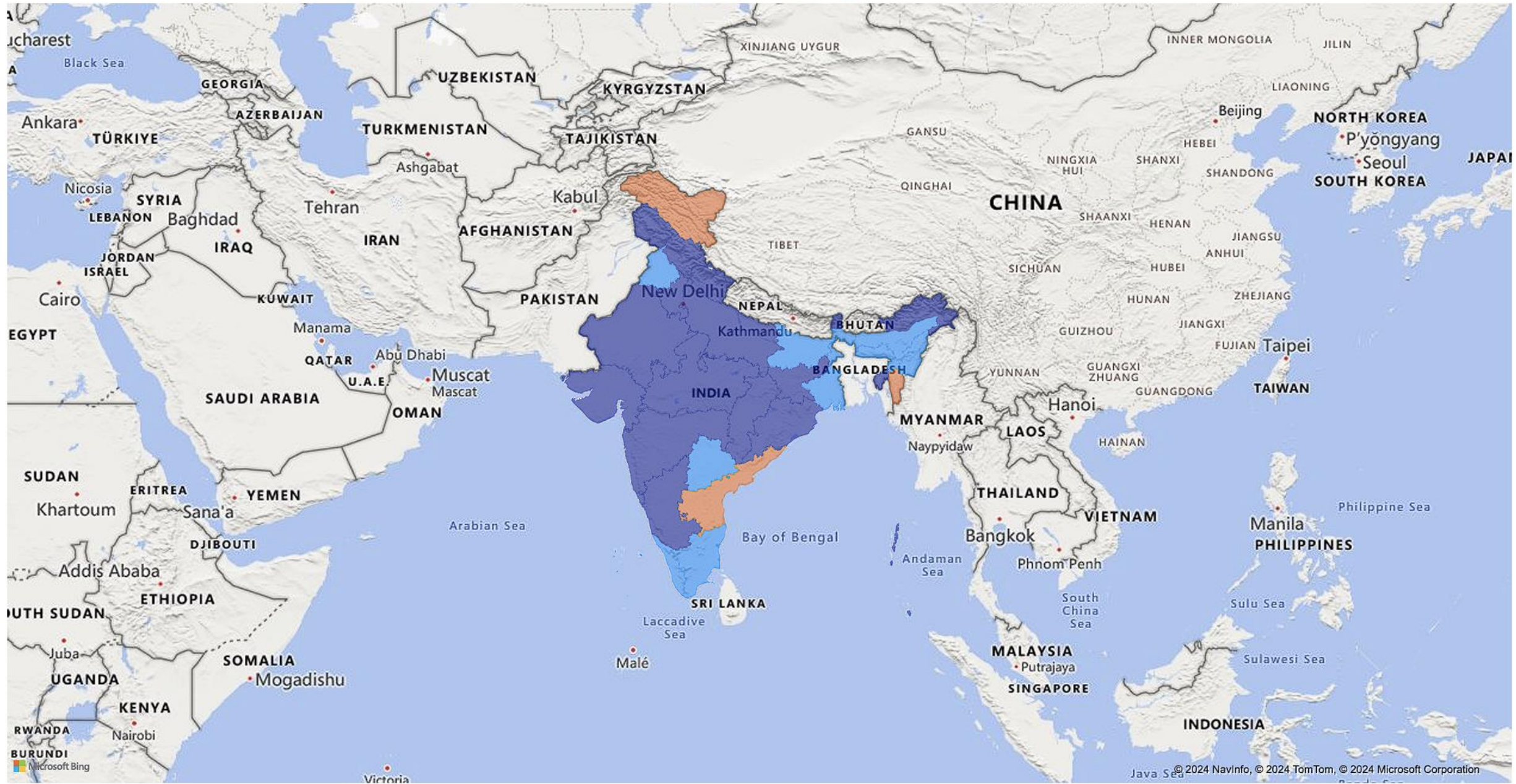
Party

All

Constituency	State	Candidate	Party	Votes received	Vote Share	Winning Candidate
Adilabad	Telangana	ATHRAM SAKKU	Bharat Rashtra Samithi	137300	11.11	GODAM NAGESH
Adilabad	Telangana	ATHRAM SUGUNA	Indian National Congress	477516	38.65	GODAM NAGESH
Adilabad	Telangana	BUKYA JAIVANTH RAO	Independent	6446	0.52	GODAM NAGESH
Adilabad	Telangana	CHAVAN SUDHARSHAN	Anna YSR Congress Party	4644	0.38	GODAM NAGESH
Adilabad	Telangana	GANGADEVI MESRAM	Dharma Samaj Party	3468	0.28	GODAM NAGESH
Adilabad	Telangana	GEDAM. SAGAR	India Praja Bandhu Party	1545	0.13	GODAM NAGESH
Adilabad	Telangana	GODAM NAGESH	Bharatiya Janata Party	568168	45.98	GODAM NAGESH
Adilabad	Telangana	KODAPA VAMAN RAO	Gondwana Dandkaranya Party	1685	0.14	GODAM NAGESH
Adilabad	Telangana	MALOTHU SYAMLAL NAYAK	Alliance of Democratic Reforms Party	7499	0.61	GODAM NAGESH
Adilabad	Telangana	MESRAM JANGUBAPU	Bahujan Samaj Party	6744	0.55	GODAM NAGESH
Adilabad	Telangana	N. TIRUPATI	Vidhyarthula Rajakiya Party	2292	0.19	GODAM NAGESH
Adilabad	Telangana	NOTA	None of the Above	11762	0.95	GODAM NAGESH
Adilabad	Telangana	RATHOD SUBASH	Independent	6528	0.53	GODAM NAGESH
Agra	Uttar Pradesh	AMBEDAKARI HASANURAM AMBEDAKARI	Independent	933	0.08	PROF S P SINGH
Agra	Uttar Pradesh	ARAM SINGH	Peoples Party of India (Democratic)	4143	0.37	PROF S P SINGH
Agra	Uttar Pradesh	CHANDRA PAL	Adarsh Samaj Party	643	0.06	PROF S P SINGH
Agra	Uttar Pradesh	JITENDRA GAUTAM	Lokpriya Rashtrawadi Party	782	0.07	PROF S P SINGH
Agra	Uttar Pradesh	KULDEEP KUMAR	Bharatiya Kisan Parivartan Party	2002	0.18	PROF S P SINGH
Agra	Uttar Pradesh	MAHENDRA SINGH	Independent	1785	0.16	PROF S P SINGH
Agra	Uttar Pradesh	NOTA	None of the Above	7014	0.62	PROF S P SINGH
Agra	Uttar Pradesh	POOJA	Independent	1370	0.12	PROF S P SINGH
Agra	Uttar Pradesh	POOJA AMROHI	Bahujan Samaj Party	176474	15.70	PROF S P SINGH
Agra	Uttar Pradesh	PROF S P SINGH BAGHEL	Bharatiya Janata Party	599397	53.34	PROF S P SINGH
Agra	Uttar Pradesh	SARVESH KUMAR	Bharatiya Majdoor Janta Party	1133	0.10	PROF S P SINGH
Agra	Uttar Pradesh	SURESH CHAND KARDAM	Samajwadi Party	328103	29.20	PROF S P SINGH
Ahmedabad East	Gujarat	BRIJESH SHARMA	Independent	4526	0.40	HASAMUKHBHAI
Ahmedabad East	Gujarat	CHAUHAN MOHAMADFARUK AHEMADHASANBHAI	Independent	778	0.07	HASAMUKHBHAI
Ahmedabad East	Gujarat	DASHARATHRBHAI KANTILAL PANCHAL	Independent	1480	0.13	HASMIKHBHAI

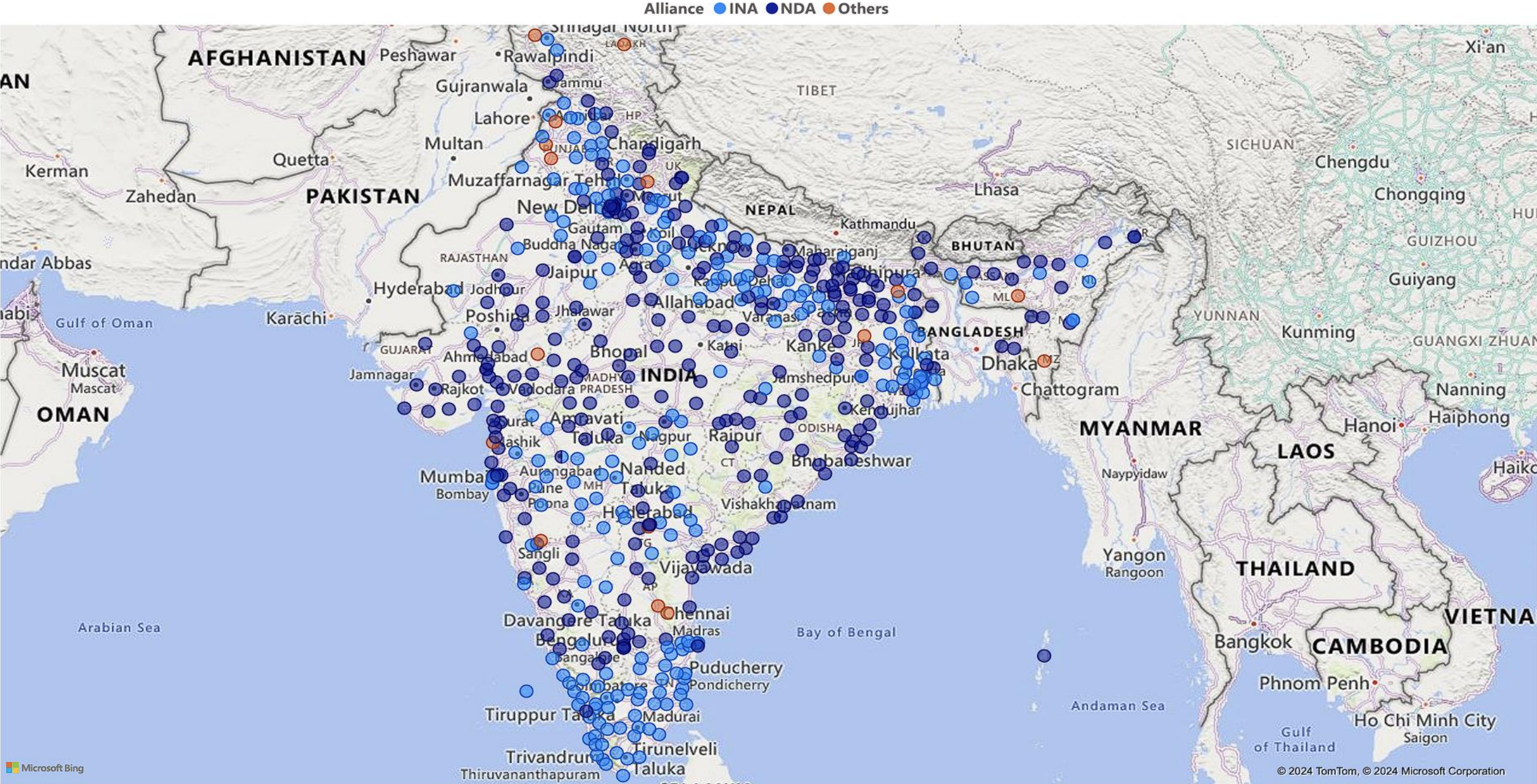


Winning Alliance ● INA ● NDA ● Others





Alliance Representation By Districts





## Comparative Performance Analysis:

- **BJP's Vote Decline:** The BJP (part of the NDA) saw a decline of 20.79% in its total votes compared to the 2019 elections. Despite this decrease, the NDA still secured the majority with 54.84% of the vote share. This suggests that while BJP remains dominant, there may be voter fatigue or dissatisfaction that needs to be addressed.
- **Congress's Surge:** The Indian National Congress, part of the INA, experienced a massive 156.04% increase in votes. This resurgence could indicate a successful campaign strategy or a shift in public sentiment, possibly driven by local issues, leadership changes, or a more compelling narrative.
- **Others' Marginalization:** The "Others" category, which likely includes regional parties and independents, saw an 81.44% reduction in votes. This indicates a polarization towards the two major alliances, with smaller parties losing relevance in this election cycle.

## Top Constituencies by Margin:

- **Indore and Dhubri:** These constituencies recorded the highest winning margins. A significant margin in these areas could indicate strong local leadership or well-executed campaigns. It may also reflect demographic factors, such as urban versus rural voting patterns, which could be explored further.
- **Gandhinagar and Vidisha:** These constituencies, both traditionally strongholds for the BJP, continue to show robust support, with large voter turnouts favoring NDA candidates.

## Emerging Trends:

- **Increased Use of Postal Votes:** With 3.74 million postal votes, there's an indication of increased voter participation through alternative means. This could be due to more accessible voting options or the increased engagement of non-resident voters.
- **Concentration of Votes:** The decline in "Others" suggests that voters are increasingly aligning with major national alliances, potentially reducing the influence of smaller regional parties or independent candidates.



## Potential Areas of Concern:

- **NDA's Vote Decline:** While still dominant, the NDA's vote decline could be a signal to the party leadership to reassess its strategies, particularly in regions where the decline is most pronounced.
- **Rising Competitiveness:** The substantial increase in Congress votes could lead to a more competitive political environment in future elections, requiring both major alliances to intensify their efforts in voter outreach and policy offerings.

## Potential Areas of Concern:

- **NDA's Vote Decline:** While still dominant, the NDA's vote decline could be a signal to the party leadership to reassess its strategies, particularly in regions where the decline is most pronounced.
- **Rising Competitiveness:** The substantial increase in Congress votes could lead to a more competitive political environment in future elections, requiring both major alliances to intensify their efforts in voter outreach and policy offerings.