

HR Analytics Dashboard

Department

Human Resources

Research & Develo...

Sales

COUNT OF EMPLOYEE

1.47K

ATTRITION

237

AVERAGE AGE

37


AVERAGE SALARY

7K

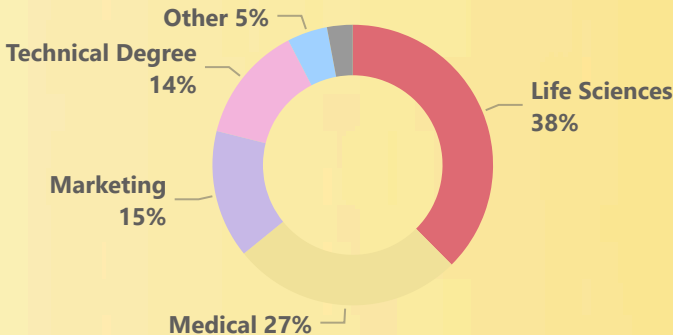
AVERAGE EXPERIENCE

7

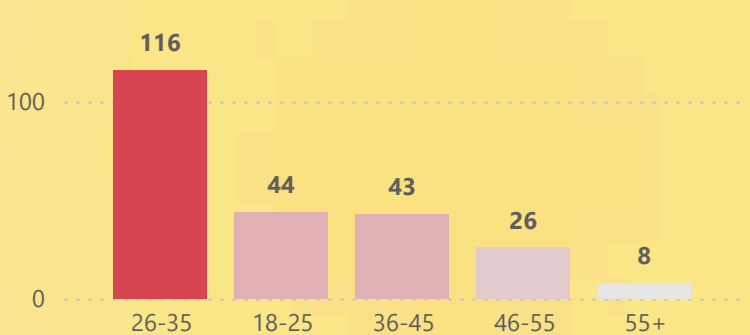
ATTRITION BY GENDER



ATTRITION BY EDUCATION

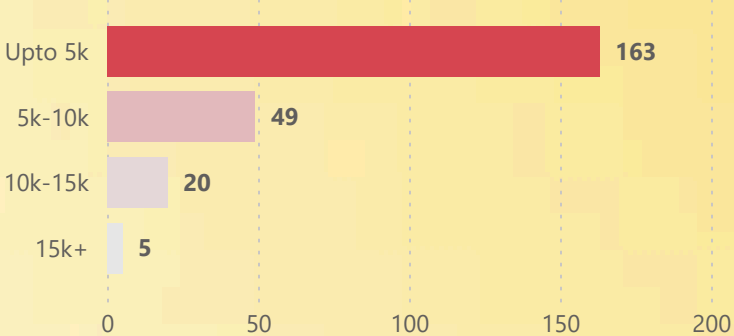


ATTRITION BY AGE

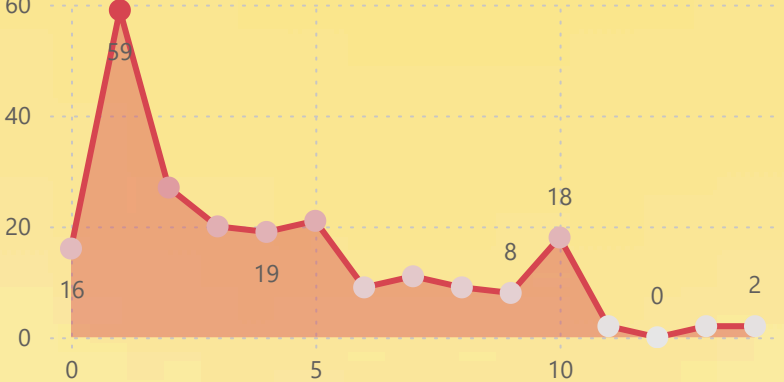


JobRole	1	2	3	4	Total
Healthcare Representative	2.00	2.00	1.00	4.00	9.00
Human Resources	5.00	2.00	3.00	2.00	12.00
Laboratory Technician	20.00	8.00	21.00	13.00	62.00
Manager	1.00	2.00	1.00	1.00	5.00
Manufacturing Director	2.00	2.00	4.00	2.00	10.00
Research Director	0.00	1.00	1.00	0.00	2.00
Research Scientist	13.00	10.00	15.00	9.00	47.00
Sales Executive	16.00	9.00	18.00	14.00	57.00
Sales Representative	7.00	10.00	9.00	7.00	33.00
Total	66.00	46.00	73.00	52.00	237.00

ATTRITION BY SALARY



ATTRITION BY EXPERIENCE



ATTRITION BY JOB ROLE

