



City

- Bangalore
- Chennai
- Delhi
- Kolkata
- Mumbai

Delivery Speed

- Fast
- Slow

Product Category

- Bakery
- Beverages
- Dairy
- Fruits
- Snacks
- Vegetables



TOTAL ORDERS
3,000

TOTAL REVENUE
1,514,237

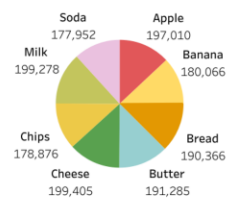
AVERAGE DISCOUNT
25.22

AVERAGE
DELIVERY TIME
34.45

CITY Vs AVERAGE DELIVERY TIME



FINAL PRICE CONTRIBUTION PER PRODUCT

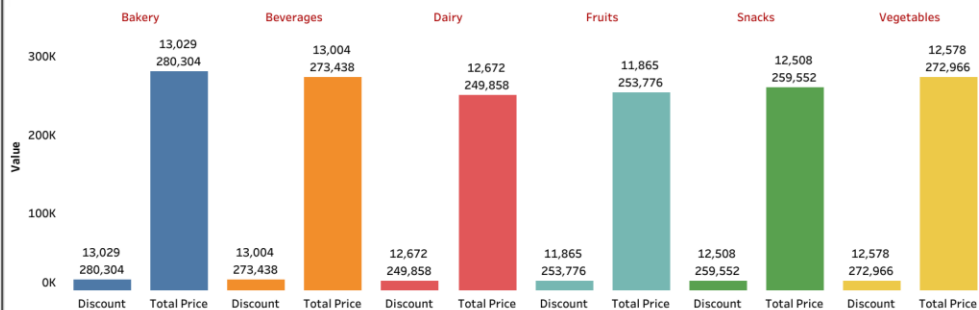


Final Price
1,514,237

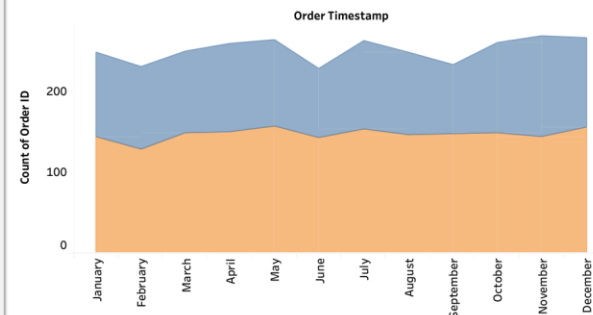
Product Name

- Apple
- Banana
- Bread
- Butter
- Cheese
- Chips
- Milk
- Soda

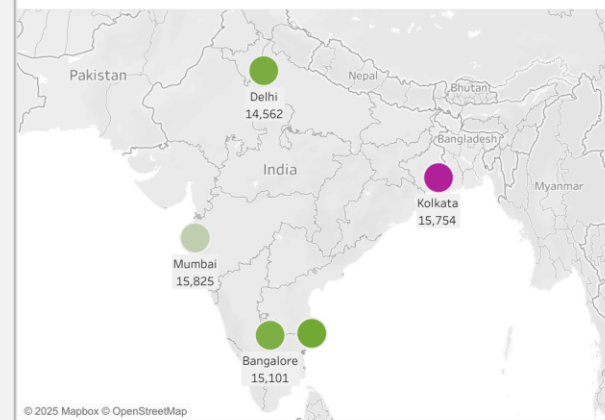
PRODUCT CATEGORY WISE TOTAL PRICE & DISCOUNT



TIME ANALYSIS BY DELIVERY PERFORMANCE



CITY WISE SALES DISTRIBUTION



© 2025 Mapbox © OpenStreetMap

DATA ANALYSIS

City	Count of Order ID	Quantity	Final Price	Avg. Discount
Bangalore	508	2,483	250,212.91	26.06
Chennai	492	2,366	239,754.60	24.64
Delhi	468	2,394	234,993.59	24.64
Kolkata	514	2,601	271,305.55	24.33
Mumbai	508	2,545	250,695.58	26.03