

## Official Certification

This is to certify that k. Vara prasad (Name of the student) Reg. No. 20386820002 has completed his/her Internship in Smart Bridge (Name of the Intern Organization) on Front end Developer (Title of the Internship) under my supervision as a part of partial fulfillment of the requirement for the Degree of B.com in the Department of Computer Application (Name of the College). Sri Vani Degree College

This is accepted for evaluation.

### Endorsements

  
Faculty Guide

  
Head of the Department

  
Principal  
PRINCIPAL  
SRI VANI DEGREE COLLEGE  
TADEPALLIGUDEM (W.G.D) A.F.

Page No

**PERSONAL TECHNICAL PORTFOLIO**  
**A PROJECT REPORT**

*Submitted by*

**KOTA.VARA PRASAD**

**KOLUPURI.KISHORE**

**THONGALI.H.L.N.HIGRIVA.VARMA**

**GANDIKOTA.MOHAN KRISHNA**

*In Partial fulfillment for the award of  
the degree of*

**BACHELOR OF COMMERCE**

*in*

**COMPUTER APPLICATION**

*Under the Guidance of Prof. S.UPPENDRA KUMAR*



**Department of Computer Science**

**SRI VANI DEGREE COLLEGE, TADEPALLIGUDEM**

**MAY, 2023**

---

Page 1

**SRI VANI DEGREE COLLEGE, TADEPALLIGUDEM**

***CERTIFICATE***

This is to Certify that project of 6<sup>th</sup> Semester  
entitled “**PERSONAL TECHNICAL PORTFOLIO**”  
has been successfully completed

**KOTA.VARA PRASAD (203868200002)**

**KOLUPURI.KISHORE(203868200001)**

**THONGALI.H.L.N.HIGRIVA VARMA(203868200003)**

**GANDIKOTA.MOHAN KRISHNA(203867102006)**

under my guidance in partial fulfillment of the Bachelor of Science of Sri Vani Degree  
College in Academic Year 2022-2023.

---

Page 3

**Project Guide**

**Prof: S.UPPENDRA KUMAR**

**Head of Department**

**B.KOTILINGAM**

**Project Coordinator**

**Prof:UPPENDRA  
KUMAR**

**External Examiner**

---

Page 2

### **ACKNOWLEDGEMENT**

Behind any major work undertaken by an individual there lies the contribution of the people who helped him to cross all the hurdles to achieve his goal.

It gives me the immense pleasure to express my sense of sincere gratitude towards my respected guide **Prof. UPPENDRA KUMAR**, for his persistent, outstanding, invaluable co-operation and guidance. It is my achievement to be guided under him. He is a constant source of encouragement and momentum that any intricacy becomes simple. I gained a lot of invaluable guidance and prompt suggestions from him during entire project work. I will be indebted of him forever and I take pride to work under him.

**Place : TADEPALLIGUDEM**

**Date : 28-07-2023**

---

Page 4

## **ABSTRACT**

My portfolio represents a diverse and dynamic collection of my work, showcasing my skills, experiences, and accomplishments across various disciplines. Through this compilation, I aim to provide a comprehensive overview of my professional journey and personal growth.

In the realm of software development, my portfolio features projects that demonstrate my proficiency in programming languages such as Python, Java, and JavaScript. These projects range from web applications, mobile apps, to data analysis tools. Additionally, I have highlighted my involvement in open-source contributions, which reflect my commitment to collaborative and community-driven development.

As an aspiring data scientist, I have included analyses and visualizations that showcase my ability to extract valuable insights from complex datasets. My projects encompass machine learning applications, predictive modeling, and exploratory data analysis. Moreover, I emphasize the importance of data-driven decisionmaking and its relevance in solving real-world problems.

To underscore my creative inclinations, my portfolio also encompasses various design and multimedia projects. These include graphic designs, digital illustrations, and video editing. I believe that fostering creativity not only enhances problem-solving but also contributes to effective communication and user engagement.

Furthermore, my portfolio incorporates a section dedicated to my academic journey and research endeavors. I outline my educational qualifications, coursework, and research papers. This section demonstrates my dedication to lifelong learning and my passion for exploring emerging technologies and scientific advancements.

Lastly, I provide insights into my personal interests and extracurricular activities, which showcase my

adaptability, teamwork, and leadership qualities beyond the professional realm. Engaging in sports, volunteering, and community initiatives are integral parts of my identity, and I believe they contribute to a well-rounded personality.

Overall, my portfolio reflects my drive for continuous improvement, adaptability, and passion for embracing challenges. I hope it serves as a testament to my capabilities and potential, and I am eager to explore new opportunities and collaborations that align with my values and aspirations.

## **CONTENTS**

Acknowledgement

Abstract

Table of contents

### **Chapter 1: Introduction**

#### **1.1 Overview**

A brief description about your project

#### **1.2 purpose**

The use of this project. What can be achieved using this.

### **Chapter 2: Literature survey**

#### **2.1 Existing Problem**

Existing approaches or method to solve this method

#### **2.2 Proposed solution**

What is the method or solution suggested by you.

### **Chapter 3: Theoretical analysis**

#### **3.1 Block diagram**

Diagrammatic overview of the project.

#### **3.2 Hardware / software designing.**

Hardware and software requirements of the project

#### Chapter 4: **Result**

4.1 final findings (output) of the project along with screen shots.

#### Chapter 5: **Advantages and disadvantages**

5.1 List of advantages and disadvantages of the proposed solution.

#### Chapter 6: **Applications**

6.1 The areas where the solution can be applied.

#### Chapter 7: **Conclusion**

7.1 Conclusion summarizing the entire work and findings.

#### Chapter 8: **Future scope**

8.1 Enhancements that can be made in the future.

## **CHAPTER - 1**

### **INTRODUCTION**

The personal portfolio project is a showcase of an individual's skills, accomplishments, and projects. It serves as a professional online presence that can be shared with potential employers, clients, or collaborators. The primary goal of this project is to create a visually appealing and user-friendly website that effectively represents the portfolio owner and highlights their achievements.

#### **1.1 Overview:**

A portfolio website is a digital platform where individuals or professionals showcase their work, skills, and accomplishments to potential employers, clients, or collaborators. It serves as an online resume and a visual representation of their abilities, experiences, and expertise. Whether you are a graphic designer, photographer, web developer, writer, or any other creative or professional, a portfolio website can be an essential tool for establishing your online presence and building credibility in your field.

#### **1.2 Purpose:**

**Guidance for Future Development:** If you plan to continue working on the project, the purpose of creating documentation for a personal portfolio project is to provide a comprehensive and organized record of the project's development process, design decisions, features, and functionalities. Documentation serves several crucial purposes:

**1. communication:** It allows you to effectively communicate your project to others, whether it's potential employers, clients, collaborators, or other developers. Clear and well-structured documentation helps others understand your project quickly and easily.

**2 showcase our skills:** Your personal portfolio project serves as a showcase of your technical skills and abilities. Documentation complements the actual project by providing insights into your thought process, development methodologies, and problem-solving approaches.

**3. reflection and improvement:** While documenting, you may reflect on your project's strengths and weaknesses, areas of improvement, and lessons learned during the development process. This reflection can help you grow as a developer and make future projects even better.

**4.Demonstration and experience:** Through documentation, you can demonstrate your experience in working on a real-world project. This is especially valuable if you are seeking employment or internships, as it shows that you can apply your knowledge to practical projects.

**5. Community contribution:** Sharing your project and its documentation can contribute to the developer community by providing insights, solutions, or inspiration for others who might be working on similar projects.

## **CHAPTER - 2**

### **LITERATURE SURVEY**

Before embarking on the development of the personal portfolio project, a literature survey was conducted to gather insights into best practices, design trends, and technologies commonly used in portfolio websites. The survey included the study of articles, blogs, and existing portfolio websites of professionals from various fields. Key findings from the literature survey are as follows:

#### **2.1 Existing a problem**

When explaining the existing problem that led to the creation of a portfolio website, you might want to consider the following scenarios:

- ✦ **Lack of visibility:** Before having a portfolio website, the individual or company may have struggled to gain visibility for their work. Without a centralized platform to display their projects and achievements, potential clients or employers might not have been aware of the scope and quality of their work.
  
- ✦ **Limited reach:** Without an online presence, the person or organization might have faced difficulties reaching a broader audience. Traditional methods of sharing a physical portfolio or relying on word-of-mouth may not have been sufficient to reach people beyond their immediate network.



- ✦ **Professional credibility:** Building credibility and establishing a professional image can be challenging without a portfolio website. Trust and confidence in one's capabilities are crucial factors when trying to attract clients or secure employment opportunities, and a well-designed website can enhance that perception.
- ✦ **Disorganized presentation:** Perhaps there was a problem of disorganization when showcasing their work through different channels such as social media, email attachments, or printed materials. A portfolio website provides a structured and easily navigable platform to present their work in a cohesive manner.
- ✦ **Difficulty and demonstrating skills:** Without a dedicated space to showcase their projects and skills, potential clients or employers might not have been able to assess the individual's capabilities comprehensively. A portfolio website can offer detailed case studies, testimonials, and explanations, making it easier to demonstrate expertise.

## 2.2 proposed solution

- **Portfolio showcase:** This section will be the heart of the website, displaying a selection of the person's or company's best projects and works. Each project should have a brief description, highquality images, and possibly links to live versions or additional details. Consider organizing the portfolio in A portfolio website is a digital platform that showcases a person's or a company's work, skills, accomplishments, and projects. It serves as a central hub to present their expertise and talents to potential clients, employers, or collaborators. The purpose of a portfolio website is to make a strong first impression, demonstrate credibility, and provide evidence of past successes or capabilities.
- **Clear purpose and target audience:**

Define a clear purpose for the portfolio website, whether it's to attrac potential clients, showcase work to potential employers, or collaborate with other professionals. Understand the target audience and tailor the content and design to cater to their interests and needs.

- **Design and layout:**

The website's design should be clean, modern, and visually appealing. Use a consistent color scheme and typography to maintain a professional look. Ensure that the layout is user-friendly, with easy navigation and intuitive organization.

- **Home page:**

The homepage should make a strong impression and provide a brief overview of the individual or company's main strengths and areas of expertise. It can include a captivating introduction, a professional profile picture, and a call-to-action to encourage visitors to explore further. categories for easier navigation.

### ○ **About me/us page:**

Offer a detailed and personable 'About Me' (for individuals) or 'About Us' (for companies) page. This should include background information, qualifications, experience, and any other relevant details that add credibility and build trust.

### ○ **Testimonials and reviews:**

Incorporate testimonials from previous clients, employers, or colleagues to showcase positive feedback and build trust with visitors. Include their names and affiliations (with their consent) to add authenticity.

### ○ **Contact information:**

Make it easy for visitors to get in touch. Provide contact information such as an email address or contact form. Consider adding links to social media profiles and professional networking sites.

## **CHAPTER - 3**

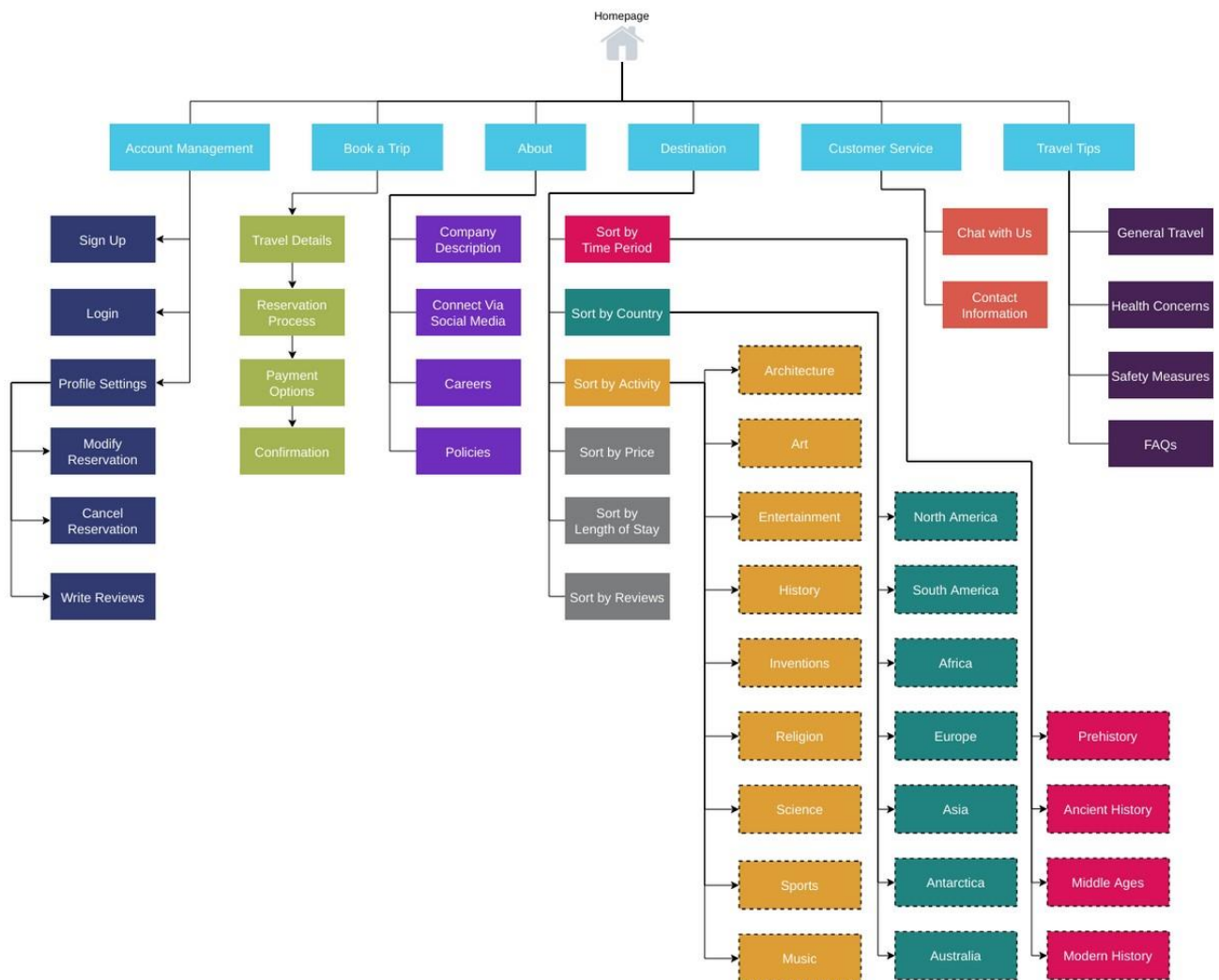
### **THEORETICAL ANALYSIS**

- **Portfolio page:** This section will showcase the owner's projects, with each project presented in a visually appealing manner. It will include project descriptions, images, and possibly links to live demos or GitHub repositories.
- **About page:** The about page will provide more detailed information about the portfolio owner, including their background, education, work experience, and skills.
- **Contact page:** The contact page will contain a contact form or display the portfolio owner's email address. It may also include links to their social media profiles and other relevant contact information.
- **Resume/cv page:** Optionally, a downloadable version of the portfolio owner's resume or CV can be provided for interested parties.

- **Home page:** This page will introduce the portfolio owner with a brief bio and a professional profile picture. It may also include an eye-catching tagline or headline that reflects their expertise.

### **3.1 BLOCK DIAGRAM:**

**Diagrammatic overview of the project.**



### 3.2 Hardware and Software designing:

#### Hardware and software requirements of the project.

Designing a portfolio website requires a combination of hardware. Let's break down the process into two parts: hardware requirements .

#### Hardware Requirements:

The hardware you'll need for designing a portfolio website is relatively standard and can be found in most modern computers. Here are the essential hardware components:

- ✚ Computer: A reliable and modern computer or laptop is essential. Ensure it has sufficient processing power, RAM, and storage to run web development software smoothly.
- ✚ Monitor: An additional monitor or a larger screen can enhance your productivity, allowing you to see your code and design layout simultaneously.
- ✚ Input Devices: A keyboard and a mouse (or trackpad) are essential for web development.
- ✚ Internet Connection: A stable and fast internet connection is crucial for accessing online resources, libraries, and hosting the website during development and deployment.

#### **SOFTWARE USED:**

Code Editor I used for this project is VS Code. It is used to code complex piece of programs and to develop complex projects. Further technologies I used for this project are HTMLS, CSS and JS.

## **HTML**

It is the code for creating web pages, using tags and other commands that a browser reads and converts into the normal web pages that people see.

## **CSS**

CSS is the language for describing the presentation of Web pages, including colours, layout, and fonts.

## **JS**

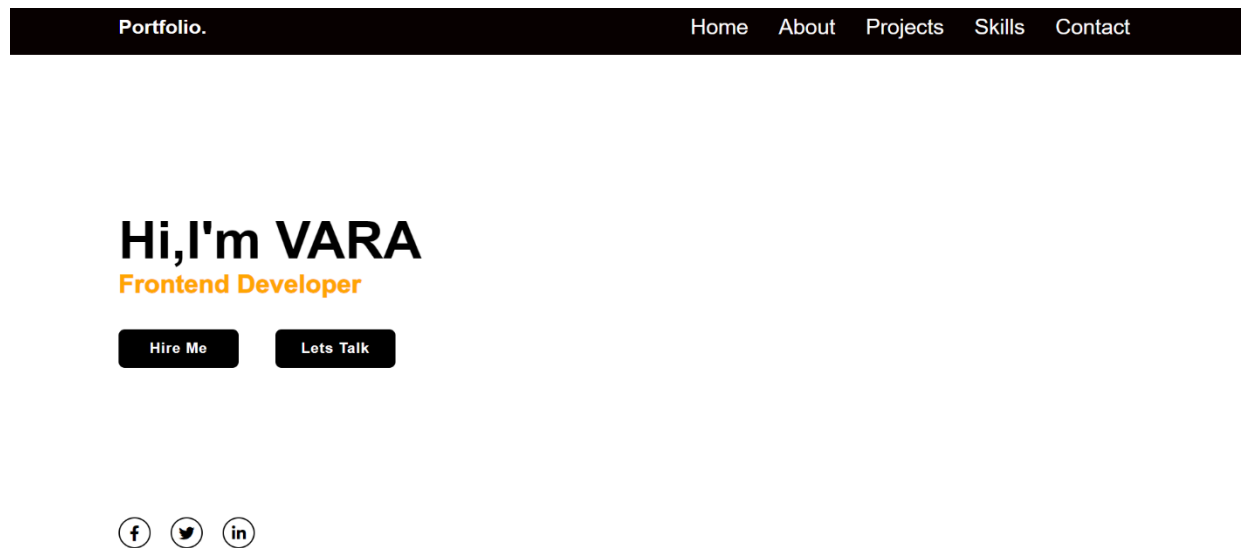
JavaScript is a text-based programming language used both on the client-side and server-side that allows you to make web pages interactive. It gives web pages interactive elements that engage a user.

## CHAPTER - 4

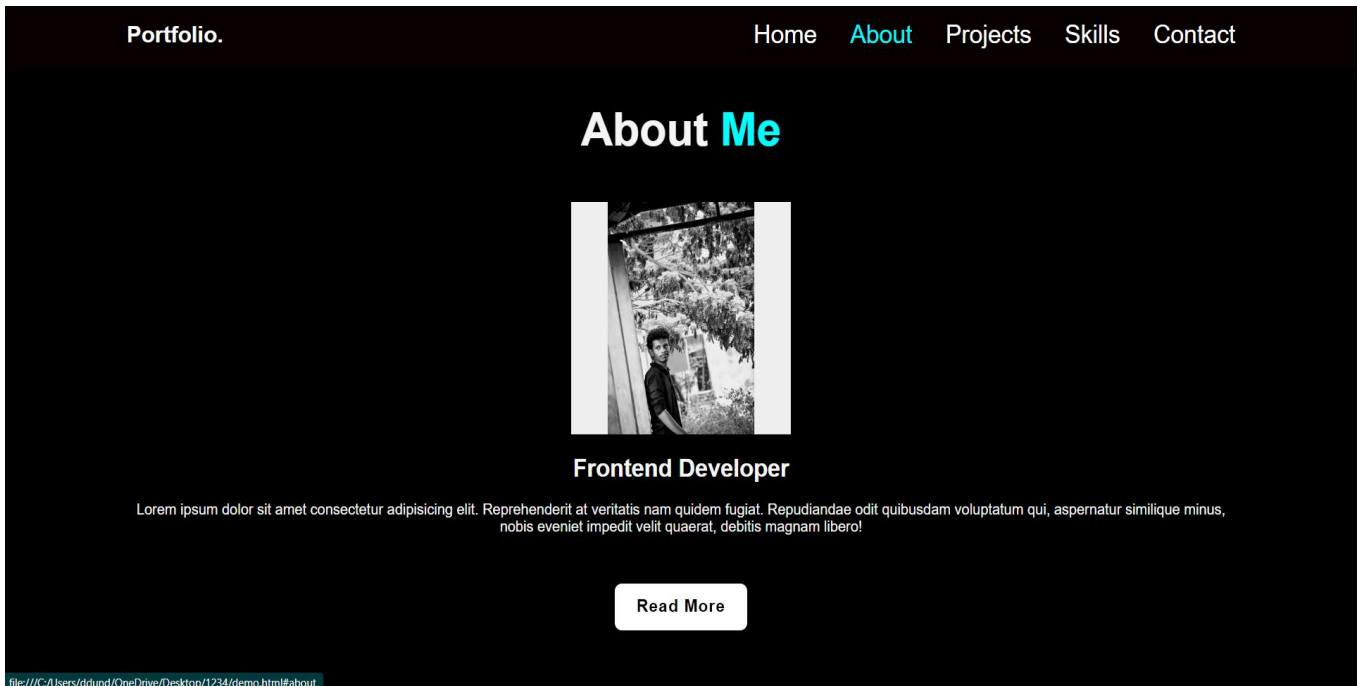
### RESULT

4.1 Final finding(output) of the project with screenshots

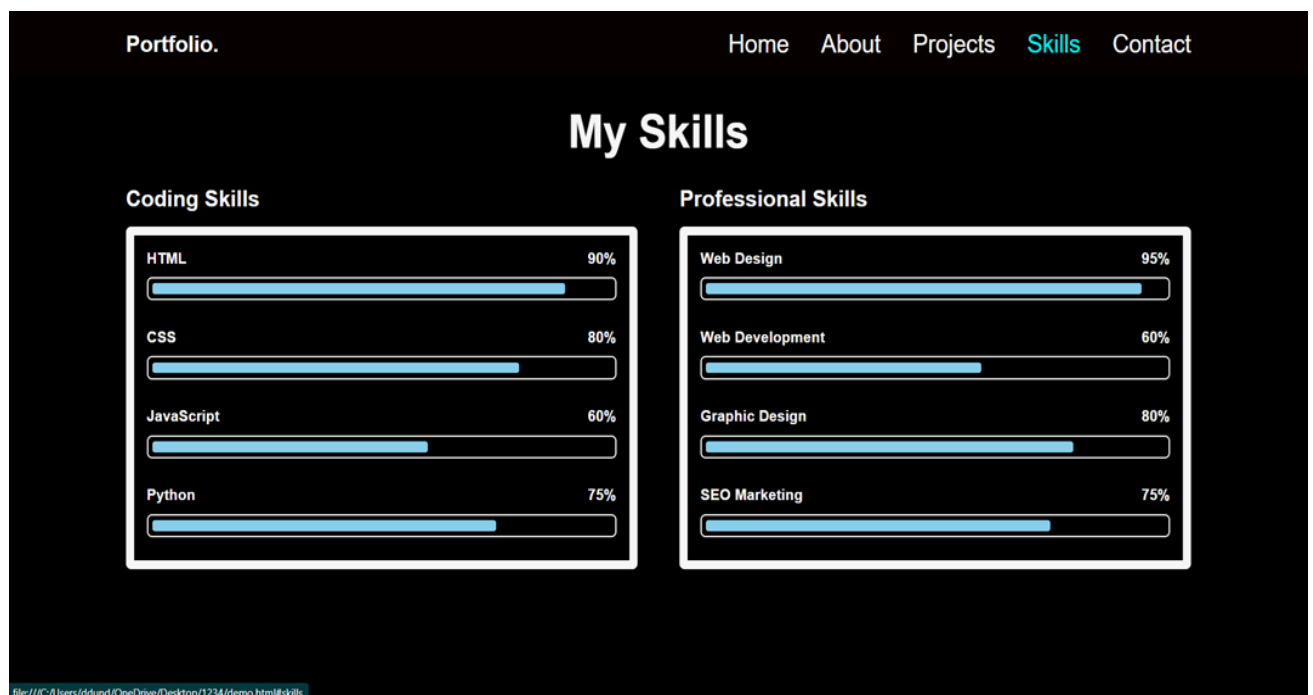
#### HOME SECTION:



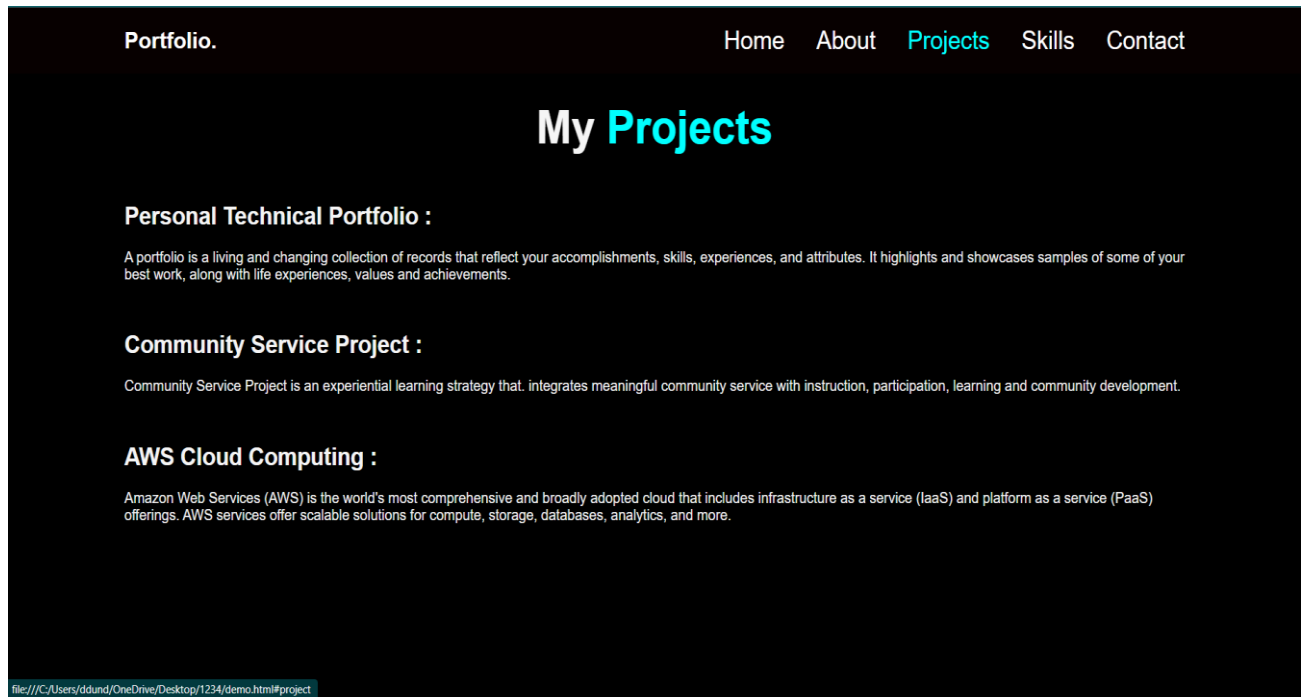
#### ABOUT SECTION:



## SKILLS SECTION:



## PROJECT SECTION:



## CONTACT SECTION:

A screenshot of a portfolio website with a dark theme, showing the 'Contact Me!' section. The navigation bar at the top includes 'Portfolio.', 'Home', 'About', 'Projects', 'Skills', and 'Contact' (highlighted in teal). The main heading is 'Contact Me!' in a large, bold, teal font. Below the heading, there are four input fields arranged in a 2x2 grid: 'Your Name', 'Your Email', 'Mobile Number', and 'Email Subject'. Below these fields is a large text area for 'Your Message'. At the bottom center, there is a white 'Submit' button.

## CHAPTER-5

## ADVANTAGES AND DISADVANTAGES:



### 5.1 List of advantages and disadvantages of the proposed solution.

Showcases your work: A portfolio website allows you to display your best work, projects, and accomplishments in an organized and visually appealing manner. This can help you impress potential clients, employers, or collaborators.

#### **ADVANTAGES:**

- ✦ Professional online presence: Having a portfolio website adds to your professional image and credibility. It demonstrates that you take your work seriously and are willing to invest time and effort in presenting yourself professionally.
- ✦ Reach a global audience: Unlike physical portfolios, a website can be accessed from anywhere in the world. This expands your potential reach to a global audience, increasing opportunities for networking and collaboration.
- ✦ Easy to update and maintain: With the right platform and tools, it is relatively easy to update and maintain your portfolio website. You can add new work, update information, and keep it relevant without much hassle.
- ✦ Personal branding: A well-designed portfolio website allows you to create a personal brand and tell your story effectively. It lets you shape the narrative around your work and establish a unique identity in your field.
- ✦ Analytics and insights: Many portfolio website platforms offer analytics that provide valuable insights into your website's performance. You can track visitor behavior, popular content, and other metrics to understand how to improve your presentation.

#### **DISADVANTAGES:**

- ✦ Initial setup and maintenance: Building a portfolio website requires some technical skills and time investment, especially if you want to create a custom site. Additionally, maintaining and updating the website can be an ongoing task.
- ✦ Cost: While there are free platforms available, you might opt for paid services or custom domain names for a more professional look. These expenses can add up, especially if you need advanced features or additional storage.
- ✦ Visibility and marketing: Simply having a portfolio website doesn't guarantee visibility. You'll need to actively promote your website through social media, networking, and other channels to reach a wider audience.
- ✦ Competitive nature: With the ease of creating portfolio websites, the competition in certain industries can be fierce. You'll need to ensure that your website stands out from the crowd and effectively communicates your unique value.

## **CHAPTER-6**

### **APPLICATIONS**

#### **6.1 The areas where the solution can be applied.**

- Freelancing and client acquisition: Freelancers can use a portfolio website to exhibit their previous work and demonstrate their expertise to attract potential clients. This gives clients an understanding of the freelancer's capabilities and style, increasing the chances of getting hired.
- Personal branding: For professionals and entrepreneurs, a portfolio website becomes a central platform to build their personal brand. It allows them to share their achievements, experiences, and values, creating a positive and lasting impression on visitors.
- Creative professionals: Artists, photographers, designers, writers, and musicians can showcase their work, allowing potential buyers, agents, or publishers to discover and connect with them.
- Networking and collaboration: A portfolio website is an excellent way to connect with likeminded individuals in the industry. It enables collaborations with other professionals, opening up new opportunities and expanding your network.
- Academic purposes: Students, researchers, and educators can use a portfolio website to showcase their academic achievements, research projects, publications, and teaching experiences. This is particularly useful for those in academia seeking academic positions or grants.
- Personal projects: Whether you're a hobbyist or a passionate individual working on side projects, a portfolio website can be a platform to document and share your creative endeavors with the world.
- Testimonials and recommendations: A portfolio website allows you to display testimonials and recommendations from satisfied clients, employers, or colleagues, which can build trust and credibility for your work.
- Skill development: As you continue to work on new projects and improve your skills, updating your portfolio website regularly helps demonstrate your growth and dedication to your craft.
- Online presence and visibility: In the digital age, having an online presence is essential. A portfolio website helps establish your online identity and ensures that you can be easily found and contacted by interested parties.

## **CHAPTER-7**

# **CONCLUSION**

## **7.1 Conclusion summarizing the entire work and findings.**

Summarize the Personal Portfolio Project, reflecting on the learnings, challenges faced, and achievements made during the development process. Also, discuss the impact you hope the portfolio will have on your professional or academic journey.

Remember that this documentation should be comprehensive yet concise, capturing the essential aspects of the project and your thought process behind it. It should serve as a record of your skills, creativity, and ability to approach a project systematically.

# **CHAPTER-8**

## **FUTURE SCOPE**

### **8.1 Enhancements made of future scope**

While the initial personal portfolio project has been completed successfully, there are several potential enhancements for the future:

- **Expanded Project Showcase:** Continually update the portfolio with new projects and works as they are completed to maintain relevance and demonstrate growth.
- **Blog Section:** Add a blog section to share insights, tutorials, or updates related to my field of expertise, further showcasing my knowledge.
- **Client Testimonials:** Incorporate testimonials or feedback from clients or colleagues to build credibility and trust.
- **Multilingual Support:** Consider adding multilingual support to cater to a wider audience, especially if there's a global target audience.
- **Accessibility Improvements:** Ensure the website complies with accessibility standards, making it inclusive for all users.
- **Performance Optimization:** Implement performance optimization techniques to improve page load times and overall site speed.