

79.80K

Total Demand

974.10

Average Inventory

10.76

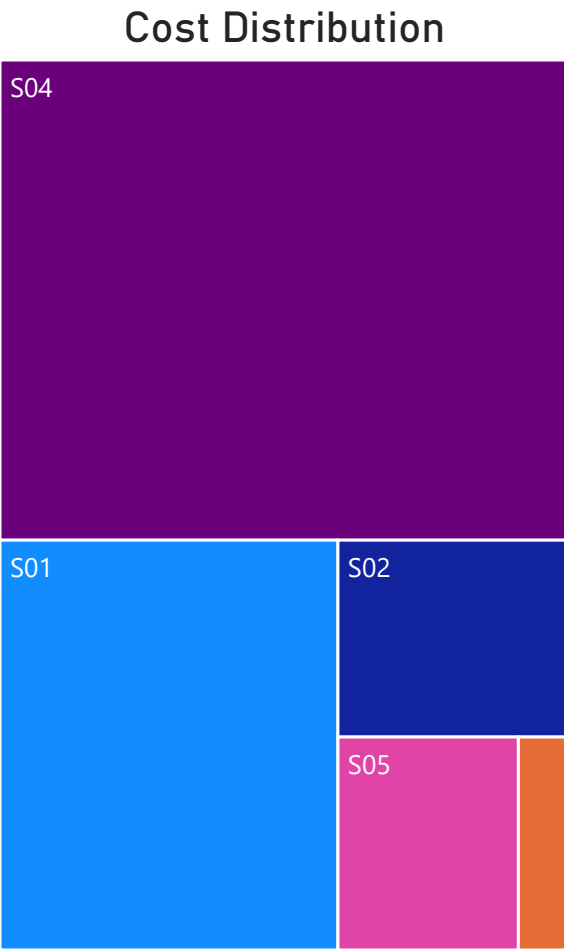
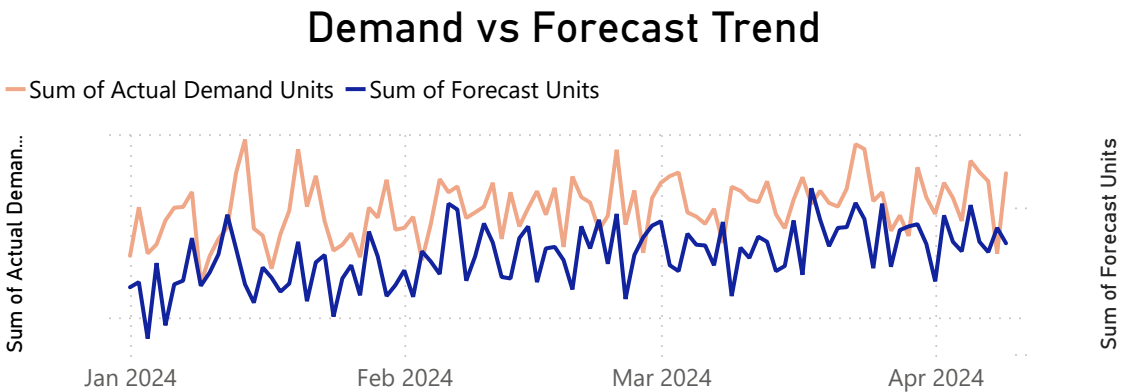
Average Lead Time

1K

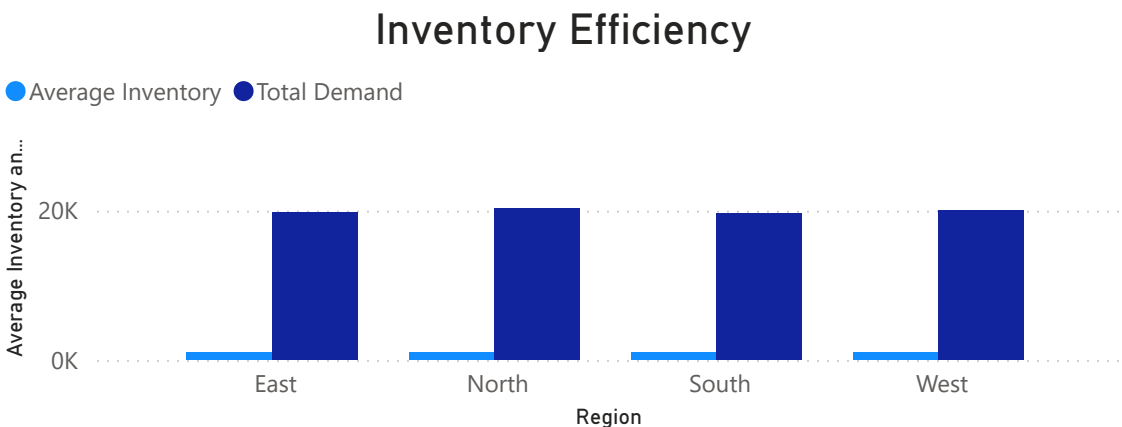
Total Orders

AI-Driven Demand Forecasting & Inventory Optimization Dashboard

Created By: **Varad Pal**  
Roll No: **D103**  
SAP ID: **70022400653**  
Department: **CE-B2**



Summary Insights	
10.8	115.14
Average Lead ...	Average Safety S...
997.93	99.90
Average Reor...	Overstock Perce...



### Filters

▼

○

East

▼

○

2024

▼

○

Qtr 1

>

○

January

>

○

February

>

○

March

>

○

Qtr 2

>

○

North