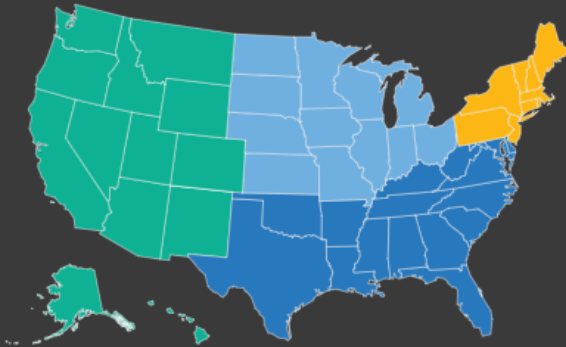


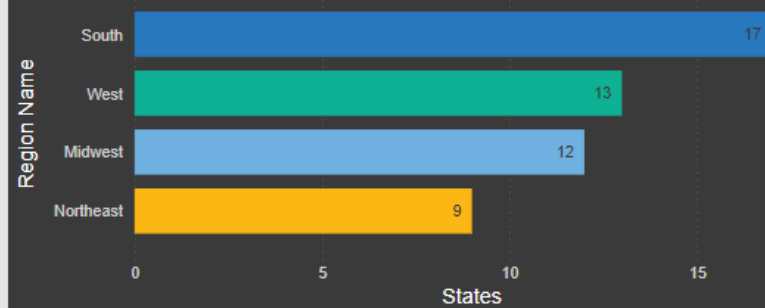
Region Name, Division Name

All

Count of Region Name by State and Region Name



States by Region Name and Region Name

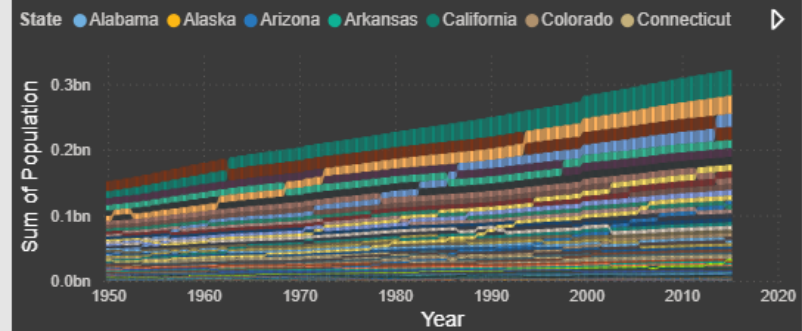


## US STATES

On the basis of Division and Region

Region Name	Division Name	State	Abbreviation	Sum of 2015 Population
Midwest	East North Central	Illinois	IL	1,28,59,995
Midwest	East North Central	Indiana	IN	66,19,680
Midwest	West North Central	Iowa	IA	31,23,899
Midwest	West North Central	Kansas	KS	29,11,641
Midwest	East North Central	Michigan	MI	99,22,576
Midwest	West North Central	Minnesota	MN	54,89,594
Midwest	West North Central	Missouri	MO	60,83,672
Midwest	West North Central	Nebraska	NE	18,96,190
Midwest	West North Central	North Dakota	ND	7,56,927
Midwest	East North Central	Ohio	OH	1,16,13,423
Midwest	West North Central	South Dakota	SD	8,58,469

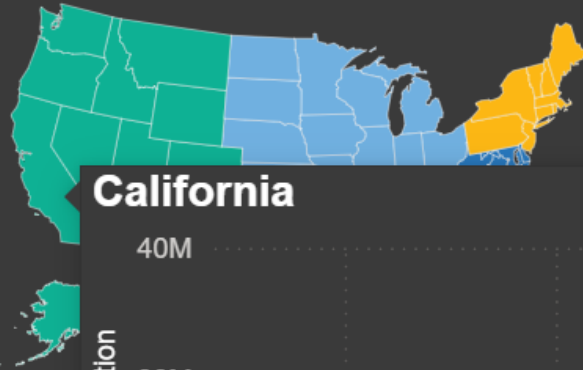
Sum of Population by Year and State



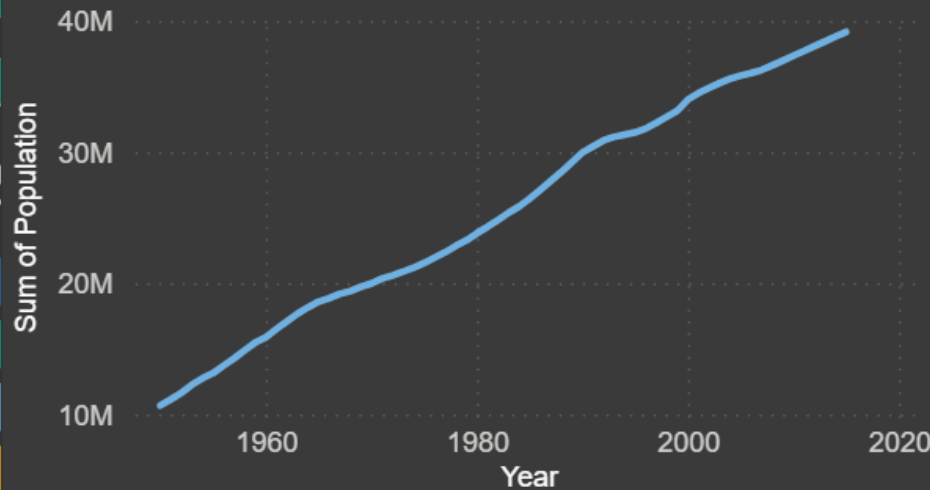
Region Name, Division Name

All


Count of Region Name by State and Region Name



California



States by Region Name

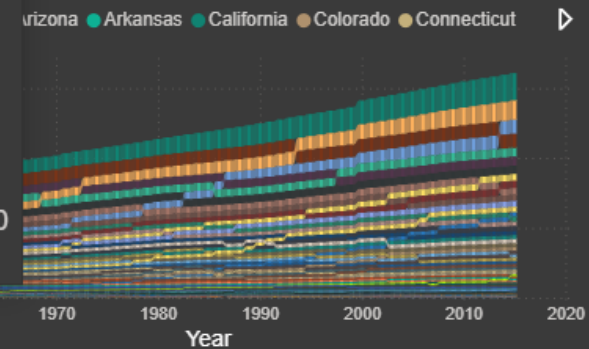


## US STATES

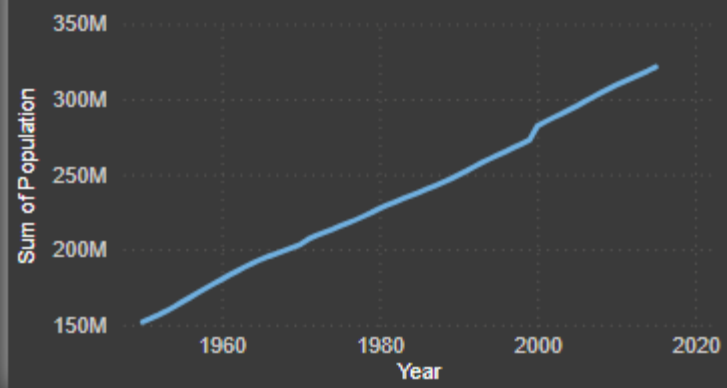
On the basis of Division and Region

Region Name	Division Name	State	Abbreviation	Sum of 2015 Population
Midwest	East North Central	Illinois	IL	1,28,59,995
Midwest	East North Central	Indiana	IN	66,19,680
Midwest	West North Central	Iowa	IA	31,23,899
Midwest	West North Central	Kansas	KS	29,11,641
Midwest	East North Central	Michigan	MI	99,22,576
		Minnesota	MN	54,89,594
		Missouri	MO	60,83,672
		Nebraska	NE	18,96,190
		North Dakota	ND	7,56,927
		Ohio	OH	1,16,13,423
		South Dakota	SD	8,58,469

Year and State



## Alabama



## Population Growth by State from 1950 to 2015

Year

1950

2000



## US STATES

On the basis of Division and Region

State	Abbreviation	Begin Population	End Population	Growth
Alabama	AL	3058000	4452173	45.59%
Alaska	AK	135000	627963	365.16%
Arizona	AZ	756000	5160586	582.62%
Arkansas	AR	1908000	2678588	40.39%
California	CA	10677000	33987977	218.33%
Colorado	CO	1325000	4326921	226.56%
Connecticut	CT	2016000	3411777	69.23%
Delaware	DE	321000	786373	144.98%
Florida	FL	2810000	16047515	471.09%
Georgia	GA	3458000	8227303	137.92%
Hawaii	HI	498000	1213519	143.68%
Idaho	ID	590000	1299430	120.24%
Illinois	IL	8738000	12434161	42.30%
Indiana	IN	3967000	6091866	53.56%
Iowa	IA	2625000	2929067	11.58%
Kansas	KS	1916000	2693681	40.59%
Kentucky	KY	2936000	4049021	37.91%
Louisiana	LA	2697000	4471885	65.81%
Maine	ME	917000	1277072	39.27%
Maryland	MD	2355000	5311034	125.52%
Massachusetts	MA	4686000	6361104	35.75%