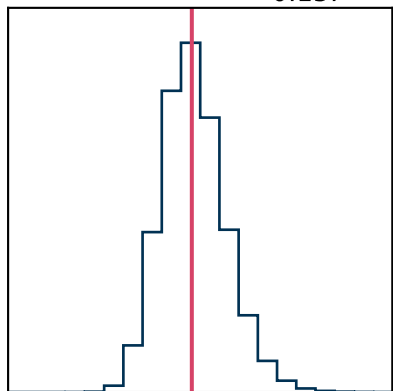
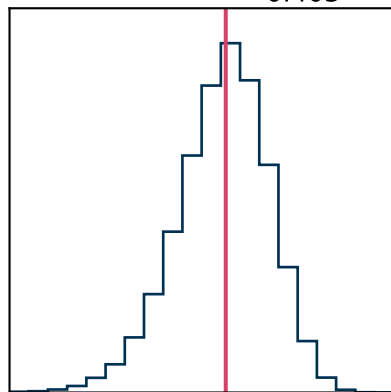
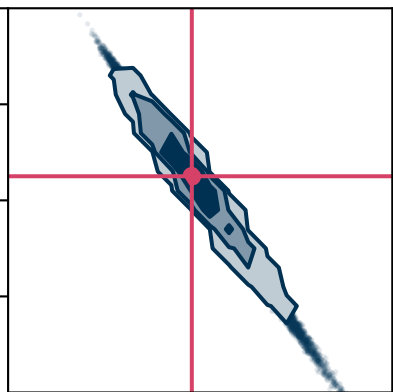


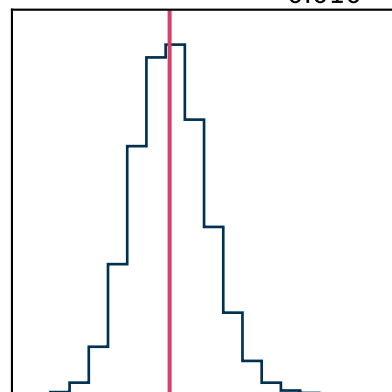
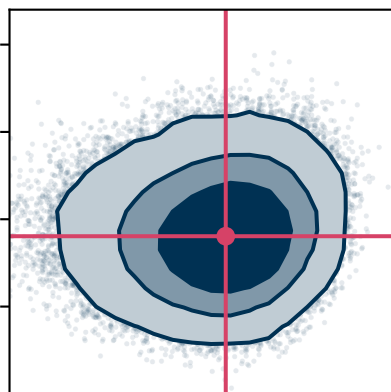
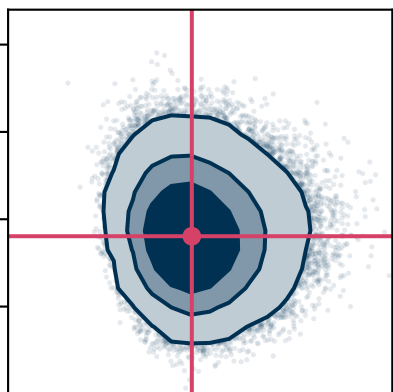
$$m = 2.004^{+0.184}_{-0.157}$$



$$b = 5.801^{+0.343}_{-0.403}$$



$$\sigma_{int} = 0.145^{+0.011}_{-0.010}$$



1.5 2.0 2.5 3.0

4.8 5.6 6.4 7.2

0.125 0.150 0.175 0.200

$m$

$b$

$\sigma_{int}$