

## Navigation

Home

Detail

Action

## Practical Task Report

### HR Dashboard

Full Insight

Total Employees

1,470



Male

882  
60%



Female

588  
40%

Due For Promotion

72

4.9%

Human  
Resources

Research &  
Development

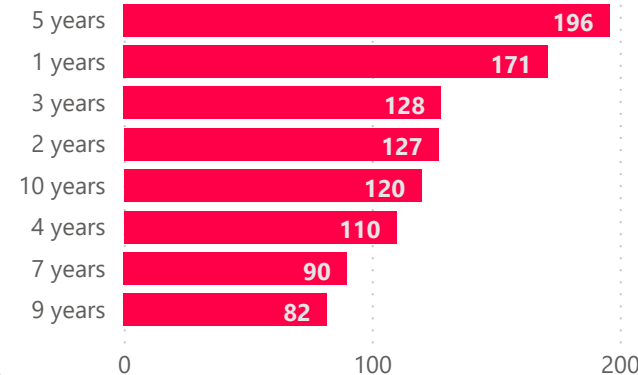
Sales

Not Due For Promotion

1398

95.1%

Service year



On service

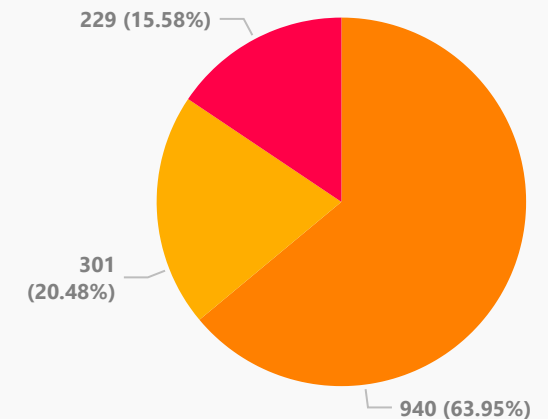
1353  
92.0%

Retrenched

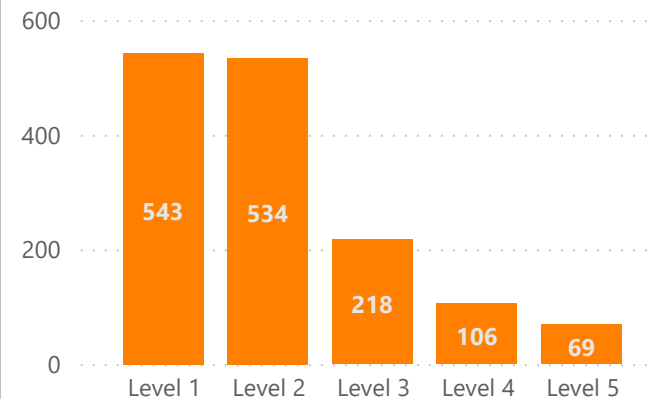
117  
8.0%

Total Emp by Distance status

Very close Close Very far



Total Emp by Job Levels



## Navigation

Home

Detail

Action

## Practical Task Report

### HR Dashboard

Full insights

Total Employees

1,470



Male

882  
60%

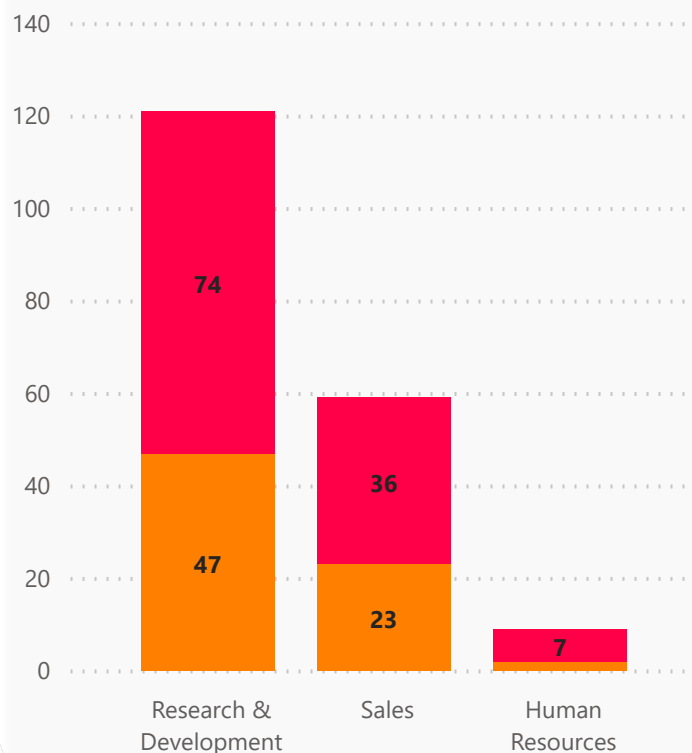


Female

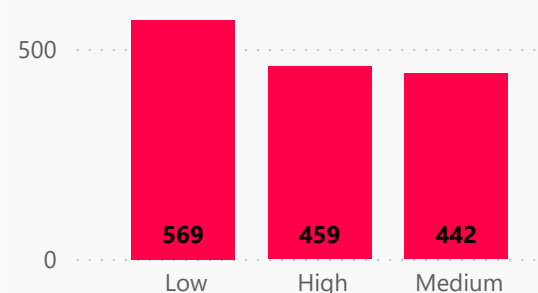
588  
40%

### Due for promotion and Due for retrenchment by Department

Due for promotion Will be retrenched

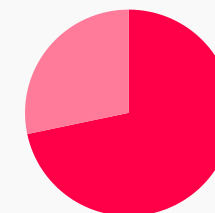


### Total Emp by Job Satisfaction



### Total Emp by OverTime

No Yes



### Performance

High Rated

84.63%

Low Rated

15.37%

JobRole	Total Emp	Due for promotion	Will be retrenched
HEALTHCARE REPRESENTATIVE	131	16	13
HUMAN RESOURCES	52	0	1
LABORATORY TECHNICIAN	259	3	5
MANAGER	100	22	14
Total	1,470	72	117

Human Resources

Research & Development

Sales

## Navigation

Home

Detail

Action

## Practical Task Report

### HR Dashboard

Full Insight

Total Employees

1,470



Male

882  
60%



Female

588  
40%

Employee Name	Due for promotion
Alice Barren	1
Austin Oneil	1
Bill Bechtel	1
Bill Peterson	1
Bridget Roeder	1
Chad Bates	1

**Total** 72

Employee Name	Will be retrenched
Alice Barren	1
Alice Witkowski	1
Austin Oneil	1
Bill Bechtel	1
Bill Peterson	1
Carl Bounds	1

**Total** 117

Those are the set of employees that would either need to be promoted or retired

