

Week_Num	week_num2	Sum of Revenue	Previous_week_Reveneue	current_week_Reveneue	wow_revenue
Week-11	11	1131281	9,87,820.46	11,31,280.79	14.52%
Week-44	44	1063063	9,34,631.07	10,63,063.37	13.74%
Week-31	31	1182652	10,40,273.26	11,82,651.53	13.69%
Week-27	27	1236295	11,03,545.22	12,36,294.67	12.03%
Week-21	21	1147870	10,35,860.99	11,47,869.75	10.81%
Week-42	42	1080205	9,82,974.09	10,80,205.07	9.89%
Week-3	3	1148250	10,53,088.81	11,48,249.80	9.04%
Week-18	18	1063741	9,78,441.30	10,63,740.83	8.72%
Week-33	33	1074741	10,15,951.26	10,74,740.72	5.79%
Week-6	6	1121745	10,64,577.97	11,21,745.13	5.37%
Week-15	15	1056485	10,03,843.69	10,56,484.86	5.24%
Week-23	23	1070103	10,18,518.29	10,70,102.70	5.06%
Week-50	50	1026549	9,80,152.37	10,26,549.11	4.73%
Week-51	51	1070439	10,26,549.11	10,70,439.10	4.28%
Week-45	45	1094927	10,63,063.37	10,94,926.59	3.00%
Week-35	35	1116901	10,85,576.37	11,16,900.64	2.89%
Week-24	24	1099070	10,70,102.70	10,99,070.02	2.71%
Week-14	14	1003844	9,78,564.76	10,03,843.69	2.58%
Week-16	16	1082609	10,56,484.86	10,82,608.69	2.47%
Week-9	9	1093502	10,71,542.29	10,93,501.86	2.05%
Week-38	38	1117638	10,97,403.01	11,17,637.54	1.84%
Week-37	37	1097403	10,78,572.94	10,97,403.01	1.75%
Week-2	2	1053089	10,35,629.32	10,53,088.81	1.69%
Week-25	25	1115663	10,99,070.02	11,15,663.02	1.51%
Total		55315410	10,70,439.10	9,33,134.43	-12.83%


Credit Card Customer Report

Revenue
24M

Interest
4M

INCOME
338M

CSS
3.17



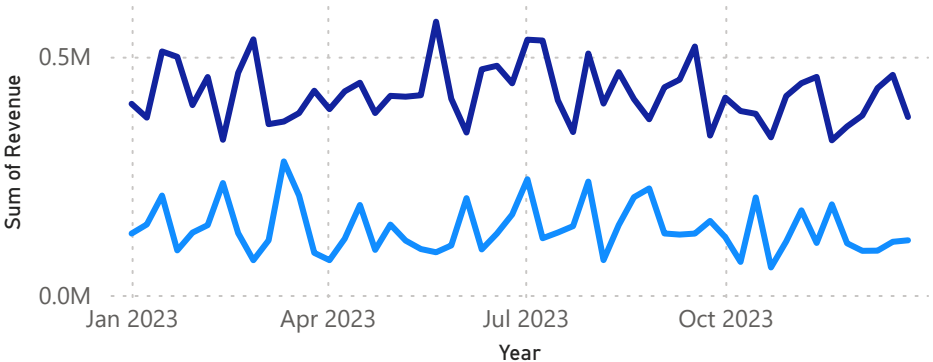
Week_Start_Date
All

Q4 Q3 Q2 Q1

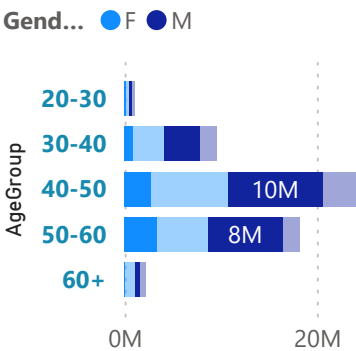
Silver Blue Gold Platinum

Med low high

Sum of Revenue by Year, Quarter, Month, Day and Gender



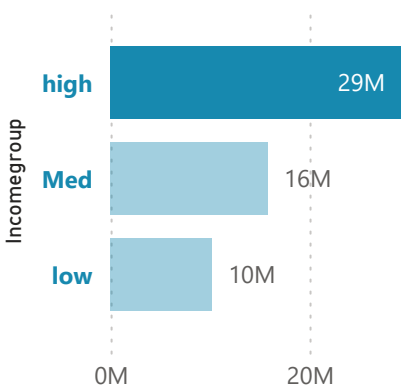
Age Group



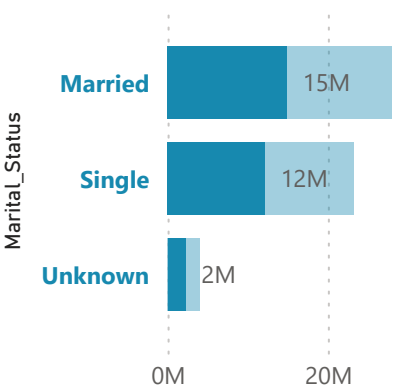
Customer_Job Sum of Revenue Sum of Interest_Earned

Customer_Job	Sum of Revenue	Sum of Interest_Earned
Blue-collar	2420848	337227
Businessman	13751703	2035517
Govt	3839089	563112
Retirees	1380073	193811
Total	29229901	4264333

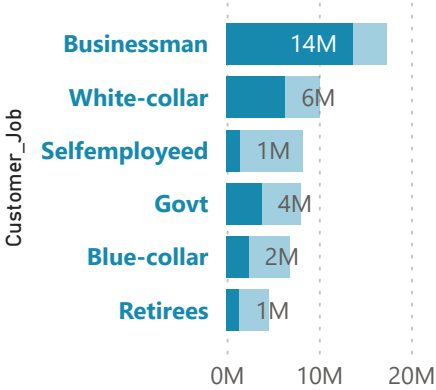
Income Group



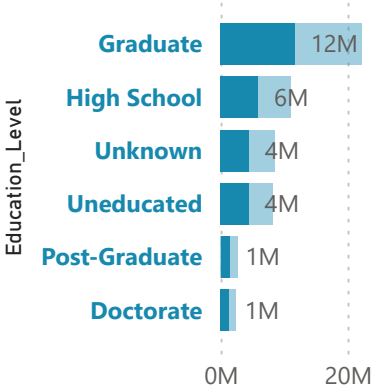
Marital status



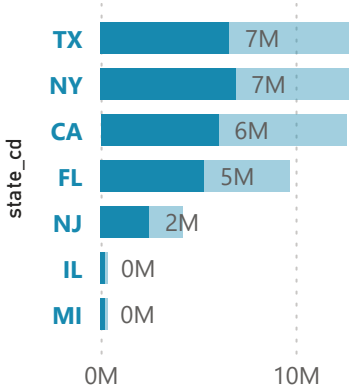
Job Type



Education Level



State Category



Credit Card Transaction Report

45M

Sum of Total_Trans_Amt

12M

Sum of Total_Revol_Amt

8M

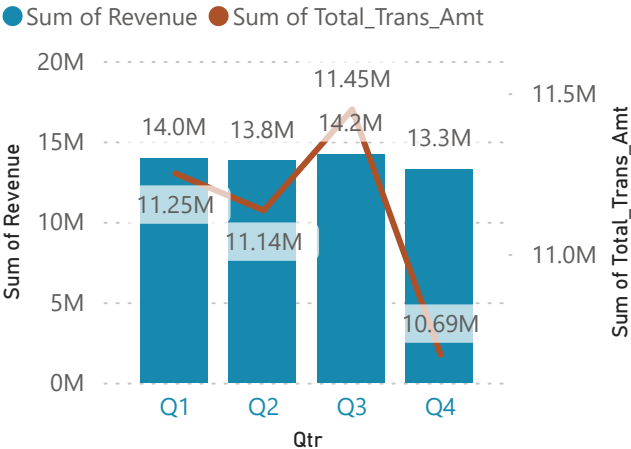
Sum of Interest_Earned

656K

Sum of Total_Trans_Vol


Card_Category	Sum of Revenue	Sum of Total_Trans_Vol	Sum of Interest_Earned
Platinum	1135608	7490	161629
Gold	2454072	18224	373784
Silver	5586332	48599	812081
Blue	46139398	581338	6495888
Total	55315410	655651	7843382

Sum of Revenue and Sum of Total_Trans_Amt by Qtr

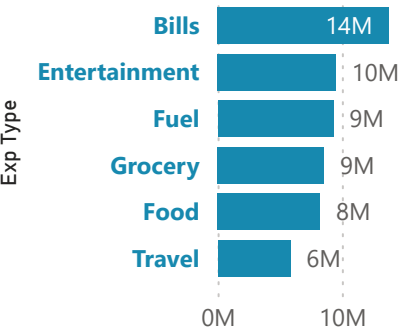


Week_Start_Date

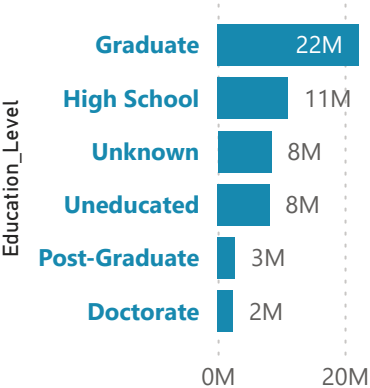
All



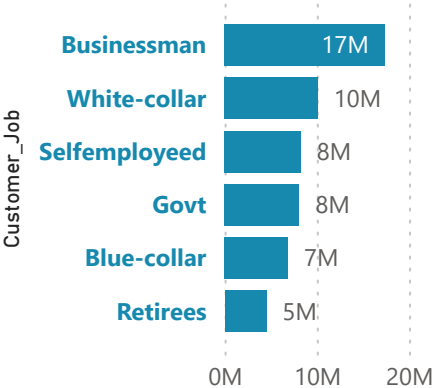
Revenue by Expenditure Type



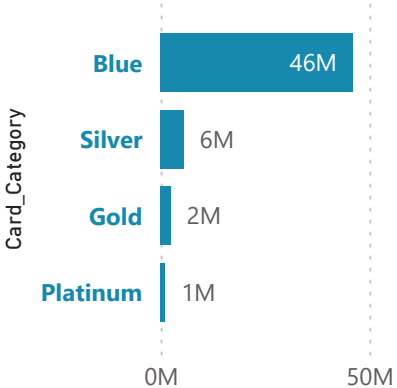
Revenue by EducationType



Revenue by Job Type



Revenue by Card Type



Revenue by use chip Type

