

Credit Card Transaction Report

Q4

Q3

Q2

Q1

Week_Start_Date

All

Revenue
55M

Total Interest
7.8M

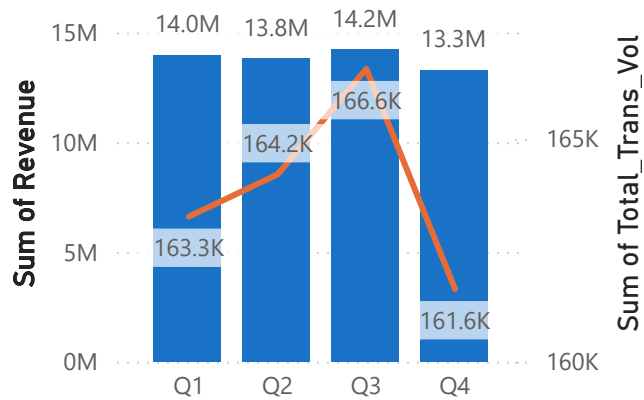
Amount
45M

Count
656K

Card_Category	Sum of Revenue	Sum of Annual_Fees	Sum of Interest_Earned
Blue	46139398	2685635	64,95,887.74
Gold	2454072	56210	3,73,784.16
Platinum	1135608	20665	1,61,629.05
Silver	5586332	187505	8,12,081.28
Total	55315410	2950015	78,43,382.23

Qtr Revenue & Transaction Count

Sum of Revenue Sum of Total_Trans_Vol



Low

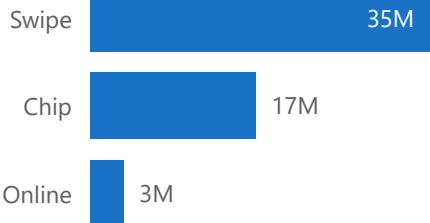
Med

High

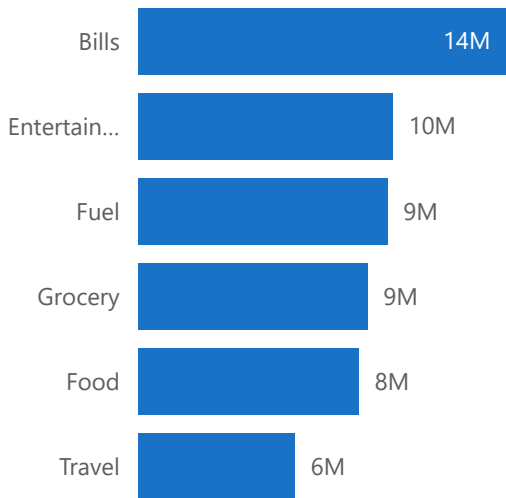
F

M

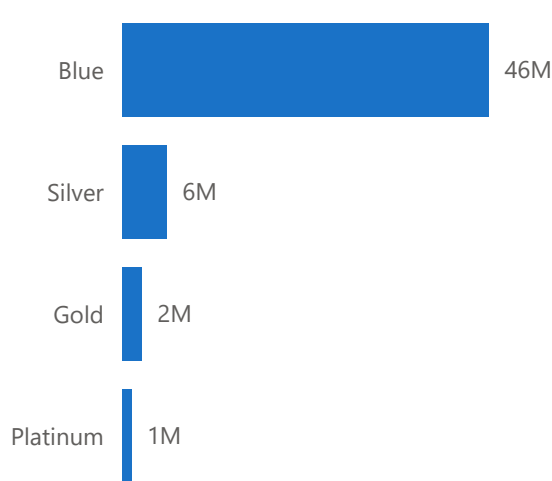
Revenue by Use Chip



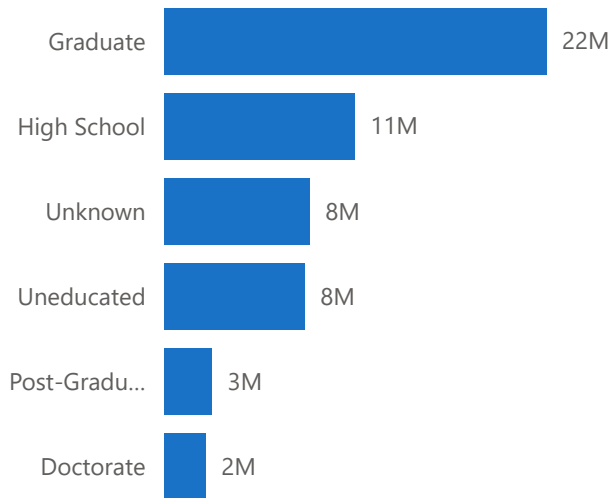
Revenue by Expenditure Type



Revenue by Card Category



Revenue by Education Type



Revenue by Job Type

