













## FILTERS

region	All
market	All
division	All

Top 10

Products

All Values are in USD

Products	net sales 20	net sales 21	21 vs 20
AQ Electron 4 3600 Desktop Processor	3.0M	19.4M	 541.26%
AQ GT 21	0.8M	4.4M	 461.14%
AQ Home Allin1	0.7M	5.2M	 668.99%
AQ LION x1	0.0M	0.8M	 1619.49%
AQ LION x2	0.1M	0.9M	 1668.87%
AQ LION x3	0.1M	1.2M	 1692.25%
AQ Mx NB	0.0M	1.4M	 5623.52%
AQ Pen Drive DRC	0.6M	3.8M	 487.66%
AQ Smash 2	0.4M	11.2M	 2489.49%
AQ Zion Saga	0.7M	3.6M	 428.55%
<b>Grand Total</b>	<b>6.4M</b>	<b>52.0M</b>	<b>708.04%</b>