

Summary	YEAR-WISE ANALYSIS	DATE HIERARCHIAL AND YTD/QTD/MTD A..	LOCATION WISE ANALYSIS	DEPARTMENT-WISE ANALYSIS
---------	--------------------	---	---------------------------	-----------------------------

TECHIC HR ANALYTICS SUMMARY

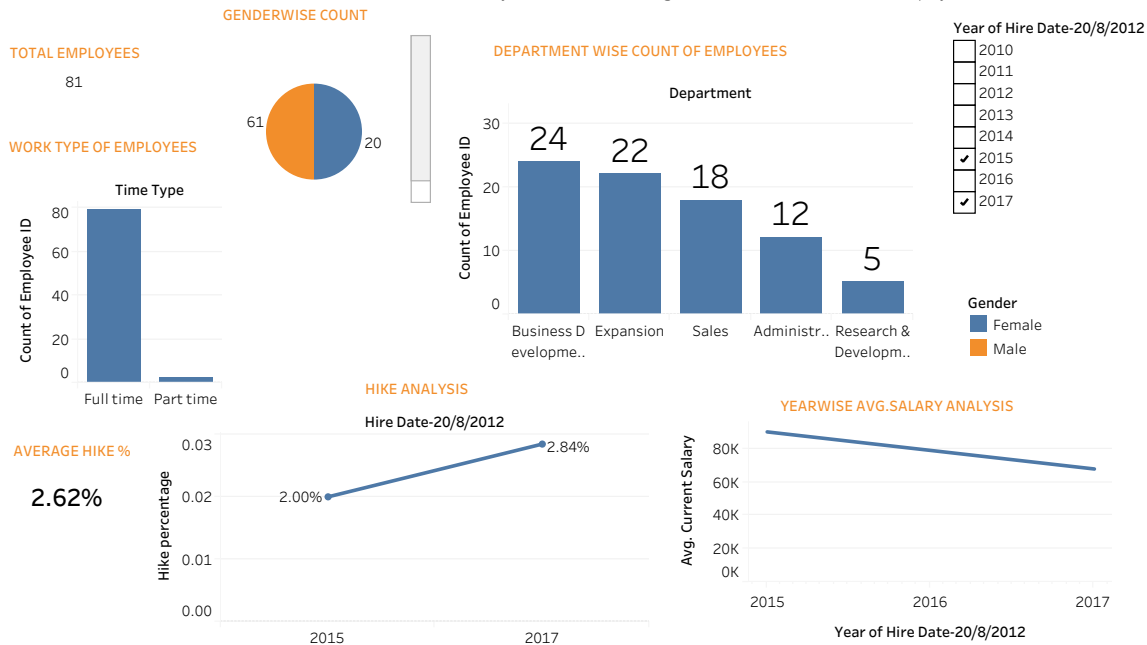
TOTAL EMPLOYEES 150	MALE EMPLOYEES 111	FEMALE EMPLOYEES 39
AVERAGE SALARY \$93,469.36	AVERAGE HIKE 1.74%	AVG. WORK EXPERIENCE 7

# Story 1

Summary	YEAR-WISE ANALYSIS	DATE HIERARCHIAL AND YTD/QTD/MTD A..	LOCATION WISE ANALYSIS	DEPARTMENT-WISE ANALYSIS
---------	--------------------	--------------------------------------	------------------------	--------------------------

## YEAR WISE ANALYSIS

Select the year from filter on the right side to know the details of the employees



Story 1

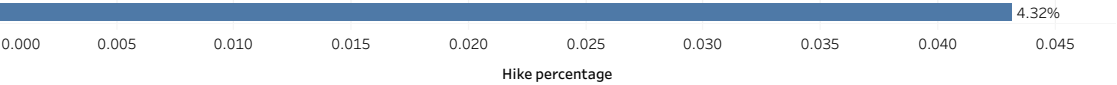
Summary	YEAR-WISE ANALYSIS	DATE HIERARCHIAL AND YTD/QTD/MTD A..	LOCATION WISE ANALYSIS	DEPARTMENT-WISE ANALYSIS
---------	--------------------	--------------------------------------	------------------------	--------------------------

YTD, QTD, MTD ANALYSIS FOR 2017.

ANALYSIS ON CURRENT SALARY. CHOOSE YTD/MTD/QTD PARAMETERS ON RIGHT SIDE.



ANALYSIS ON HIKE %. CHOOSE YTD/QTD/MTD FROM RIGHT SIDE

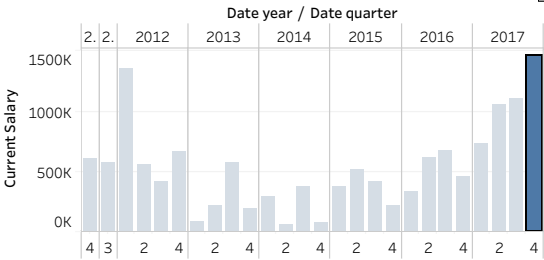
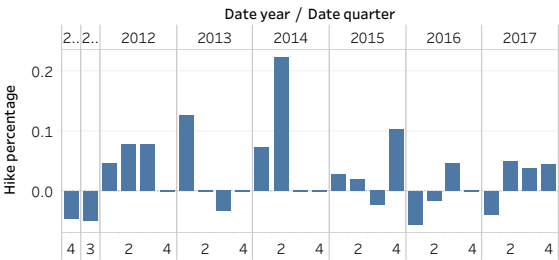


Select Timeframe  
QTD

- Date year
- ☒ 2010
  - ☒ 2011
  - ☒ 2012
  - ☒ 2013
  - ☒ 2014
  - ☒ 2015
  - ☒ 2016
  - ☒ 2017

- Date quarter
- ☒ 1
  - ☒ 2
  - ☒ 3
  - ☒ 4

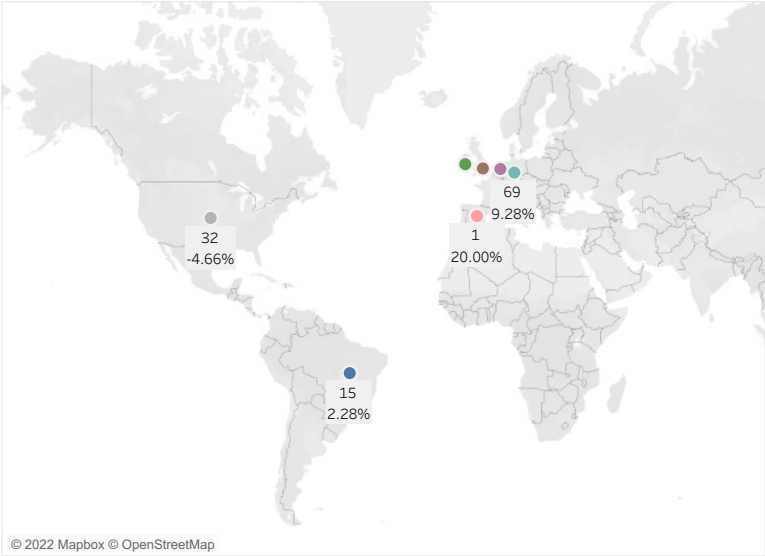
DATE WISE HIERARCHY ANALYSIS



Summary	YEAR-WISE ANALYSIS	DATE HIERARCHIAL AND YTD/QTD/MTD A..	LOCATION WISE ANALYSIS	DEPARTMENT-WISE ANALYSIS
---------	--------------------	--------------------------------------	------------------------	--------------------------

LOCATION WISE ANALYSIS

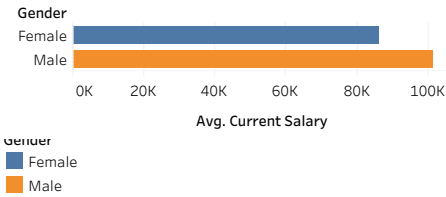
LOCATION WISE COUNT OF EMPLOYEES AND HIKE PERCENT



- Country
- ☒ Brazil
  - ☐ Bulgaria
  - ☐ Denmark
  - ☒ Germany
  - ☒ Ireland
  - ☐ Lithuania
  - ☒ Netherlands
  - ☒ Spain
  - ☐ United Kingdom
  - ☒ United States of America

- Country
- ☐ Brazil
  - ☐ Germany
  - ☐ Ireland
  - ☐ Netherlands
  - ☐ Spain
  - ☐ United Kingdom
  - ☐ United States of America

LOCATION WISE AVG SALARY AND AVG WORK EXPERIENCE



Story 1

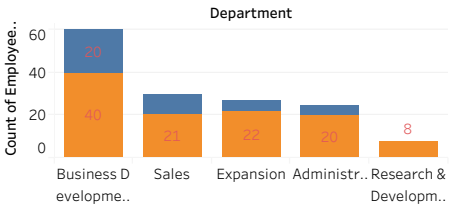
Summary	YEAR-WISE ANALYSIS	DATE HIERARCHIAL AND YTD/QTD/MTD A..	LOCATION WISE ANALYSIS	DEPARTMENT-WISE ANALYSIS
---------	--------------------	--------------------------------------	------------------------	--------------------------

DEPARTMENT WISE ANALYSIS

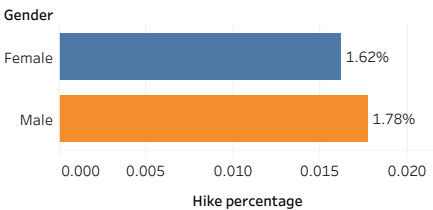
- Department
- ☒ Administration
  - ☒ Business Development
  - ☒ Expansion
  - ☒ Research & Developm..
  - ☒ Sales

- Gender
- ☒ Female
  - ☒ Male

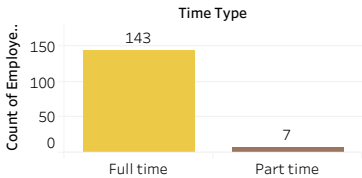
DEPARTMENT WISE GENDER WISE EMPLOYEE COUNT



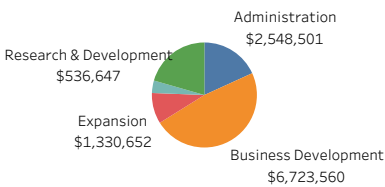
DEPARTMENT WISE HIKE ANALYSIS



DEPT WISE COUNT OF WORKTYPE OF EMPLOYEES



TOTAL SALARY ACROSS DEPARTMENTS



DEPARTMENT WISE AVERAGE SALARIES

