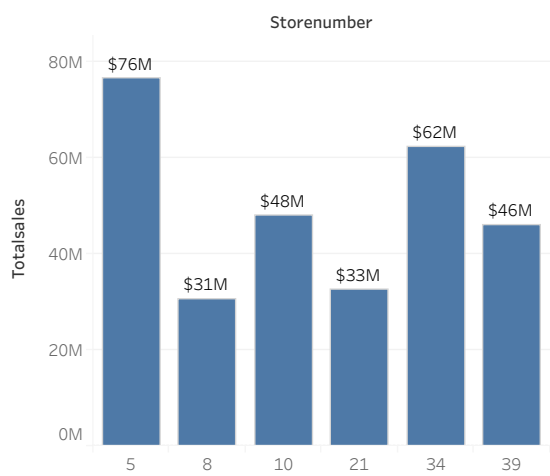


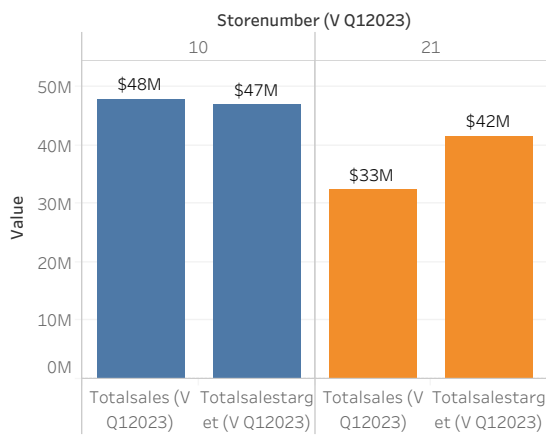
Stores 10 and 21

Q1 - Give an overall assessment of Stores..	Q2 - Bonus Allotment of \$2M for the stores.	Q3 - Assess product sales by day of the we..	Q4 - Should any new stores be opened?
---	--	--	---------------------------------------

Total Sales across the stores by year



Stores 10&21 Total Sales vs Total Target Sales (2013)



Storenumber

☒ 5

☒ 8

☒ 10

☒ 21

Year

☒ 2013

☐ 2014

Storenumber

☐ 5

☐ 8

☒ 10

☒ 21

Storenumber (V Q12023)

☒ 10

☒ 21

Storenumber (V Q12024)

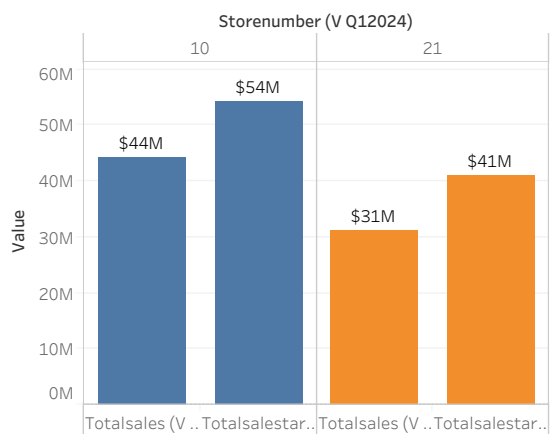
☐ 5

☐ 8

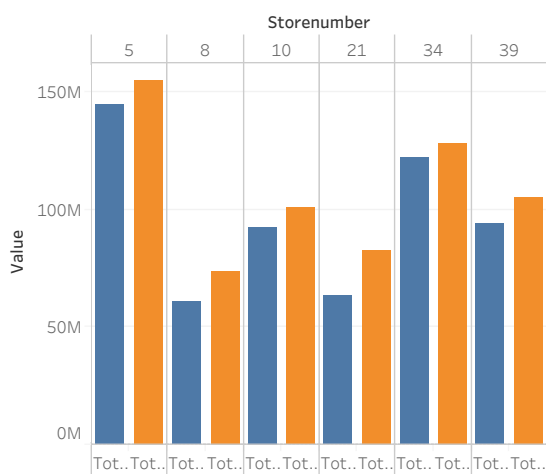
☒ 10

☒ 21

Stores 10&21 Total Sales vs Total Target Sales (2014)



Did the stores meet its target?



Storenumber (V Q12024)

☒ 10

☒ 21

Year

☒ 2013

☒ 2014

Storenumber

☒ 5

☒ 8

☒ 10

☒ 21

Measure Names

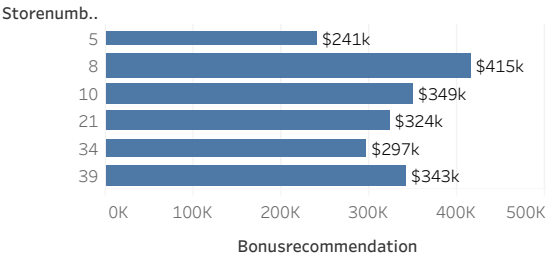
☒ Totalsales

☒ Totalsalestarget

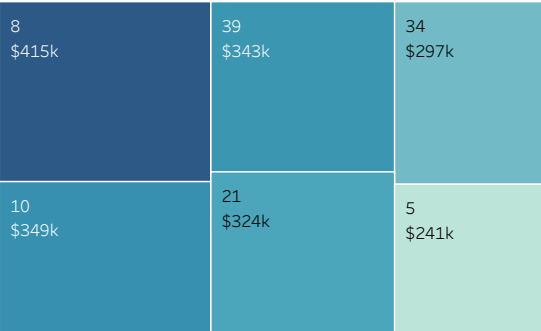
Stores 10 and 21

Q1 - Give an overall assessment of Stores..	Q2 - Bonus Allotment of \$2M for the stores.	Q3 - Assess product sales by day of the we..	Q4 - Should any new stores be opened?
---	--	--	---------------------------------------

Bonus Allotment of \$2M for all stores



Treemap of Bonus Allotment of \$2M for all stores



Storenumber (V Q2)

☒ 5

☒ 8

☒ 10

☒ 21

☒ 34

☐ ..

Bonusrecommendation

☐ 241,070

☐ 300,000

☐ 350,000

☐ 415,411

Storenumber (V Q12024)

☒ 5

☒ 8

☒ 10

☒ 21

☒ 34

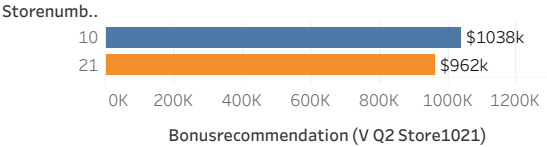
☐ ..

Bonusrecommendation

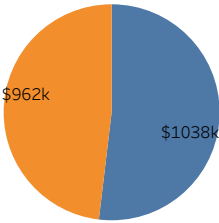
☐ \$241k

☐ \$415k

Bonus Allotment of \$2M for Stores 10 & 21



Piechart of Bonus Allotment of \$2M for Stores 10 & 21



Storenumber (V Q2 Store..)

☒ 10

☒ 21

Storenumber (V Q4)

☒ 5

☒ 8

☒ 10

☒ 21

☒ 34

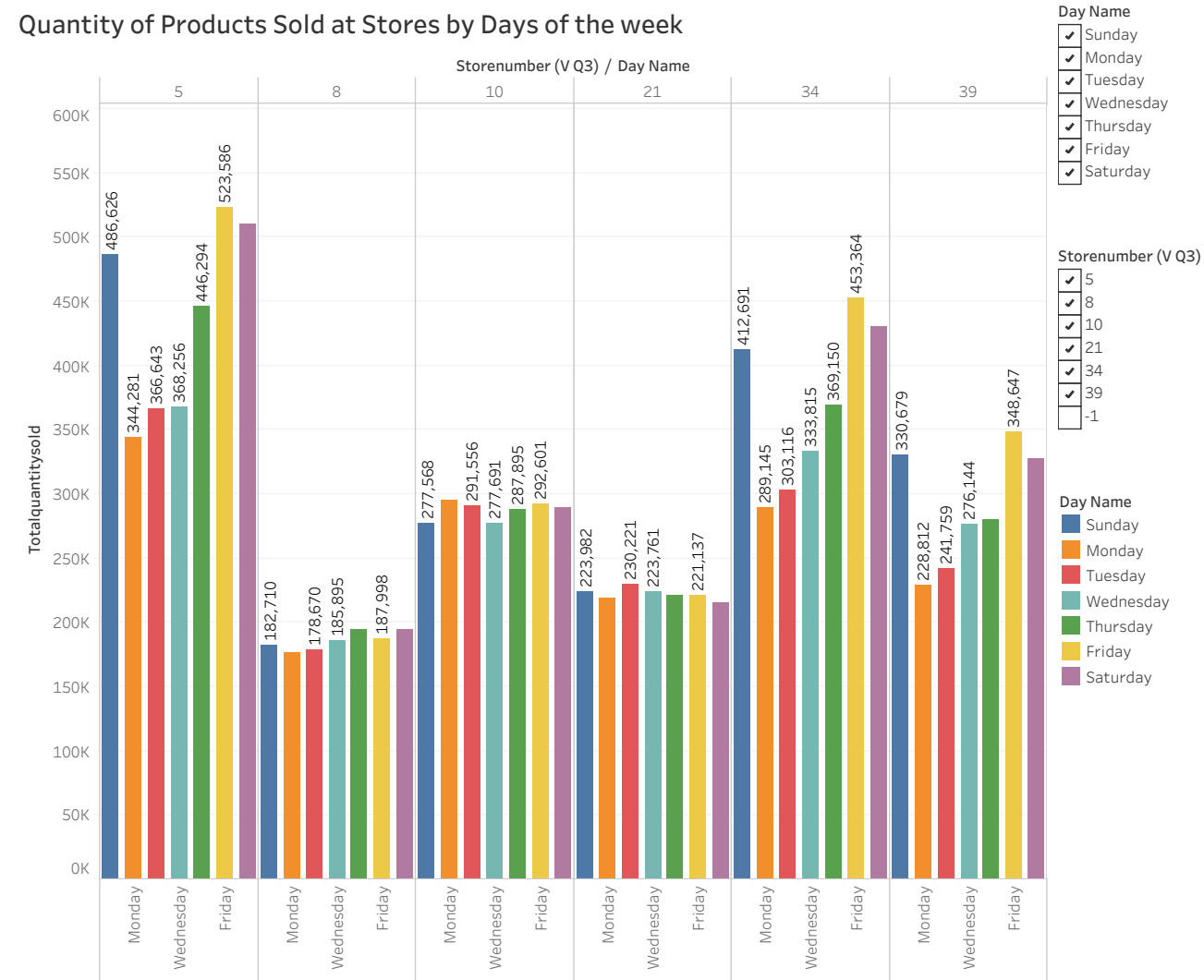
☐ ..

Bonusrecommendation (..)

☐ \$2000k

Stores 10 and 21

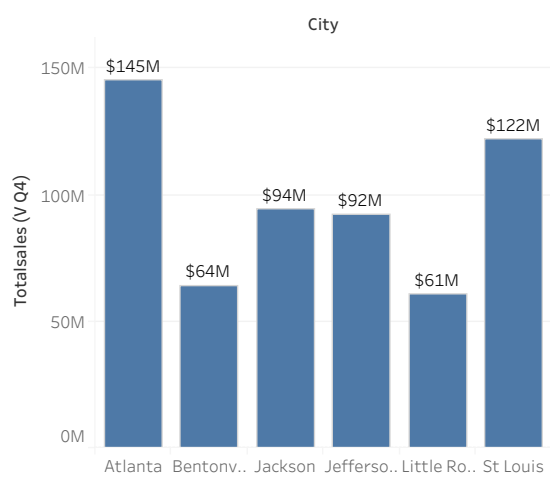
Q1 - Give an overall assessment of Stores..	Q2 - Bonus Allotment of \$2M for the stores.	Q3 - Assess product sales by day of the we..	Q4 - Should any new stores be opened?
---	--	--	---------------------------------------



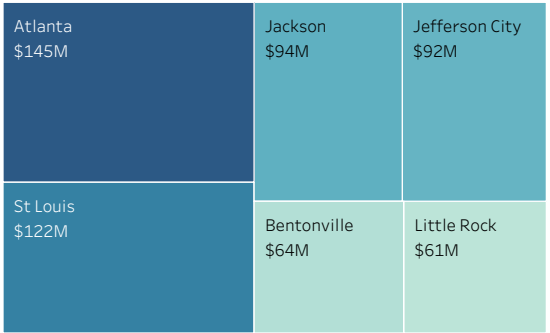
Stores 10 and 21

Q1 - Give an overall assessment of Stores..	Q2 - Bonus Allotment of \$2M for the stores.	Q3 - Assess product sales by day of the we..	Q4 - Should any new stores be opened?
---	--	--	---------------------------------------

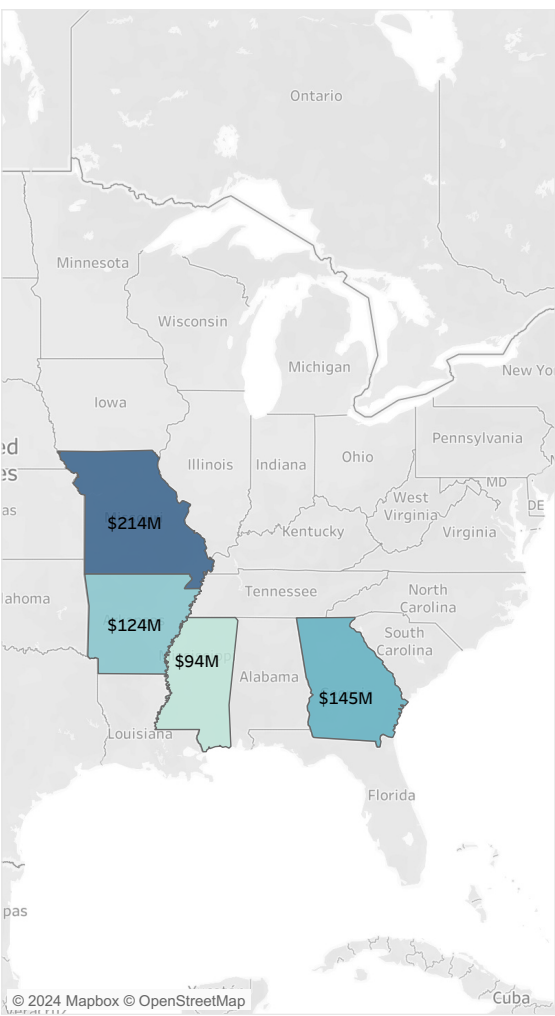
Total Sales across Cities



Treemap of Total Sales across Cities



Total Sales across State Provinces



Storenumber (V Q4)

- ☒ 5
- ☒ 8
- ☒ 10
- ☒ 21
- ☒ 34
- ☒ 39
- ☒ -1

State Province

- ☒ Arkansas
- ☒ Georgia
- ☒ Mississippi
- ☒ Missouri
- ☐ Unknown

Totalsales (V Q4)



City

- ☒ Atlanta
- ☒ Bentonville
- ☒ Jackson
- ☒ Jefferson City
- ☒ Little Rock
- ☒ St Louis
- ☐ Unknown