

Varun Dixit

Revenue Analysis Dashboard

127M

Total Revenue (USD)

9

Total Regions

17

Total Sales Reps

3264

Total Transactions

Year

2019

2020

Quarter

QTR 1

QTR 3

QTR 2

QTR 4

Store

Store 1

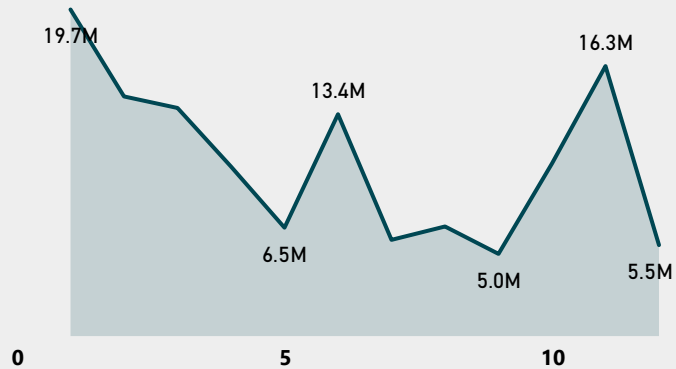
Store 3

Store 5

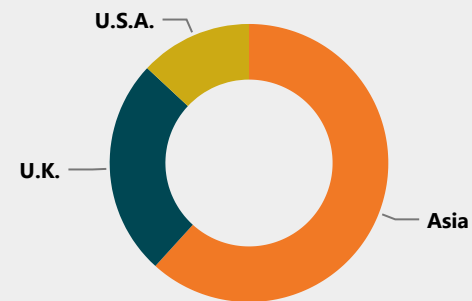
Store 2

Store 4

Revenue By Month

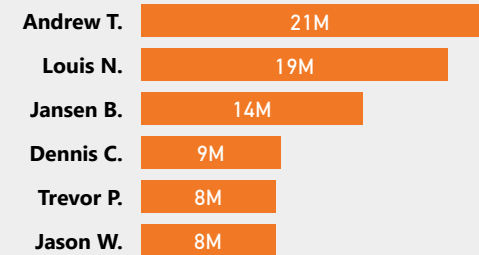


Revenue By Region

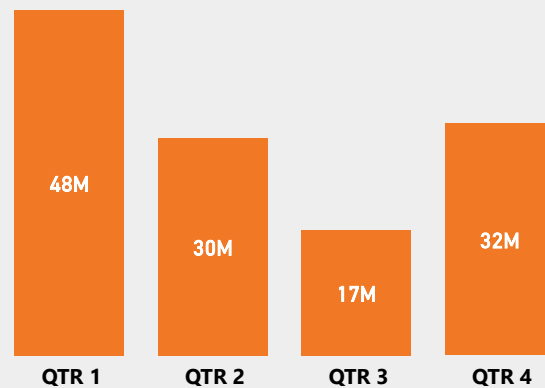


Revenue By Sales Reps

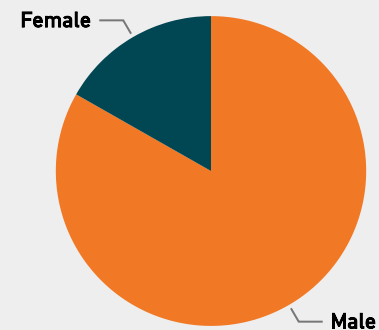
Female Male



Revenue By Quarter



Revenue By Gender



Revenue By Product

