

5731

Sum of Runs

51.67

Batting Average

201

Sum of 6s

520

Sum of 4s

82.50

Strike Rate

23

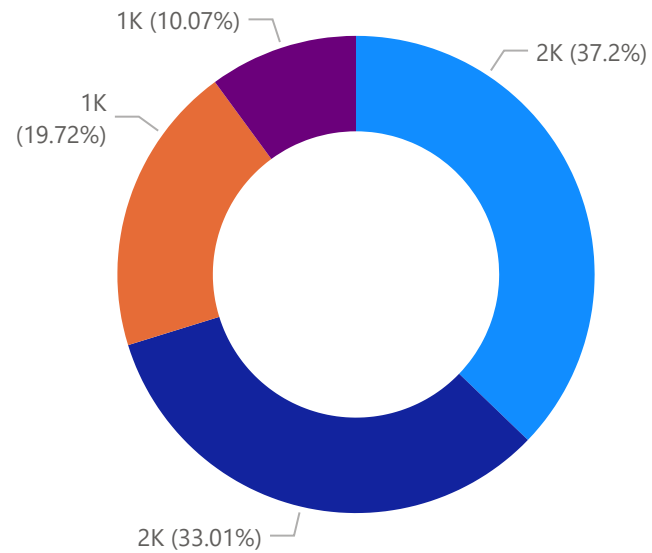
cenutry

5523

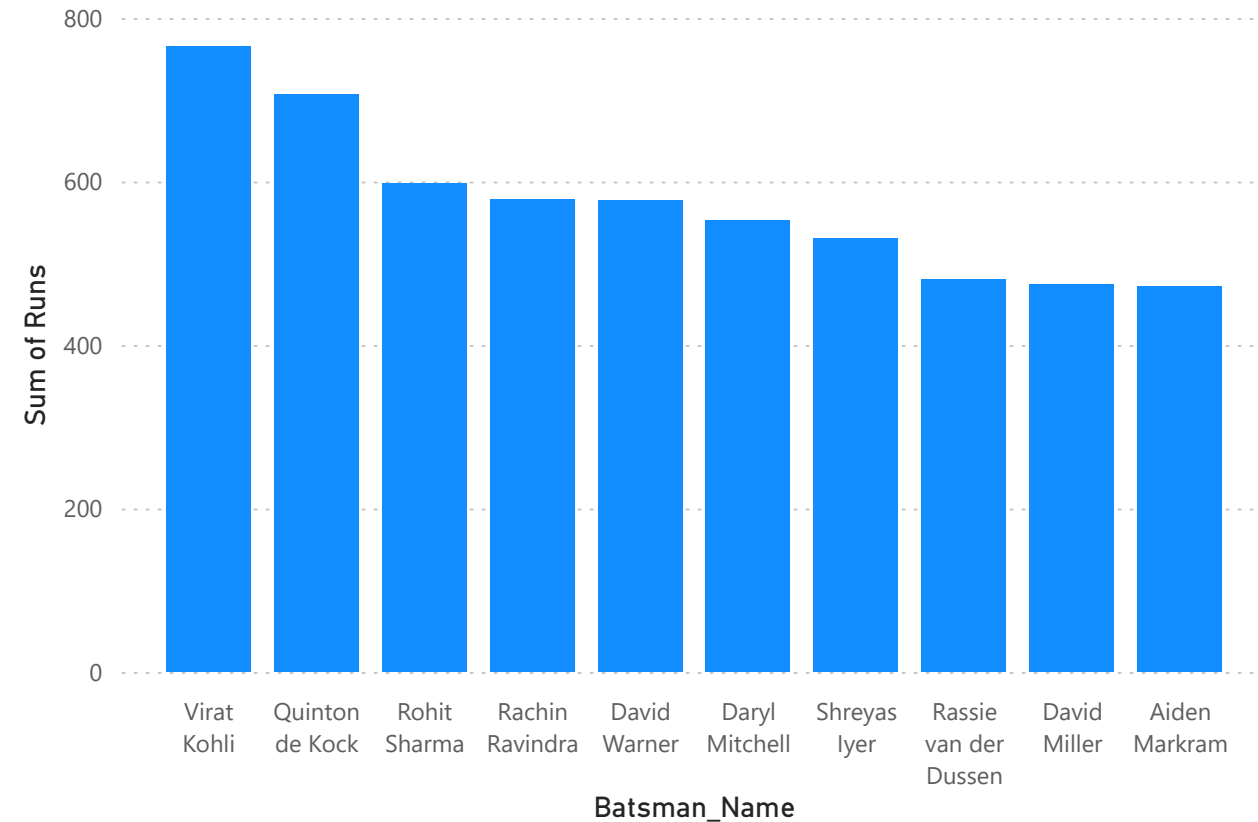
Sum of Balls

Runs by Team_Innings

South Africa India New Zealand Australia

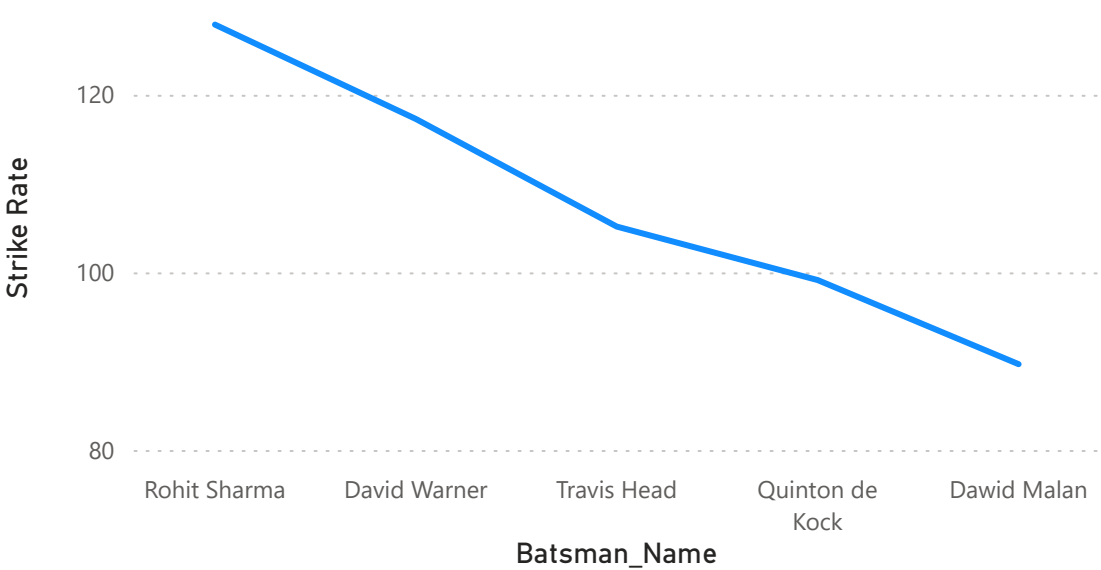


Sum of Runs by Batsman_Name

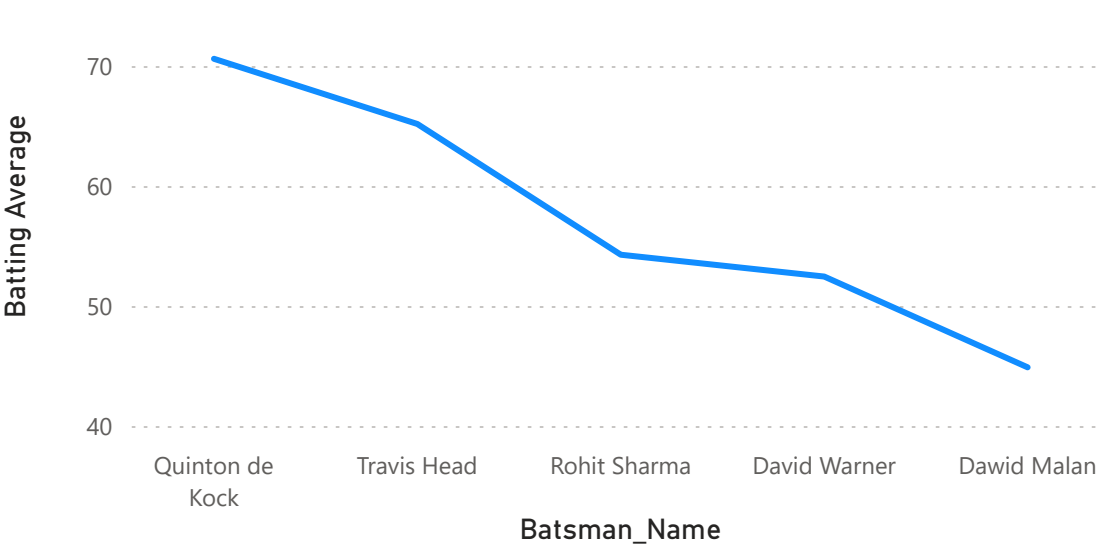


Batsman_Name	First Team_Innings	Median of Batting_Position	Sum of Runs	Sum of Balls	cenutry	Sum of 4s	Sum of 6s	Strike Rate	Batting Average
Quinton de Kock	South Africa	1	706	675	5	65	26	99.14	70.60
Rohit Sharma	India	1	597	474	1	66	31	127.90	54.27
David Warner	Australia	2	577	539	2	53	28	117.28	52.45
Dawid Malan	England	2	404	400	1	50	9	89.66	44.89
Travis Head	Australia	1	391	306	2	46	15	105.16	65.17

Strike Rate by Batsman_Name

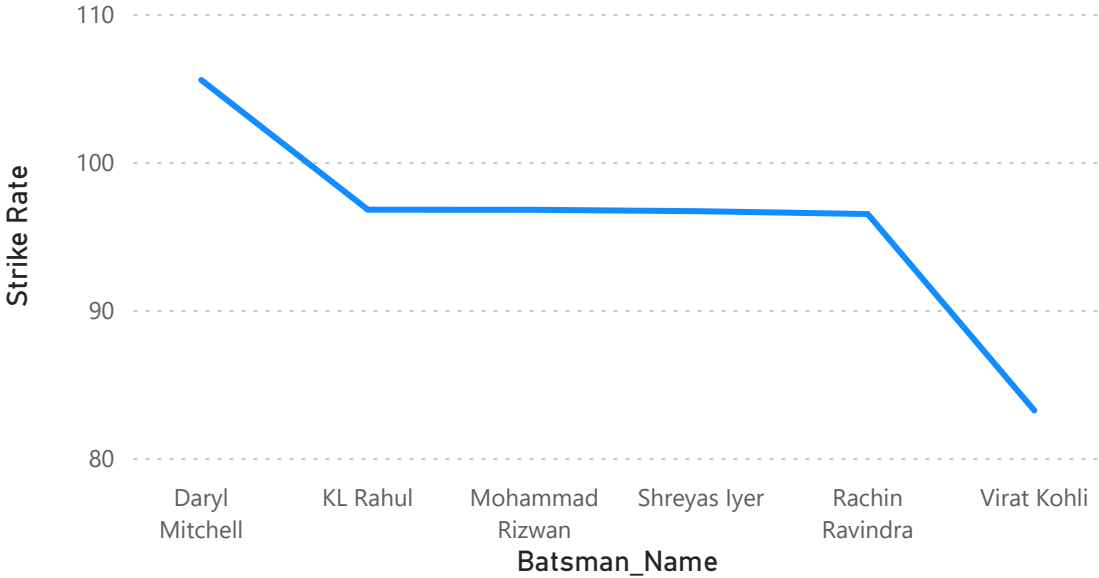


Batting Average by Batsman_Name

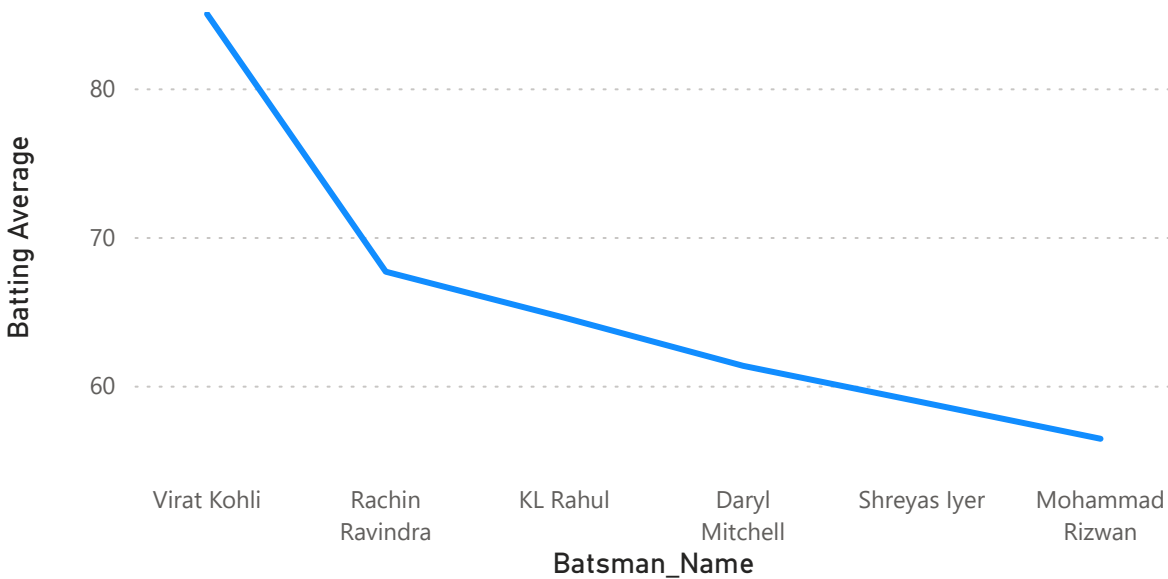


Batsman_Name	Team_Innings	Median of Batting_Position	Sum of Runs	Sum of Balls	cenutry	Sum of 4s	Sum of 6s	Strike Rate	Batting Average
Virat Kohli	India	3	765	847	3	68	9	83.21	85.00
Daryl Mitchell	New Zealand	4	552	497	2	48	22	105.54	61.33
Shreyas Iyer	India	4	530	468	2	37	24	96.67	58.89
KL Rahul	India	5	452	498	1	38	9	96.78	64.57
Rachin Ravindra	New Zealand	3	406	380	2	32	13	96.48	67.67
Mohammad Rizwan	Pakistan	4	395	414	1	38	5	96.77	56.43

Strike Rate by Batsman_Name

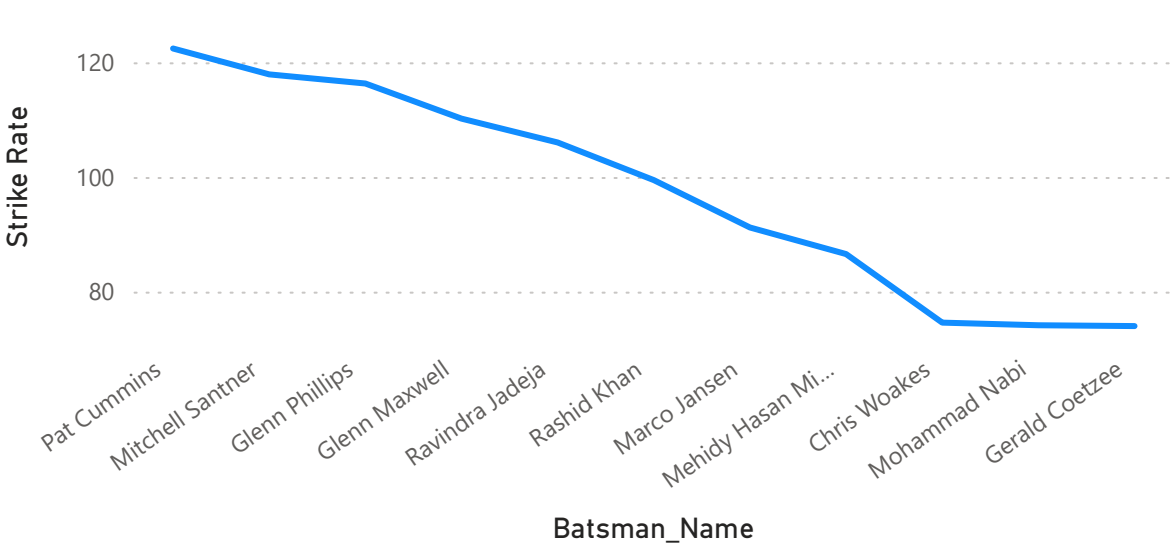


Batting Average by Batsman_Name

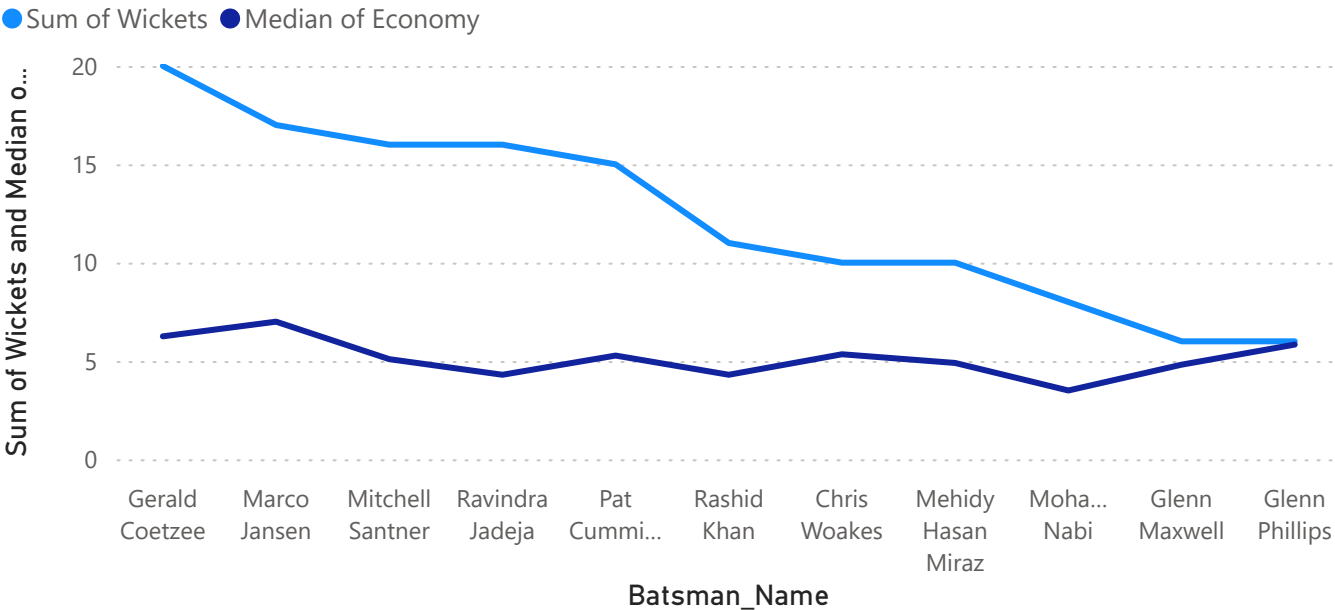


Batsman_Name	First Team_Innings	Median of Batting_Position	Sum of Runs	Strike Rate	Sum of Wickets	Median of Economy
Glenn Maxwell	Australia	6	389	110.18	6	4.81
Glenn Phillips	New Zealand	6	269	116.31	6	5.84
Marco Jansen	South Africa	7	183	91.19	17	7.00
Chris Woakes	England	8	120	74.60	10	5.34
Ravindra Jadeja	India	7	120	106.02	16	4.30
Rashid Khan	Afghanistan	8	105	99.46	11	4.30
Mitchell Santner	New Zealand	8	103	117.90	16	5.09
Pat Cummins	Australia	8	80	122.41	15	5.28
Gerald Coetzee	South Africa	8	73	74.00	20	6.25
Mehidy Hasan Miraz	Bangladesh	8	68	86.56	10	4.90
Mohammad Nabi	Afghanistan	7	55	74.14	8	3.50

Strike Rate and First Team_Innings by Batsman_Name

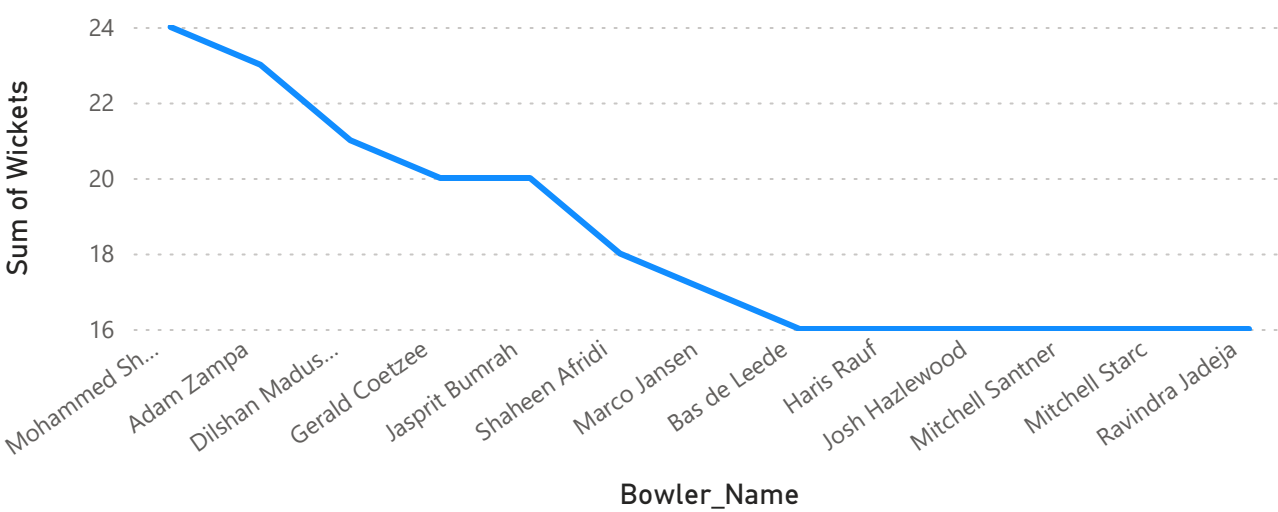


Sum of Wickets and Median of Economy by Batsman_Name



Bowler_Name	First Bowling_Team	Sum of Maidens	Sum of Wickets	Median of Economy
Mohammed Shami	India	4	24	5.40
Adam Zampa	Australia	1	23	5.80
Dilshan Madushanka	Sri Lanka	4	21	6.90
Gerald Coetzee	South Africa	1	20	6.25
Jasprit Bumrah	India	9	20	3.90
Shaheen Afridi	Pakistan	3	18	5.80
Marco Jansen	South Africa	3	17	7.00
Bas de Leede	Netherlands	0	16	7.15
Haris Rauf	Pakistan	1	16	6.40
Josh Hazlewood	Australia	8	16	4.50
Mitchell Santner	New Zealand	4	16	5.09
Mitchell Starc	Australia	2	16	5.69
Ravindra Jadeja	India	4	16	4.30

Sum of Wickets and First Bowling_Team by Bowler_Name



Sum of Economy and First Bowling_Team by Bowler_Name

