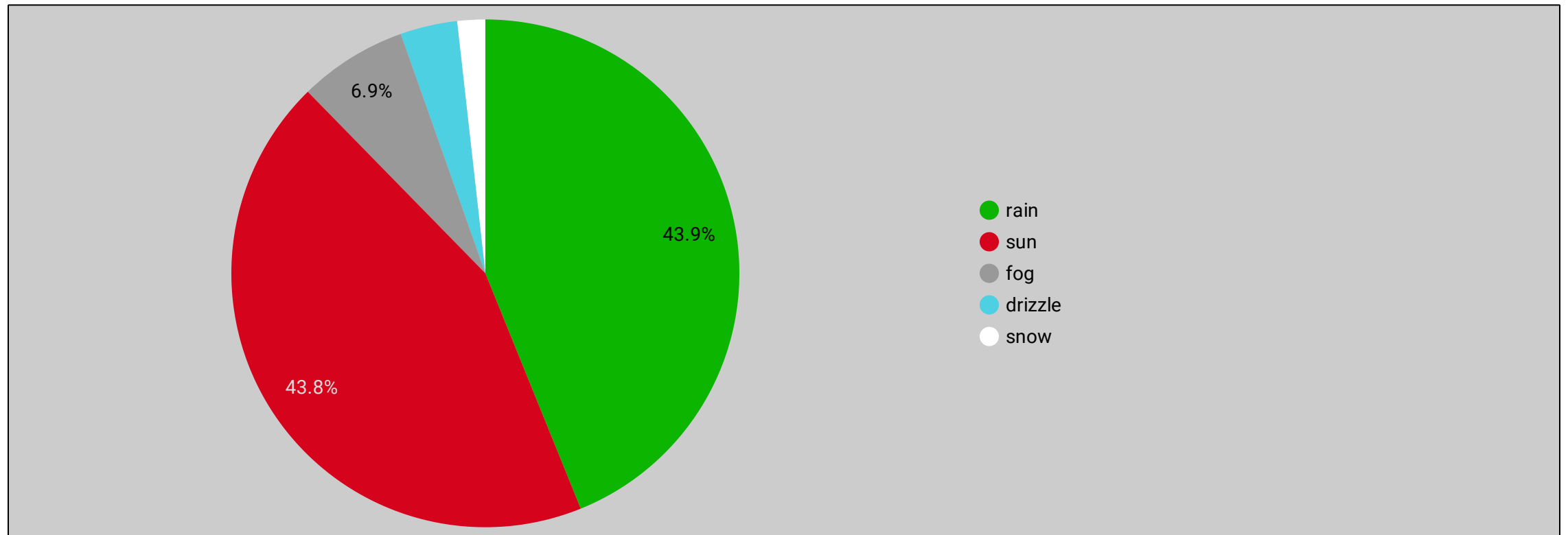
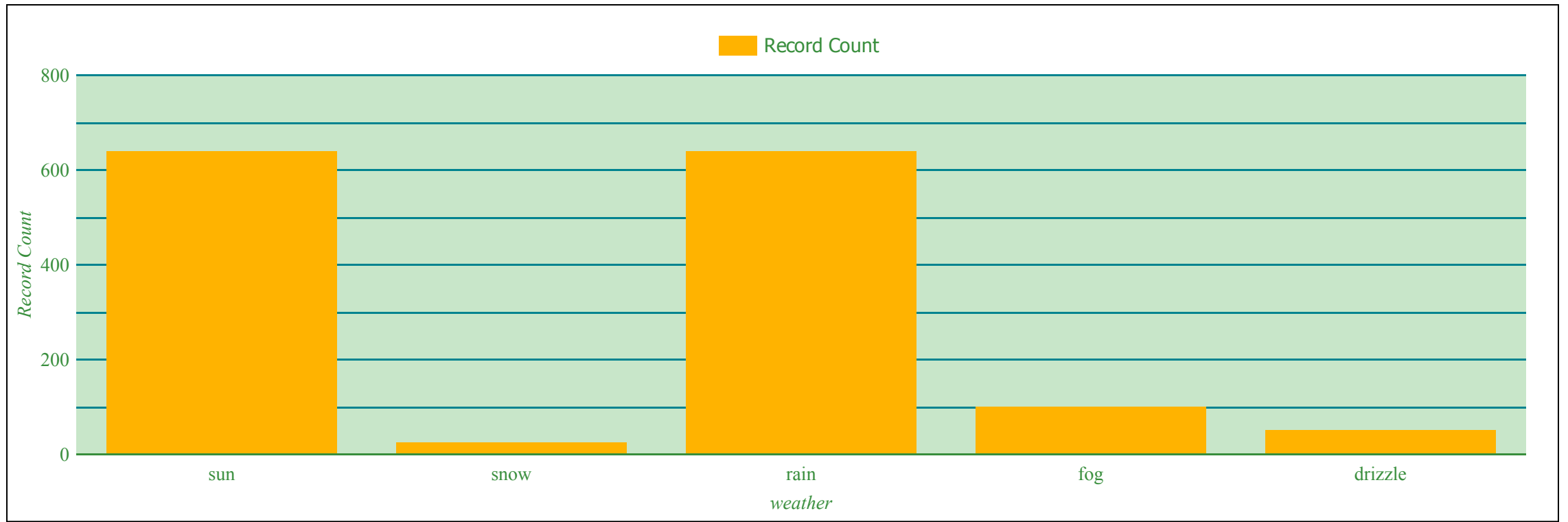


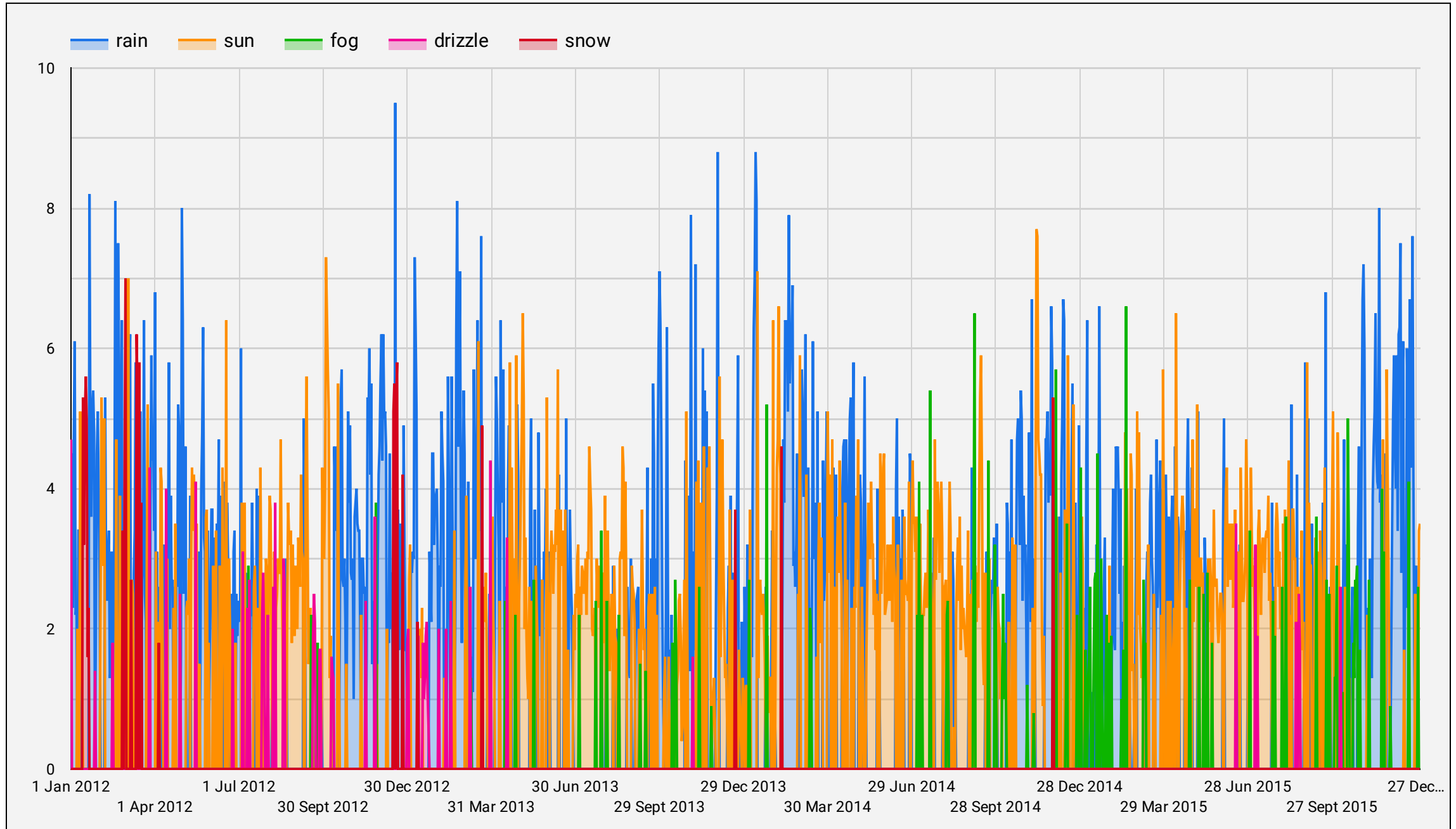
# Weather Report(2012-2015)

	date ▼	temp_min	temp_max	wind	weather
1.	31 Dec 2015	-2.1	5.6	3.5	sun
2.	30 Dec 2015	-1	5.6	3.4	sun
3.	29 Dec 2015	0.6	7.2	2.6	fog
4.	28 Dec 2015	1.7	5	1.3	rain
5.	27 Dec 2015	1.7	4.4	2.9	rain
6.	26 Dec 2015	0	4.4	2.5	sun
7.	25 Dec 2015	2.2	5	1.5	rain
8.	24 Dec 2015	2.2	5.6	4.3	rain
9.	23 Dec 2015	2.8	5	7.6	rain
10.	22 Dec 2015	2.8	7.8	5	rain
11.	21 Dec 2015	2.8	5.6	4.3	rain
12.	20 Dec 2015	4.4	7.8	6.7	rain
13.	19 Dec 2015	2.8	8.3	4.1	fog
14.	18 Dec 2015	4.4	8.9	5.1	rain
15.	17 Dec 2015	3.9	6.7	6	rain
16.	16 Dec 2015	2.8	6.1	2.3	rain
17.	15 Dec 2015	1.1	6.7	2.9	rain

## RELATIONSHIP BETWEEN WEATHER AND COUNT



## RELATIONSHIP BETWEEN DATE AND WIND BY WEATHER



# RELATIONSHIP BETWEEN DATE AND PRECIPITATION

