

HR Analytics Dashboard

1470

Total_employees

20K

Max_Salary

6.50...

Average_Salary

1009

Min_Salary

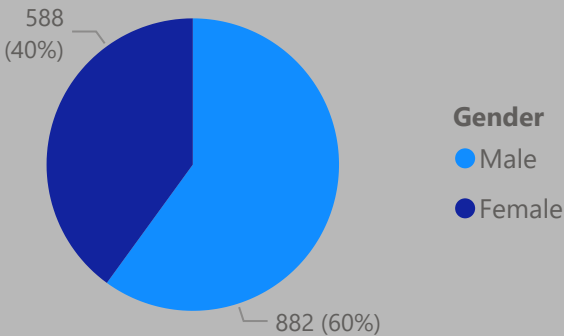
588

Female count

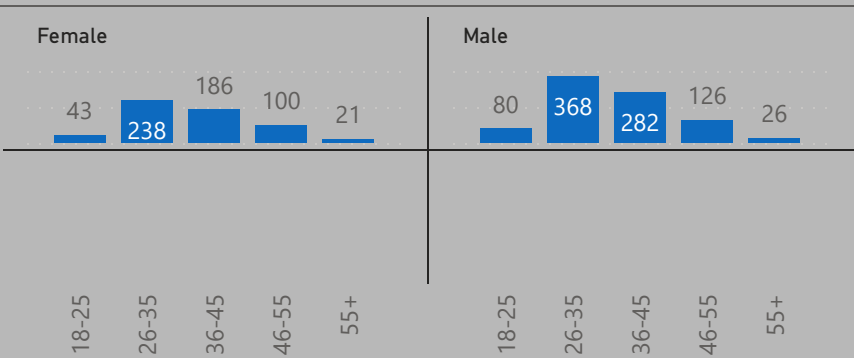
882

Male count

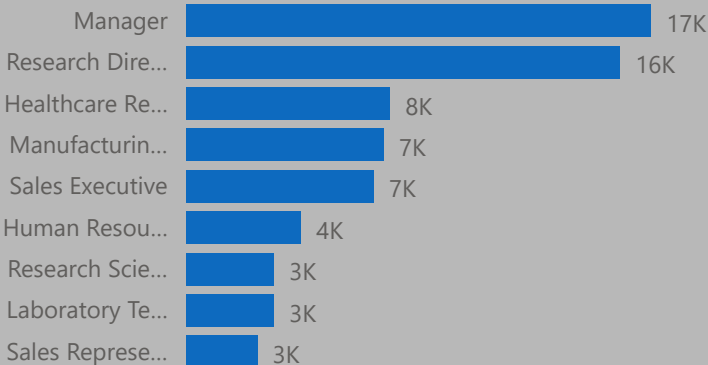
Employees



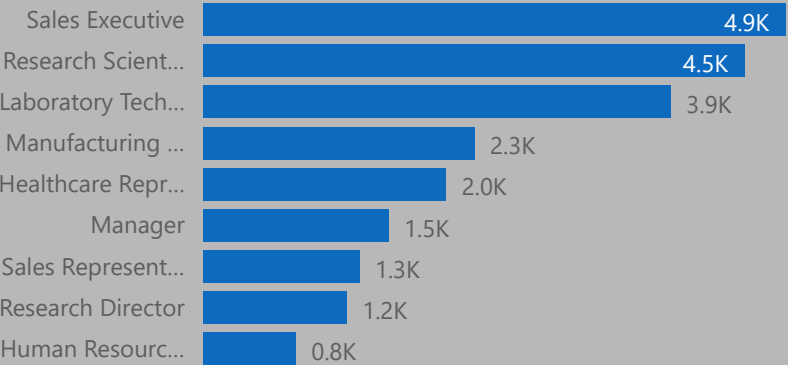
Total_employees by AgeGroup and Gender



Highest Paying Jobs



Percent Salary Hike



Top 5 employees

EmpID	Age	Gender	MonthlyIncome
RM191	52	Male	19999
RM747	41	Female	19973
RM852	56	Female	19943
RM166	50	Female	19926
RM569	55	Male	19859

Bottom 5 employees

EmpID	Age	Gender	MonthlyIncome
RM1339	30	Male	1081
RM1366	29	Male	1091
RM514	20	Male	1009
RM728	18	Male	1051
RM765	28	Male	1052

16.12

Attrition_Rate

237

Attrition_Count

1233

Active_Employees

501

Active Female E...

732

Active Male Emp...

AgeGroup

All

Gender

All

