

blinkit

india's Last Minute App

Outlet Location Type

All

Outlet Size

All

Item Type

All

3.92

AVG RATING

\$141

AVG SALES

\$1.20M

TOTAL SALES

9K

NO OF ITEMS

Total Sales

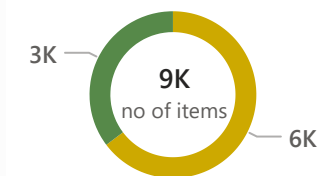
Avg sales

Avg Rating

no of items

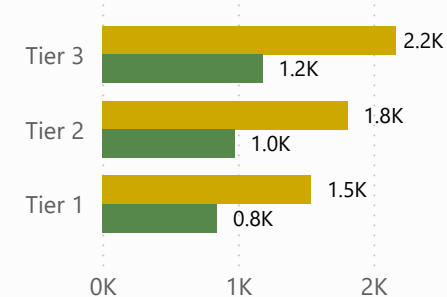
Fat Content

Low Fat Regular

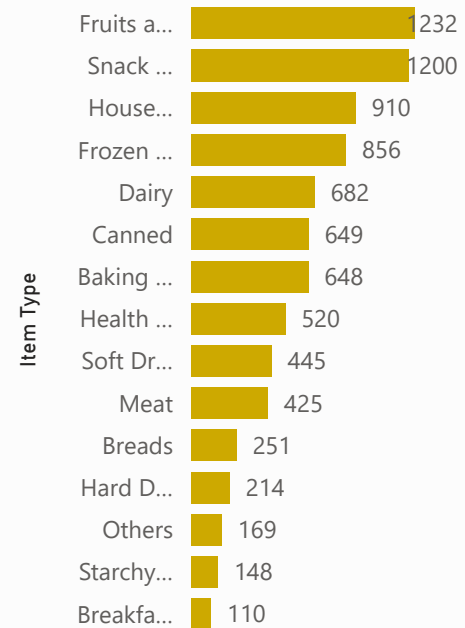


FAT BY OUTLET

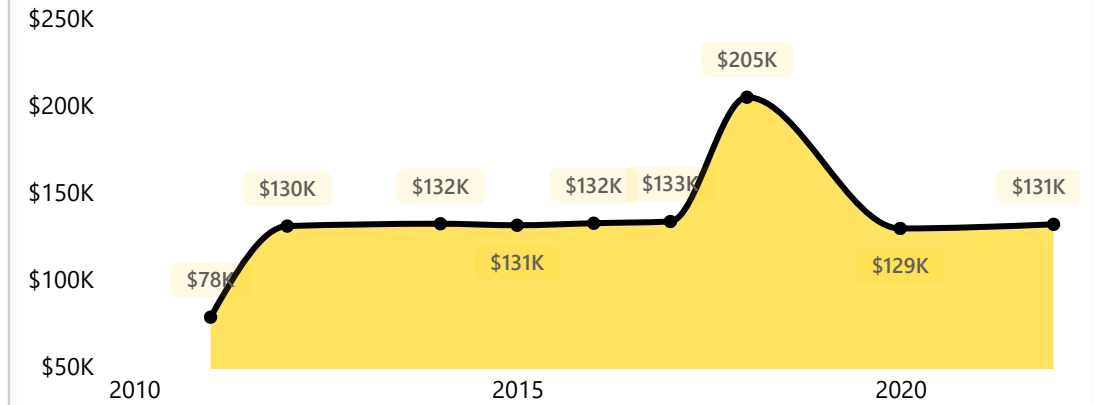
Low Fat Regular



ITEM TYPE

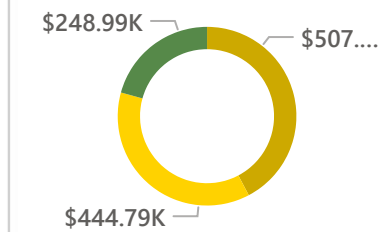


OUTLET ESTABLISHMENT

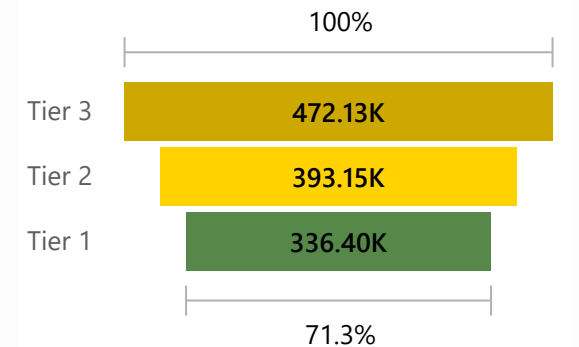


OUTLET SIZE

Medium Small High



OUTLET LOCATION



Outlet Type	Total Sales	no of items	Avg Rating	Avg sales	Item Visibility
Grocery Store	\$151.94K	1083	3.93	\$140	113.57
Supermarket Type1	\$787.55K	5577	3.92	\$141	338.65
Supermarket Type2	\$131.48K	928	3.93	\$142	56.62
Supermarket Type3	\$130.71K	935	3.91	\$140	54.80