





10,000.00		Search for Coin		Interest Deducted			
Crypto	Portfolio	3 Day Revenue (USDT)	3 Day Cum. Funding Rate / APR	Previous Funding Rate	Next Funding Rate	Spread Rate	Action
 ZRX	S ZRX/USDT	488.61	-9.7723% / 2272.34%	-0.13627%	-0.17702%	2.0752%	Trade
	B ZRXUSDT Perpetual						
 GAS	S GAS/USDT	452.60	-9.0521% / 1101.33%	-0.03106%	-0.03176%	0.1995%	Trade
	B GASUSDT Perpetual						
 POLYX	S POLYX/USDT	326.78	-6.5357% / 795.16%	-2.00000%	-0.33458%	2.9889%	Trade
	B POLYXUSDT Perpetual						
 ONT	S ONT/USDT	291.43	-5.8287% / 709.15%	-0.00155%	-0.00526%	0.2949%	Trade
	B ONTUSDT Perpetual						

x coin	bianance Data of x coin
	Delta exchange data of x coin
y coin	bianance Data of y
	Delta exchange data of y coin

Things to make sure

- 1st column and last column will be fix and middle part is scrollable like a biancne refer :
<https://www.binance.com/en-IN/futures/funding-history/perpetual/arbitrage-data>
- In last column have a button so i can click and go to that platform example

	BOOKS	1-CLICK BET ?
1	Over 243.5	1.95
2	Under 243.5	2.13 Liq \$682

- Show like this like coin current price, funding rate , last funding , 3DAPR and all take reference from binance

	#	TEAM	BEST ODDS	AVG ODDS	4C	5C	6C	7C	8C	9C	10C	11C	12C	13C	14C	15C	16C	17C	18C	19C	20C
1/4: 3:00AM	345	Carolina Panthers	2.35	2.23	2.29	2.22	2.16	2.25	2.30	2.20	2.25	2.15	2.23	2.23	2.14	2.26	2.30	2.25			
	346	Tampa Bay Buccaneers	1.74	1.68	1.74	1.67	1.71	1.69	1.67	1.69	1.69	1.70	1.70	1.70	1.63	1.67	1.67	1.69			

Technology : Feel free to use python or node and for frontend use react or next with shadcn ui

What i want :

- Complete bot which can fetch the data in real time with API or websocket and show in frontend and have filter and sorting in all fields

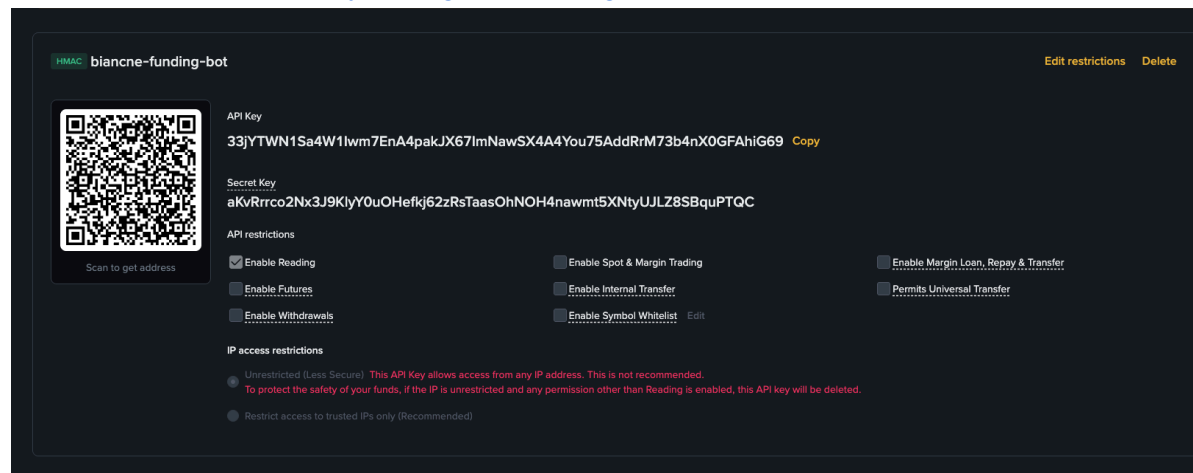
- A frontend so i can visualise that and also have the input field where i can enter the ratio so for example in bianance the funding rate is 100 and in delta exchange funding rate is 120 that means difference is 20% so if i enter the 10% difference then it should show greater than and includes and also leave a room for telegram alert message and if i want to remove above percentage filter then it can show all and also show total coins and how many are profitable and all

For API :

- You can generate you own from :

Bianance

<https://www.binance.com/en-IN/my/settings/api-management> or use mine (vats147)



○

○ **API :**

33jYTN1Sa4W1lwm7EnA4pakJX67ImNawSX4A4You75AddRrM73b4nX0GFAhiG69

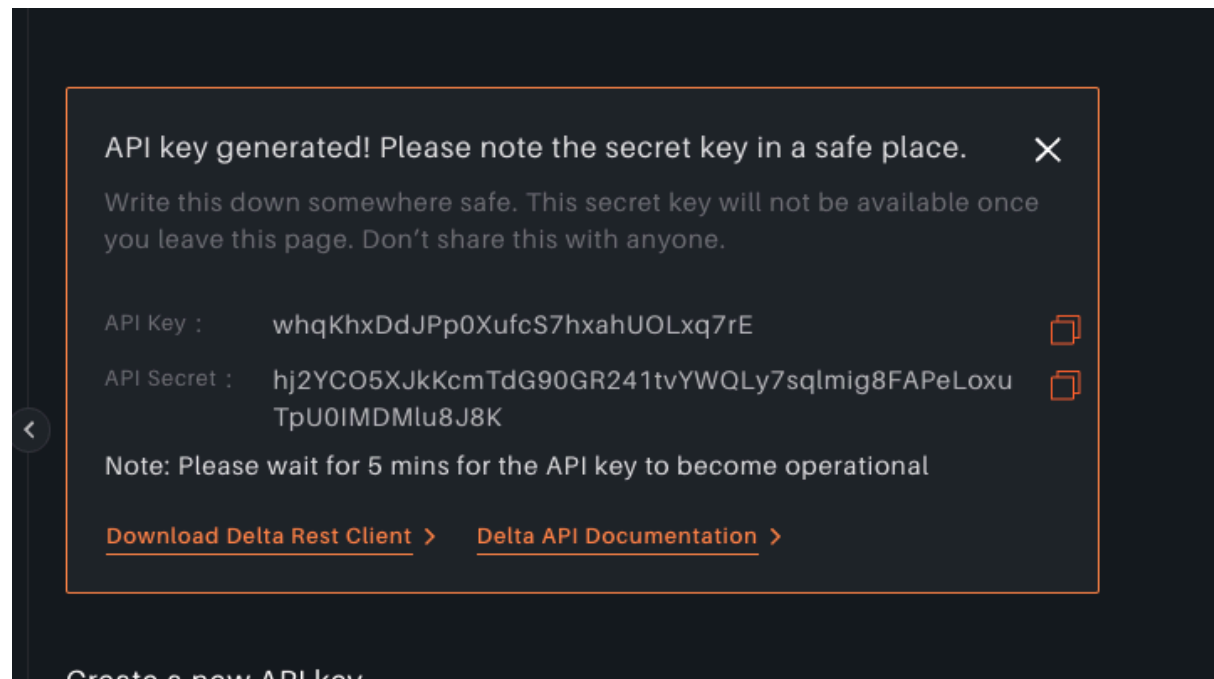
○ **Secrate :**

aKvRrrco2Nx3J9KlyY0uOHefkj62zRsTaasOhNOH4nawmt5XNtyUJLZ8SBquPTQC

- **Delta Exchange**

- Generate you own from :

<https://www.delta.exchange/app/account/manageapikeys>



-
- Or use mine :
- **API** : whqKhxDdJPp0XufcS7hxahUOLxq7rE
- **Secret** :
hj2YCO5XJkKcmTdG90GR241tvYWQLy7sqlmig8FAPeLoxuTpU0IMDMlu8J8
K