

# E-COMMERCE SALES DASHBOARD

Quarter

Qtr 1

Qtr 2

Qtr 3

Qtr 4

State

All

438K

Amount

37K

Profit

5615

Quantity

121K


AOV

Profit by Sub-Category

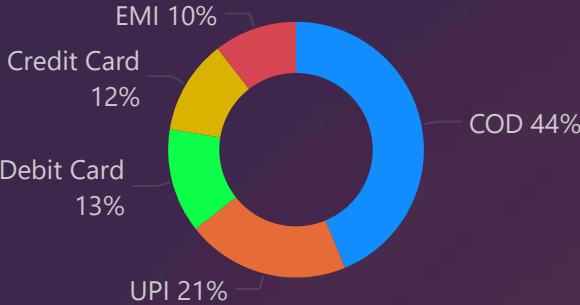


Map and filled map visuals aren't enabled for your org. Contact your tenant admin to fix this. [See details](#)

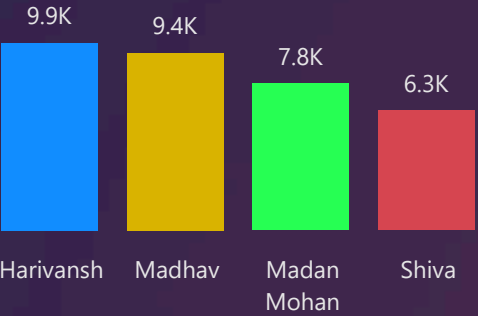
Amount by State



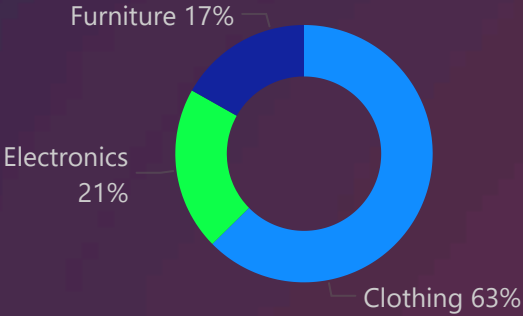
Quantity by Payment Mode



Amount by Customer Name



Quantity by Category



Profit by Month

