


INTERNATIONAL MATHS OLYMPIAD CHALLENGE



Round I performance of ABC2 XYZ2

Grade	5
School Name	St Peter
City Of Residence	Terryville
Country Of Residence	USA

Registration No.	547897892170
Gender	Female
Date of Birth	Mar 07, 2012
Date Of Test	Aug 5-6 2021

Section 1

This section describes ABC2's performance v/s the Test in Grade 5

Question No.	Attempt Status	ABC2's Choice	Correct Answer	Outcome	Score if correct	ABC2's Score
Q1	Attempted	C	C	Correct	2	2
Q2	Unattempted	nan	D	Unattempted	2	0
Q3	Attempted	E	E	Correct	2	2
Q4	Attempted	A	A	Correct	2	2
Q5	Attempted	B	C	Incorrect	2	0
Q6	Attempted	E	C	Incorrect	3	0
Q7	Unattempted	nan	D	Unattempted	3	0
Q8	Attempted	E	E	Correct	3	3
Q9	Attempted	B	E	Incorrect	3	0
Q10	Attempted	B	B	Correct	3	3
Q11	Attempted	D	D	Correct	5	5
Q12	Unattempted	nan	A	Unattempted	5	0
Q13	Attempted	B	B	Correct	5	5
Q14	Attempted	B	B	Correct	5	5
Q15	Unattempted	nan	B	Unattempted	5	0
Q16	Attempted	B	E	Incorrect	5	0
Q17	Attempted	C	C	Correct	5	5
Q18	Unattempted	nan	A	Unattempted	5	0
Q19	Attempted	D	D	Correct	5	5
Q20	Attempted	C	C	Correct	5	5
Q21	Unattempted	nan	E	Unattempted	5	0
Q22	Attempted	C	C	Correct	5	5
Q23	Attempted	A	A	Correct	5	5
Q24	Unattempted	nan	D	Unattempted	5	0
Q25	Attempted	A	C	Incorrect	5	0

Total Score: 52

Section 2

This section describes ABC2 XYZ2's performance v/s the Rest of the World in Grade 3.

Question No.	Attempt Status	ABC2's Choice	Correct Answer	Outcome	ABC2's Score	% of students across the world who attempted this question	% of students (from those who attempted this) who got it correct	% of students (from those who attempted this) who got it incorrect	World Average in this question
Q1	Attempted	C	C	Correct	2	0.829	0.8531	0.1469	3.54
Q2	Unattempted	nan	D	Unattempted	0	0.8808	0.8794	0.1206	3.87
Q3	Attempted	E	E	Correct	2	0.9041	0.7822	0.2178	3.54
Q4	Attempted	A	A	Correct	2	0.5518	0.6901	0.3099	1.9
Q5	Attempted	B	C	Incorrect	0	0.5026	0.5052	0.4948	1.27
Q6	Attempted	E	C	Incorrect	0	0.5622	0.4378	0.5622	1.23
Q7	Unattempted	nan	D	Unattempted	0	0.671	0.2625	0.7375	0.88
Q8	Attempted	E	E	Correct	3	0.8627	0.6216	0.3784	2.68
Q9	Attempted	B	E	Incorrect	0	0.8523	0.8967	0.1033	3.82
Q10	Attempted	B	B	Correct	3	0.8705	0.9435	0.0565	4.11
Q11	Attempted	D	D	Correct	5	0.829	0.8531	0.1469	3.54
Q12	Unattempted	nan	A	Unattempted	0	0.8808	0.8794	0.1206	3.87
Q13	Attempted	B	B	Correct	5	0.9041	0.7822	0.2178	3.54
Q14	Attempted	B	B	Correct	5	0.8964	0.7312	0.2688	3.28
Q15	Unattempted	nan	B	Unattempted	0	0.9223	0.6236	0.3764	2.88
Q16	Attempted	B	E	Incorrect	0	0.7927	0.6471	0.3529	2.56
Q17	Attempted	C	C	Correct	5	0.9378	0.7099	0.2901	3.33
Q18	Unattempted	nan	A	Unattempted	0	0.7409	0.6818	0.3182	2.53
Q19	Attempted	D	D	Correct	5	0.842	0.6708	0.3292	2.82
Q20	Attempted	C	C	Correct	5	0.8523	0.8967	0.1033	3.82
Q21	Unattempted	nan	E	Unattempted	0	0.8705	0.9435	0.0565	4.11
Q22	Attempted	C	C	Correct	5	0.8523	0.8967	0.1033	3.82
Q23	Attempted	A	A	Correct	5	0.8705	0.9435	0.0565	4.11
Q24	Unattempted	nan	D	Unattempted	0	0.829	0.8531	0.1469	3.54
Q25	Attempted	A	C	Incorrect	0	0.8808	0.8794	0.1206	3.87

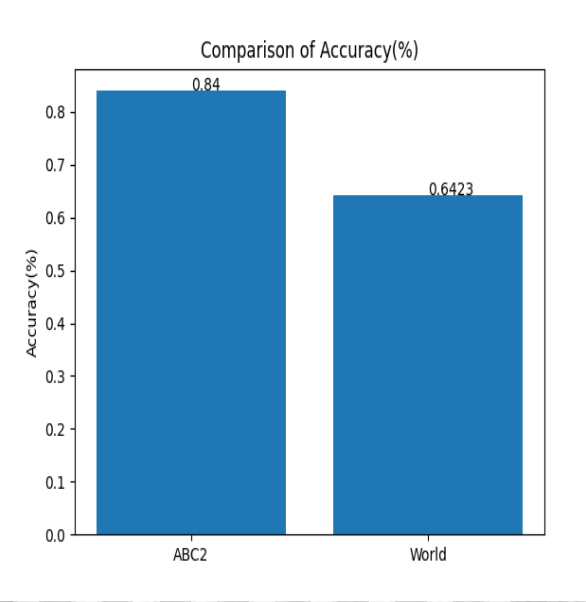
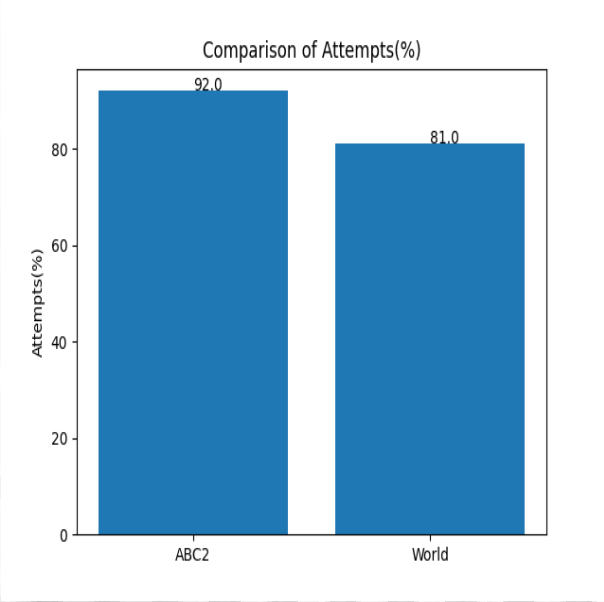
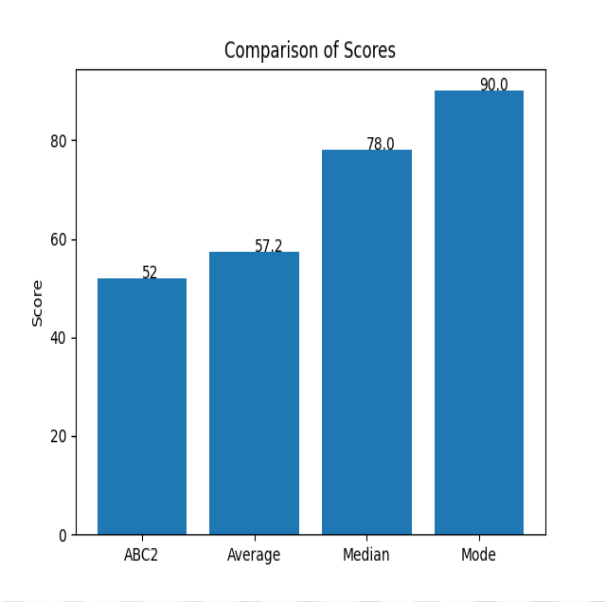
ABC2's overall percentile in the world is **40.00%ile**. This indicates that ABC2 has scored more than **40.00%** of students in the World and lesser than **60.00%** of students in the world.

Overview

Average score of all students across the World	57.2
Median score of all students across the World	78.0
Mode score of all students across World	90.00

ABC2's attempts (Attempts x 100 / Total Questions)	92.0%
Average attempts of all students across the World	81.0%

ABC2's Accuracy (Corrects x 100 /Attempts)	0.84%
Average accuracy of all students across the World	0.6423%



Section 3

This section describes ABC2's performance v/s the Rest of USA in Grade 3.

Question No.	Attempt Status	ABC2's Choice	Correct Answer	Outcome	ABC2's Score	% of students across the USA who attempted this question	% of students (from those who attempted this) who got it correct	% of students (from those who attempted this) who got it incorrect	Average of USA in this question
Q1	Attempted	C	C	Correct	2	100.0%	100.0%	0.0%	2.0
Q2	Unattempted	nan	D	Unattempted	0	0.0%	0.0%	0.0%	0.0
Q3	Attempted	E	E	Correct	2	100.0%	100.0%	0.0%	2.0
Q4	Attempted	A	A	Correct	2	100.0%	100.0%	0.0%	2.0
Q5	Attempted	B	C	Incorrect	0	100.0%	0.0%	100.0%	0.0
Q6	Attempted	E	C	Incorrect	0	100.0%	0.0%	100.0%	0.0
Q7	Unattempted	nan	D	Unattempted	0	0.0%	0.0%	0.0%	0.0
Q8	Attempted	E	E	Correct	3	100.0%	100.0%	0.0%	3.0
Q9	Attempted	B	E	Incorrect	0	100.0%	0.0%	100.0%	0.0
Q10	Attempted	B	B	Correct	3	100.0%	100.0%	0.0%	3.0
Q11	Attempted	D	D	Correct	5	100.0%	100.0%	0.0%	5.0
Q12	Unattempted	nan	A	Unattempted	0	0.0%	0.0%	0.0%	0.0
Q13	Attempted	B	B	Correct	5	100.0%	100.0%	0.0%	5.0
Q14	Attempted	B	B	Correct	5	100.0%	100.0%	0.0%	5.0
Q15	Unattempted	nan	B	Unattempted	0	0.0%	0.0%	0.0%	0.0
Q16	Attempted	B	E	Incorrect	0	100.0%	0.0%	100.0%	0.0
Q17	Attempted	C	C	Correct	5	100.0%	100.0%	0.0%	5.0
Q18	Unattempted	nan	A	Unattempted	0	0.0%	0.0%	0.0%	0.0
Q19	Attempted	D	D	Correct	5	100.0%	100.0%	0.0%	5.0
Q20	Attempted	C	C	Correct	5	100.0%	100.0%	0.0%	5.0
Q21	Unattempted	nan	E	Unattempted	0	0.0%	0.0%	0.0%	0.0
Q22	Attempted	C	C	Correct	5	100.0%	100.0%	0.0%	5.0
Q23	Attempted	A	A	Correct	5	100.0%	100.0%	0.0%	5.0
Q24	Unattempted	nan	D	Unattempted	0	0.0%	0.0%	0.0%	0.0
Q25	Attempted	A	C	Incorrect	0	100.0%	0.0%	100.0%	0.0

ABC2's overall percentile in USA is 100.00%ile. This indicates that ABC2 has scored more than 100.00% of students in USA and lesser than 0.00% of students in USA.

Overview

Average score of all students in USA	52
Median score of all students in USA	52
Mode score of all students in USA	52

ABC2's attempts (Attempts x 100 / Total Questions)	72%
Average attempts of all students in USA	72%

ABC2's Accuracy (Corrects x 100 /Attempts)	52%
Average accuracy of all students in USA	52%

