



HOSPITAL EMERGENCY ROOM DASHBOARD

MONTHLY VIEW

Aug 2023

Year

2023

Month Name

Aug

No. of Patients

494



Avg. Waiting Time

36.39 Min



Patients Satisfaction Score

5.06



No. of Patients Referred


191



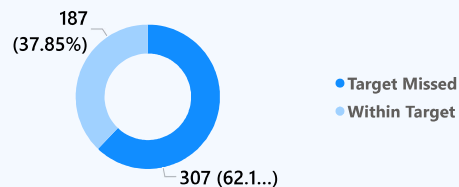
Patient Admission Status

Admission Status Patients % Of Total

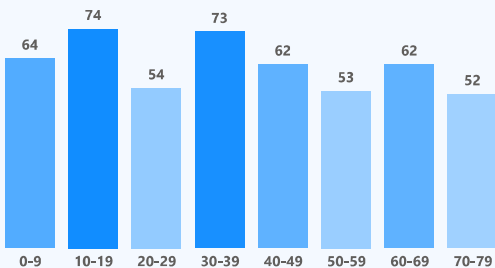
Admitted	234	47.37%
Not Admitted	260	52.63%



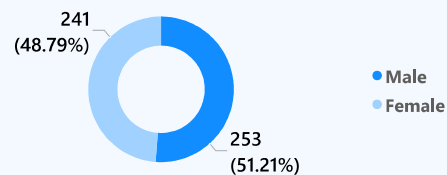
% of Patients seen within 30 Min



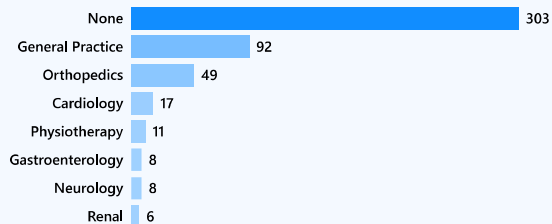
No Of Patients by Age Group



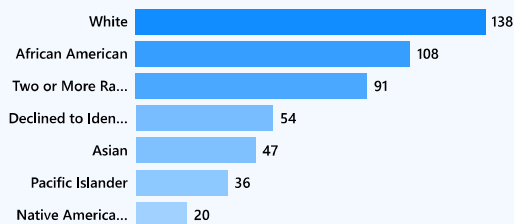
% of Patients by Gender



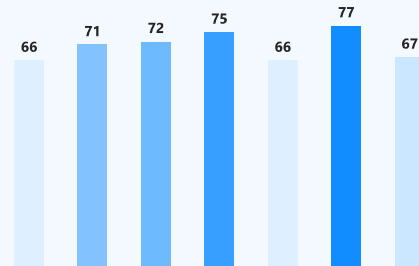
No Of Patients by Department Referral



No of Patients by Patient Race



No Of Patients by Day and Hour



Hours	Mon	Tue	Wed	Thu	Fri	Sat	Sun
00-02	2	3	6	7	9	8	14
02-04	8	7	3	4	5	3	5
04-06	10	2	8	5	5	7	6
06-08	5	11	6	6	6	4	3
08-10	3	11	4	5	3	7	4
10-12	6	4	6	11	4	4	8
12-14	3	1	5	7	7	8	4
14-16	3	9	9	4	4	8	4
16-18	5	2	3	6	6	8	4
18-20	8	3	8	7	7	6	6
20-22	7	8	8	7	3	7	5
22-24	6	10	6	6	7	7	4

Menu:

Monthly View

Consolidated View

Patient Details



HOSPITAL EMERGENCY ROOM DASHBOARD

CONSOLIDATED VIEW

01-04-2023

30-10-2024

No. of Patients

9216



Avg. Waiting Time

35.26 Min



Patients Satisfaction Score

4.99



No. of Patients Referred

3816

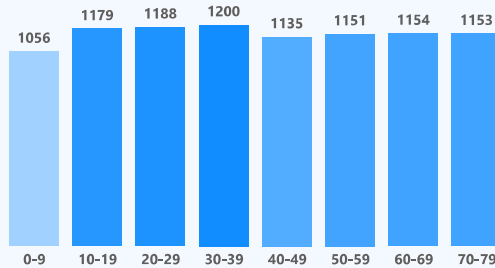


Patient Admission Status

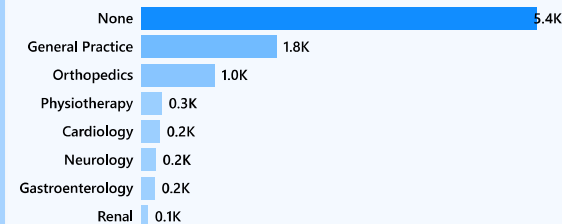
Admission Status Patients % Of Total

Not Admitted	4604	49.96%
Admitted	4612	50.04%

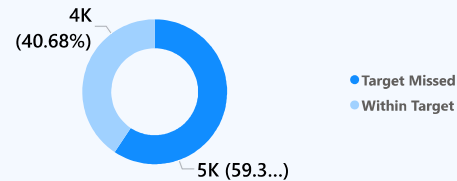
No Of Patients by Age Group



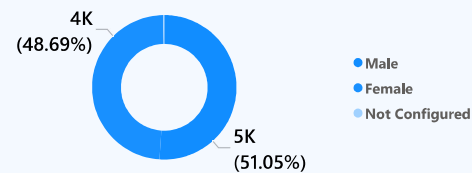
No Of Patients by Department Referral



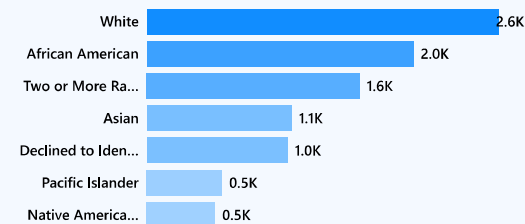
% of Patients seen within 30 Min



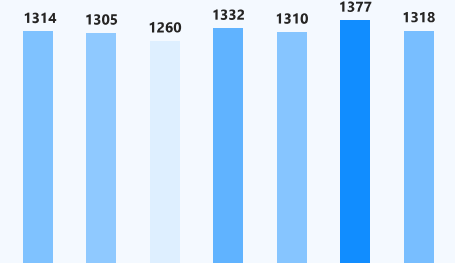
% of Patients by Gender



No of Patients by Patient Race



No Of Patients by Day and Hour



Hours	Mon	Tue	Wed	Thu	Fri	Sat	Sun
00-02	114	107	102	106	113	118	118
02-04	111	107	104	100	113	128	98
04-06	125	122	104	104	98	114	110
06-08	84	123	111	124	127	102	119
08-10	116	112	107	113	102	124	100
10-12	107	106	98	111	122	109	99
12-14	115	107	117	105	107	123	102
14-16	99	94	117	111	102	110	129
16-18	104	116	102	121	98	99	97
18-20	123	84	94	105	124	113	110
20-22	110	105	97	116	89	110	121
22-24	106	122	107	116	115	127	115

Menu:

Monthly View

Consolidated View

Patient Details



HOSPITAL EMERGENCY ROOM DASHBOARD

PATIENT DETAILS

01-04-2023

30-10-2024

Menu:

Monthly View

Consolidated View

Patient Details

Patient Id	Patient Name	Patient Gender	Patient Age	Patient Admin Date	Patient Race	Patient Waittime	Department Referral	Admission Status
100-04-3993	M St Ange	Female	29	04 April 2023	White	16	None	Not Admitted
100-17-5081	V Flicker	Male	67	14 January 2024	African American	60	None	Not Admitted
100-21-9648	W Marran	Female	39	17 January 2024	Pacific Islander	22	None	Admitted
100-34-6753	B Paulus	Male	43	13 May 2024	Pacific Islander	25	General Practice	Admitted
100-34-9587	U Lamburn	Male	20	01 April 2024	Declined to Identify	24	Neurology	Not Admitted
100-40-2709	O Cammack	Male	77	08 May 2024	White	48	None	Not Admitted
100-66-0896	I Prickett	Male	2	26 March 2024	African American	23	Orthopedics	Admitted
100-66-8222	F Mullane	Female	65	23 December 2023	Asian	17	General Practice	Not Admitted
100-67-1276	S Hallbird	Male	55	03 November 2023	White	11	Orthopedics	Admitted
100-70-0071	R Downham	Male	38	14 January 2024	African American	57	None	Not Admitted
100-72-5705	N Dudny	Female	60	19 June 2024	African American	45	None	Admitted
100-74-3943	M Hallard	Female	3	17 September 2023	White	14	None	Admitted
100-74-5636	A Warwicker	Female	47	13 August 2024	Declined to Identify	25	None	Not Admitted
100-79-0109	P Ulyatt	Female	19	27 February 2024	Pacific Islander	36	Neurology	Admitted
100-81-9769	Y Moncaster	Male	28	09 March 2024	White	59	None	Admitted
100-84-7203	K Ybarra	Female	37	13 June 2023	White	55	None	Not Admitted
101-08-8798	L Willeson	Female	72	31 July 2024	Two or More Races	48	None	Admitted
101-13-4808	V Gowdridge	Female	30	25 April 2023	Declined to Identify	30	None	Admitted
101-35-3930	W Andreotti	Female	30	24 January 2024	White	25	None	Admitted
101-35-7039	T Ganter	Male	26	08 February 2024	White	56	General Practice	Admitted
101-38-5868	J Saddington	Male	14	08 October 2024	White	20	None	Admitted
101-50-7359	D Sabey	Female	50	13 October 2023	White	56	None	Admitted
101-56-3319	M Kilduff	Female	44	08 October 2023	Asian	55	None	Admitted
101-60-5189	G Georger	Female	45	04 August 2024	White	43	None	Not Admitted
101-63-3628	P Quest	Male	38	29 July 2023	Two or More Races	53	None	Not Admitted