

Sales Order Summary

CY MTD Order Amount

6.1M

Filters applied:
transaction_date.autoCalendar.InMTD

CYTD Order Amount

2.81M

Filters applied:
transaction_date.autoCalendar.Year:

PYTD Order Amount

2.24M

Filters applied:
transaction_date.autoCalendar.Year:

CY Average Discount

29.9%

Filters applied:
transaction_date.autoCalendar.Year:

PY Average Discount

29.8%

Filters applied:
transaction_date.autoCalendar.Year:

State

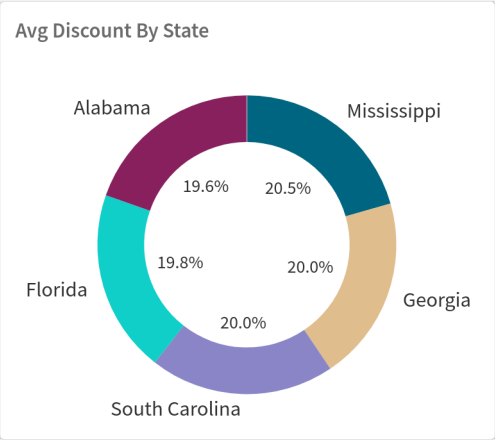
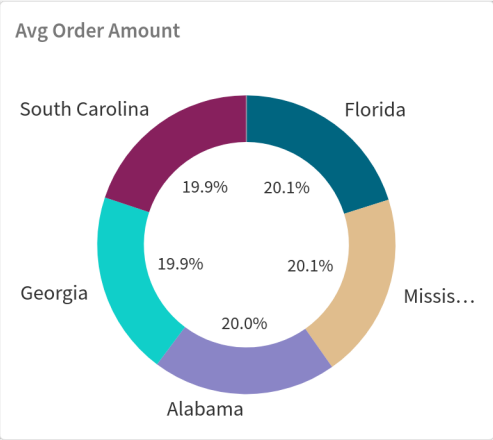
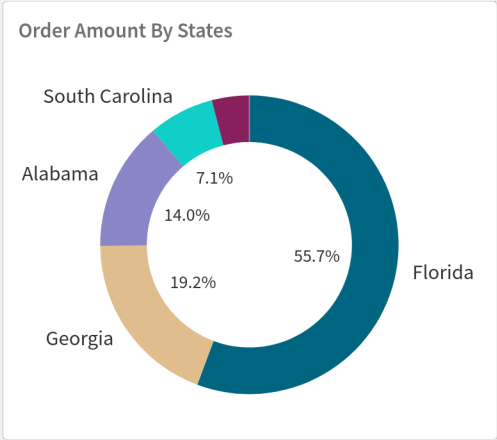
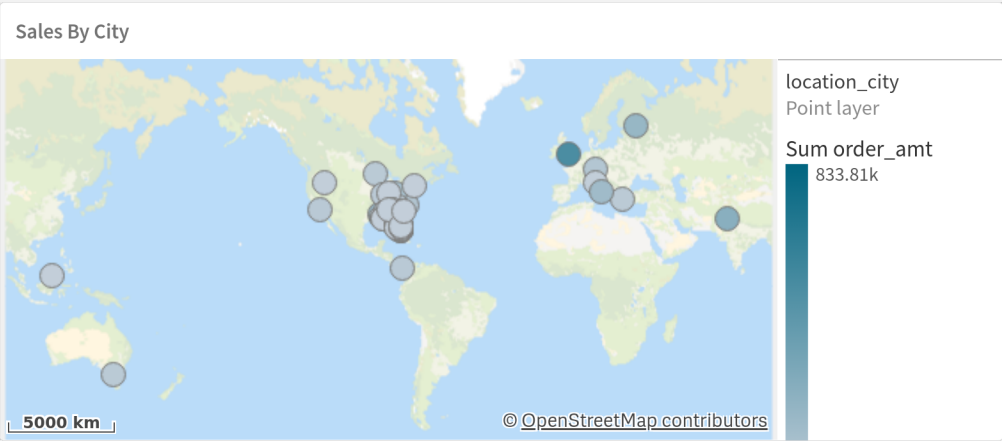
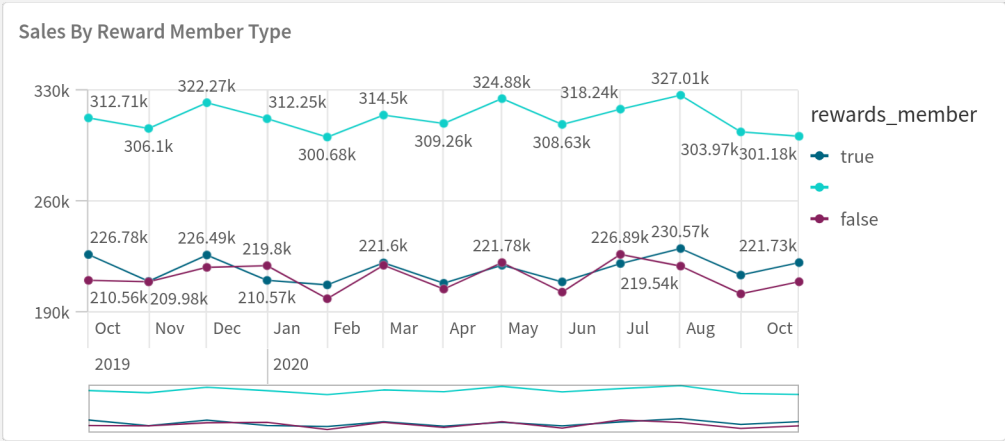
Alabama

Florida

Georgia

Mississippi

South Carolina



Top 5 Transaction By State

Transaction Date	State	Order Amount
2/22/2020	Alabama	5144.08
6/12/2020	Alabama	5094.01
8/8/2020	Alabama	4895.56
9/5/2020	Alabama	5566.16
9/24/2020	Alabama	4939.41
12/30/2019	Florida	16716
5/11/2020	Florida	16830.89
7/2/2020	Florida	16601.84