
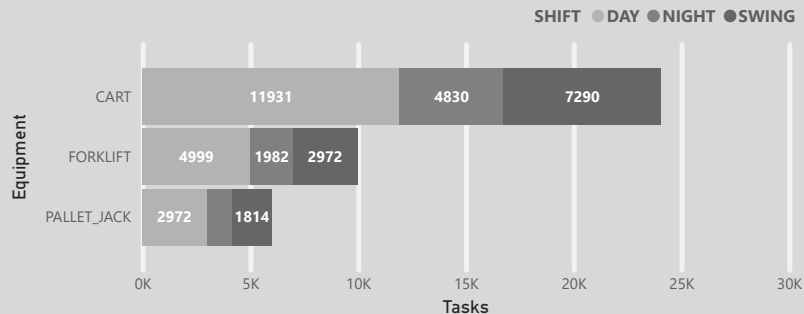


ZONE TRAFFIC



Task(s) handle per equipment



Priority

- ☒ Select all
- ☐ High
- ☒ Low

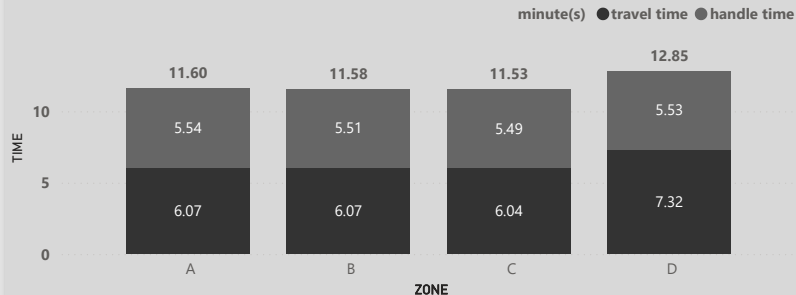
Date

1/1/2024 📅

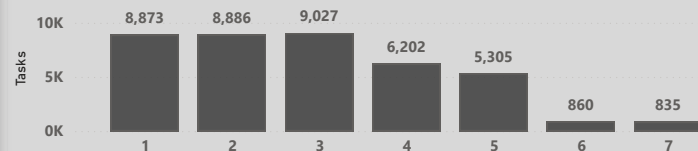
1/2/2024 📅




travel time and handle time by zone



Count of task_type by lines



Task Type



Overall Performance in Minute(s)

5.52	6.31	11.82
Handle Time (AVG)	Travel Time (AVG)	Total Duration (AVG)

Task ID	Task Type	Zone	Emp ID	Result	Error Type	Count Errors
T000021	PICK	B	E112		SHORT	2
T000027	PICK	A	E109		MIS_PICK	2
T000032	PICK	B	E121		SHORT	2
T000059	PUTAWAY	A	E124		MIS_PICK	2
T000068	PICK	C	E146		SHORT	1
T000079	REPLENISHMENT	C	E119		SHORT	1
T000094	PUTAWAY	C	E120		SHORT	1
T000105	PICK	B	E110		MIS_PICK	2
T000148	PUTAWAY	A	E120		INVENTORY_ADJUST	1
T000152	PUTAWAY	B	E130		DAMAGE	2
T000191	REPLENISHMENT	B	E108		MIS_PICK	1
T000220	PICK	A	E139		SHORT	1
T000237	PICK	D	E113		DAMAGE	2
T000277	PICK	D	E118		MIS_PICK	2
T000319	CYCLE_COUNT	C	E105	MATCH	MIS_PICK	2
T000322	PUTAWAY	A	E146		SHORT	2
T000420	CYCLE_COUNT	B	E146	MATCH	INVENTORY_ADJUST	1
T000422	PICK	B	E117		SHORT	1
T000467	PICK	B	E143		MIS_PICK	1
T000496	PICK	B	E120		MIS_PICK	2

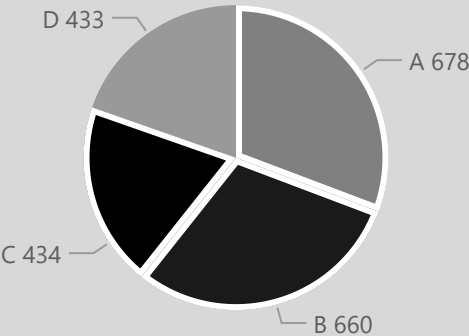
item	count
ITEM1008	33
ITEM1024	33
ITEM1000	32
ITEM1053	32
ITEM1084	31
ITEM1097	31
ITEM1046	30
Total	2205

Emp ID	Count
E140	60
E147	57
E145	55
E109	54
E104	53
E134	53
E111	50
E118	50
Total	2205

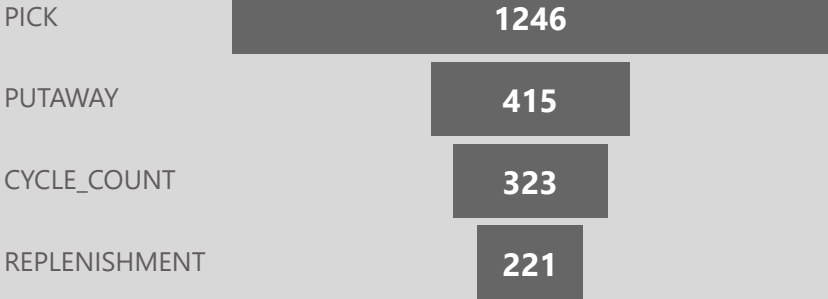
3308

Errors

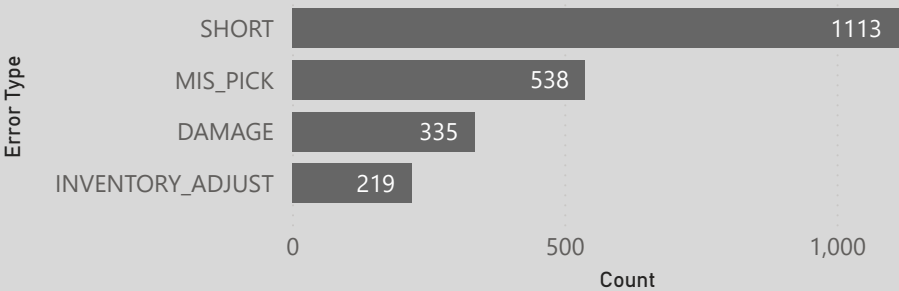
Error counts by Zone



Task Type



Count by Error Type



Date

1/1/2024



1/2/2024

