

# Credit Card Customer Report

55.3M

Revenue

7.84M

Interest

576M

Income

3.19

Avg CSS

Week start date

All

Q3

Q1

Q2

Q4

High

Med

Low

M

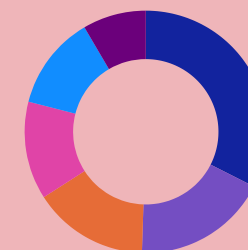
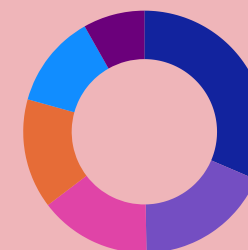
54.6%

F

45.4%

Revenue

Income



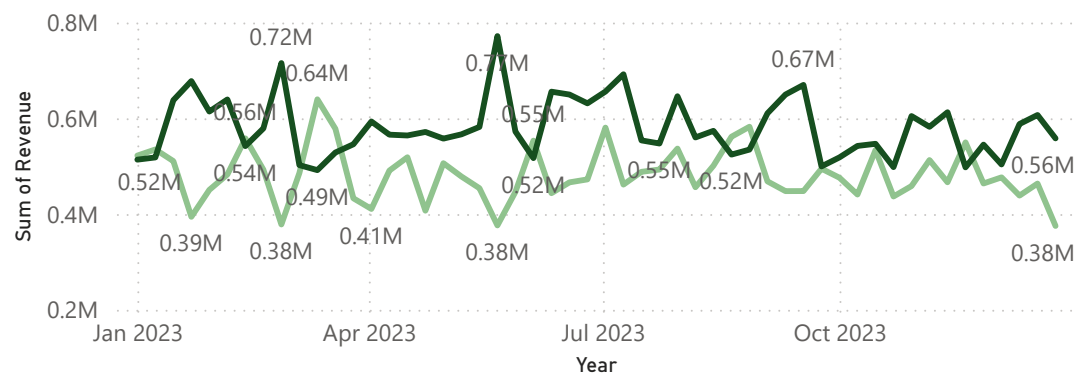
Platinum

Gold

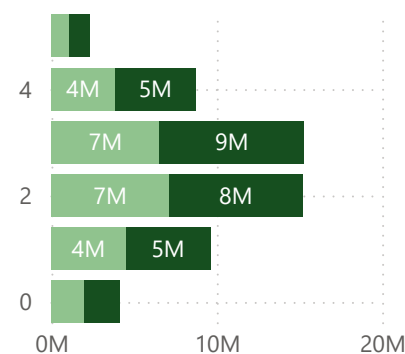
Silver

Blue

Revenue vs Gender

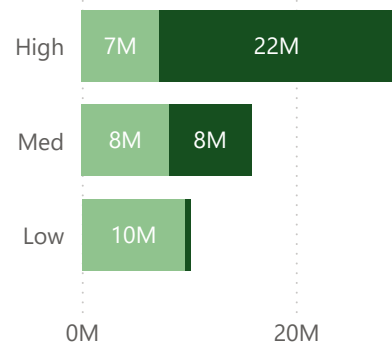


Dependent Count

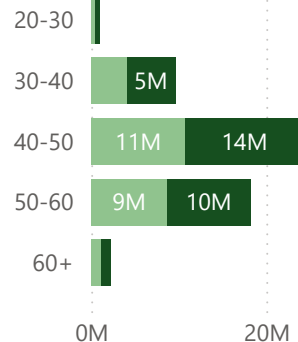


Customer Job	Revenue	Transaction Amt.	Income
Blue-collar	69,04,278.57	5488838	72262158
Businessman	1,73,87,832.31	14285412	186959919
Govt	81,11,701.37	6507875	88773989
Retirees	45,35,184.24	3623120	48675030
Selfemployed	82,61,757.81	6395026	75313288
White-collar	1,01,14,655.93	8221742	103930055
Total	5,53,15,410.23	44522013	575914439

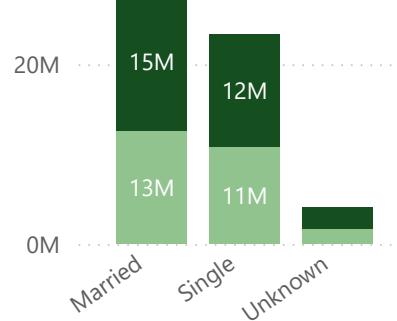
Income groups



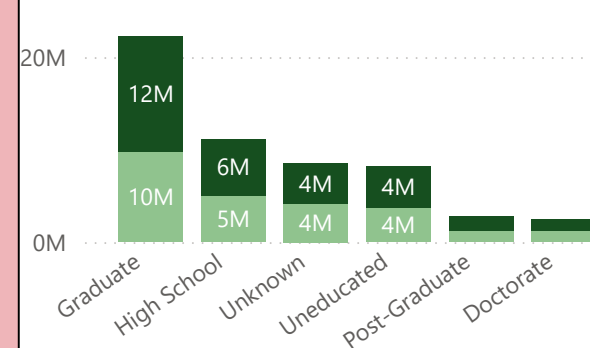
Age Group



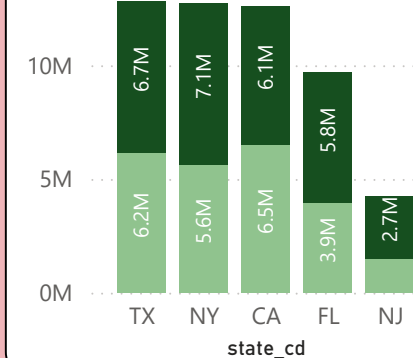
Marital Status



Education level



Top 5 states



Quick measure

# Credit Card Transaction Report

Revenue  
**55.3M**

Interest  
**7.84M**

Transaction Amount  
**45M**

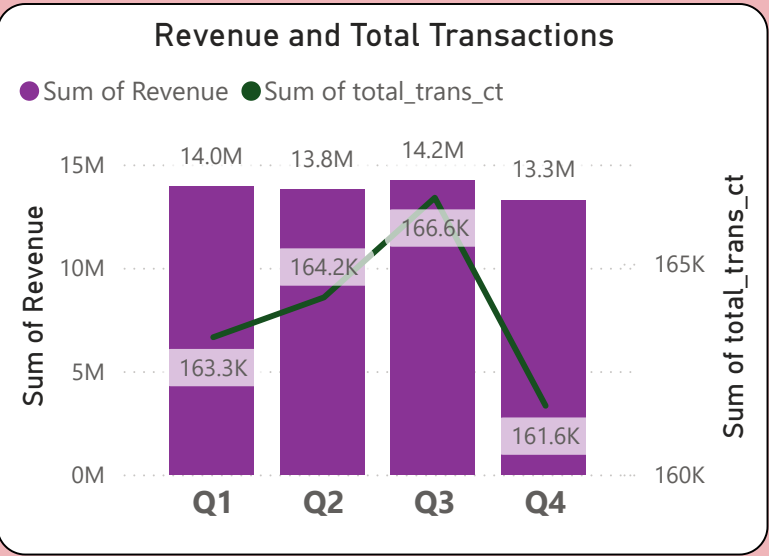
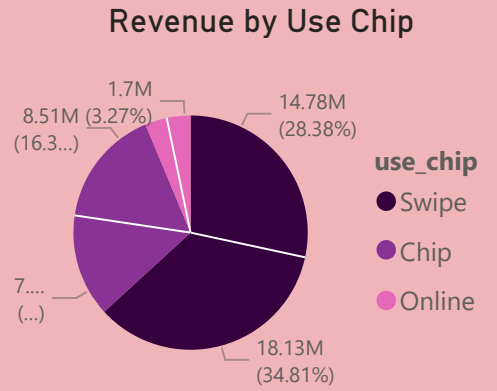
Total Transactions  
**656K**

Card Type	Revenue	Interest	Total Transactions
Blue	4,61,39,397.7	64,95,887.7	581338
Gold	24,54,072.2	3,73,784.2	18224
Platinum	11,35,608.1	1,61,629.1	7490
Silver	55,86,332.3	8,12,081.3	48599

Week start date  
All

Q3Q1Q2Q4

HighMedLow



M54.6% F45.4%

PlatinumSilverGoldBlue

