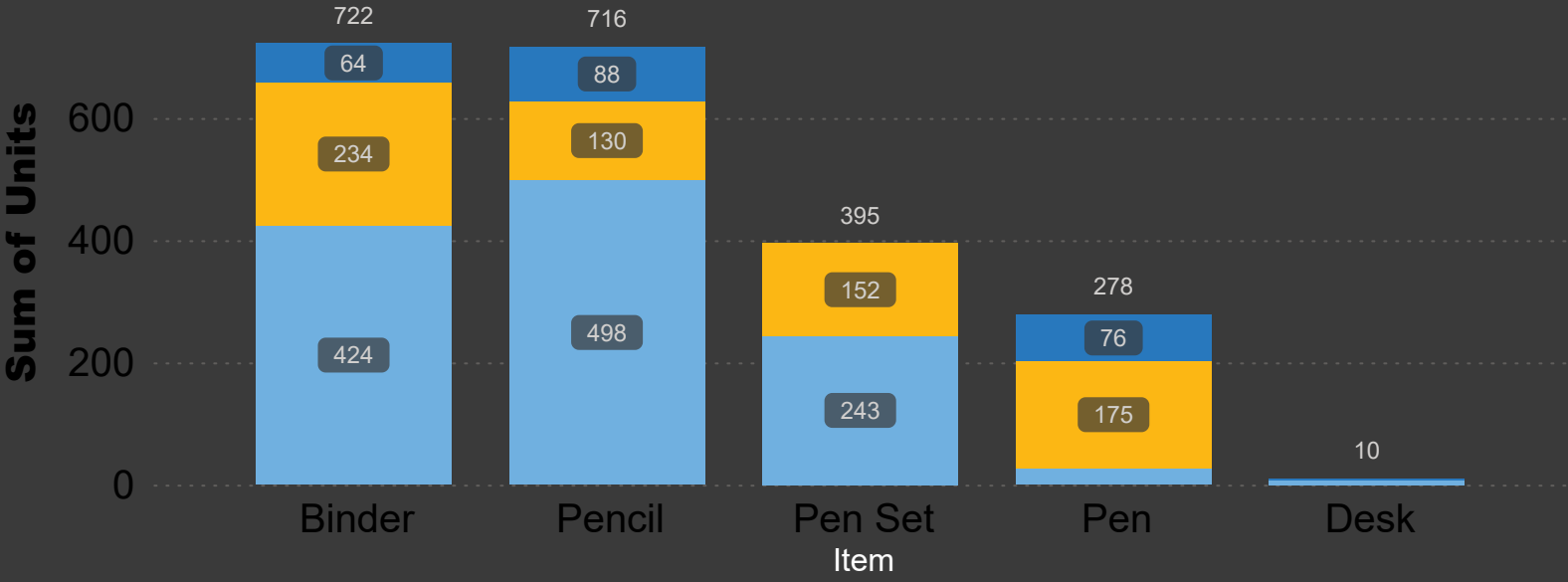



Sum of Units by Item and Region

Region ● Central ● East ● West



| Item   | Year | Quarter | Month     | Day | Region  | Rep     | \$ |
|--------|------|---------|-----------|-----|---------|---------|----|
| Binder | 2014 | Qtr 3   | July      | 12  | East    | Nick    |    |
| Binder | 2014 | Qtr 3   | July      | 29  | East    | Susan   |    |
| Binder | 2014 | Qtr 4   | October   | 5   | Central | Morgan  |    |
| Binder | 2014 | Qtr 4   | October   | 14  | West    | Thomas  |    |
| Binder | 2014 | Qtr 4   | November  | 17  | Central | Alex    |    |
| Binder | 2014 | Qtr 4   | December  | 4   | Central | Alex    |    |
| Binder | 2014 | Qtr 4   | December  | 21  | Central | Rachel  |    |
| Binder | 2015 | Qtr 1   | January   | 15  | Central | Bill    |    |
| Binder | 2015 | Qtr 1   | January   | 23  | Central | Matthew |    |
| Binder | 2015 | Qtr 1   | February  | 1   | Central | Smith   |    |
| Binder | 2015 | Qtr 1   | February  | 18  | East    | Richard |    |
| Binder | 2015 | Qtr 1   | March     | 7   | West    | James   |    |
| Binder | 2015 | Qtr 2   | April     | 1   | East    | Richard |    |
| Binder | 2015 | Qtr 2   | May       | 31  | Central | Bill    |    |
| Binder | 2015 | Qtr 2   | June      | 8   | East    | Richard |    |
| Desk   | 2014 | Qtr 3   | August    | 24  | West    | James   |    |
| Desk   | 2014 | Qtr 3   | September | 1   | Central | Smith   |    |
| Total  |      |         |           |     |         |         |    |

Sum of Unit Price by Item



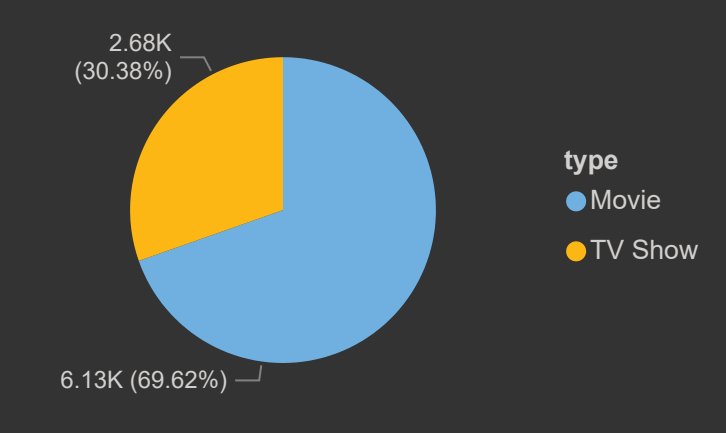
# Netflix Data Analysis

country and type

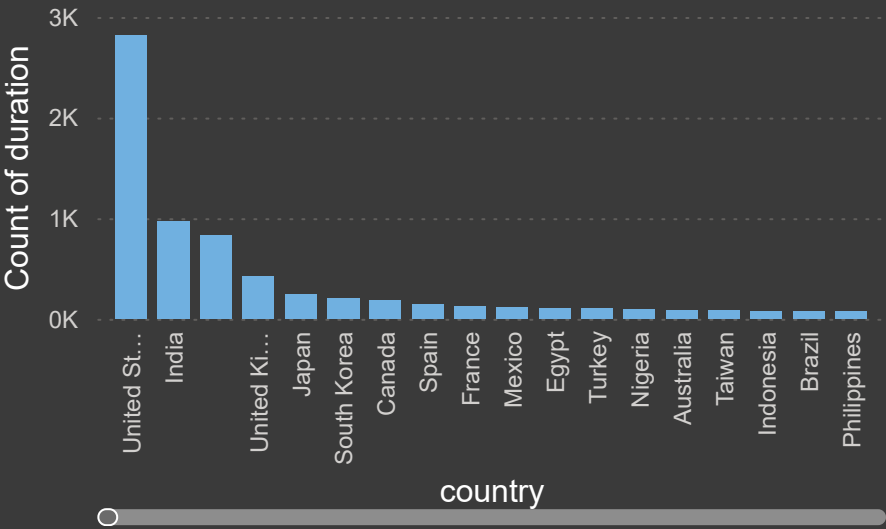
type ● Movie ● TV Show



Count of rating by type



Count of duration by country



Count of duration by type

