

Data

Analytics

Pages

Columns

Description

Rows

SUM(Total_Sale)

Search

Tables

- Country
- Customer ID
- Description
- Half_Year
- Invoice Date
- Invoice No
- Stock Code
- Measure Names
- Quantity
- Total_Sale
- Unit Price
- Latitude (generated)
- Longitude (generated)
- Online Retail (Count)
- Measure Values

Filters

Description

Marks

Automatic

Color

Size

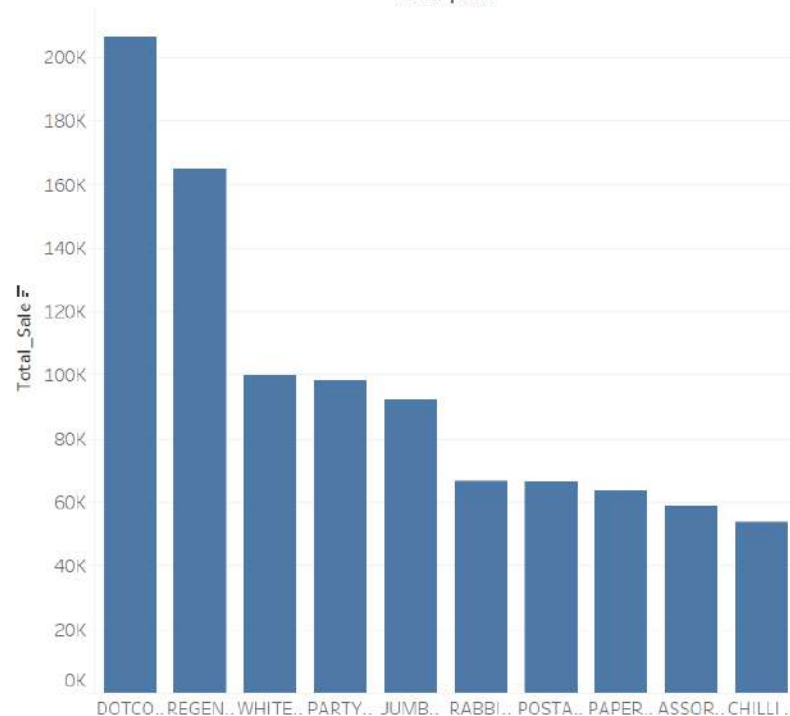
Label

Detail

Tooltip

Sheet 1

Description



For horizontal bars try

0 or more Dimensions

1 or more Measures

Data Source

Sheet 1

Sheet 2

Sheet 3

Sheet 4

Sheet 5

Sheet 6

Sheet 7

Sheet 8

Sheet 9

Sheet 10

Sheet 11

Sheet 12

Sheet 13

10 marks 1 row by 10 columns SUM(Total_Sale): 970.842

ENG
IN17:17
10-05-2024

Data Analytics

Online Retail (Online Retail)

Search

- Tables
- Country
 - Customer ID
 - Description
 - Half_Year
 - Invoice Date
 - Invoice No
 - Stock Code
 - Measure Names
 - Quantity
 - Total_Sale
 - Unit Price
 - Latitude (generated)
 - Longitude (generated)
 - Online Retail (Count)
 - Measure Values

Pages

YEAR(Invoice Date): ..

Filters

YEAR(Invoice Date): ..

Marks

Bar

Color

Size

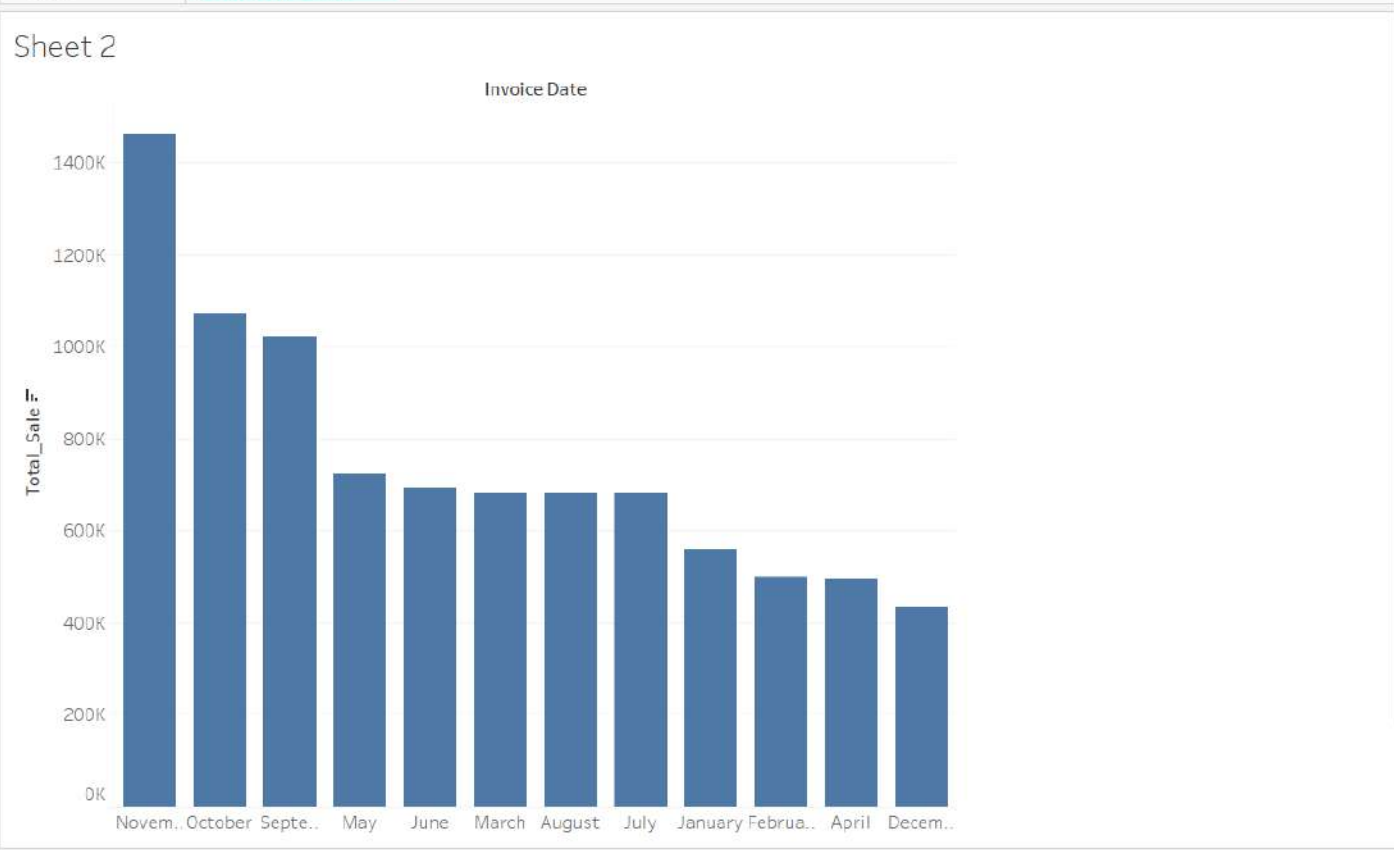
Label

Detail

Tooltip

Columns MONTH(Invoice ..

Rows SUM(Total_Sale)



Show Me

For lines (discrete) try

1 date

0 or more Dimensions

1 or more Measures

Data

Analytics

Pages

Columns

Invoice No

Rows

SUM(Total_Sale)

Online Retail (Online Retail)

Search

Tables

- Country
- Customer ID
- Description
- Half_Year
- Invoice Date
- Invoice No
- Stock Code
- Measure Names
- Quantity
- Total_Sale
- Unit Price
- Latitude (generated)
- Longitude (generated)
- Online Retail (Count)
- Measure Values

Filters

Invoice No

Marks

Automatic

Color

Size

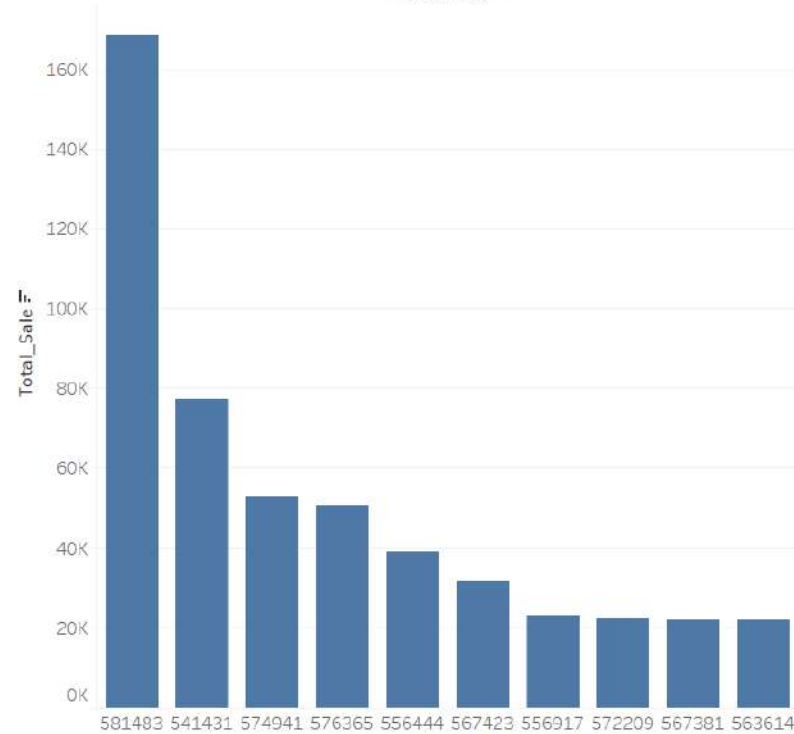
Label

Detail

Tooltip

Sheet 3

Invoice No



For horizontal bars try

0 or more Dimensions

1 or more Measures

Data Source

Sheet 1

Sheet 2

Sheet 3

Sheet 4

Sheet 5

Sheet 6

Sheet 7

Sheet 8

Sheet 9

Sheet 10

Sheet 11

+

-

🔊

10 marks 1 row by 10 columns SUM(Total_Sale): 508.883



ENG

IN

17:17

10-05-2024

Tableau Public Desktop

Data Analytics

Online Retail (Online Retail)

Search

Tables

- Country
- Customer ID
- Description
- Half_Year
- Invoice Date
- Invoice No
- Stock Code
- Measure Names
- Quantity
- Total_Sale
- Unit Price
- Latitude (generated)
- Longitude (generated)
- Online Retail (Count)
- Measure Values

Pages

Filters

Marks

Bar

Color Size Label

Detail Tooltip

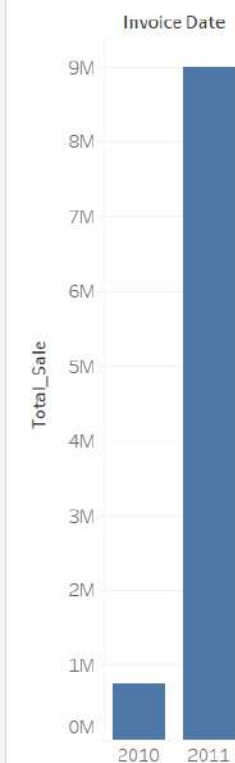
Columns

YEAR(Invoice Date)

Rows

SUM(Total_Sale)

Sheet 4



For lines (discrete) try

1 date

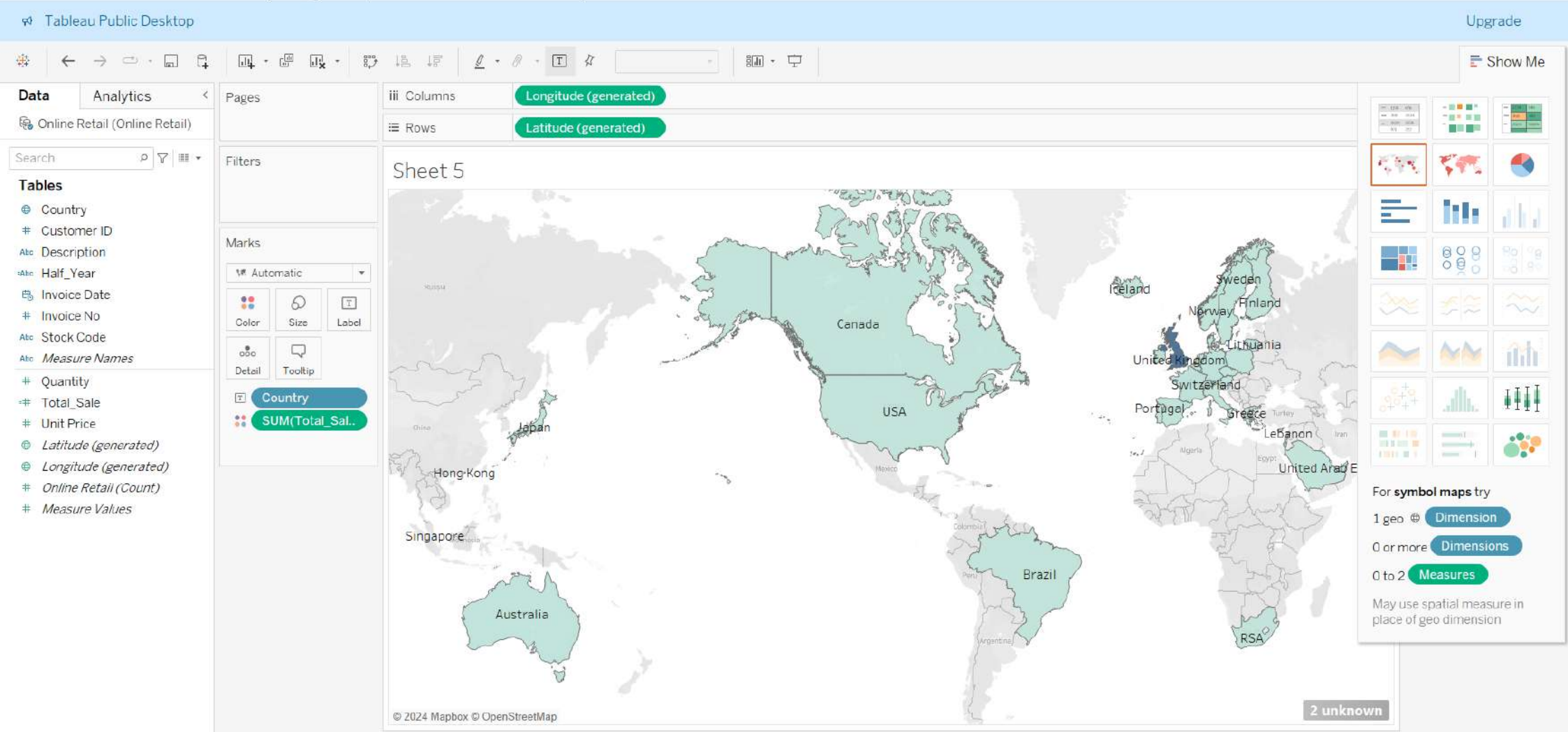
0 or more Dimensions

1 or more Measures

Data Source Sheet 1 Sheet 2 Sheet 3 Sheet 4 Sheet 5 Sheet 6 Sheet 7 Sheet 8 Sheet 9 Sheet 10 Sheet 11

2 marks 1 row by 2 columns SUM(Total_Sale): 9,747,748







Data Analytics

Online Retail (Online Retail)

Search

Tables

- Country
- Customer ID
- Description
- Half_Year
- Invoice Date
- Invoice No
- Stock Code
- Measure Names
- Quantity
- Total_Sale
- Unit Price
- Latitude (generated)
- Longitude (generated)
- Online Retail (Count)
- Measure Values

Pages

Description

Filters

Description

Marks

Automatic

Color

Size

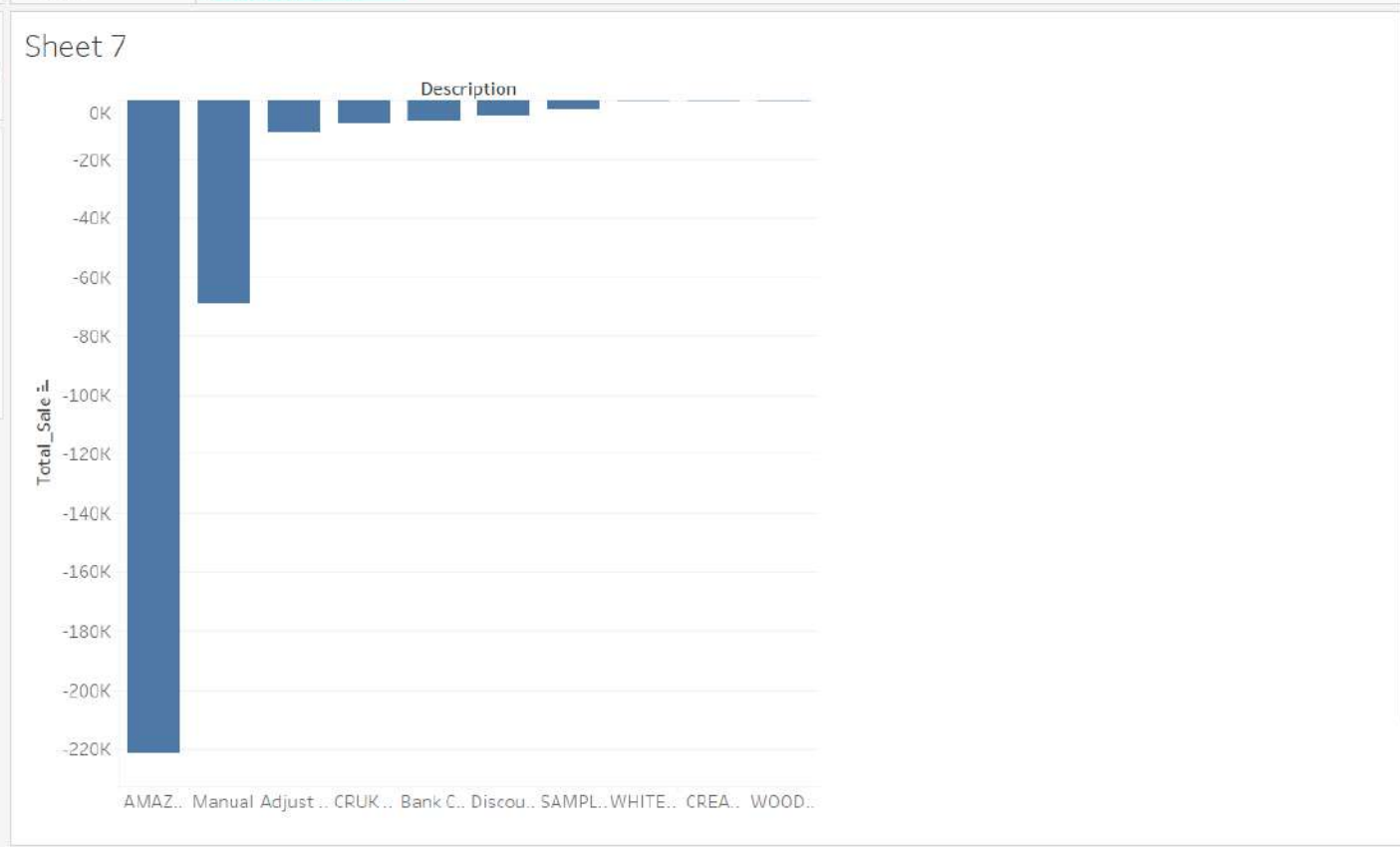
Label

Detail

Tooltip

Columns Description

Rows SUM(Total_Sale)



Show Me

For horizontal bars try

0 or more Dimensions

1 or more Measures

Tableau Public Desktop

Data

Analytics

Pages

Columns

Invoice No

Rows

SUM(Total_Sale)

Online Retail (Online Retail)

Search

Tables

Country
Customer ID
Description
Half_Year
Invoice Date
Invoice No
Stock Code
Measure Names
Quantity
Total_Sale
Unit Price
Latitude (generated)
Longitude (generated)
Online Retail (Count)
Measure Values

Filters

Invoice No

Marks

Automatic

Color

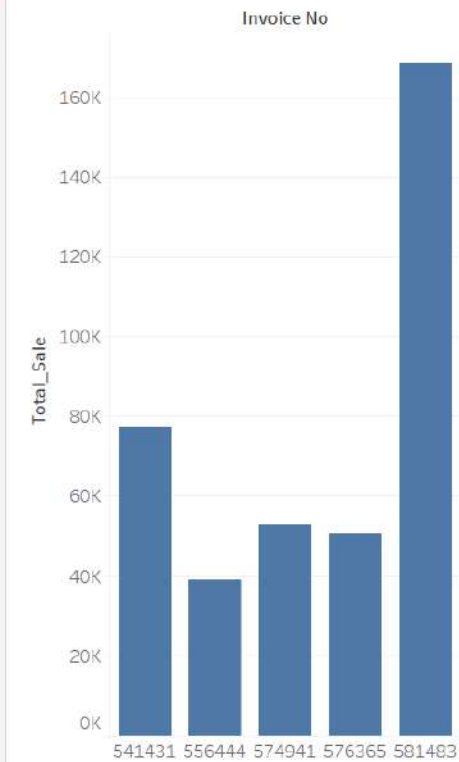
Size

Label

Detail

Tooltip

Sheet 8



For horizontal bars try

0 or more Dimensions

1 or more Measures

Data Source

Sheet 1

Sheet 2

Sheet 3

Sheet 4

Sheet 5

Sheet 6

Sheet 7

Sheet 8

Sheet 9

Sheet 10

Sheet 11

Sheet 12

Sheet 13

5 marks 1 row by 5 columns SUM(Total_Sale): 388.218



Data

Analytics

Pages

Columns

Longitude (generated)

Rows

Latitude (generated)

Online Retail (Online Retail)

Search

Tables

Country
Customer ID
Description
Half_Year
Invoice Date
Invoice No
Stock Code
Measure Names
Quantity
Total_Sale
Unit Price
Latitude (generated)
Longitude (generated)
Online Retail (Count)
Measure Values

Filters

Marks

Automatic

Color

Size

Label

Detail

Tooltip

Country

CNT(Total_Sale)

Sheet 10



For symbol maps try

1 geo Dimension

0 or more Dimensions

0 to 2 Measures

May use spatial measure in place of geo dimension

Data Source

Sheet 1

Sheet 2

Sheet 3

Sheet 4

Sheet 5

Sheet 6

Sheet 7

Sheet 8

Sheet 9

Sheet 10

Sheet 11

36 marks 1 row by 1 column SUM of CNT(Total_Sale): 541.909



ENG

IN

17:18

10-05-2024

Tableau Public Desktop

Data

Analytics

Pages

Columns

Half_Year

Rows

SUM(Total_Sale)

Online Retail (Online Retail)

Search

Tables

Country
Customer ID
Description
Half_Year
Invoice Date
Invoice No
Stock Code
Measure Names
Quantity
Total_Sale
Unit Price
Latitude (generated)
Longitude (generated)
Online Retail (Count)
Measure Values

Filters

YEAR(Invoice Date): ..

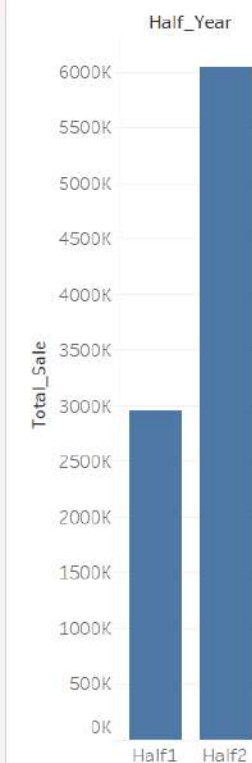
Marks

Automatic

Color Size Label

Detail Tooltip

Sheet 11



For horizontal bars try

0 or more Dimensions

1 or more Measures

Data Source Sheet 1 Sheet 2 Sheet 3 Sheet 4 Sheet 5 Sheet 6 Sheet 7 Sheet 8 Sheet 9 Sheet 10 Sheet 11

2 marks 1 row by 2 columns SUM(Total_Sale): 8,998,791

