

PROJECT - 05

MEMBER DETAILS AND LOGIN FLOW

PROCESS FLOW DOCUMENTATION

User Stories for Member Details and Login Flow :-

User Story 1: User Registration

As a new user,

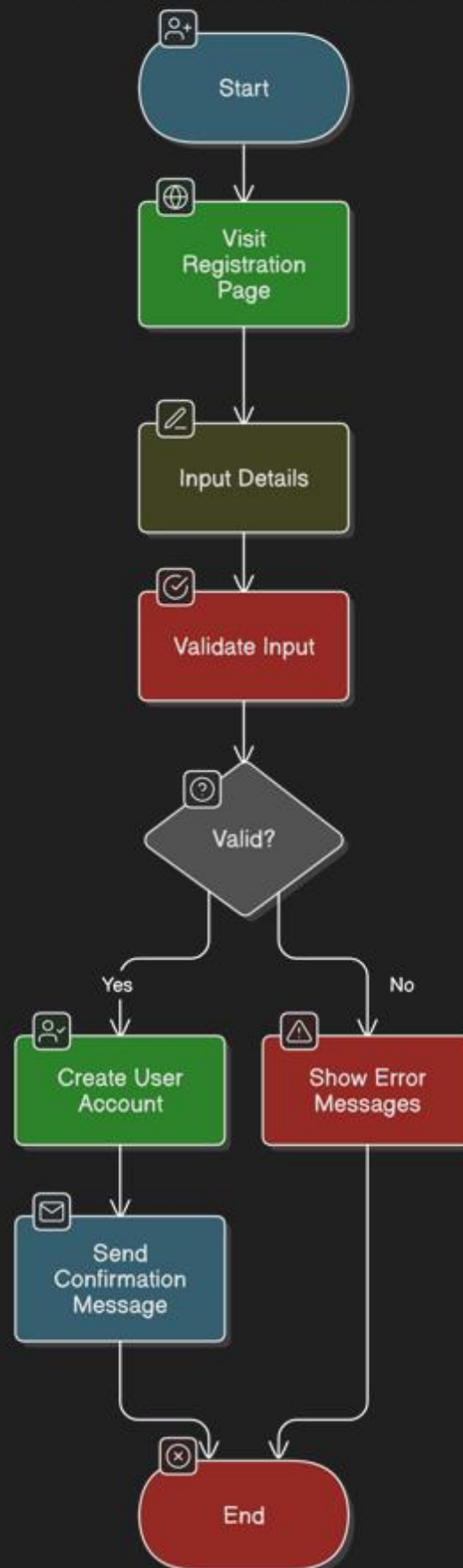
I want to register for an account by providing my name, email, and password and educational and employment details

so that I can create a new account and access the application's features.

Acceptance Criteria:

1. User visits the registration page.
2. User inputs required details (name, email, password, address, contact, educational employment details).
3. System validates the input.
4. If valid, system creates a new user account.
5. User receives a confirmation Message.
6. If invalid, user is shown appropriate error messages.

User Registration Process



User Story 2: User Login

As a registered user,

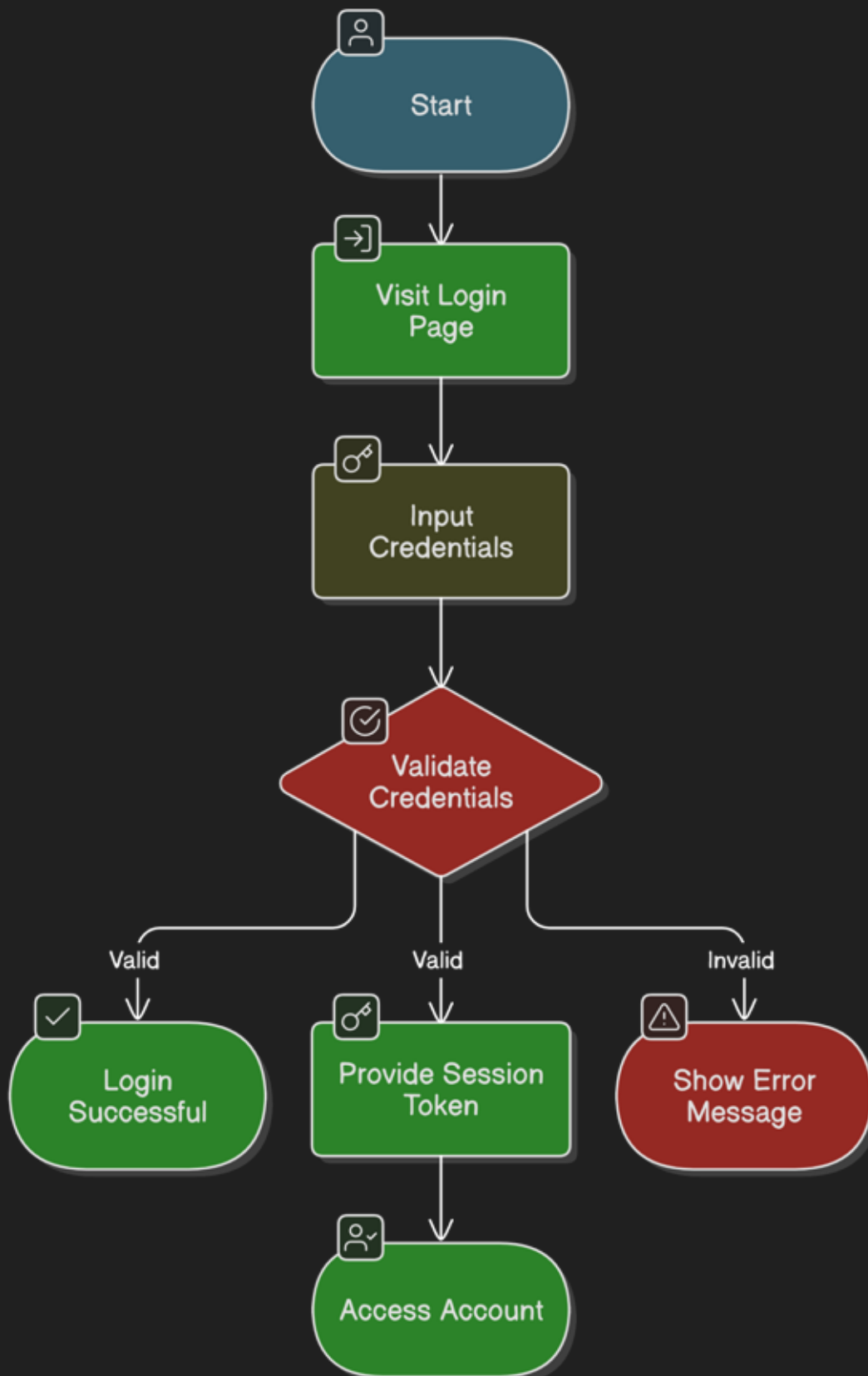
I want to log in to the application using my email and password,
so that I can access my account and use the application's features.

Acceptance Criteria:

User visits the login page.

1. User inputs email and password.
2. System validates the credentials.
3. If valid, user is logged in and receives a session token.
4. If invalid, user is shown an appropriate error message.

User Login Process



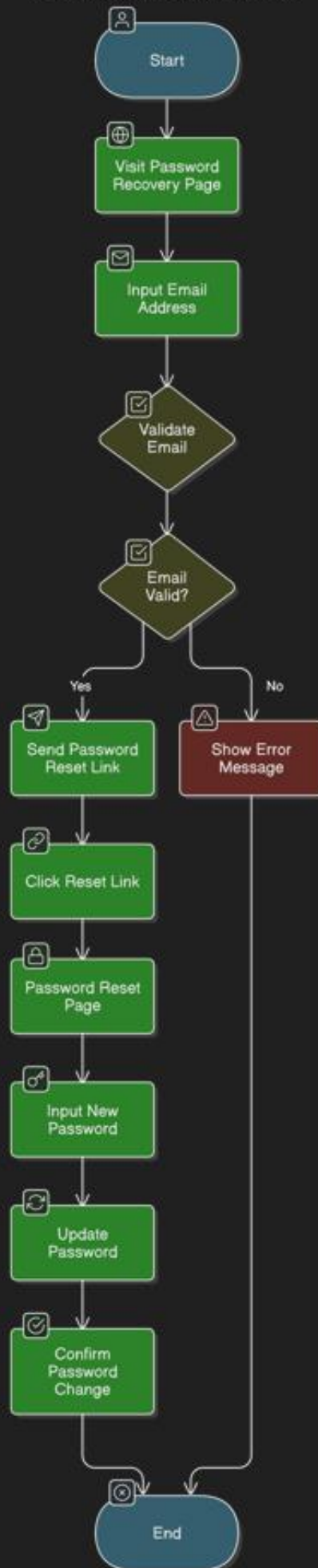
User Story 3: Password Recovery

As a user who has forgotten their password,
I want to recover my password by providing my email address,
so that I can reset my password and regain access to my account.

Acceptance Criteria:

1. User visits the password recovery page.
2. User inputs their email address.
3. System validates the email.
4. If valid, system sends a password reset link to the email (not need to implement to send email flow).
5. User clicks the link and is taken to a password reset page.
6. User inputs a new password.
7. System updates the password and confirms the change.
8. If invalid, user is shown an appropriate error message.

Password Recovery Process



User Story 4: View Profile

As a logged-in user,

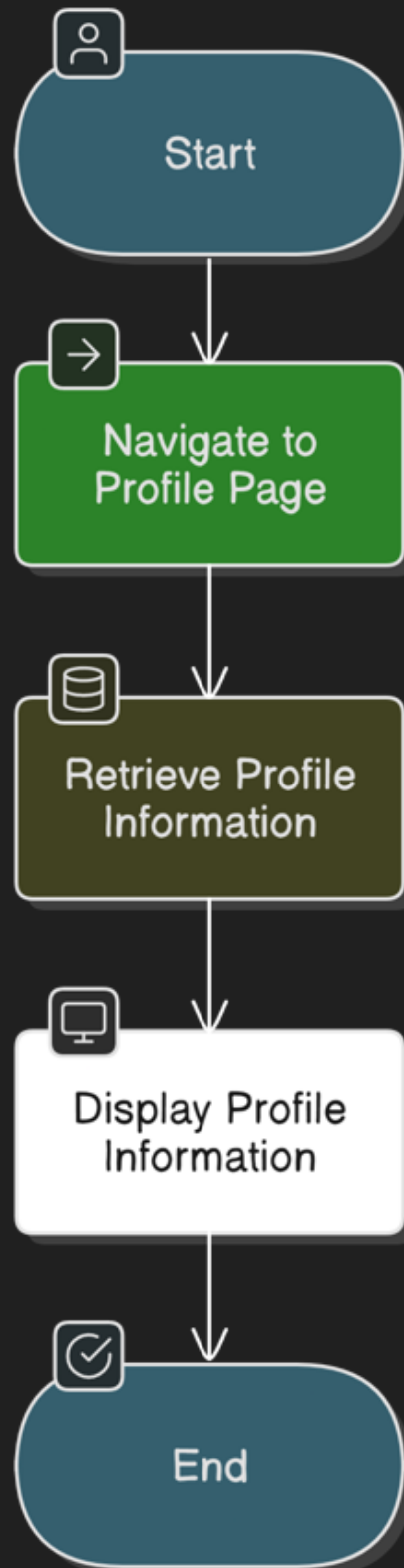
I want to view my profile information,

so that I can see my personal details and account information.

Acceptance Criteria:

1. User navigates to the profile page.
2. System retrieves the user's profile information from the database.
3. User sees their profile information (name, email, etc.) displayed on the page.

User Profile Viewing Process



User Story 5: Update Profile

As a logged-in user,

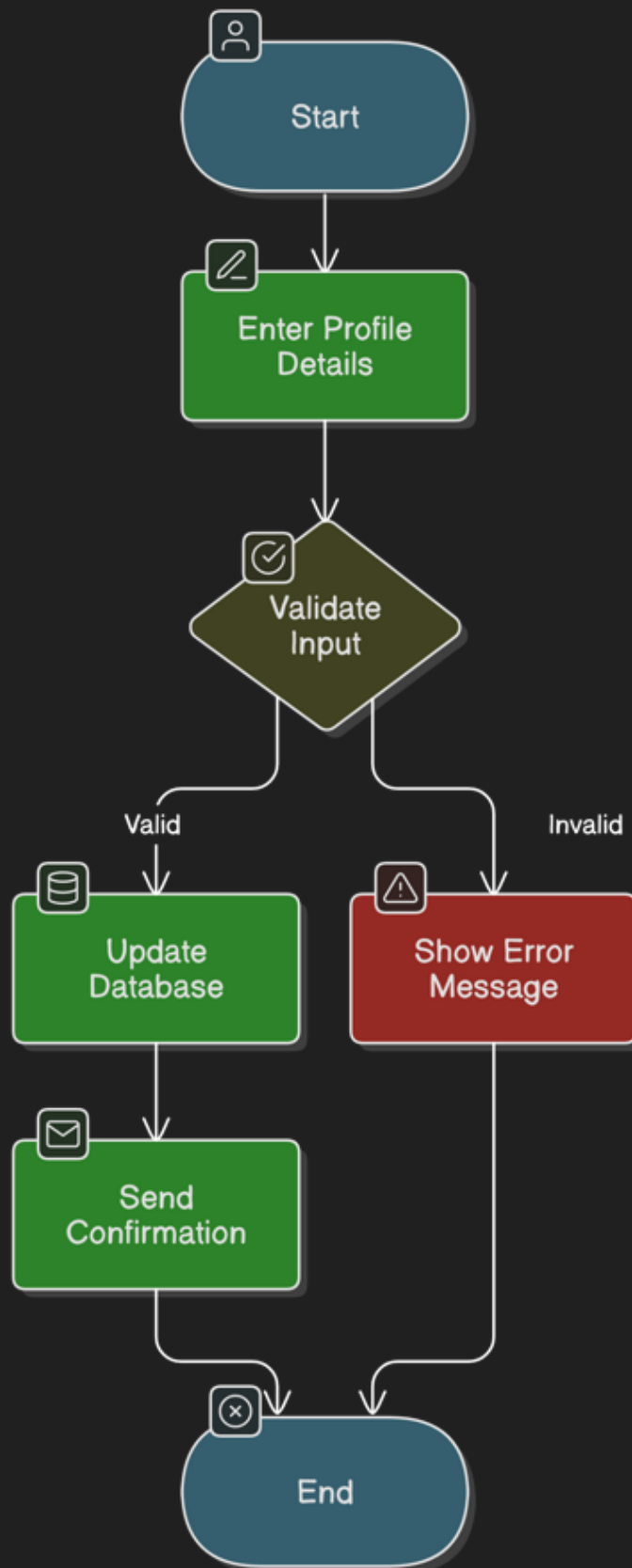
I want to update my profile information,

so that my account details are current and accurate.

Acceptance Criteria:

1. User updates their profile details (name, address, phone number, etc.).
2. System validates the input.
3. If valid, system updates the user's profile information in the database.
4. User receives confirmation of the update.
5. If invalid, user is shown appropriate error messages.

Update Profile Information



User Story 6: Change Password

As a logged-in user,

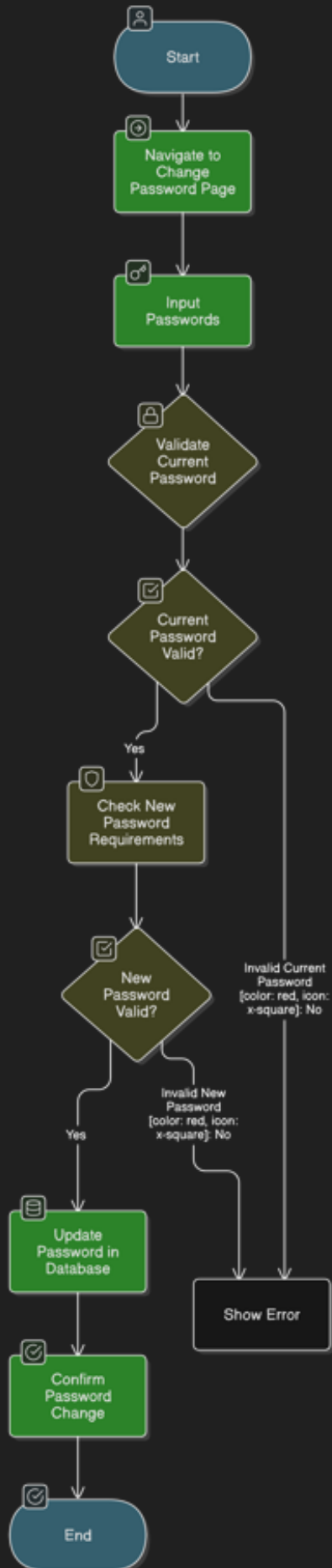
I want to change my password,

so that I can enhance the security of my account.

Acceptance Criteria:

1. User navigates to the change password page.
2. User inputs current password, new password, and confirmation of the new password.
3. System validates the current password.
4. System checks if the new password meets security requirements.
5. If valid, system updates the password in the database.
6. User receives confirmation of the password change.
7. If invalid, user is shown appropriate error messages.

Change Password Process



User Story 7: Logout

As a logged-in user,

I want to log out of the application,

so that I can end my session and ensure no unauthorized access to my account.

Acceptance Criteria:

1. User clicks the logout button.
2. System invalidates the session token.
3. User receives confirmation of a successful logout.

User Logout Process

