

Credit Card Transaction Report

Q4

Q3

Q2

Q1

Week_Start_Date

All

Revenue

55M

Amount

45M

Total Interst

7.8M

Count

656K

Silver

Blue

Gold

Platinum

F

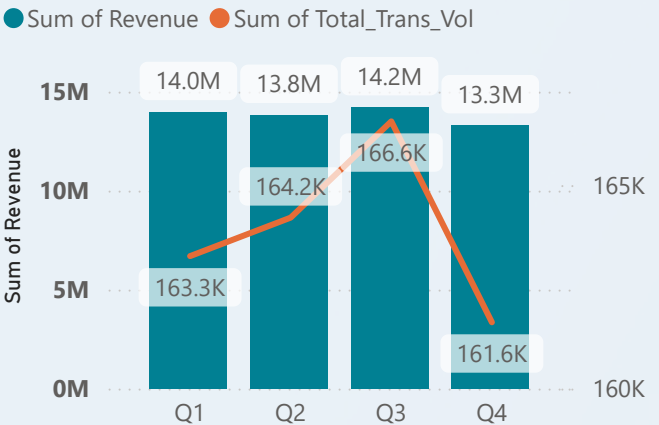
M

Med

Low

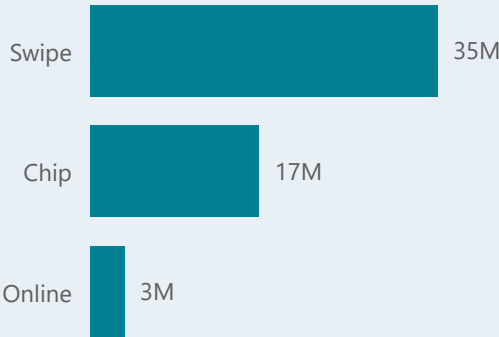
High

QTR Revenue and Total Trans Count

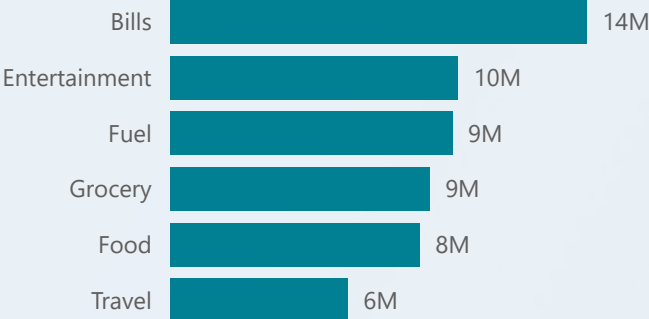


Card_Category	Sum of Revenue	Sum of Total_Trans_Amt	Sum of Interest_Earned
Blue	4,61,39,397.74	36957875	64,95,887.74
Gold	24,54,072.16	2024078	3,73,784.16
Platinum	11,35,608.05	953314	1,61,629.05
Silver	55,86,332.28	4586746	8,12,081.28
Total	5,53,15,410.23	44522013	78,43,382.23

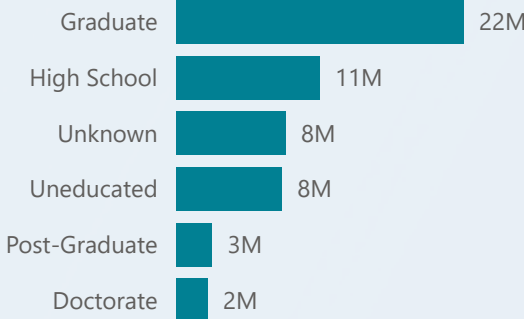
Revenue by Use Chip



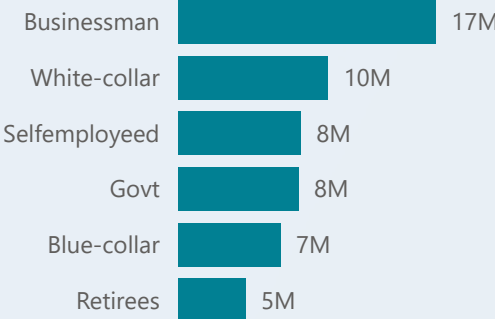
Revenue by Expenditure Type



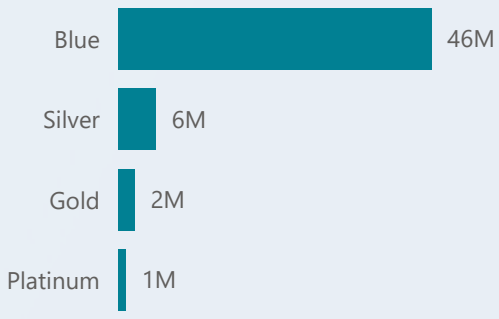
Revenue by Education Level



Revenue by Customer Job



Revenue by Card Category



Credit Card Customer Report

Q4 Q3 Q2 Q1

Week_Start_Date
All

Revenue
55M

Total Interst
7.8M

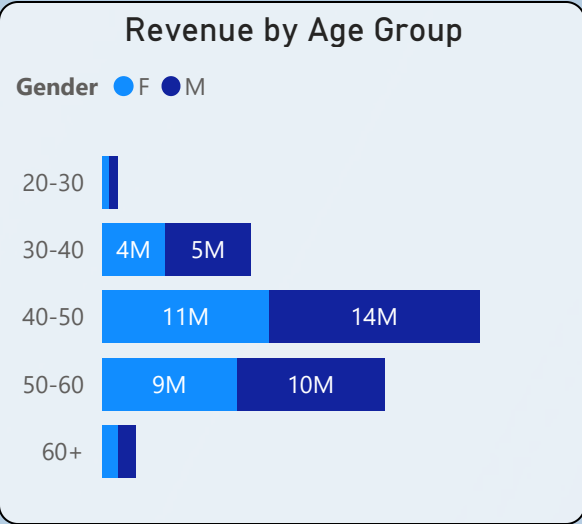
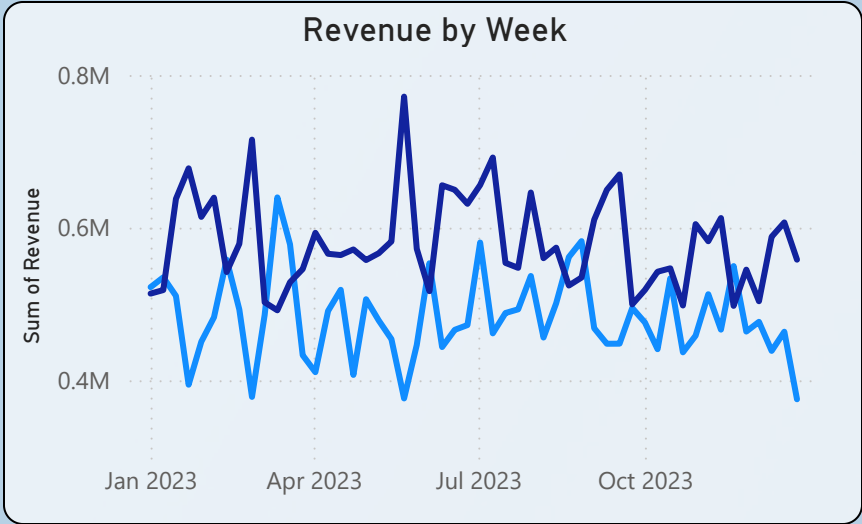
Income
576M

CSS
3.19

Silver Blue Gold Platinum

F M

Med Low High



Customer_Job	Sum of Revenue	Sum of Interest_Earned	Average of Income
Businessman	1,73,87,832.31	25,39,390.31	98348.20
White-collar	1,01,14,655.93	14,41,073.93	67399.52
Selfemployeed	82,61,757.81	11,19,741.81	29247.88
Govt	81,11,701.37	11,60,016.37	58212.45
Blue-collar	69,04,278.57	9,52,800.57	45764.51
Total	5,07,80,225.99	72,13,022.99	57798.66

