

Choose your colour scheme: Autumn

Header	Highlight		Copyright
--------	-----------	--	-----------

Add your logo (please resize to fit):

Your logo

Your logo

To set up the list below, please write the start year (replace the current year with the year your data count starts from):

2020

#	Month		Year	Year calculation (do not edit)
0	October		2020	-5
1	November		2021	-4
2	December		2022	-3
3	January		2023	-2
4	March		2024	-1
5	March		2025	0
6	April		2026	1
7	May		2027	2
8	June		2028	3
9	July		2029	4
10	August		2030	5
11	September		2031	6
			2032	7
			2033	8
			2034	9
			2035	10

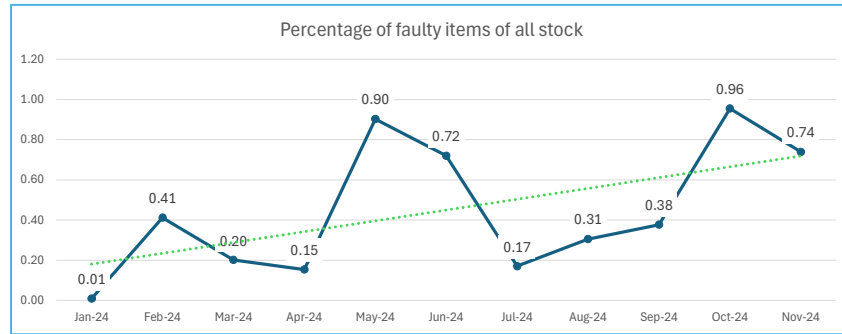
Your logo

Select month to view: January

Select year to view: 2024

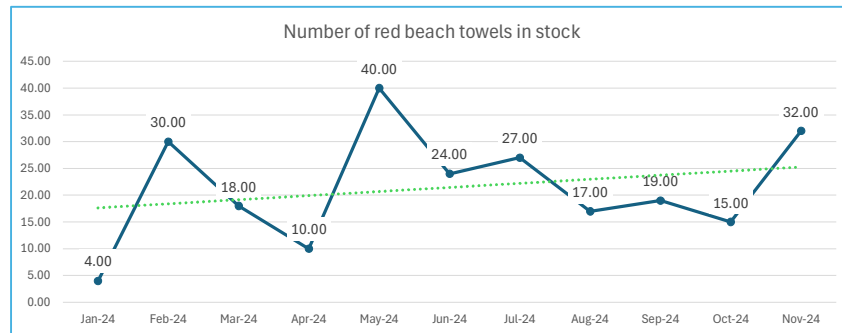
Percentage of faulty items of all stock

Month and year	Jan-24	Feb-24	Mar-24	Apr-24	May-24	Jun-24	Jul-24	Aug-24	Sep-24	Oct-24	Nov-24
KPI ID 8 %	0.01	0.41	0.20	0.15	0.90	0.72	0.17	0.31	0.38	0.96	0.74



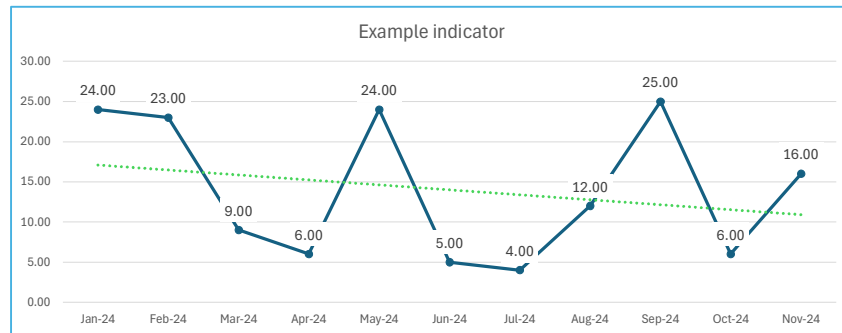
Number of red beach towels in stock

Month and year	Jan-24	Feb-24	Mar-24	Apr-24	May-24	Jun-24	Jul-24	Aug-24	Sep-24	Oct-24	Nov-24
KPI ID 6	4.00	30.00	18.00	10.00	40.00	24.00	27.00	17.00	19.00	15.00	32.00



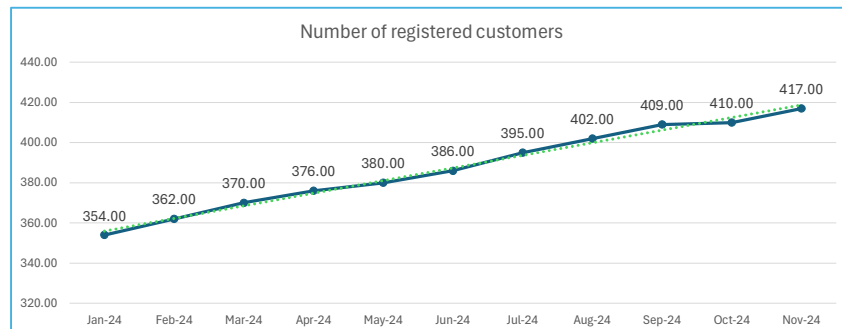
Example indicator

Month and year	Jan-24	Feb-24	Mar-24	Apr-24	May-24	Jun-24	Jul-24	Aug-24	Sep-24	Oct-24	Nov-24
KPI ID 25 R	24.00	23.00	9.00	6.00	24.00	5.00	4.00	12.00	25.00	6.00	16.00



Number of registered customers

Month and year	Jan-24	Feb-24	Mar-24	Apr-24	May-24	Jun-24	Jul-24	Aug-24	Sep-24	Oct-24	Nov-24
KPI ID 1	354.00	362.00	370.00	376.00	380.00	386.00	395.00	402.00	409.00	410.00	417.00



[illegible]

Please contact me to discuss dashboard / dataset solutions for your small or medium sized business.

veeraseaman@gmail.com