



RAPIDO DASHBOARD

MADE BY ARYAN

NEXT



RAPIDO



Overall



Vehicle Type



Revenue



Cancellation



Ratings

DATE

01-07-2024

31-07-2024

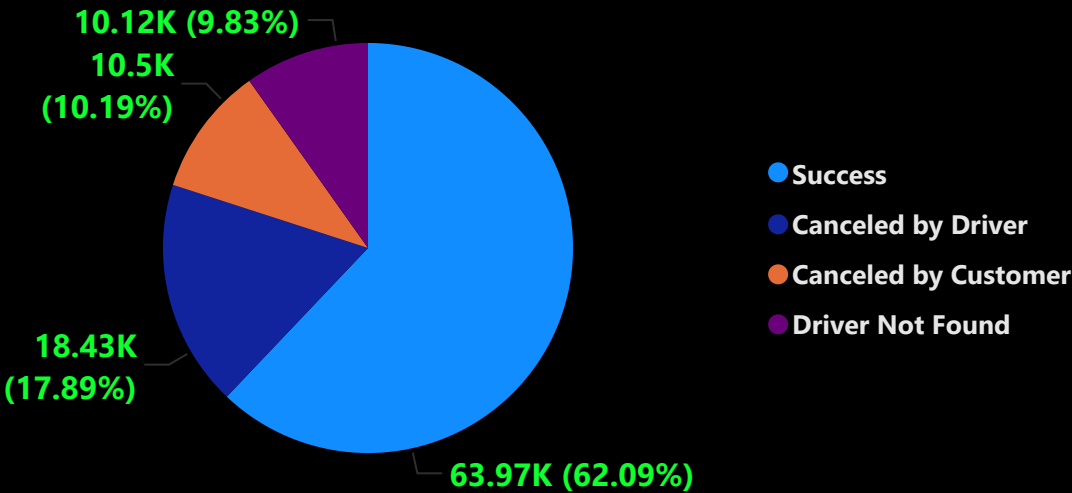
Total Booking

103024

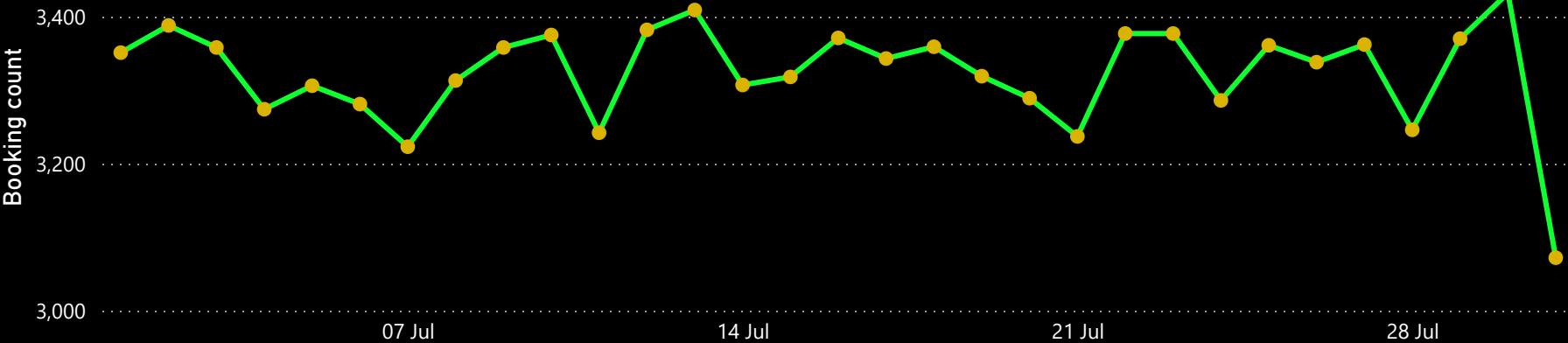
Total Booking Value

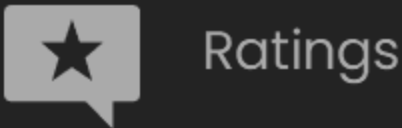
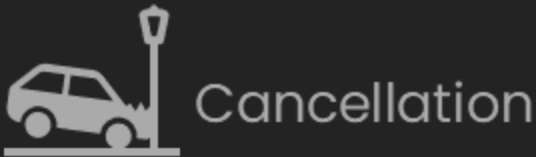

35080467

Booking Status Breakdown



Ride Volume Overall





DATE

01-07-2024

31-07-2024

Vehicle Type	Total Booking Value	Success Booking Value	Avg. Distance Travelled	Total Distance Travelled
	8.05M	5.02M	25.03	227.19K
	7.93M	4.88M	24.88	223.85K
	8.30M	5.22M	25.01	234.54K
	7.99M	4.89M	24.98	225.70K
	8.09M	5.05M	10.04	92.04K
	7.99M	4.97M	24.93	227.75K
	8.18M	5.05M	25.15	230.84K



RAPIDO



Overall



Vehicle Type



Revenue

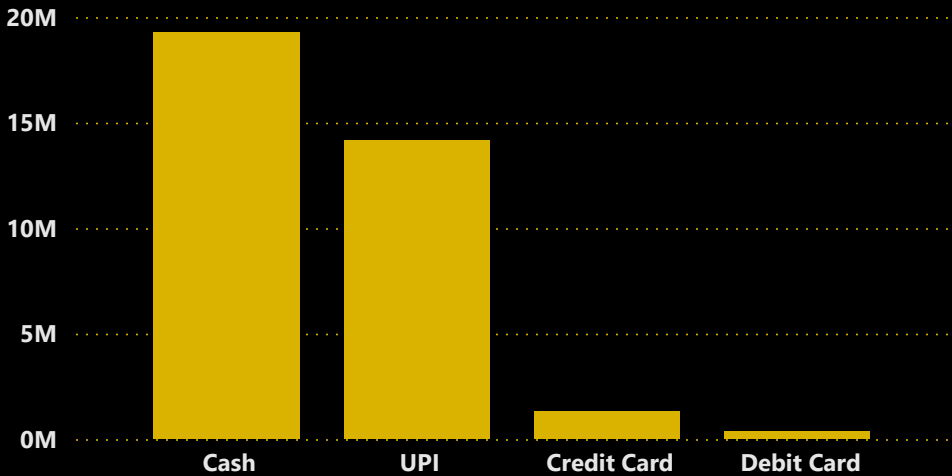


Cancellation



Ratings

Booking And Payment Method



DATE

01-07-2024

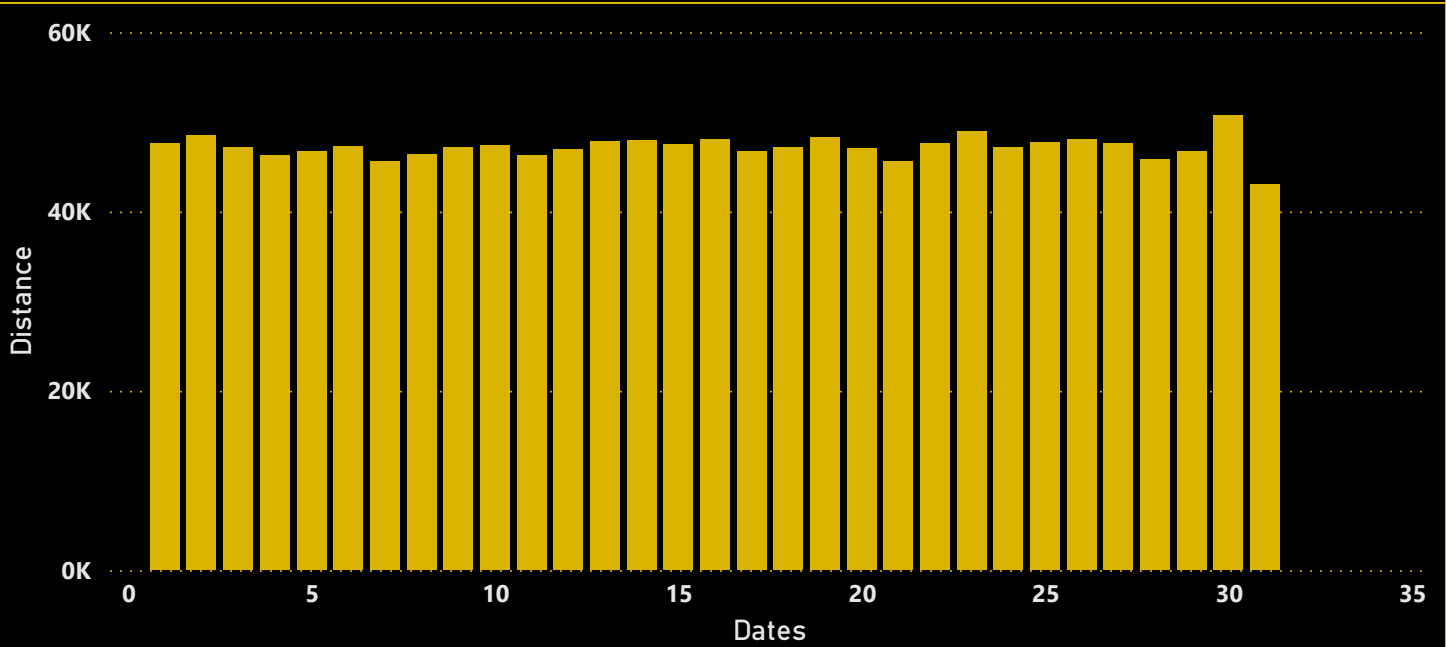
31-07-2024

Customer_ID	Sum of Booking_Value
CID836942	6019
CID785112	8025
CID734557	6177
CID353074	6110
CID308763	6281
Total	32612

Vehicle Name

- Auto
- Bike
- eBike
- Mini
- Prime Plus
- Prime Sedan
- Prime SUV

Distance Covered





RAPIDO



Overall



Vehicle Type



Revenue



Cancellation



Ratings

DATE

01-07-2024



31-07-2024



Total Bookings

103024

Successful Bookings

63967

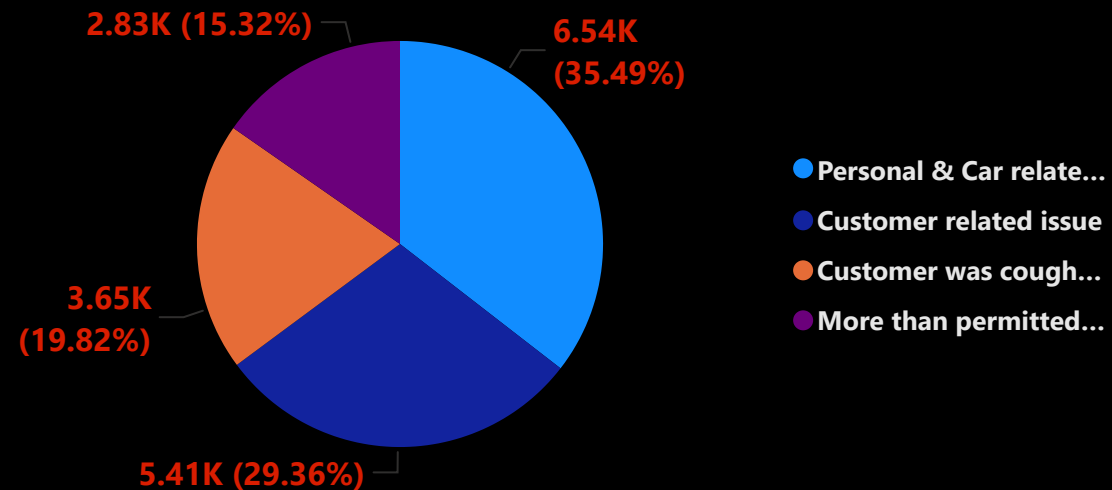
Cancelled Status

28933

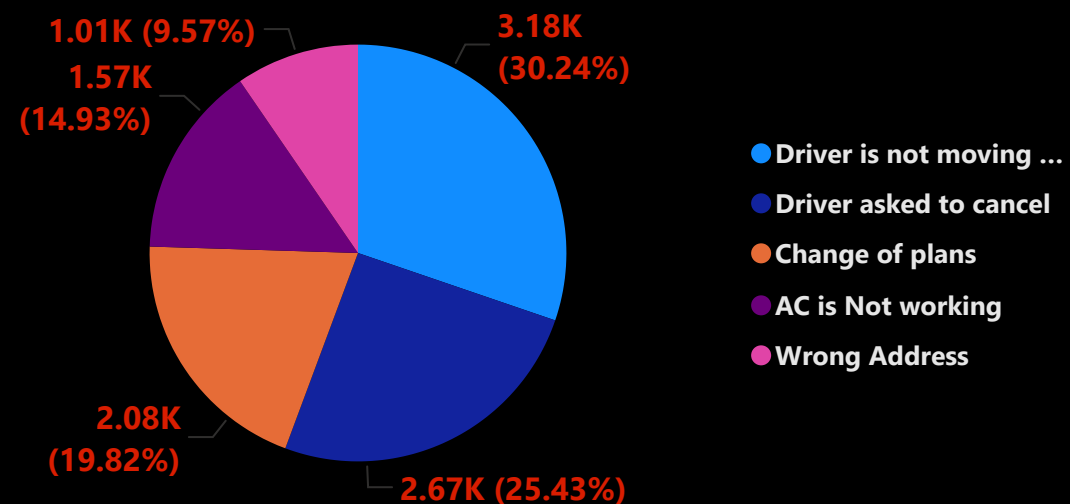
Cancellation percentage

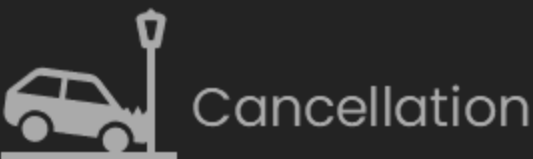
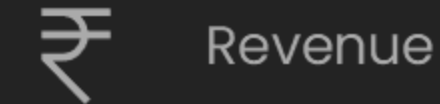
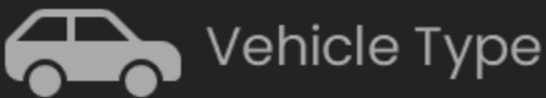
28.08

Canceled Rides By Driver



Canceled Rides By Customer





DATE

01-07-2024

31-07-2024

Driver Rating

Prime Sedan	Prime SUV	Prime Plus	Mini	Auto	Bike	E-Bike
3.99	4.01	4.00	3.99	4.00	3.98	4.01

Customer Rating

Prime Sedan	Prime SUV	Prime Plus	Mini	Auto	Bike	E-Bike
4.00	4.00	4.01	4.00	4.00	3.99	3.99