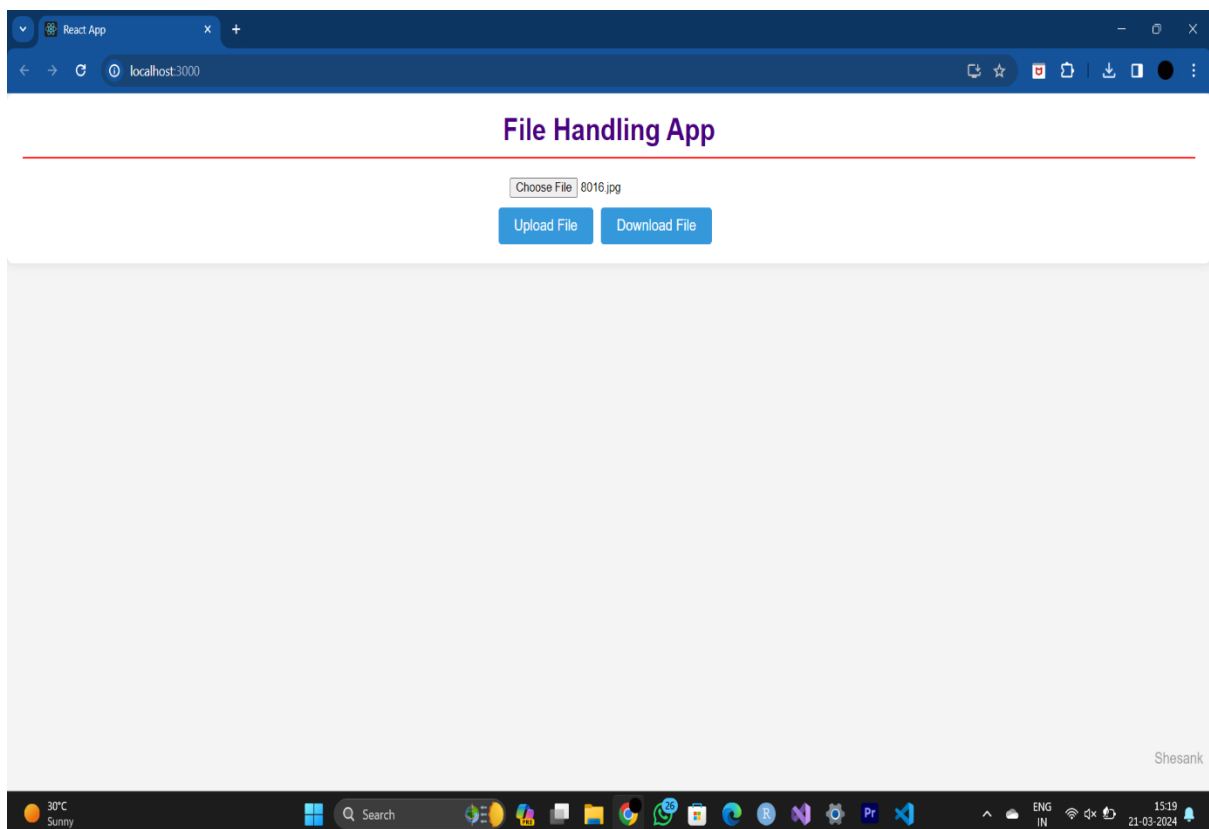
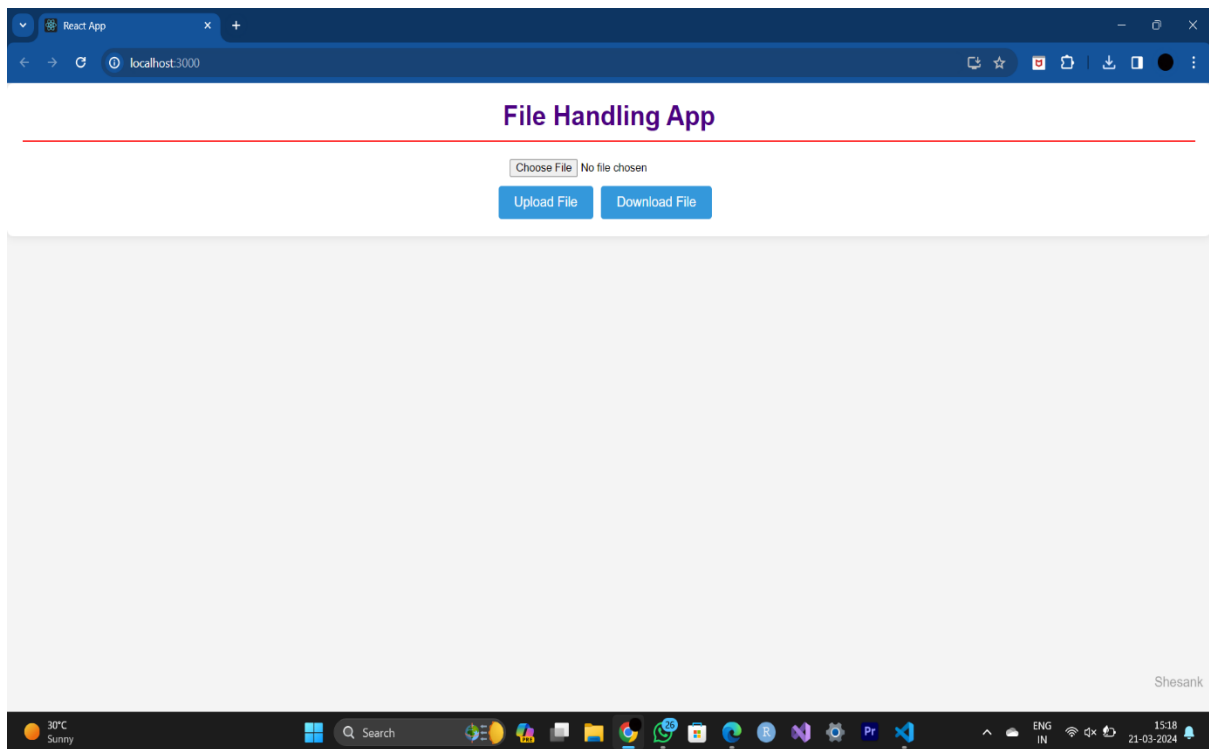


OUTPUTS:

React App


localhost:3000

File Handling App

Choose File | 8016.jpg

Upload File Download File

File Preview



Shesank

30°C Sunny

Search

8016 (2).jpg
24.9 KB • Done


8016 (1).jpg
24.9 KB • Done

File Handling App

Choose File | 8016.jpg

Upload File Download File

File Preview



McAfee | WebAdvisor

Your download's being scanned.
We'll let you know if there's an issue.

30°C Sunny

Search

ENG IN

15:19
21-03-2024

OUTPUT:

The screenshot displays the MongoDB Compass interface for the `localhost:27017/PULIDB.users` collection. The left sidebar shows the database structure with `PULIDB` expanded to show the `users` collection. The main panel shows the `PULIDB.users` collection with 2 documents and 1 index. The `Documents` tab is active, showing two documents in a list view. The first document has a name of "csm" and age 30. The second document has a name of "CSM-C" and age 25. The bottom status bar shows the system tray with various icons and the date 20-03-2024.

MongoDB Compass - localhost:27017/PULIDB.users

Connect Edit View Collection Help

localhost:27017

My Queries

Performance

Databases

PULIDB

users

admin

config

local

PULIDB.users

2 DOCUMENTS 1 INDEXES

Documents Aggregations Schema Indexes Validation

Filter Type a query: { field: 'value' } or Generate query

Explain Reset Find Options

ADD DATA EXPORT DATA UPDATE DELETE

1 - 2 of 2

```
{ "_id": ObjectId("65f02a211350d4e206fd3484"), "name": "csm", "email": "csm@example.com", "age": 30, "__v": 0 }
```

```
{ "_id": ObjectId("65f02a211350d4e206fd3485"), "name": "CSM-C", "email": "CSMC@gmail.com", "age": 25, "__v": 0 }
```

> MONOOSH

INR/USD -0.21%

Search

ENG IN 19:19 20-03-2024

React App

localhost:3000

BMI Calculator

Height (cm):

Weight (kg):

Check BMI

Your BMI is 25.26
Category: Overweight

BMI Categories

Category	BMI range (kg/m ²)
Severe Thinness	< 16
Moderate Thinness	16-16.99
Mild Thinness	17-18.49
Normal	18.5-24.99
Overweight	25-29.99
Obese Class I	30-34.99
Obese Class II	35-39.99
Obese Class III	> 40

Shesank

29°C
Partly cloudy

Search

ENG
IN

20:13
20-03-2024

React App

localhost:3000

BMI Calculator

Height (cm):

Weight (kg):

Check BMI

Your BMI is 34.60
Category: Obese Class I

BMI Categories

Category	BMI range (kg/m ²)
Severe Thinness	< 16
Moderate Thinness	16-16.99
Mild Thinness	17-18.49
Normal	18.5-24.99
Overweight	25-29.99
Obese Class I	30-34.99
Obese Class II	35-39.99
Obese Class III	> 40

Shesank

29°C
Partly cloudy

Search

ENG
IN

20:13
20-03-2024

React App

localhost:3000

BMI Calculator

Height (cm):

Weight (kg):

Check BMI

Your BMI is 38.06

Category: Obese Class II

BMI Categories

Category	BMI range (kg/m ²)
Severe Thinness	< 16
Moderate Thinness	16-16.99
Mild Thinness	17-18.49
Normal	18.5-24.99
Overweight	25-29.99
Obese Class I	30-34.99
Obese Class II	35-39.99
Obese Class III	> 40

Shesank

29°C
Partly cloudy

Search

ENG
IN

20:13
20-03-2024

React App

localhost:3000

BMI Calculator

Height (cm):

Weight (kg):

Check BMI

Your BMI is 41.52

Category: Obese Class III

BMI Categories

Category	BMI range (kg/m ²)
Severe Thinness	< 16
Moderate Thinness	16-16.99
Mild Thinness	17-18.49
Normal	18.5-24.99
Overweight	25-29.99
Obese Class I	30-34.99
Obese Class II	35-39.99
Obese Class III	> 40

Shesank

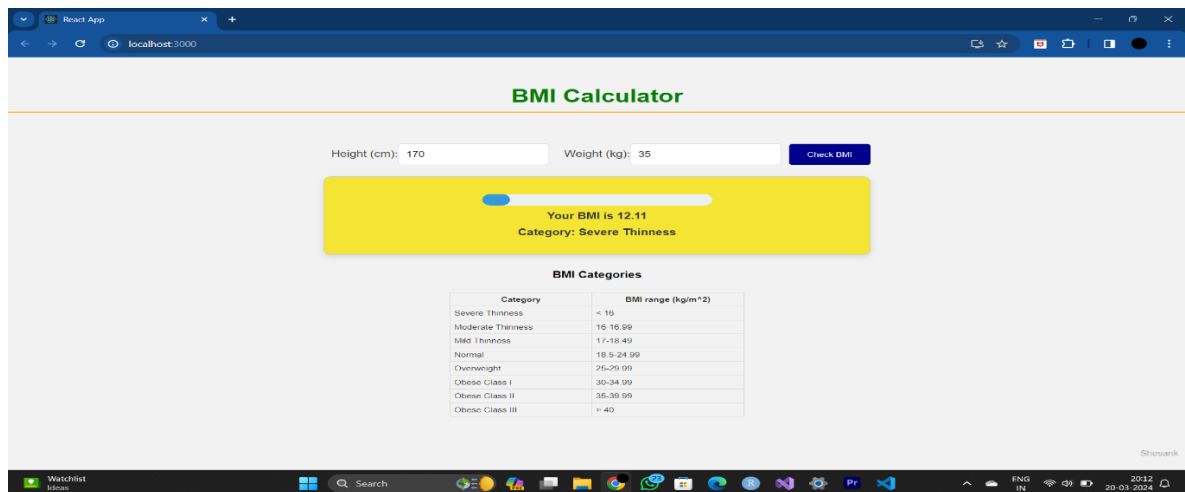
29°C
Partly cloudy

Search

ENG
IN

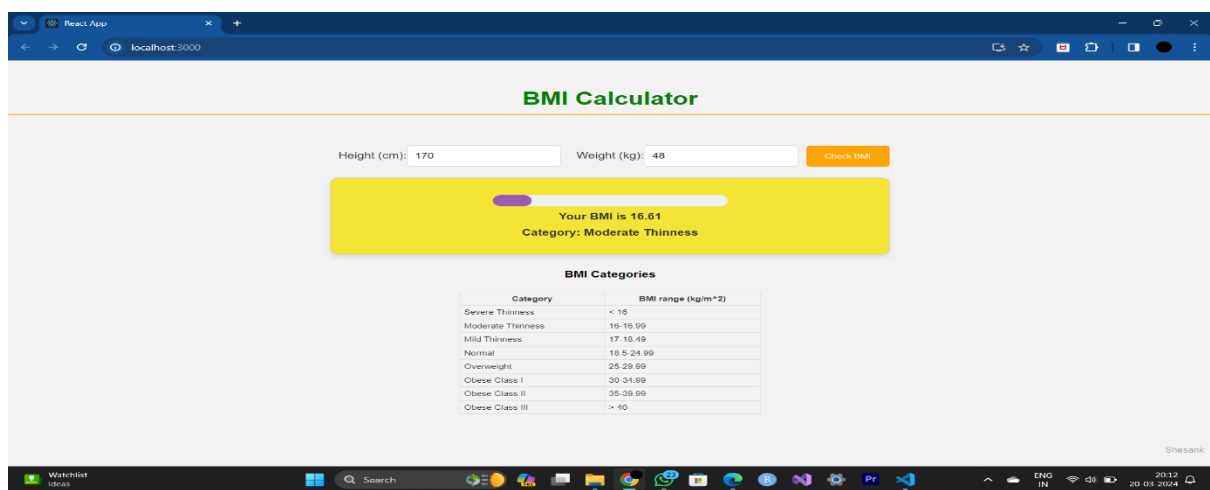
20:14
20-03-2024

OUTPUTS:



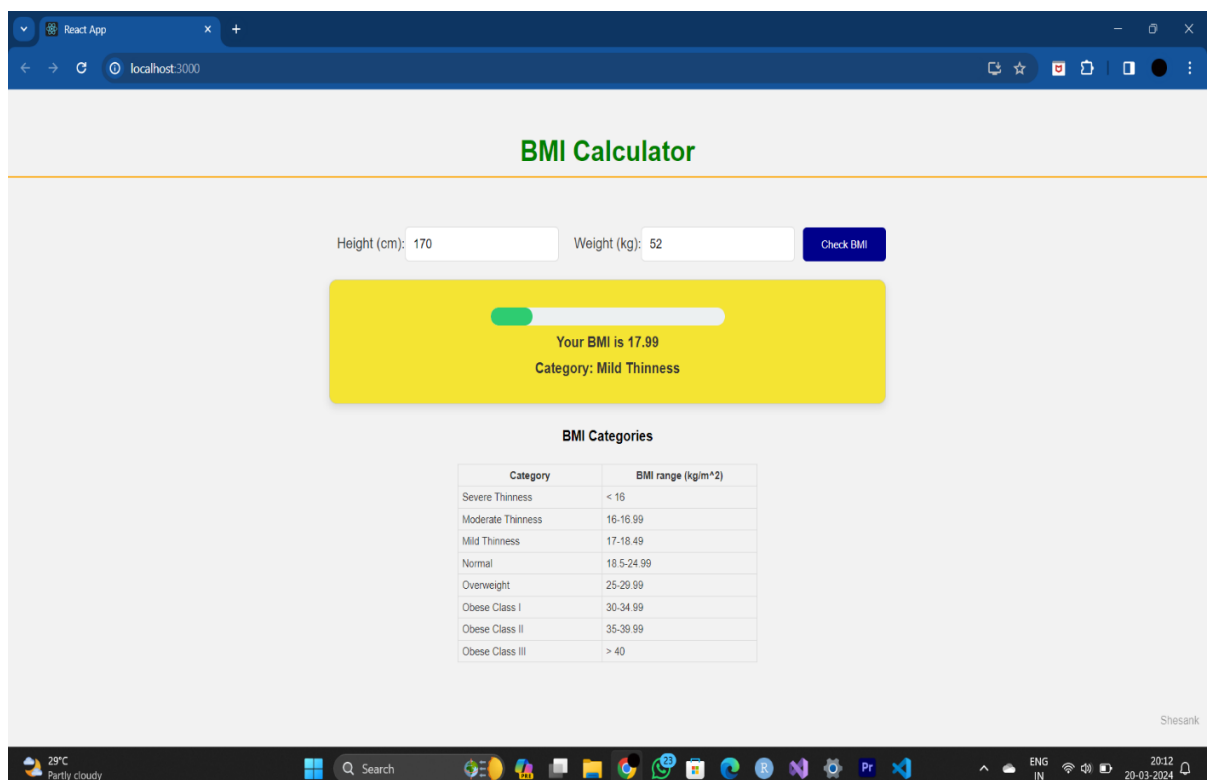
The screenshot shows a web browser displaying a BMI Calculator. The height is 170 cm and the weight is 35 kg. The calculated BMI is 12.11, categorized as Severe Thinness. A progress bar is partially filled with blue. Below the result is a table of BMI categories.

Category	BMI range (kg/m ²)
Severe Thinness	< 16
Moderate Thinness	16-16.99
Mild Thinness	17-18.49
Normal	18.5-24.99
Overweight	25-29.99
Obese Class I	30-34.99
Obese Class II	35-39.99
Obese Class III	> 40



The screenshot shows a web browser displaying a BMI Calculator. The height is 170 cm and the weight is 48 kg. The calculated BMI is 16.61, categorized as Moderate Thinness. A progress bar is partially filled with purple. Below the result is a table of BMI categories.

Category	BMI range (kg/m ²)
Severe Thinness	< 16
Moderate Thinness	16-16.99
Mild Thinness	17-18.49
Normal	18.5-24.99
Overweight	25-29.99
Obese Class I	30-34.99
Obese Class II	35-39.99
Obese Class III	> 40



The screenshot shows a web browser displaying a BMI Calculator. The height is 170 cm and the weight is 52 kg. The calculated BMI is 17.99, categorized as Mild Thinness. A progress bar is partially filled with green. Below the result is a table of BMI categories.

Category	BMI range (kg/m ²)
Severe Thinness	< 16
Moderate Thinness	16-16.99
Mild Thinness	17-18.49
Normal	18.5-24.99
Overweight	25-29.99
Obese Class I	30-34.99
Obese Class II	35-39.99
Obese Class III	> 40

OUTPUT:



Dynamic Image Selection - Table

Choose Files No file chosen

Image	Name
SHESANK	



Dynamic Image Selection - Table

Choose Files 8016.jpg

Image	Name
	8016.jpg

SHESANK

