

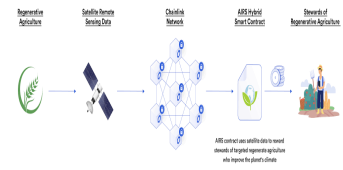
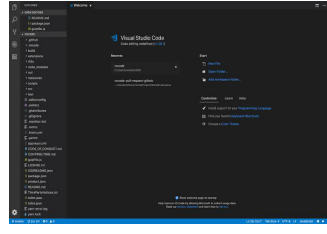
## project Development Phase

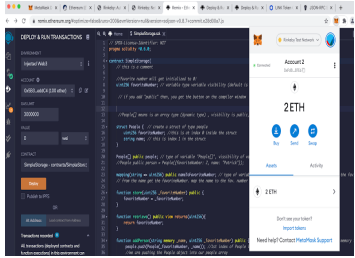
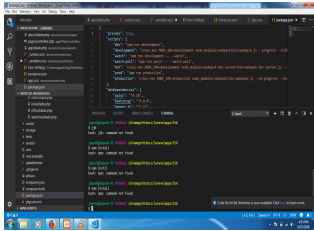
### Model Performance Test

Date	30 Oct 2023
Team ID	NM2023TMID10695
Project Name	Climate TrackSmart using blockchain
Maximum Marks	10 Marks

### Model Performance Testing:

Project team shall fill the following information when working for blockchain.

S.No.	Parameter	Values	Screenshot
1.	Information gathering	Setup all the Prerequisite:	
2.	Extract the zip files	Open to vs code	

3.	Remix Ide platform  exploring	Deploy the smart contract code  Deploy and run the transaction. By selecting the environment - inject the MetaMask.	
4	Open file explorer	Open the extracted file and click on the folder.  Open src, and search for utiles.  Open cmd enter commands  1.npm install  2.npm bootstrap  3. npm start	
5	{LOCALHOST ADDRESS IP	copy the address and open it to chrome so you can see the front end of your project.	