

Reinhard Diestel

Graph Theory

Electronic Edition 2005

© Springer-Verlag Heidelberg, New York 1997, 2000, 2005

This is an electronic version of the third (2005) edition of the above Springer book, from their series *Graduate Texts in Mathematics*, vol. 173. The cross-references in the text and in the margins are active links: click on them to be taken to the appropriate page.

The printed edition of this book can be ordered via

<http://www.math.uni-hamburg.de/home/diestel/books/graph.theory/>

where also errata, reviews etc. are posted.

Substantial discounts and free copies for lecturers are available for course adoptions; see [here](#).

Preface

Almost two decades have passed since the appearance of those graph theory texts that still set the agenda for most introductory courses taught today. The canon created by those books has helped to identify some main fields of study and research, and will doubtless continue to influence the development of the discipline for some time to come.

Yet much has happened in those 20 years, in graph theory no less than elsewhere: deep new theorems have been found, seemingly disparate methods and results have become interrelated, entire new branches have arisen. To name just a few such developments, one may think of how the new notion of list colouring has bridged the gulf between invariants such as average degree and chromatic number, how probabilistic methods and the regularity lemma have pervaded extremal graph theory and Ramsey theory, or how the entirely new field of graph minors and tree-decompositions has brought standard methods of surface topology to bear on long-standing algorithmic graph problems.

Clearly, then, the time has come for a reappraisal: *what are, today, the essential areas, methods and results that should form the centre of an introductory graph theory course aiming to equip its audience for the most likely developments ahead?*

I have tried in this book to offer material for such a course. In view of the increasing complexity and maturity of the subject, I have broken with the tradition of attempting to cover both theory and applications: this book offers an introduction to the theory of graphs as part of (pure) mathematics; it contains neither explicit algorithms nor ‘real world’ applications. My hope is that the potential for depth gained by this restriction in scope will serve students of computer science as much as their peers in mathematics: assuming that they prefer algorithms but will benefit from an encounter with pure mathematics of *some* kind, it seems an ideal opportunity to look for this close to where their heart lies!

In the selection and presentation of material, I have tried to accommodate two conflicting goals. On the one hand, I believe that an

introductory text should be lean and concentrate on the essential, so as to offer guidance to those new to the field. As a graduate text, moreover, it should get to the heart of the matter quickly: after all, the idea is to convey at least an impression of the depth and methods of the subject. On the other hand, it has been my particular concern to write with sufficient detail to make the text enjoyable and easy to read: guiding questions and ideas will be discussed explicitly, and all proofs presented will be rigorous and complete.

A typical chapter, therefore, begins with a brief discussion of what are the guiding questions in the area it covers, continues with a succinct account of its classic results (often with simplified proofs), and then presents one or two deeper theorems that bring out the full flavour of that area. The proofs of these latter results are typically preceded by (or interspersed with) an informal account of their main ideas, but are then presented formally at the same level of detail as their simpler counterparts. I soon noticed that, as a consequence, some of those proofs came out rather longer in print than seemed fair to their often beautifully simple conception. I would hope, however, that even for the professional reader the relatively detailed account of those proofs will at least help to minimize reading time...

If desired, this text can be used for a lecture course with little or no further preparation. The simplest way to do this would be to follow the order of presentation, chapter by chapter: apart from two clearly marked exceptions, any results used in the proof of others precede them in the text.

Alternatively, a lecturer may wish to divide the material into an easy basic course for one semester, and a more challenging follow-up course for another. To help with the preparation of courses deviating from the order of presentation, I have listed in the margin next to each proof the reference numbers of those results that are used in that proof. These references are given in round brackets: for example, a reference (4.1.2) in the margin next to the proof of Theorem 4.3.2 indicates that Lemma 4.1.2 will be used in this proof. Correspondingly, in the margin next to Lemma 4.1.2 there is a reference [4.3.2] (in square brackets) informing the reader that this lemma will be used in the proof of Theorem 4.3.2. Note that this system applies between different sections only (of the same or of different chapters): the sections themselves are written as units and best read in their order of presentation.

The mathematical prerequisites for this book, as for most graph theory texts, are minimal: a first grounding in linear algebra is assumed for Chapter 1.9 and once in Chapter 5.5, some basic topological concepts about the Euclidean plane and 3-space are used in Chapter 4, and a previous first encounter with elementary probability will help with Chapter 11. (Even here, all that is assumed formally is the knowledge of basic definitions: the few probabilistic tools used are developed in the

text.) There are two areas of graph theory which I find both fascinating and important, especially from the perspective of pure mathematics adopted here, but which are not covered in this book: these are algebraic graph theory and infinite graphs.

At the end of each chapter, there is a section with exercises and another with bibliographical and historical notes. Many of the exercises were chosen to complement the main narrative of the text: they illustrate new concepts, show how a new invariant relates to earlier ones, or indicate ways in which a result stated in the text is best possible. Particularly easy exercises are identified by the superscript $-$, the more challenging ones carry a $+$. The notes are intended to guide the reader on to further reading, in particular to any monographs or survey articles on the theme of that chapter. They also offer some historical and other remarks on the material presented in the text.

Ends of proofs are marked by the symbol \square . Where this symbol is found directly below a formal assertion, it means that the proof should be clear after what has been said—a claim waiting to be verified! There are also some deeper theorems which are stated, without proof, as background information: these can be identified by the absence of both proof and \square .

Almost every book contains errors, and this one will hardly be an exception. I shall try to post on the Web any corrections that become necessary. The relevant site may change in time, but will always be accessible via the following two addresses:

<http://www.springer-ny.com/supplements/diestel/>

<http://www.springer.de/catalog/html-files/deutsch/math/3540609180.html>

Please let me know about any errors you find.

Little in a textbook is truly original: even the style of writing and of presentation will invariably be influenced by examples. The book that no doubt influenced me most is the classic GTM graph theory text by Bollobás: it was in the course recorded by this text that I learnt my first graph theory as a student. Anyone who knows this book well will feel its influence here, despite all differences in contents and presentation.

I should like to thank all who gave so generously of their time, knowledge and advice in connection with this book. I have benefited particularly from the help of N. Alon, G. Brightwell, R. Gillett, R. Halin, M. Hintz, A. Huck, I. Leader, T. Łuczak, W. Mader, V. Rödl, A.D. Scott, P.D. Seymour, G. Simonyi, M. Škoviera, R. Thomas, C. Thomassen and P. Valtr. I am particularly grateful also to Tommy R. Jensen, who taught me much about colouring and all I know about k -flows, and who invested immense amounts of diligence and energy in his proofreading of the preliminary German version of this book.

About the second edition

Naturally, I am delighted at having to write this addendum so soon after this book came out in the summer of 1997. It is particularly gratifying to hear that people are gradually adopting it not only for their personal use but more and more also as a course text; this, after all, was my aim when I wrote it, and my excuse for agonizing more over presentation than I might otherwise have done.

There are two major changes. The last chapter on graph minors now gives a complete proof of one of the major results of the Robertson-Seymour theory, their theorem that excluding a graph as a minor bounds the tree-width if and only if that graph is planar. This short proof did not exist when I wrote the first edition, which is why I then included a short proof of the next best thing, the analogous result for path-width. That theorem has now been dropped from Chapter 12. Another addition in this chapter is that the tree-width duality theorem, Theorem 12.3.9, now comes with a (short) proof too.

The second major change is the addition of a complete set of hints for the exercises. These are largely Tommy Jensen's work, and I am grateful for the time he donated to this project. The aim of these hints is to help those who use the book to study graph theory on their own, but *not* to spoil the fun. The exercises, including hints, continue to be intended for classroom use.

Apart from these two changes, there are a few additions. The most noticable of these are the formal introduction of depth-first search trees in Section 1.5 (which has led to some simplifications in later proofs) and an ingenious new proof of Menger's theorem due to Böhme, Göring and Harant (which has not otherwise been published).

Finally, there is a host of small simplifications and clarifications of arguments that I noticed as I taught from the book, or which were pointed out to me by others. To all these I offer my special thanks.

The Web site for the book has followed me to

<http://www.math.uni-hamburg.de/home/diestel/books/graph.theory/>

I expect this address to be stable for some time.

Once more, my thanks go to all who contributed to this second edition by commenting on the first—and I look forward to further comments!

December 1999

RD

About the third edition

There is no denying that this book has grown. Is it still as ‘lean and concentrating on the essential’ as I said it should be when I wrote the preface to the first edition, now almost eight years ago?

I believe that it is, perhaps now more than ever. So why the increase in volume? Part of the answer is that I have continued to pursue the original dual aim of offering two different things between one pair of covers:

- a reliable first introduction to graph theory that can be used either for personal study or as a course text;
- a graduate text that offers some depth in selected areas.

For each of these aims, some material has been added. Some of this covers new topics, which can be included or skipped as desired. An example at the introductory level is the new section on packing and covering with the Erdős-Pósa theorem, or the inclusion of the stable marriage theorem in the matching chapter. An example at the graduate level is the Robertson-Seymour structure theorem for graphs without a given minor: a result that takes a few lines to state, but one which is increasingly relied on in the literature, so that an easily accessible reference seems desirable. Another addition, also in the chapter on graph minors, is a new proof of the ‘Kuratowski theorem for higher surfaces’—a proof which illustrates the interplay between graph minor theory and surface topology better than was previously possible. The proof is complemented by an appendix on surfaces, which supplies the required background and also sheds some more light on the proof of the graph minor theorem.

Changes that affect previously existing material are rare, except for countless local improvements intended to consolidate and polish rather than change. I am aware that, as this book is increasingly adopted as a course text, there is a certain desire for stability. Many of these local improvements are the result of generous feedback I got from colleagues using the book in this way, and I am very grateful for their help and advice.

There are also some local additions. Most of these developed from my own notes, pencilled in the margin as I prepared to teach from the book. They typically complement an important but technical proof, when I felt that its essential ideas might get overlooked in the formal write-up. For example, the proof of the Erdős-Stone theorem now has an informal post-mortem that looks at how exactly the regularity lemma comes to be applied in it. Unlike the formal proof, the discussion starts out from the main idea, and finally arrives at how the parameters to be declared at the start of the formal proof must be specified. Similarly, there is now a discussion pointing to some ideas in the proof of the perfect graph theorem. However, in all these cases the formal proofs have been left essentially untouched.

The only substantial change to existing material is that the old Theorem 8.1.1 (that cr^2n edges force a TK^r) seems to have lost its nice (and long) proof. Previously, this proof had served as a welcome opportunity to explain some methods in sparse extremal graph theory. These methods have migrated to the connectivity chapter, where they now live under the roof of the new proof by Thomas and Wollan that $8kn$ edges make a $2k$ -connected graph k -linked. So they are still there, leaner than ever before, and just presenting themselves under a new guise. As a consequence of this change, the two earlier chapters on dense and sparse extremal graph theory could be reunited, to form a new chapter appropriately named as *Extremal Graph Theory*.

Finally, there is an entirely new chapter, on infinite graphs. When graph theory first emerged as a mathematical discipline, finite and infinite graphs were usually treated on a par. This has changed in recent years, which I see as a regrettable loss: infinite graphs continue to provide a natural and frequently used bridge to other fields of mathematics, and they hold some special fascination of their own. One aspect of this is that proofs often have to be more constructive and algorithmic in nature than their finite counterparts. The infinite version of Menger's theorem in Section 8.4 is a typical example: it offers algorithmic insights into connectivity problems in networks that are invisible to the slick inductive proofs of the finite theorem given in Chapter 3.3.

Once more, my thanks go to all the readers and colleagues whose comments helped to improve the book. I am particularly grateful to Imre Leader for his judicious comments on the whole of the infinite chapter; to my graph theory seminar, in particular to Lilian Matthiesen and Philipp Sprüssel, for giving the chapter a test run and solving all its exercises (of which eighty survived their scrutiny); to Angelos Georgakopoulos for much proofreading elsewhere; to Melanie Win Myint for recompiling the index and extending it substantially; and to Tim Stelldinger for nursing the whale on page 366 until it was strong enough to carry its baby dinosaur.

Contents

Preface	vii
1. The Basics	1
1.1 Graphs*	2
1.2 The degree of a vertex*	5
1.3 Paths and cycles*	6
1.4 Connectivity*	10
1.5 Trees and forests*	13
1.6 Bipartite graphs*	17
1.7 Contraction and minors*	18
1.8 Euler tours*	22
1.9 Some linear algebra	23
1.10 Other notions of graphs	28
Exercises	30
Notes	32
2. Matching, Covering and Packing	33
2.1 Matching in bipartite graphs*	34
2.2 Matching in general graphs ^(*)	39
2.3 Packing and covering	44
2.4 Tree-packing and arboricity	46
2.5 Path covers	49
Exercises	51
Notes	53

* Sections marked by an asterisk are recommended for a first course.

Of sections marked ^(*), the beginning is recommended for a first course.

3. Connectivity	55
3.1 2-Connected graphs and subgraphs*	55
3.2 The structure of 3-connected graphs ^(*)	57
3.3 Menger's theorem*	62
3.4 Mader's theorem	67
3.5 Linking pairs of vertices ^(*)	69
Exercises	78
Notes	80
4. Planar Graphs	83
4.1 Topological prerequisites*	84
4.2 Plane graphs*	86
4.3 Drawings	92
4.4 Planar graphs: Kuratowski's theorem*	96
4.5 Algebraic planarity criteria	101
4.6 Plane duality	103
Exercises	106
Notes	109
5. Colouring	111
5.1 Colouring maps and planar graphs*	112
5.2 Colouring vertices*	114
5.3 Colouring edges*	119
5.4 List colouring	121
5.5 Perfect graphs	126
Exercises	133
Notes	136
6. Flows	139
6.1 Circulations ^(*)	140
6.2 Flows in networks*	141
6.3 Group-valued flows	144
6.4 k -Flows for small k	149
6.5 Flow-colouring duality	152
6.6 Tutte's flow conjectures	156
Exercises	160
Notes	161

7. Extremal Graph Theory	163
7.1 Subgraphs*	164
7.2 Minors ^(*)	169
7.3 Hadwiger's conjecture*	172
7.4 Szemerédi's regularity lemma	175
7.5 Applying the regularity lemma	183
Exercises	189
Notes	192
8. Infinite Graphs	195
8.1 Basic notions, facts and techniques*	196
8.2 Paths, trees, and ends ^(*)	204
8.3 Homogeneous and universal graphs*	212
8.4 Connectivity and matching	216
8.5 The topological end space	226
Exercises	237
Notes	244
9. Ramsey Theory for Graphs	251
9.1 Ramsey's original theorems*	252
9.2 Ramsey numbers ^(*)	255
9.3 Induced Ramsey theorems	258
9.4 Ramsey properties and connectivity ^(*)	268
Exercises	271
Notes	272
10. Hamilton Cycles	275
10.1 Simple sufficient conditions*	275
10.2 Hamilton cycles and degree sequences*	278
10.3 Hamilton cycles in the square of a graph	281
Exercises	289
Notes	290

11. Random Graphs	293
11.1 The notion of a random graph*	294
11.2 The probabilistic method*	299
11.3 Properties of almost all graphs*	302
11.4 Threshold functions and second moments	306
Exercises	312
Notes	313
12. Minors, Trees and WQO	315
12.1 Well-quasi-ordering*	316
12.2 The graph minor theorem for trees*	317
12.3 Tree-decompositions	319
12.4 Tree-width and forbidden minors	327
12.5 The graph minor theorem ^(*)	341
Exercises	350
Notes	354
A. Infinite sets	357
B. Surfaces	361
Hints for all the exercises	369
Index	393
Symbol index	409

This chapter gives a gentle yet concise introduction to most of the terminology used later in the book. Fortunately, much of standard graph theoretic terminology is so intuitive that it is easy to remember; the few terms better understood in their proper setting will be introduced later, when their time has come.

Section 1.1 offers a brief but self-contained summary of the most basic definitions in graph theory, those centred round the notion of a graph. Most readers will have met these definitions before, or will have them explained to them as they begin to read this book. For this reason, Section 1.1 does not dwell on these definitions more than clarity requires: its main purpose is to collect the most basic terms in one place, for easy reference later.

From Section 1.2 onwards, all new definitions will be brought to life almost immediately by a number of simple yet fundamental propositions. Often, these will relate the newly defined terms to one another: the question of how the value of one invariant influences that of another underlies much of graph theory, and it will be good to become familiar with this line of thinking early.

By \mathbb{N} we denote the set of natural numbers, including zero. The set $\mathbb{Z}/n\mathbb{Z}$ of integers modulo n is denoted by \mathbb{Z}_n ; its elements are written as $\bar{i} := i + n\mathbb{Z}$. For a real number x we denote by $\lfloor x \rfloor$ the greatest integer $\leq x$, and by $\lceil x \rceil$ the least integer $\geq x$. Logarithms written as ‘log’ are taken at base 2; the natural logarithm will be denoted by ‘ln’. A set $\mathcal{A} = \{A_1, \dots, A_k\}$ of disjoint subsets of a set A is a *partition* of A if the union $\bigcup \mathcal{A}$ of all the sets $A_i \in \mathcal{A}$ is A and $A_i \neq \emptyset$ for every i . Another partition $\{A'_1, \dots, A'_\ell\}$ of A *refines* the partition \mathcal{A} if each A'_i is contained in some A_j . By $[A]^k$ we denote the set of all k -element subsets of A . Sets with k elements will be called *k-sets*; subsets with k elements are *k-subsets*.

 \mathbb{Z}_n $\lfloor x \rfloor, \lceil x \rceil$

log, ln

partition

 $\bigcup \mathcal{A}$ $[A]^k$ *k-set*

1.1 Graphs

graph A *graph* is a pair $G = (V, E)$ of sets such that $E \subseteq [V]^2$; thus, the elements of E are 2-element subsets of V . To avoid notational ambiguities, we shall always assume tacitly that $V \cap E = \emptyset$. The elements of V are the *vertices* (or *nodes*, or *points*) of the graph G , the elements of E are its *edges* (or *lines*). The usual way to picture a graph is by drawing a dot for each vertex and joining two of these dots by a line if the corresponding two vertices form an edge. Just how these dots and lines are drawn is considered irrelevant: all that matters is the information of which pairs of vertices form an edge and which do not.

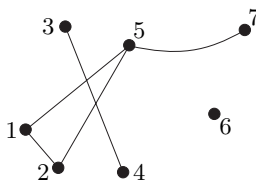


Fig. 1.1.1. The graph on $V = \{1, \dots, 7\}$ with edge set $E = \{\{1, 2\}, \{1, 5\}, \{2, 5\}, \{3, 4\}, \{5, 7\}\}$

on A graph with vertex set V is said to be a graph *on* V . The vertex set of a graph G is referred to as $V(G)$, its edge set as $E(G)$. These conventions are independent of any actual names of these two sets: the vertex set W of a graph $H = (W, F)$ is still referred to as $V(H)$, not as $W(H)$. We shall not always distinguish strictly between a graph and its vertex or edge set. For example, we may speak of a vertex $v \in G$ (rather than $v \in V(G)$), an edge $e \in G$, and so on.

order The number of vertices of a graph G is its *order*, written as $|G|$; its number of edges is denoted by $\|G\|$. Graphs are *finite*, *infinite*, *countable* and so on according to their order. Except in Chapter 8, our graphs will be finite unless otherwise stated.

\emptyset
trivial graph For the *empty graph* (\emptyset, \emptyset) we simply write \emptyset . A graph of order 0 or 1 is called *trivial*. Sometimes, e.g. to start an induction, trivial graphs can be useful; at other times they form silly counterexamples and become a nuisance. To avoid cluttering the text with non-triviality conditions, we shall mostly treat the trivial graphs, and particularly the empty graph \emptyset , with generous disregard.

incident ends A vertex v is *incident* with an edge e if $v \in e$; then e is an edge *at* v . The two vertices incident with an edge are its *endvertices* or *ends*, and an edge *joins* its ends. An edge $\{x, y\}$ is usually written as xy (or yx). If $x \in X$ and $y \in Y$, then xy is an X - Y *edge*. The set of all X - Y edges in a set E is denoted by $E(X, Y)$; instead of $E(\{x\}, Y)$ and $E(X, \{y\})$ we simply write $E(x, Y)$ and $E(X, y)$. The set of all the edges in E at a vertex v is denoted by $E(v)$.

Two vertices x, y of G are *adjacent*, or *neighbours*, if xy is an edge of G . Two edges $e \neq f$ are *adjacent* if they have an end in common. If all the vertices of G are pairwise adjacent, then G is *complete*. A complete graph on n vertices is a K^n ; a K^3 is called a *triangle*.

adjacent
neighbour
complete
 K^n

Pairwise non-adjacent vertices or edges are called *independent*. More formally, a set of vertices or of edges is *independent* (or *stable*) if no two of its elements are adjacent.

independent

Let $G = (V, E)$ and $G' = (V', E')$ be two graphs. We call G and G' *isomorphic*, and write $G \simeq G'$, if there exists a bijection $\varphi: V \rightarrow V'$ with $xy \in E \Leftrightarrow \varphi(x)\varphi(y) \in E'$ for all $x, y \in V$. Such a map φ is called an *isomorphism*; if $G = G'$, it is called an *automorphism*. We do not normally distinguish between isomorphic graphs. Thus, we usually write $G = G'$ rather than $G \simeq G'$, speak of *the* complete graph on 17 vertices, and so on.

\simeq
isomorphism

A class of graphs that is closed under isomorphism is called a *graph property*. For example, ‘containing a triangle’ is a graph property: if G contains three pairwise adjacent vertices then so does every graph isomorphic to G . A map taking graphs as arguments is called a *graph invariant* if it assigns equal values to isomorphic graphs. The number of vertices and the number of edges of a graph are two simple graph invariants; the greatest number of pairwise adjacent vertices is another.

property

invariant

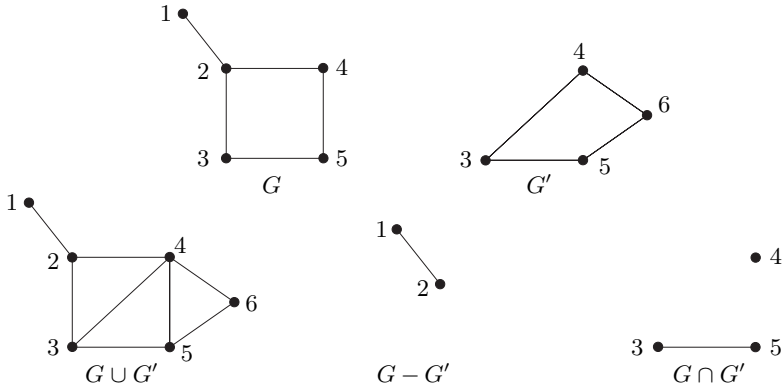


Fig. 1.1.2. Union, difference and intersection; the vertices 2,3,4 induce (or span) a triangle in $G \cup G'$ but not in G

We set $G \cup G' := (V \cup V', E \cup E')$ and $G \cap G' := (V \cap V', E \cap E')$. If $G \cap G' = \emptyset$, then G and G' are *disjoint*. If $V' \subseteq V$ and $E' \subseteq E$, then G' is a *subgraph* of G (and G a *supergraph* of G'), written as $G' \subseteq G$. Less formally, we say that G *contains* G' . If $G' \subseteq G$ and $G' \neq G$, then G' is a *proper subgraph* of G .

$G \cap G'$
subgraph
 $G' \subseteq G$

If $G' \subseteq G$ and G' contains *all* the edges $xy \in E$ with $x, y \in V'$, then G' is an *induced subgraph* of G ; we say that V' *induces* or *spans* G' in G ,

induced subgraph

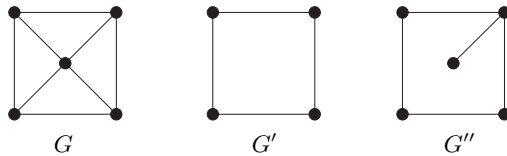


Fig. 1.1.3. A graph G with subgraphs G' and G'' :
 G' is an induced subgraph of G , but G'' is not

$G[U]$ and write $G' =: G[V']$. Thus if $U \subseteq V$ is any set of vertices, then $G[U]$ denotes the graph on U whose edges are precisely the edges of G with both ends in U . If H is a subgraph of G , not necessarily induced, we abbreviate $G[V(H)]$ to $G[H]$. Finally, $G' \subseteq G$ is a *spanning* subgraph of G if V' spans all of G , i.e. if $V' = V$.

– If U is any set of vertices (usually of G), we write $G - U$ for $G[V \setminus U]$. In other words, $G - U$ is obtained from G by *deleting* all the vertices in $U \cap V$ and their incident edges. If $U = \{v\}$ is a singleton, we write $G - v$ rather than $G - \{v\}$. Instead of $G - V(G')$ we simply write $G - G'$. For a subset F of $[V]^2$ we write $G - F := (V, E \setminus F)$ and $G + F := (V, E \cup F)$; as above, $G - \{e\}$ and $G + \{e\}$ are abbreviated to $G - e$ and $G + e$. We call G *edge-maximal* with a given graph property if G itself has the property but no graph $G + xy$ does, for non-adjacent vertices $x, y \in G$.

minimal
 maximal
 More generally, when we call a graph *minimal* or *maximal* with some property but have not specified any particular ordering, we are referring to the subgraph relation. When we speak of minimal or maximal sets of vertices or edges, the reference is simply to set inclusion.

$G * G'$
 complement \overline{G}
 line graph
 $L(G)$
 If G and G' are disjoint, we denote by $G * G'$ the graph obtained from $G \cup G'$ by joining all the vertices of G to all the vertices of G' . For example, $K^2 * K^3 = K^5$. The *complement* \overline{G} of G is the graph on V with edge set $[V]^2 \setminus E$. The *line graph* $L(G)$ of G is the graph on E in which $x, y \in E$ are adjacent as vertices if and only if they are adjacent as edges in G .

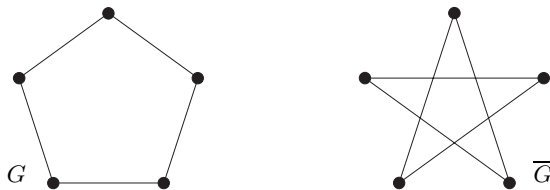


Fig. 1.1.4. A graph isomorphic to its complement

1.2 The degree of a vertex

Let $G = (V, E)$ be a (non-empty) graph. The set of neighbours of a vertex v in G is denoted by $N_G(v)$, or briefly by $N(v)$.¹ More generally for $U \subseteq V$, the neighbours in $V \setminus U$ of vertices in U are called *neighbours of U* ; their set is denoted by $N(U)$. $N(v)$

The *degree* (or *valency*) $d_G(v) = d(v)$ of a vertex v is the number $|E(v)|$ of edges at v ; by our definition of a graph,² this is equal to the number of neighbours of v . A vertex of degree 0 is *isolated*. The number $\delta(G) := \min \{d(v) \mid v \in V\}$ is the *minimum degree* of G , the number $\Delta(G) := \max \{d(v) \mid v \in V\}$ its *maximum degree*. If all the vertices of G have the same degree k , then G is *k-regular*, or simply *regular*. A 3-regular graph is called *cubic*. degree $d(v)$

isolated
 $\delta(G)$
 $\Delta(G)$
regular
cubic

The number

$$d(G) := \frac{1}{|V|} \sum_{v \in V} d(v)$$
 $d(G)$

is the *average degree* of G . Clearly, *average degree*

$$\delta(G) \leq d(G) \leq \Delta(G).$$

The average degree quantifies globally what is measured locally by the vertex degrees: the number of edges of G per vertex. Sometimes it will be convenient to express this ratio directly, as $\varepsilon(G) := |E|/|V|$. $\varepsilon(G)$

The quantities d and ε are, of course, intimately related. Indeed, if we sum up all the vertex degrees in G , we count every edge exactly twice: once from each of its ends. Thus

$$|E| = \frac{1}{2} \sum_{v \in V} d(v) = \frac{1}{2} d(G) \cdot |V|,$$

and therefore

$$\varepsilon(G) = \frac{1}{2} d(G).$$

Proposition 1.2.1. *The number of vertices of odd degree in a graph is always even.* [10.3.3]

Proof. A graph on V has $\frac{1}{2} \sum_{v \in V} d(v)$ edges, so $\sum d(v)$ is an even number. □

¹ Here, as elsewhere, we drop the index referring to the underlying graph if the reference is clear.

² but not for multigraphs; see Section 1.10

If a graph has large minimum degree, i.e. everywhere, locally, many edges per vertex, it also has many edges per vertex globally: $\varepsilon(G) = \frac{1}{2}d(G) \geq \frac{1}{2}\delta(G)$. Conversely, of course, its average degree may be large even when its minimum degree is small. However, the vertices of large degree cannot be scattered completely among vertices of small degree: as the next proposition shows, every graph G has a subgraph whose average degree is no less than the average degree of G , and whose minimum degree is more than half its average degree:

[1.4.3]
[3.5.1]

Proposition 1.2.2. *Every graph G with at least one edge has a subgraph H with $\delta(H) > \varepsilon(H) \geq \varepsilon(G)$.*

Proof. To construct H from G , let us try to delete vertices of small degree one by one, until only vertices of large degree remain. Up to which degree $d(v)$ can we afford to delete a vertex v , without lowering ε ? Clearly, up to $d(v) = \varepsilon$: then the number of vertices decreases by 1 and the number of edges by at most ε , so the overall ratio ε of edges to vertices will not decrease.

Formally, we construct a sequence $G = G_0 \supseteq G_1 \supseteq \dots$ of induced subgraphs of G as follows. If G_i has a vertex v_i of degree $d(v_i) \leq \varepsilon(G_i)$, we let $G_{i+1} := G_i - v_i$; if not, we terminate our sequence and set $H := G_i$. By the choices of v_i we have $\varepsilon(G_{i+1}) \geq \varepsilon(G_i)$ for all i , and hence $\varepsilon(H) \geq \varepsilon(G)$.

What else can we say about the graph H ? Since $\varepsilon(K^1) = 0 < \varepsilon(G)$, none of the graphs in our sequence is trivial, so in particular $H \neq \emptyset$. The fact that H has no vertex suitable for deletion thus implies $\delta(H) > \varepsilon(H)$, as claimed. \square

1.3 Paths and cycles

path

A *path* is a non-empty graph $P = (V, E)$ of the form

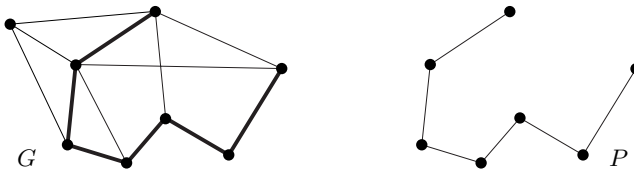
$$V = \{x_0, x_1, \dots, x_k\} \quad E = \{x_0x_1, x_1x_2, \dots, x_{k-1}x_k\},$$

where the x_i are all distinct. The vertices x_0 and x_k are *linked* by P and are called its *ends*; the vertices x_1, \dots, x_{k-1} are the *inner* vertices of P . The number of edges of a path is its *length*, and the path of length k is denoted by P^k . Note that k is allowed to be zero; thus, $P^0 = K^1$.

length
 P^k

We often refer to a path by the natural sequence of its vertices,³ writing, say, $P = x_0x_1 \dots x_k$ and calling P a path *from* x_0 *to* x_k (as well as *between* x_0 and x_k).

³ More precisely, by one of the two natural sequences: $x_0 \dots x_k$ and $x_k \dots x_0$ denote the same path. Still, it often helps to fix one of these two orderings of $V(P)$ notationally: we may then speak of things like the ‘first’ vertex on P with a certain property, etc.

Fig. 1.3.1. A path $P = P^6$ in G

For $0 \leq i \leq j \leq k$ we write

xPy, \hat{P}

$$Px_i := x_0 \dots x_i$$

$$x_iP := x_i \dots x_k$$

$$x_iPx_j := x_i \dots x_j$$

and

$$\hat{P} := x_1 \dots x_{k-1}$$

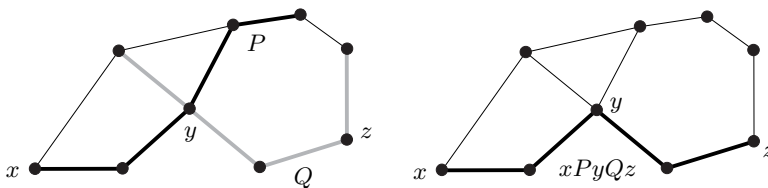
$$P\hat{x}_i := x_0 \dots x_{i-1}$$

$$\hat{x}_iP := x_{i+1} \dots x_k$$

$$\hat{x}_iP\hat{x}_j := x_{i+1} \dots x_{j-1}$$

for the appropriate subpaths of P . We use similar intuitive notation for the concatenation of paths; for example, if the union $Px \cup xQy \cup yR$ of three paths is again a path, we may simply denote it by $PxQyR$.

$PxQyR$

Fig. 1.3.2. Paths P, Q and $xPyQz$

Given sets A, B of vertices, we call $P = x_0 \dots x_k$ an A - B path if $V(P) \cap A = \{x_0\}$ and $V(P) \cap B = \{x_k\}$. As before, we write a - B path rather than $\{a\}$ - B path, etc. Two or more paths are *independent* if none of them contains an inner vertex of another. Two a - b paths, for instance, are independent if and only if a and b are their only common vertices.

A - B path

independent

Given a graph H , we call P an H -path if P is non-trivial and meets H exactly in its ends. In particular, the edge of any H -path of length 1 is never an edge of H .

H -path

If $P = x_0 \dots x_{k-1}$ is a path and $k \geq 3$, then the graph $C := P + x_{k-1}x_0$ is called a *cycle*. As with paths, we often denote a cycle by its (cyclic) sequence of vertices; the above cycle C might be written

cycle

length
 C^k
 girth $g(G)$
 circum-
 ference
 chord
 induced
 cycle

as $x_0 \dots x_{k-1}x_0$. The *length* of a cycle is its number of edges (or vertices); the cycle of length k is called a *k-cycle* and denoted by C^k .

The minimum length of a cycle (contained) in a graph G is the *girth* $g(G)$ of G ; the maximum length of a cycle in G is its *circumference*. (If G does not contain a cycle, we set the former to ∞ , the latter to zero.) An edge which joins two vertices of a cycle but is not itself an edge of the cycle is a *chord* of that cycle. Thus, an *induced cycle* in G , a cycle in G forming an induced subgraph, is one that has no chords (Fig. 1.3.3).

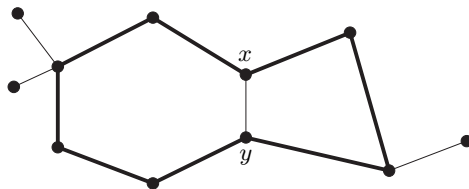


Fig. 1.3.3. A cycle C^8 with chord xy , and induced cycles C^6, C^4

If a graph has large minimum degree, it contains long paths and cycles (see also Exercise 7):

[1.4.3]
 [3.5.1] **Proposition 1.3.1.** Every graph G contains a path of length $\delta(G)$ and a cycle of length at least $\delta(G) + 1$ (provided that $\delta(G) \geq 2$).

Proof. Let $x_0 \dots x_k$ be a longest path in G . Then all the neighbours of x_k lie on this path (Fig. 1.3.4). Hence $k \geq d(x_k) \geq \delta(G)$. If $i < k$ is minimal with $x_i x_k \in E(G)$, then $x_i \dots x_k x_i$ is a cycle of length at least $\delta(G) + 1$. \square

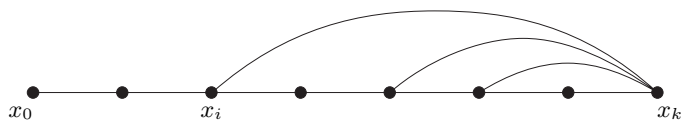


Fig. 1.3.4. A longest path $x_0 \dots x_k$, and the neighbours of x_k

Minimum degree and girth, on the other hand, are not related (unless we fix the number of vertices): as we shall see in Chapter 11, there are graphs combining arbitrarily large minimum degree with arbitrarily large girth.

distance
 $d(x, y)$

The *distance* $d_G(x, y)$ in G of two vertices x, y is the length of a shortest x - y path in G ; if no such path exists, we set $d(x, y) := \infty$. The greatest distance between any two vertices in G is the *diameter* of G , denoted by $\text{diam } G$. Diameter and girth are, of course, related:

diameter
 $\text{diam } G$

Proposition 1.3.2. Every graph G containing a cycle satisfies $g(G) \leq 2 \text{diam } G + 1$.

Proof. Let C be a shortest cycle in G . If $g(G) \geq 2 \operatorname{diam} G + 2$, then C has two vertices whose distance in C is at least $\operatorname{diam} G + 1$. In G , these vertices have a lesser distance; any shortest path P between them is therefore not a subgraph of C . Thus, P contains a C -path xPy . Together with the shorter of the two x - y paths in C , this path xPy forms a shorter cycle than C , a contradiction. \square

A vertex is *central* in G if its greatest distance from any other vertex is as small as possible. This distance is the *radius* of G , denoted by $\operatorname{rad} G$. Thus, formally, $\operatorname{rad} G = \min_{x \in V(G)} \max_{y \in V(G)} d_G(x, y)$. As one easily checks (exercise), we have

central

radius
rad G

$$\operatorname{rad} G \leq \operatorname{diam} G \leq 2 \operatorname{rad} G.$$

Diameter and radius are not related to minimum, average or maximum degree if we say nothing about the order of the graph. However, graphs of large diameter and minimum degree are clearly large (much larger than forced by each of the two parameters alone; see Exercise 8), and graphs of small diameter and maximum degree must be small:

Proposition 1.3.3. *A graph G of radius at most k and maximum degree at most $d \geq 3$ has fewer than $\frac{d}{d-2}(d-1)^k$ vertices.*

[9.4.1]
[9.4.2]

Proof. Let z be a central vertex in G , and let D_i denote the set of vertices of G at distance i from z . Then $V(G) = \bigcup_{i=0}^k D_i$. Clearly $|D_0| = 1$ and $|D_1| \leq d$. For $i \geq 1$ we have $|D_{i+1}| \leq (d-1)|D_i|$, because every vertex in D_{i+1} is a neighbour of a vertex in D_i , and each vertex in D_i has at most $d-1$ neighbours in D_{i+1} (since it has another neighbour in D_{i-1}). Thus $|D_{i+1}| \leq d(d-1)^i$ for all $i < k$ by induction, giving

$$|G| \leq 1 + d \sum_{i=0}^{k-1} (d-1)^i = 1 + \frac{d}{d-2} ((d-1)^k - 1) < \frac{d}{d-2} (d-1)^k.$$

 \square

Similarly, we can bound the order of G from below by assuming that both its minimum degree and girth are large. For $d \in \mathbb{R}$ and $g \in \mathbb{N}$ let

$$n_0(d, g) := \begin{cases} 1 + d \sum_{i=0}^{r-1} (d-1)^i & \text{if } g =: 2r+1 \text{ is odd;} \\ 2 \sum_{i=0}^{r-1} (d-1)^i & \text{if } g =: 2r \text{ is even.} \end{cases}$$

It is not difficult to prove that a graph of minimum degree δ and girth g has at least $n_0(\delta, g)$ vertices (Exercise 6). Interestingly, one can obtain the same bound for its average degree:

Theorem 1.3.4. (Alon, Hoory & Linial 2002)

Let G be a graph. If $d(G) \geq d \geq 2$ and $g(G) \geq g \in \mathbb{N}$ then $|G| \geq n_0(d, g)$.

One aspect of Theorem 1.3.4 is that it guarantees the existence of a short cycle compared with $|G|$. Using just the easy minimum degree version of Exercise 6, we get the following rather general bound:

[2.3.1] **Corollary 1.3.5.** If $\delta(G) \geq 3$ then $g(G) < 2 \log |G|$.

Proof. If $g := g(G)$ is even then

$$n_0(3, g) = 2 \frac{2^{g/2} - 1}{2 - 1} = 2^{g/2} + (2^{g/2} - 2) > 2^{g/2},$$

while if g is odd then

$$n_0(3, g) = 1 + 3 \frac{2^{(g-1)/2} - 1}{2 - 1} = \frac{3}{\sqrt{2}} 2^{g/2} - 2 > 2^{g/2}.$$

As $|G| \geq n_0(3, g)$, the result follows. \square

walk

A *walk* (of length k) in a graph G is a non-empty alternating sequence $v_0 e_0 v_1 e_1 \dots e_{k-1} v_k$ of vertices and edges in G such that $e_i = \{v_i, v_{i+1}\}$ for all $i < k$. If $v_0 = v_k$, the walk is *closed*. If the vertices in a walk are all distinct, it defines an obvious path in G . In general, every walk between two vertices contains⁴ a path between these vertices (proof?).

1.4 Connectivity

connected

A non-empty graph G is called *connected* if any two of its vertices are linked by a path in G . If $U \subseteq V(G)$ and $G[U]$ is connected, we also call U itself connected (in G). Instead of ‘not connected’ we usually say ‘disconnected’.

[1.5.2] **Proposition 1.4.1.** The vertices of a connected graph G can always be enumerated, say as v_1, \dots, v_n , so that $G_i := G[v_1, \dots, v_i]$ is connected for every i .

Proof. Pick any vertex as v_1 , and assume inductively that v_1, \dots, v_i have been chosen for some $i < |G|$. Now pick a vertex $v \in G - G_i$. As G is connected, it contains a $v-v_1$ path P . Choose as v_{i+1} the last vertex of P in $G - G_i$; then v_{i+1} has a neighbour in G_i . The connectedness of every G_i follows by induction on i . \square

⁴ We shall often use terms defined for graphs also for walks, as long as their meaning is obvious.

Let $G = (V, E)$ be a graph. A maximal connected subgraph of G is called a *component* of G . Note that a component, being connected, is always non-empty; the empty graph, therefore, has no components. component

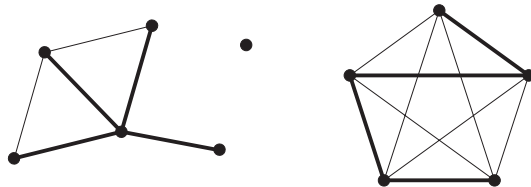


Fig. 1.4.1. A graph with three components, and a minimal spanning connected subgraph in each component

If $A, B \subseteq V$ and $X \subseteq V \cup E$ are such that every A – B path in G contains a vertex or an edge from X , we say that X *separates* the sets A and B in G . Note that this implies $A \cap B \subseteq X$. More generally we say that X *separates* G if $G - X$ is disconnected, that is, if X separates in G some two vertices that are not in X . A separating set of vertices is a *separator*. Separating sets of edges have no generic name, but some such sets do; see Section 1.9 for the definition of *cuts* and *bonds*. A vertex which separates two other vertices of the same component is a *cutvertex*, and an edge separating its ends is a *bridge*. Thus, the bridges in a graph are precisely those edges that do not lie on any cycle. separate

separator
cutvertex

bridge

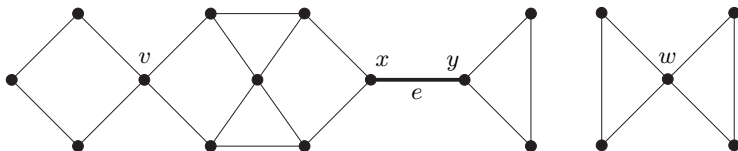


Fig. 1.4.2. A graph with cutvertices v, x, y, w and bridge $e = xy$

The unordered pair $\{A, B\}$ is a *separation* of G if $A \cup B = V$ and G has no edge between $A \setminus B$ and $B \setminus A$. Clearly, the latter is equivalent to saying that $A \cap B$ separates A from B . If both $A \setminus B$ and $B \setminus A$ are non-empty, the separation is *proper*. The number $|A \cap B|$ is the *order* of the separation $\{A, B\}$. separation

G is called *k -connected* (for $k \in \mathbb{N}$) if $|G| > k$ and $G - X$ is connected for every set $X \subseteq V$ with $|X| < k$. In other words, no two vertices of G are separated by fewer than k other vertices. Every (non-empty) graph is 0-connected, and the 1-connected graphs are precisely the non-trivial connected graphs. The greatest integer k such that G is k -connected is the *connectivity* $\kappa(G)$ of G . Thus, $\kappa(G) = 0$ if and only if G is disconnected or a K^1 , and $\kappa(K^n) = n - 1$ for all $n \geq 1$. k-connected

connectivity
 $\kappa(G)$

ℓ -edge-
connected
edge-
connectivity
 $\lambda(G)$

If $|G| > 1$ and $G - F$ is connected for every set $F \subseteq E$ of fewer than ℓ edges, then G is called ℓ -edge-connected. The greatest integer ℓ such that G is ℓ -edge-connected is the *edge-connectivity* $\lambda(G)$ of G . In particular, we have $\lambda(G) = 0$ if G is disconnected.

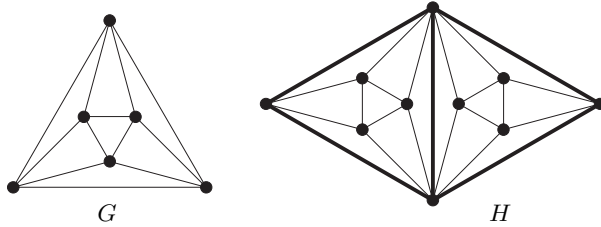


Fig. 1.4.3. The octahedron G (left) with $\kappa(G) = \lambda(G) = 4$, and a graph H with $\kappa(H) = 2$ but $\lambda(H) = 4$

Proposition 1.4.2. *If G is non-trivial then $\kappa(G) \leq \lambda(G) \leq \delta(G)$.*

Proof. The second inequality follows from the fact that all the edges incident with a fixed vertex separate G . To prove the first, let F be any minimal subset of E such that $G - F$ is disconnected. We show that $\kappa(G) \leq |F|$.

Suppose first that G has a vertex v that is not incident with an edge in F . Let C be the component of $G - F$ containing v . Then the vertices of C that are incident with an edge in F separate v from $G - C$. Since no edge in F has both ends in C (by the minimality of F), there are at most $|F|$ such vertices, giving $\kappa(G) \leq |F|$ as desired.

Suppose now that every vertex is incident with an edge in F . Let v be any vertex, and let C be the component of $G - F$ containing v . Then the neighbours w of v with $vw \notin F$ lie in C and are incident with distinct edges in F , giving $d_G(v) \leq |F|$. As $N_G(v)$ separates v from all the other vertices in G , this yields $\kappa(G) \leq |F|$ —unless there are no other vertices, i.e. unless $\{v\} \cup N(v) = V$. But v was an arbitrary vertex. So we may assume that G is complete, giving $\kappa(G) = \lambda(G) = |G| - 1$. \square

By Proposition 1.4.2, high connectivity requires a large minimum degree. Conversely, large minimum degree does not ensure high connectivity, not even high edge-connectivity (examples?). It does, however, imply the existence of a highly connected subgraph:

[7.2.1]
[11.2.3]

Theorem 1.4.3. (Mader 1972)

Let $0 \neq k \in \mathbb{N}$. Every graph G with $d(G) \geq 4k$ has a $(k+1)$ -connected subgraph H such that $\varepsilon(H) > \varepsilon(G) - k$.

Proof. Put $\gamma := \varepsilon(G) (\geq 2k)$, and consider the subgraphs $G' \subseteq G$ such that

$$|G'| \geq 2k \quad \text{and} \quad \|G'\| > \gamma (|G'| - k). \quad (*)$$

Such graphs G' exist since G is one; let H be one of smallest order. H

No graph G' as in $(*)$ can have order exactly $2k$, since this would imply that $\|G'\| > \gamma k \geq 2k^2 > \binom{|G'|}{2}$. The minimality of H therefore implies that $\delta(H) > \gamma$: otherwise we could delete a vertex of degree at most γ and obtain a graph $G' \subsetneq H$ still satisfying $(*)$. In particular, we have $|H| \geq \gamma$. Dividing the inequality of $\|H\| > \gamma |H| - \gamma k$ from $(*)$ by $|H|$ therefore yields $\varepsilon(H) > \gamma - k$, as desired.

It remains to show that H is $(k+1)$ -connected. If not, then H has a proper separation $\{U_1, U_2\}$ of order at most k ; put $H[U_i] =: H_i$. Since any vertex $v \in U_1 \setminus U_2$ has all its $d(v) \geq \delta(H) > \gamma$ neighbours from H in H_1 , we have $|H_1| \geq \gamma \geq 2k$. Similarly, $|H_2| \geq 2k$. As by the minimality of H neither H_1 nor H_2 satisfies $(*)$, we further have H_1, H_2

$$\|H_i\| \leq \gamma (|H_i| - k)$$

for $i = 1, 2$. But then

$$\begin{aligned} \|H\| &\leq \|H_1\| + \|H_2\| \\ &\leq \gamma (|H_1| + |H_2| - 2k) \\ &\leq \gamma (|H| - k) \quad (\text{as } |H_1 \cap H_2| \leq k), \end{aligned}$$

which contradicts $(*)$ for H . \square

1.5 Trees and forests

An *acyclic* graph, one not containing any cycles, is called a *forest*. A connected forest is called a *tree*. (Thus, a forest is a graph whose components are trees.) The vertices of degree 1 in a tree are its *leaves*.⁵ Every non-trivial tree has a leaf—consider, for example, the ends of a longest path. This little fact often comes in handy, especially in induction proofs about trees: if we remove a leaf from a tree, what remains is still a tree.

forest
tree
leaf

⁵ ... except that the *root* of a tree (see below) is never called a leaf, even if it has degree 1.

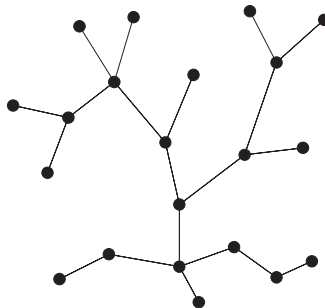


Fig. 1.5.1. A tree

[1.6.1]
[1.9.6]
[4.2.9]

Theorem 1.5.1. *The following assertions are equivalent for a graph T :*

- (i) T is a tree;
- (ii) Any two vertices of T are linked by a unique path in T ;
- (iii) T is minimally connected, i.e. T is connected but $T - e$ is disconnected for every edge $e \in T$;
- (iv) T is maximally acyclic, i.e. T contains no cycle but $T + xy$ does, for any two non-adjacent vertices $x, y \in T$. \square

xTy

The proof of Theorem 1.5.1 is straightforward, and a good exercise for anyone not yet familiar with all the notions it relates. Extending our notation for paths from Section 1.3, we write xTy for the unique path in a tree T between two vertices x, y (see (ii) above).

A frequently used application of Theorem 1.5.1 is that every connected graph contains a spanning tree: by the equivalence of (i) and (iii), any minimal connected spanning subgraph will be a tree. Figure 1.4.1 shows a spanning tree in each of the three components of the graph depicted.

Corollary 1.5.2. *The vertices of a tree can always be enumerated, say as v_1, \dots, v_n , so that every v_i with $i \geq 2$ has a unique neighbour in $\{v_1, \dots, v_{i-1}\}$.*

(1.4.1) *Proof.* Use the enumeration from Proposition 1.4.1. \square

[1.9.6]
[2.4.1]
[2.4.4]
[4.2.9]

Corollary 1.5.3. *A connected graph with n vertices is a tree if and only if it has $n - 1$ edges.*

Proof. Induction on i shows that the subgraph spanned by the first i vertices in Corollary 1.5.2 has $i - 1$ edges; for $i = n$ this proves the forward implication. Conversely, let G be any connected graph with n vertices and $n - 1$ edges. Let G' be a spanning tree in G . Since G' has $n - 1$ edges by the first implication, it follows that $G = G'$. \square

Corollary 1.5.4. *If T is a tree and G is any graph with $\delta(G) \geq |T| - 1$, then $T \subseteq G$, i.e. G has a subgraph isomorphic to T .*

[9.2.1]
[9.2.3]

Proof. Find a copy of T in G inductively along its vertex enumeration from Corollary 1.5.2. \square

Sometimes it is convenient to consider one vertex of a tree as special; such a vertex is then called the *root* of this tree. A tree T with a fixed root r is a *rooted tree*. Writing $x \leq y$ for $x \in rTy$ then defines a partial ordering on $V(T)$, the *tree-order* associated with T and r . We shall think of this ordering as expressing ‘height’: if $x < y$ we say that x lies *below* y in T , we call

root

tree-order

up/above
down/below

$$[y] := \{x \mid x \leq y\} \quad \text{and} \quad [x] := \{y \mid y \geq x\}$$

$[t], [t]$

the *down-closure* of y and the *up-closure* of x , and so on. Note that the root r is the least element in this partial order, the leaves of T are its maximal elements, the ends of any edge of T are comparable, and the down-closure of every vertex is a *chain*, a set of pairwise comparable elements. (Proofs?) The vertices at distance k from r have *height* k and form the k th *level* of T .

down-closure
up-closure

chain

height

level

A rooted tree T contained in a graph G is called *normal* in G if the ends of every T -path in G are comparable in the tree-order of T . If T spans G , this amounts to requiring that two vertices of T must be comparable whenever they are adjacent in G ; see Figure 1.5.2.

normal tree

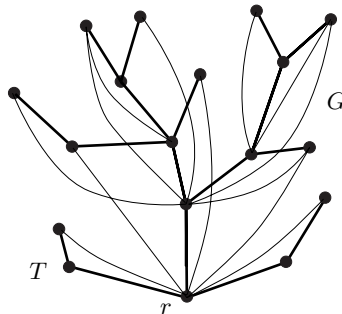


Fig. 1.5.2. A normal spanning tree with root r

A normal tree T in G can be a powerful tool for examining the structure of G , because G reflects the separation properties of T :

Lemma 1.5.5. *Let T be a normal tree in G .*

[8.2.3]
[8.5.7]
[8.5.8]

- (i) Any two vertices $x, y \in T$ are separated in G by the set $[x] \cap [y]$.
- (ii) If $S \subseteq V(T) = V(G)$ and S is down-closed, then the components of $G - S$ are spanned by the sets $[x]$ with x minimal in $T - S$.

Proof. (i) Let P be any x - y path in G . Since T is normal, the vertices of P in T form a sequence $x = t_1, \dots, t_n = y$ for which t_i and t_{i+1} are always comparable in the tree order of T . Consider a minimal such sequence of vertices in $P \cap T$. In this sequence we cannot have $t_{i-1} < t_i > t_{i+1}$ for any i , since t_{i-1} and t_{i+1} would then be comparable and deleting t_i would yield a smaller such sequence. So

$$x = t_1 > \dots > t_k < \dots < t_n = y$$

for some $k \in \{1, \dots, n\}$. As $t_k \in [x] \cap [y] \cap V(P)$, the result follows.

(ii) Since S is down-closed, the upper neighbours in T of any vertex of $G - S$ are again in $G - S$ (and clearly in the same component), so the components C of $G - S$ are up-closed. As S is down-closed, minimal vertices of C are also minimal in $G - S$. By (i), this means that C has only one minimal vertex x and equals its up-closure $[x]$. \square

Normal spanning trees are also called *depth-first search trees*, because of the way they arise in computer searches on graphs (Exercise 19). This fact is often used to prove their existence. The following inductive proof, however, is simpler and illuminates nicely how normal trees capture the structure of their host graphs.

[6.5.3]
[8.2.4]

Proposition 1.5.6. *Every connected graph contains a normal spanning tree, with any specified vertex as its root.*

Proof. Let G be a connected graph and $r \in G$ any specified vertex. Let T be a maximal normal tree with root r in G ; we show that $V(T) = V(G)$.

Suppose not, and let C be a component of $G - T$. As T is normal, $N(C)$ is a chain in T . Let x be its greatest element, and let $y \in C$ be adjacent to x . Let T' be the tree obtained from T by joining y to x ; the tree-order of T' then extends that of T . We shall derive a contradiction by showing that T' is also normal in G .

Let P be a T' -path in G . If the ends of P both lie in T , then they are comparable in the tree-order of T (and hence in that of T'), because then P is also a T -path and T is normal in G by assumption. If not, then y is one end of P , so P lies in C except for its other end z , which lies in $N(C)$. Then $z \leq x$, by the choice of x . For our proof that y and z are comparable it thus suffices to show that $x < y$, i.e. that $x \in rT'y$. This, however, is clear since y is a leaf of T' with neighbour x . \square

1.6 Bipartite graphs

Let $r \geq 2$ be an integer. A graph $G = (V, E)$ is called *r-partite* if V admits a partition into r classes such that every edge has its ends in different classes: vertices in the same partition class must not be adjacent. Instead of ‘2-partite’ one usually says *bipartite*.

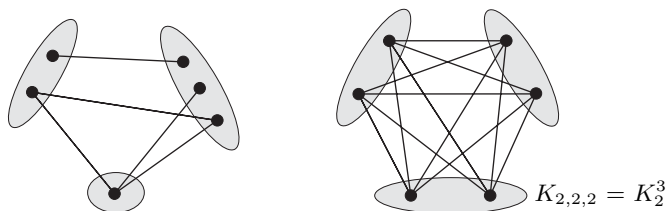
*r-partite**bipartite*

Fig. 1.6.1. Two 3-partite graphs

An r -partite graph in which every two vertices from different partition classes are adjacent is called *complete*; the complete r -partite graphs for all r together are the *complete multipartite* graphs. The complete r -partite graph $\overline{K^{n_1}} * \dots * \overline{K^{n_r}}$ is denoted by K_{n_1, \dots, n_r} ; if $n_1 = \dots = n_r =: s$, we abbreviate this to K_s^r . Thus, K_s^r is the complete r -partite graph in which every partition class contains exactly s vertices.⁶ (Figure 1.6.1 shows the example of the octahedron K_2^3 ; compare its drawing with that in Figure 1.4.3.) Graphs of the form $K_{1,n}$ are called *stars*; the vertex in the singleton partition class of this $K_{1,n}$ is the star’s *centre*.

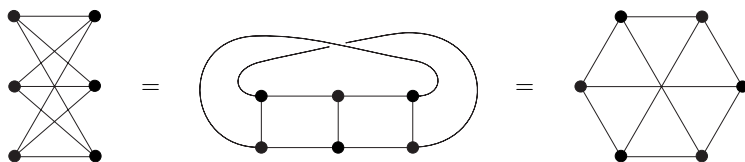
*complete
r-partite* K_{n_1, \dots, n_r}
 K_s^r *star
centre*

Fig. 1.6.2. Three drawings of the bipartite graph $K_{3,3} = K_3^2$

Clearly, a bipartite graph cannot contain an *odd cycle*, a cycle of odd length. In fact, the bipartite graphs are characterized by this property:

odd cycle

Proposition 1.6.1. *A graph is bipartite if and only if it contains no odd cycle.*

[5.3.1]
[6.4.2]

⁶ Note that we obtain a K_s^r if we replace each vertex of a K^r by an independent s -set; our notation of K_s^r is intended to hint at this connection.

(1.5.1) *Proof.* Let $G = (V, E)$ be a graph without odd cycles; we show that G is bipartite. Clearly a graph is bipartite if all its components are bipartite or trivial, so we may assume that G is connected. Let T be a spanning tree in G , pick a root $r \in T$, and denote the associated tree-order on V by \leq_T . For each $v \in V$, the unique path rTv has odd or even length. This defines a bipartition of V ; we show that G is bipartite with this partition.

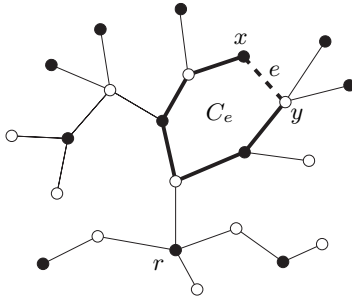


Fig. 1.6.3. The cycle C_e in $T + e$

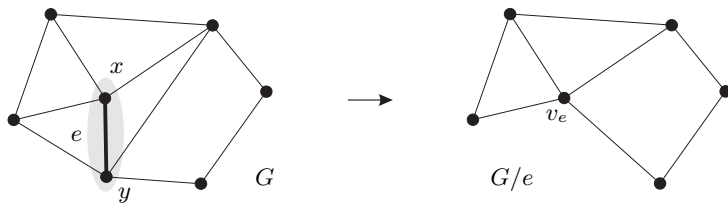
Let $e = xy$ be an edge of G . If $e \in T$, with $x <_T y$ say, then $rTy = rTxy$ and so x and y lie in different partition classes. If $e \notin T$ then $C_e := xTy + e$ is a cycle (Fig. 1.6.3), and by the case treated already the vertices along xTy alternate between the two classes. Since C_e is even by assumption, x and y again lie in different classes. \square

1.7 Contraction and minors

In Section 1.1 we saw two fundamental containment relations between graphs: the ‘subgraph’ relation, and the ‘induced subgraph’ relation. In this section we meet two more: the ‘minor’ relation, and the ‘topological minor’ relation.

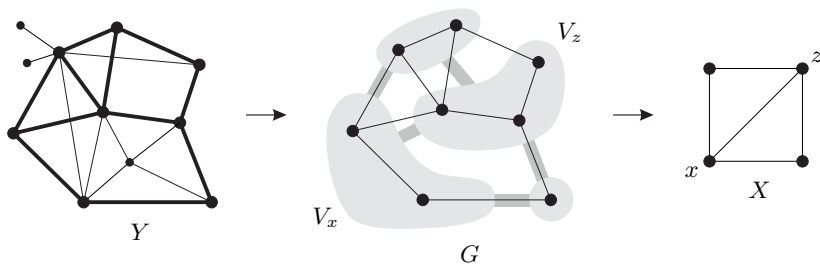
Contraction Let $e = xy$ be an edge of a graph $G = (V, E)$. By G/e we denote the graph obtained from G by *contracting* the edge e into a new vertex v_e , which becomes adjacent to all the former neighbours of x and of y . Formally, G/e is a graph (V', E') with vertex set $V' := (V \setminus \{x, y\}) \cup \{v_e\}$ (where v_e is the ‘new’ vertex, i.e. $v_e \notin V \cup E$) and edge set

$$E' := \left\{ vw \in E \mid \{v, w\} \cap \{x, y\} = \emptyset \right\} \\ \cup \left\{ v_e w \mid xw \in E \setminus \{e\} \text{ or } yw \in E \setminus \{e\} \right\}.$$

Fig. 1.7.1. Contracting the edge $e = xy$

More generally, if X is another graph and $\{V_x \mid x \in V(X)\}$ is a partition of V into connected subsets such that, for any two vertices $x, y \in X$, there is a V_x - V_y edge in G if and only if $xy \in E(X)$, we call G an MX and write⁷ $G = MX$ (Fig. 1.7.2). The sets V_x are the *branch sets* of this MX . Intuitively, we obtain X from G by contracting every branch set to a single vertex and deleting any ‘parallel edges’ or ‘loops’ that may arise. In infinite graphs, branch sets are allowed to be infinite. For example, the graph shown in Figure 8.1.1 is an MX with X an infinite star.

MX
branch sets

Fig. 1.7.2. $Y \supseteq G = MX$, so X is a minor of Y

If $V_x = U \subseteq V$ is one of the branch sets above and every other branch set consists just of a single vertex, we also write G/U for the graph X and v_U for the vertex $x \in X$ to which U contracts, and think of the rest of X as an induced subgraph of G . The contraction of a single edge uu' defined earlier can then be viewed as the special case of $U = \{u, u'\}$.

G/U
 v_U

Proposition 1.7.1. G is an MX if and only if X can be obtained from G by a series of edge contractions, i.e. if and only if there are graphs G_0, \dots, G_n and edges $e_i \in G_i$ such that $G_0 = G$, $G_n \simeq X$, and $G_{i+1} = G_i/e_i$ for all $i < n$.

Proof. Induction on $|G| - |X|$. □

⁷ Thus formally, the expression MX —where M stands for ‘minor’; see below—refers to a whole class of graphs, and $G = MX$ means (with slight abuse of notation) that G belongs to this class.

minor; \preceq

If $G = MX$ is a subgraph of another graph Y , we call X a *minor* of Y and write $X \preceq Y$. Note that every subgraph of a graph is also its minor; in particular, every graph is its own minor. By Proposition 1.7.1, any minor of a graph can be obtained from it by first deleting some vertices and edges, and then contracting some further edges. Conversely, any graph obtained from another by repeated deletions and contractions (in any order) is its minor: this is clear for one deletion or contraction, and follows for several from the transitivity of the minor relation (Proposition 1.7.3).

subdivision
 TX

topological
minor

If we replace the edges of X with independent paths between their ends (so that none of these paths has an inner vertex on another path or in X), we call the graph G obtained a *subdivision* of X and write $G = TX$.⁸ If $G = TX$ is the subgraph of another graph Y , then X is a *topological minor* of Y (Fig. 1.7.3).

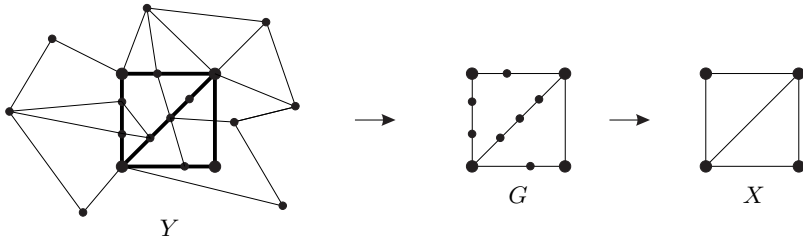


Fig. 1.7.3. $Y \supseteq G = TX$, so X is a topological minor of Y

branch
vertices

If $G = TX$, we view $V(X)$ as a subset of $V(G)$ and call these vertices the *branch vertices* of G ; the other vertices of G are its *subdividing vertices*. Thus, all subdividing vertices have degree 2, while the branch vertices retain their degree from X .

[4.4.2]
[7.3.1]
[12.5.3]

Proposition 1.7.2.

- (i) Every TX is also an MX (Fig. 1.7.4); thus, every topological minor of a graph is also its (ordinary) minor.
- (ii) If $\Delta(X) \leq 3$, then every MX contains a TX ; thus, every minor with maximum degree at most 3 of a graph is also its topological minor. \square

[12.4.1]

Proposition 1.7.3. The minor relation \preceq and the topological-minor relation are partial orderings on the class of finite graphs, i.e. they are reflexive, antisymmetric and transitive. \square

⁸ So again TX denotes an entire class of graphs: all those which, viewed as a topological space in the obvious way, are homeomorphic to X . The T in TX stands for ‘topological’.

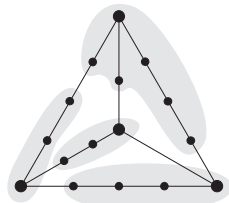


Fig. 1.7.4. A subdivision of K^4 viewed as an MK^4

Now that we have met all the standard relations between graphs, we can also define what it means to embed one graph in another. Basically, an *embedding* of G in H is an injective map $\varphi: V(G) \rightarrow V(H)$ that preserves the kind of structure we are interested in. Thus, φ embeds G in H ‘as a subgraph’ if it preserves the adjacency of vertices, and ‘as an induced subgraph’ if it preserves both adjacency and non-adjacency. If φ is defined on $E(G)$ as well as on $V(G)$ and maps the edges xy of G to independent paths in H between $\varphi(x)$ and $\varphi(y)$, it embeds G in H ‘as a topological minor’. Similarly, an embedding φ of G in H ‘as a minor’ would be a map from $V(G)$ to disjoint connected vertex sets in H (rather than to single vertices) such that H has an edge between the sets $\varphi(x)$ and $\varphi(y)$ whenever xy is an edge of G . Further variants are possible; depending on the context, one may wish to define embeddings ‘as a spanning subgraph’, ‘as an induced minor’, and so on in the obvious way.

embedding

1.8 Euler tours

Any mathematician who happens to find himself in the East Prussian city of Königsberg (and in the 18th century) will lose no time to follow the great Leonhard Euler’s example and inquire about a round trip through the old city that traverses each of the bridges shown in Figure 1.8.1 exactly once.

Thus inspired,⁹ let us call a closed walk in a graph an *Euler tour* if it traverses every edge of the graph exactly once. A graph is *Eulerian* if it admits an Euler tour.

Eulerian

Theorem 1.8.1. (Euler 1736)

A connected graph is Eulerian if and only if every vertex has even degree.

Proof. The degree condition is clearly necessary: a vertex appearing k times in an Euler tour (or $k + 1$ times, if it is the starting and finishing vertex and as such counted twice) must have degree $2k$.

[2.1.5]
[10.3.3]

⁹ Anyone to whom such inspiration seems far-fetched, even after contemplating Figure 1.8.2, may seek consolation in the *multigraph* of Figure 1.10.1.

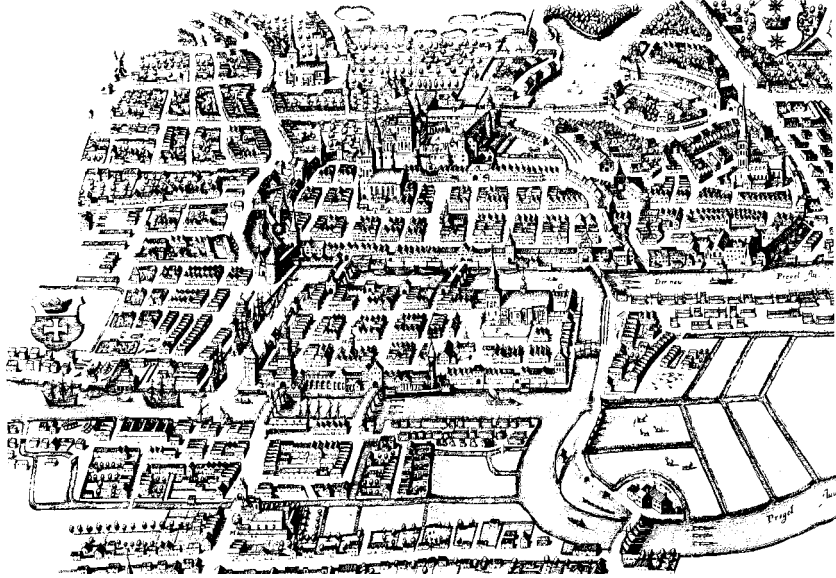


Fig. 1.8.1. The bridges of Königsberg (anno 1736)

Conversely, let G be a connected graph with all degrees even, and let

$$W = v_0 e_0 \dots e_{\ell-1} v_\ell$$

be a longest walk in G using no edge more than once. Since W cannot be extended, it already contains all the edges at v_ℓ . By assumption, the number of such edges is even. Hence $v_\ell = v_0$, so W is a closed walk.

Suppose W is not an Euler tour. Then G has an edge e outside W but incident with a vertex of W , say $e = uv_i$. (Here we use the connectedness of G , as in the proof of Proposition 1.4.1.) Then the walk

$$uev_i e_i \dots e_{\ell-1} v_\ell e_0 \dots e_{i-1} v_i$$

is longer than W , a contradiction. \square

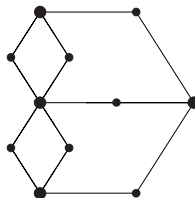


Fig. 1.8.2. A graph formalizing the bridge problem

1.9 Some linear algebra

Let $G = (V, E)$ be a graph with n vertices and m edges, say $V = \{v_1, \dots, v_n\}$ and $E = \{e_1, \dots, e_m\}$. The *vertex space* $\mathcal{V}(G)$ of G is the vector space over the 2-element field $\mathbb{F}_2 = \{0, 1\}$ of all functions $V \rightarrow \mathbb{F}_2$. Every element of $\mathcal{V}(G)$ corresponds naturally to a subset of V , the set of those vertices to which it assigns a 1, and every subset of V is uniquely represented in $\mathcal{V}(G)$ by its indicator function. We may thus think of $\mathcal{V}(G)$ as the power set of V made into a vector space: the sum $U + U'$ of two vertex sets $U, U' \subseteq V$ is their symmetric difference (why?), and $U = -U$ for all $U \subseteq V$. The zero in $\mathcal{V}(G)$, viewed in this way, is the empty (vertex) set \emptyset . Since $\{\{v_1\}, \dots, \{v_n\}\}$ is a basis of $\mathcal{V}(G)$, its *standard basis*, we have $\dim \mathcal{V}(G) = n$.

$G = (V, E)$
vertex
space $\mathcal{V}(G)$

In the same way as above, the functions $E \rightarrow \mathbb{F}_2$ form the *edge space* $\mathcal{E}(G)$ of G : its elements are the subsets of E , vector addition amounts to symmetric difference, $\emptyset \subseteq E$ is the zero, and $F = -F$ for all $F \subseteq E$. As before, $\{\{e_1\}, \dots, \{e_m\}\}$ is the *standard basis* of $\mathcal{E}(G)$, and $\dim \mathcal{E}(G) = m$.

edge space
 $\mathcal{E}(G)$
standard
basis

Since the edges of a graph carry its essential structure, we shall mostly be concerned with the edge space. Given two edge sets $F, F' \in \mathcal{E}(G)$ and their coefficients $\lambda_1, \dots, \lambda_m$ and $\lambda'_1, \dots, \lambda'_m$ with respect to the standard basis, we write

$$\langle F, F' \rangle := \lambda_1 \lambda'_1 + \dots + \lambda_m \lambda'_m \in \mathbb{F}_2. \quad \langle F, F' \rangle$$

Note that $\langle F, F' \rangle = 0$ may hold even when $F = F' \neq \emptyset$: indeed, $\langle F, F' \rangle = 0$ if and only if F and F' have an even number of edges in common. Given a subspace \mathcal{F} of $\mathcal{E}(G)$, we write

$$\mathcal{F}^\perp := \{D \in \mathcal{E}(G) \mid \langle F, D \rangle = 0 \text{ for all } F \in \mathcal{F}\}. \quad \mathcal{F}^\perp$$

This is again a subspace of $\mathcal{E}(G)$ (the space of all vectors solving a certain set of linear equations—which?), and we have

$$\dim \mathcal{F} + \dim \mathcal{F}^\perp = m. \quad (\dagger)$$

The *cycle space* $\mathcal{C} = \mathcal{C}(G)$ is the subspace of $\mathcal{E}(G)$ spanned by all the cycles in G —more precisely, by their edge sets.¹⁰ The dimension of $\mathcal{C}(G)$ is sometimes called the *cyclomatic number* of G .

cycle space
 $\mathcal{C}(G)$

Proposition 1.9.1. *The induced cycles in G generate its entire cycle space.*

[3.2.3]

¹⁰ For simplicity, we shall not always distinguish between the edge sets $F \in \mathcal{E}(G)$ and the subgraphs (V, F) they induce in G . When we wish to be more precise, such as in Chapter 8.5, we shall use the word ‘*circuit*’ for the edge set of a cycle.

Proof. By definition of $\mathcal{C}(G)$ it suffices to show that the induced cycles in G generate every cycle $C \subseteq G$ with a chord e . This follows at once by induction on $|C|$: the two cycles in $C + e$ that have e but no other edge in common are shorter than C , and their symmetric difference is precisely C . \square

The elements of \mathcal{C} are easily recognized by the degrees of the subgraphs they form. Moreover, to generate the cycle space from cycles we only need disjoint unions rather than arbitrary symmetric differences:

[4.5.1] **Proposition 1.9.2.** *The following assertions are equivalent for edge sets $F \subseteq E$:*

- (i) $F \in \mathcal{C}(G)$;
- (ii) F is a disjoint union of (edge sets of) cycles in G ;
- (iii) All vertex degrees of the graph (V, F) are even.

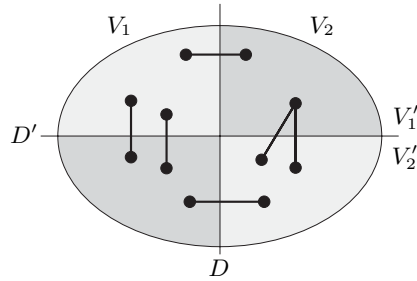
Proof. Since cycles have even degrees and taking symmetric differences preserves this, (i) \rightarrow (iii) follows by induction on the number of cycles used to generate F . The implication (iii) \rightarrow (ii) follows by induction on $|F|$: if $F \neq \emptyset$ then (V, F) contains a cycle C , whose edges we delete for the induction step. The implication (ii) \rightarrow (i) is immediate from the definition of $\mathcal{C}(G)$. \square

cut If $\{V_1, V_2\}$ is a partition of V , the set $E(V_1, V_2)$ of all the edges of G crossing this partition is called a *cut* (or *cocycle*). Recall that for $V_1 = \{v\}$ this cut is denoted by $E(v)$.

[4.6.3] **Proposition 1.9.3.** *Together with \emptyset , the cuts in G form a subspace \mathcal{C}^* of $\mathcal{E}(G)$. This space is generated by cuts of the form $E(v)$.*

Proof. Let \mathcal{C}^* denote the set of all cuts in G , together with \emptyset . To prove that \mathcal{C}^* is a subspace, we show that for all $D, D' \in \mathcal{C}^*$ also $D + D'$ ($= D - D'$) lies in \mathcal{C}^* . Since $D + D = \emptyset \in \mathcal{C}^*$ and $D + \emptyset = D \in \mathcal{C}^*$, we may assume that D and D' are distinct and non-empty. Let $\{V_1, V_2\}$ and $\{V'_1, V'_2\}$ be the corresponding partitions of V . Then $D + D'$ consists of all the edges that cross one of these partitions but not the other (Fig. 1.9.1). But these are precisely the edges between $(V_1 \cap V'_1) \cup (V_2 \cap V'_2)$ and $(V_1 \cap V'_2) \cup (V_2 \cap V'_1)$, and by $D \neq D'$ these two sets form another partition of V . Hence $D + D' \in \mathcal{C}^*$, and \mathcal{C}^* is indeed a subspace of $\mathcal{E}(G)$.

Our second assertion, that the cuts $E(v)$ generate all of \mathcal{C}^* , follows from the fact that every edge $xy \in G$ lies in exactly two such cuts (in $E(x)$ and in $E(y)$); thus every partition $\{V_1, V_2\}$ of V satisfies $E(V_1, V_2) = \sum_{v \in V_1} E(v)$. \square

Fig. 1.9.1. Cut edges in $D + D'$

The subspace $\mathcal{C}^* =: \mathcal{C}^*(G)$ of $\mathcal{E}(G)$ from Proposition 1.9.3 is the *cut space* of G . It is not difficult to find among the cuts $E(v)$ an explicit basis for $\mathcal{C}^*(G)$, and thus to determine its dimension (Exercise 27).

cut space
 $\mathcal{C}^*(G)$

A minimal non-empty cut in G is a *bond*. Thus, bonds are for \mathcal{C}^* what cycles are for \mathcal{C} : the minimal non-empty elements. Note that the ‘non-empty’ condition bites only if G is disconnected. If G is connected, its bonds are just its minimal cuts, and these are easy to recognize: clearly, a cut in a connected graph is minimal if and only if both sides of the corresponding vertex partition induce connected subgraphs. If G is disconnected, its bonds are the minimal cuts of its components. (See also Lemma 3.1.1.)

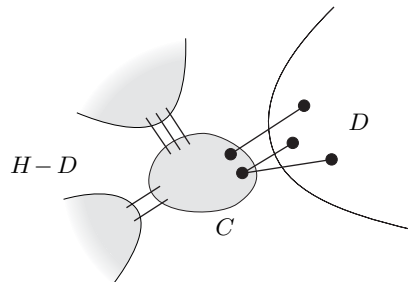
bond

In analogy to Proposition 1.9.2, bonds and disjoint unions suffice to generate \mathcal{C}^* :

Lemma 1.9.4. *Every cut is a disjoint union of bonds.*

[4.6.2]

Proof. Consider first a connected graph $H = (V, E)$, a connected subgraph $C \subseteq H$, and a component D of $H - C$. Then $H - D$, too, is connected (Fig. 1.9.2), so the edges between D and $H - D$ form a minimal cut. By the choice of D , this cut is precisely the set $E(C, D)$ of all C – D edges in H .

Fig. 1.9.2. $H - D$ is connected, and $E(C, D)$ a minimal cut

To prove the lemma, let a cut in an arbitrary graph $G = (V, E)$ be given, with partition $\{V_1, V_2\}$ of V say. Consider a component C of $G[V_1]$, and let H be the component of G containing C . Then $E(C, V_2) = E(C, H - C)$ is the disjoint union of the edge sets $E(C, D)$ over all the components D of $H - C$. By our earlier considerations these sets are minimal cuts in H , and hence bonds in G . Now the disjoint union of all these edge sets $E(C, V_2)$, taken over all the components C of $G[V_1]$, is precisely our cut $E(V_1, V_2)$. \square

Theorem 1.9.5. *The cycle space \mathcal{C} and the cut space \mathcal{C}^* of any graph satisfy*

$$\mathcal{C} = \mathcal{C}^{*\perp} \quad \text{and} \quad \mathcal{C}^* = \mathcal{C}^\perp.$$

Proof. (See also Exercise 30.) Let us consider a graph $G = (V, E)$. Clearly, any cycle in G has an even number of edges in each cut. This implies $\mathcal{C} \subseteq \mathcal{C}^{*\perp}$.

Conversely, recall from Proposition 1.9.2 that for every edge set $F \notin \mathcal{C}$ there exists a vertex v incident with an odd number of edges in F . Then $\langle E(v), F \rangle = 1$, so $E(v) \in \mathcal{C}^*$ implies $F \notin \mathcal{C}^{*\perp}$. This completes the proof of $\mathcal{C} = \mathcal{C}^{*\perp}$.

To prove $\mathcal{C}^* = \mathcal{C}^\perp$, it now suffices to show $\mathcal{C}^* = (\mathcal{C}^{*\perp})^\perp$. Here $\mathcal{C}^* \subseteq (\mathcal{C}^{*\perp})^\perp$ follows directly from the definition of \perp . But \mathcal{C}^* has the same dimension as $(\mathcal{C}^{*\perp})^\perp$, since (\dagger) implies

$$\dim \mathcal{C}^* + \dim \mathcal{C}^{*\perp} = m = \dim \mathcal{C}^{*\perp} + \dim (\mathcal{C}^{*\perp})^\perp.$$

Hence $\mathcal{C}^* = (\mathcal{C}^{*\perp})^\perp$ as claimed. \square

Consider a connected graph $G = (V, E)$ with a spanning tree $T \subseteq G$. Recall that for every edge $e \in E \setminus E(T)$ there is a unique cycle C_e in $T + e$ (Fig. 1.6.3); these cycles C_e are the *fundamental cycles* of G with respect to T . On the other hand, given an edge $e \in T$, the graph $T - e$ has exactly two components (Theorem 1.5.1 (iii)), and the set $D_e \subseteq E$ of edges between these two components form a bond in G (Fig. 1.9.3). These bonds D_e are the *fundamental cuts* of G with respect to T .

It is not difficult to show directly that the fundamental cycles and cuts span the cycle and cut space of G , respectively (Ex. 31–32). In the proof of the following more comprehensive theorem, this information comes for free as a consequence of Theorem 1.9.5 and the dimension formula (\dagger) for orthogonal subspaces.

Theorem 1.9.6. *Let G be a connected graph and $T \subseteq G$ a spanning tree. Then the corresponding fundamental cycles and cuts form a basis of $\mathcal{C}(G)$ and of $\mathcal{C}^*(G)$, respectively. If G has n vertices and m edges, then*

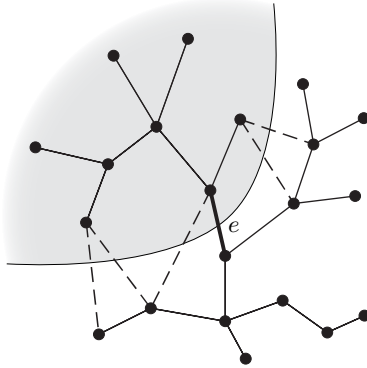
$$\dim \mathcal{C}(G) = m - n + 1 \quad \text{and} \quad \dim \mathcal{C}^*(G) = n - 1.$$

fundamental
cycles

(1.5.1)

fundamental
cuts

[4.5.1]

Fig. 1.9.3. The fundamental cut D_e

Proof. Since an edge $e \in T$ lies in D_e but not in $D_{e'}$ for any $e' \neq e$, the cut D_e cannot be generated by other fundamental cuts. The fundamental cuts therefore form a linearly independent subset of \mathcal{C}^* , of size $n - 1$ (Corollary 1.5.3). Similarly, an edge $e \in E \setminus E(T)$ lies on C_e but not on any other fundamental cycle; so the fundamental cycles form a linearly independent subset of \mathcal{C} , of size $m - n + 1$. Thus, (1.5.3)

$$\dim \mathcal{C}^* \geq n - 1 \quad \text{and} \quad \dim \mathcal{C} \geq m - n + 1.$$

But

$$\dim \mathcal{C}^* + \dim \mathcal{C} = m = (n - 1) + (m - n + 1)$$

by Theorem 1.9.5 and (†), so the two inequalities above can hold only with equality. Hence the sets of fundamental cuts and cycles are maximal as linearly independent subsets of \mathcal{C}^* and \mathcal{C} , and hence are bases. \square

The *incidence matrix* $B = (b_{ij})_{n \times m}$ of a graph $G = (V, E)$ with $V = \{v_1, \dots, v_n\}$ and $E = \{e_1, \dots, e_m\}$ is defined over \mathbb{F}_2 by

*incidence
matrix*

$$b_{ij} := \begin{cases} 1 & \text{if } v_i \in e_j \\ 0 & \text{otherwise.} \end{cases}$$

As usual, let B^t denote the transpose of B . Then B and B^t define linear maps $B: \mathcal{E}(G) \rightarrow \mathcal{V}(G)$ and $B^t: \mathcal{V}(G) \rightarrow \mathcal{E}(G)$ with respect to the standard bases.

Proposition 1.9.7.

- (i) The kernel of B is $\mathcal{C}(G)$.
- (ii) The image of B^t is $\mathcal{C}^*(G)$. \square

adjacency
matrix

The *adjacency matrix* $A = (a_{ij})_{n \times n}$ of G is defined by

$$a_{ij} := \begin{cases} 1 & \text{if } v_i v_j \in E \\ 0 & \text{otherwise.} \end{cases}$$

Our last proposition establishes a simple connection between A and B (now viewed as real matrices). Let D denote the real diagonal matrix $(d_{ij})_{n \times n}$ with $d_{ii} = d(v_i)$ and $d_{ij} = 0$ otherwise.

Proposition 1.9.8. $BB^t = A + D$. □

1.10 Other notions of graphs

For completeness, we now mention a few other notions of graphs which feature less frequently or not at all in this book.

hypergraph

A *hypergraph* is a pair (V, E) of disjoint sets, where the elements of E are non-empty subsets (of any cardinality) of V . Thus, graphs are special hypergraphs.

directed
graph

A *directed graph* (or *digraph*) is a pair (V, E) of disjoint sets (of *vertices* and *edges*) together with two maps $\text{init}: E \rightarrow V$ and $\text{ter}: E \rightarrow V$ assigning to every edge e an *initial vertex* $\text{init}(e)$ and a *terminal vertex* $\text{ter}(e)$. The edge e is said to be *directed from* $\text{init}(e)$ *to* $\text{ter}(e)$. Note that a directed graph may have several edges between the same two vertices x, y . Such edges are called *multiple edges*; if they have the same direction (say from x to y), they are *parallel*. If $\text{init}(e) = \text{ter}(e)$, the edge e is called a *loop*.

loop

orientation

A directed graph D is an *orientation* of an (undirected) graph G if $V(D) = V(G)$ and $E(D) = E(G)$, and if $\{\text{init}(e), \text{ter}(e)\} = \{x, y\}$ for every edge $e = xy$. Intuitively, such an *oriented graph* arises from an undirected graph simply by directing every edge from one of its ends to the other. Put differently, oriented graphs are directed graphs without loops or multiple edges.

oriented
graph

multigraph

A *multigraph* is a pair (V, E) of disjoint sets (of *vertices* and *edges*) together with a map $E \rightarrow V \cup [V]^2$ assigning to every edge either one or two vertices, its *ends*. Thus, multigraphs too can have loops and multiple edges: we may think of a multigraph as a directed graph whose edge directions have been ‘forgotten’. To express that x and y are the ends of an edge e we still write $e = xy$, though this no longer determines e uniquely.

A graph is thus essentially the same as a multigraph without loops or multiple edges. Somewhat surprisingly, proving a graph theorem more generally for multigraphs may, on occasion, simplify the proof. Moreover, there are areas in graph theory (such as plane duality; see Chapters 4.6 and 6.5) where multigraphs arise more naturally than graphs, and where

any restriction to the latter would seem artificial and be technically complicated. We shall therefore consider multigraphs in these cases, but without much technical ado: terminology introduced earlier for graphs will be used correspondingly.

A few differences, however, should be pointed out. A multigraph may have cycles of length 1 or 2: loops, and pairs of multiple edges (or *double edges*). A loop at a vertex makes it its own neighbour, and contributes 2 to its degree; in Figure 1.10.1, we thus have $d(v_e) = 6$. And the notion of edge contraction is simpler in multigraphs than in graphs. If we contract an edge $e = xy$ in a multigraph $G = (V, E)$ to a new vertex v_e , there is no longer a need to delete any edges other than e itself: edges parallel to e become loops at v_e , while edges xv and yv become parallel edges between v_e and v (Fig. 1.10.1). Thus, formally, $E(G/e) = E \setminus \{e\}$, and only the incidence map $e' \mapsto \{\text{init}(e'), \text{ter}(e')\}$ of G has to be adjusted to the new vertex set in G/e . The notion of a minor adapts to multigraphs accordingly.

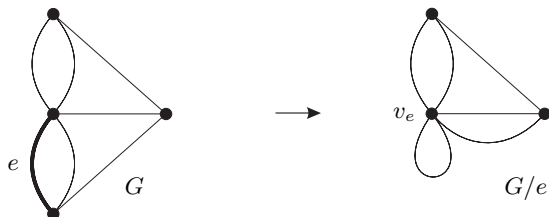


Fig. 1.10.1. Contracting the edge e in the multigraph corresponding to Fig. 1.8.1

If v is a vertex of degree 2 in a multigraph G , then by *suppressing* v we mean deleting v and adding an edge between its two neighbours.¹¹ (If its two incident edges are identical, i.e. form a loop at v , we add no edge and obtain just $G - v$. If they go to the same vertex $w \neq v$, the added edge will be a loop at w . See Figure 1.10.2.) Since the degrees of all vertices other than v remain unchanged when v is suppressed, suppressing several vertices of G always yields a well-defined multigraph that is independent of the order in which those vertices are suppressed.

*suppressing
a vertex*

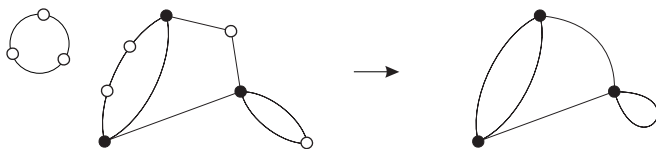


Fig. 1.10.2. Suppressing the white vertices

¹¹ This is just a clumsy combinatorial paraphrase of the topological notion of amalgamating the two edges at v into one edge, of which v becomes an inner point.

Finally, it should be pointed out that authors who usually work with multigraphs tend to call them ‘graphs’; in their terminology, our graphs would be called ‘simple graphs’.

Exercises

- 1.− What is the number of edges in a K^n ?
2. Let $d \in \mathbb{N}$ and $V := \{0, 1\}^d$; thus, V is the set of all 0–1 sequences of length d . The graph on V in which two such sequences form an edge if and only if they differ in exactly one position is called the *d -dimensional cube*. Determine the average degree, number of edges, diameter, girth and circumference of this graph.
(Hint for the circumference: induction on d .)
3. Let G be a graph containing a cycle C , and assume that G contains a path of length at least k between two vertices of C . Show that G contains a cycle of length at least \sqrt{k} . Is this best possible?
- 4.− Is the bound in Proposition 1.3.2 best possible?
5. Show that $\text{rad } G \leq \text{diam } G \leq 2 \text{ rad } G$ for every graph G .
6. Prove the weakening of Theorem 1.3.4 obtained by replacing average with minimum degree. Deduce that $|G| \geq n_0(d/2, g)$ for every graph G as given in the theorem.
- 7.+ Show that every connected graph G contains a path of length at least $\min \{2\delta(G), |G| - 1\}$.
- 8.+ Find a good lower bound for the order of a connected graph in terms of its diameter and minimum degree.
- 9.− Show that the components of a graph partition its vertex set. (In other words, show that every vertex belongs to exactly one component.)
- 10.− Show that every 2-connected graph contains a cycle.
11. Determine $\kappa(G)$ and $\lambda(G)$ for $G = P^m, C^m, K^n, K_{m,n}$ and the d -dimensional cube (Exercise 2); $d, m, n \geq 3$.
- 12.− Is there a function $f: \mathbb{N} \rightarrow \mathbb{N}$ such that, for all $k \in \mathbb{N}$, every graph of minimum degree at least $f(k)$ is k -connected?
- 13.+ Let α, β be two graph invariants with positive integer values. Formalize the two statements below, and show that each implies the other:
 - (i) α is bounded above by a function of β ;
 - (ii) β can be forced up by making α large enough.
 Show that the statement
 - (iii) β is bounded below by a function of α
 is not equivalent to (i) and (ii). Which small change will make it so?

- 14.⁺ What is the deeper reason behind the fact that the proof of Theorem 1.4.3 is based on an assumption of the form $m \geq c_k n - b_k$ rather than more simply $m \geq c_k n$?
15. Prove Theorem 1.5.1.
- 16.⁻ Show that every tree T has at least $\Delta(T)$ leaves.
17. Show that a tree without a vertex of degree 2 has more leaves than other vertices. Can you find a very short proof that does not use induction?
18. Show that the tree-order associated with a rooted tree T is indeed a partial order on $V(T)$, and verify the claims made about this partial order in the text.
- 19.⁺ Let G be a connected graph, and let $r \in G$ be a vertex. Starting from r , move along the edges of G , going whenever possible to a vertex not visited so far. If there is no such vertex, go back along the edge by which the current vertex was first reached (unless the current vertex is r ; then stop). Show that the edges traversed form a normal spanning tree in G with root r .
(This procedure has earned those trees the name of *depth-first search trees*.)
20. Let \mathcal{T} be a set of subtrees of a tree T . Assume that the trees in \mathcal{T} have pairwise non-empty intersection. Show that their overall intersection $\bigcap \mathcal{T}$ is non-empty.
21. Show that every automorphism of a tree fixes a vertex or an edge.
- 22.⁻ Are the partition classes of a regular bipartite graph always of the same size?
23. Show that a graph is bipartite if and only if every *induced* cycle has even length.
- 24.⁺ Find a function $f: \mathbb{N} \rightarrow \mathbb{N}$ such that, for all $k \in \mathbb{N}$, every graph of average degree at least $f(k)$ has a bipartite subgraph of minimum degree at least k .
25. Show that the minor relation \preccurlyeq defines a partial ordering on any set of (finite) graphs. Is the same true for infinite graphs?
26. Prove or disprove that every connected graph contains a walk that traverses each of its edges exactly once in each direction.
27. Given a graph G , find among all cuts of the form $E(v)$ a basis for the cut space of G .
28. Show that the bonds of a graph are precisely the minimal cuts of its components.
29. Prove that the cycles and the cuts in a graph together generate its entire edge space, or find a counterexample.
- 30.⁺ In the proof of Theorem 1.9.5, the only implication that is not proved directly (but via dimension) is $\mathcal{C}^\perp \subseteq \mathcal{C}^*$. Prove this implication directly.

31. Give a direct proof of the fact that the fundamental cycles of a connected graph span its cycle space.
32. Give a direct proof of the fact that the fundamental cuts of a connected graph span its cut space.
33. What are the dimensions of the cycle and the cut space of a graph with k components?
34. Let $A = (a_{ij})_{n \times n}$ be the adjacency matrix of the graph G . Show that the matrix $A^k = (a'_{ij})_{n \times n}$ displays, for all $i, j \leq n$, the number a'_{ij} of walks of length k from v_i to v_j in G .
- 35.⁺ Prove Gallai's *cycle-cocycle partition* theorem that the vertex set of any graph $G = (V, E)$ can be written as a disjoint union $V = V' \cup V''$ of possibly empty subsets such that the edge sets of both $G[V']$ and $G[V'']$ lie in the cycle space of G .

Notes

The terminology used in this book is mostly standard. Alternatives do exist, of course, and some of these are stated when a concept is first defined. There is one small point where our notation deviates slightly from standard usage. Whereas complete graphs, paths, cycles etc. of given order are mostly denoted by K_n , P_k , C_ℓ and so on, we use superscripts instead of subscripts. This has the advantage of leaving the variables K , P , C etc. free for ad-hoc use: we may now enumerate components as C_1, C_2, \dots , speak of paths P_1, \dots, P_k , and so on—without any danger of confusion.

Theorem¹² 1.3.4 was proved by N. Alon, S. Hoory and N. Linial, The Moore bound for irregular graphs, *Graphs Comb.* **18** (2002), 53–57. The proof uses an ingenious argument counting random walks along the edges of the graph considered.

The main assertion of Theorem 1.4.3, that an average degree of at least $4k$ forces a k -connected subgraph, is from W. Mader, Existenz n -fach zusammenhängender Teilgraphen in Graphen genügend großer Kantendichte, *Abh. Math. Sem. Univ. Hamburg* **37** (1972) 86–97. The stronger form stated here was obtained in 2005 by Ph. Sprüssel with a different proof (unpublished); our proof is due to Mader. For the history of the Königsberg bridge problem, and Euler's actual part in its solution, see N.L. Biggs, E.K. Lloyd & R.J. Wilson, *Graph Theory 1736–1936*, Oxford University Press 1976.

Of the large subject of algebraic methods in graph theory, Section 1.9 does not convey an adequate impression. A good introduction is N.L. Biggs, *Algebraic Graph Theory* (2nd edn.), Cambridge University Press 1993. A more comprehensive account is given by C.D. Godsil & G.F. Royle, *Algebraic Graph Theory*, Springer GTM 207, 2001. Surveys on the use of algebraic methods can also be found in the *Handbook of Combinatorics* (R.L. Graham, M. Grötschel & L. Lovász, eds.), North-Holland 1995.

¹² In the interest of readability, the end-of-chapter notes in this book give references only for Theorems, and only in cases where these references cannot be found in a monograph or survey cited for that chapter.

Suppose we are given a graph and are asked to find in it as many independent edges as possible. How should we go about this? Will we be able to pair up all its vertices in this way? If not, how can we be sure that this is indeed impossible? Somewhat surprisingly, this basic problem does not only lie at the heart of numerous applications, it also gives rise to some rather interesting graph theory.

A set M of independent edges in a graph $G = (V, E)$ is called a *matching*. M is a matching of $U \subseteq V$ if every vertex in U is incident with an edge in M . The vertices in U are then called *matched* (by M); vertices not incident with any edge of M are *unmatched*.

matching
matched

A k -regular spanning subgraph is called a *k-factor*. Thus, a subgraph $H \subseteq G$ is a 1-factor of G if and only if $E(H)$ is a matching of V . The problem of how to characterize the graphs that have a 1-factor, i.e. a matching of their entire vertex set, will be our main theme in the first two sections of this chapter.

factor

A generalization of the matching problem is to find in a given graph G as many disjoint subgraphs as possible that are each isomorphic to an element of a given class \mathcal{H} of graphs. This is known as the *packing* problem. It is related to the *covering* problem, which asks how few vertices of G suffice to meet all its subgraphs isomorphic to a graph in \mathcal{H} : clearly, we need at least as many vertices for such a cover as the maximum number k of \mathcal{H} -graphs that we can pack disjointly into G . If there is no cover by just k vertices, perhaps there is always a cover by at most $f(k)$ vertices, where $f(k)$ may depend on \mathcal{H} but not on G ? In

packing
covering

Section 2.3 we shall prove that when \mathcal{H} is the class of cycles, then there is such a function f .

In Section 2.4 we consider packing and covering in terms of edges: we ask how many edge-disjoint spanning trees we can find in a given graph, and how few trees in it will cover all its edges. In Section 2.5 we prove a path cover theorem for directed graphs, which implies the well-known duality theorem of Dilworth for partial orders.

2.1 Matching in bipartite graphs

$G = (V, E)$ For this whole section, we let $G = (V, E)$ be a fixed bipartite graph with bipartition $\{A, B\}$. Vertices denoted as a, a' etc. will be assumed to lie in A , vertices denoted as b etc. will lie in B .

How can we find a matching in G with as many edges as possible? Let us start by considering an arbitrary matching M in G . A path in G which starts in A at an unmatched vertex and then contains, alternately, edges from $E \setminus M$ and from M , is an *alternating path* with respect to M . An alternating path P that ends in an unmatched vertex of B is called an *augmenting path* (Fig. 2.1.1), because we can use it to turn M into a larger matching: the symmetric difference of M with $E(P)$ is again a matching (consider the edges at a given vertex), and the set of matched vertices is increased by two, the ends of P .

alternating
path

augment-
ing path

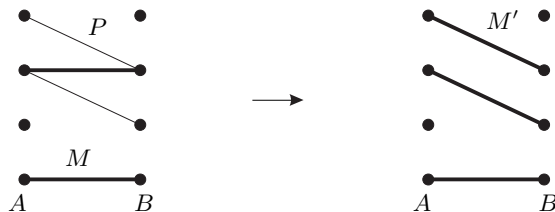


Fig. 2.1.1. Augmenting the matching M by the alternating path P

Alternating paths play an important role in the practical search for large matchings. In fact, if we start with any matching and keep applying augmenting paths until no further such improvement is possible, the matching obtained will always be an optimal one, a matching with the largest possible number of edges (Exercise 1). The algorithmic problem of finding such matchings thus reduces to that of finding augmenting paths—which is an interesting and accessible algorithmic problem.

Our first theorem characterizes the maximal cardinality of a matching in G by a kind of duality condition. Let us call a set $U \subseteq V$ a (*vertex*) *cover* of E if every edge of G is incident with a vertex in U .

cover

Theorem 2.1.1. (König 1931)

The maximum cardinality of a matching in G is equal to the minimum cardinality of a vertex cover of its edges.

Proof. Let M be a matching in G of maximum cardinality. From every edge in M let us choose one of its ends: its end in B if some alternating path ends in that vertex, and its end in A otherwise (Fig. 2.1.2). We shall prove that the set U of these $|M|$ vertices covers E ; since any vertex cover of E must cover M , there can be none with fewer than $|M|$ vertices, and so the theorem will follow.

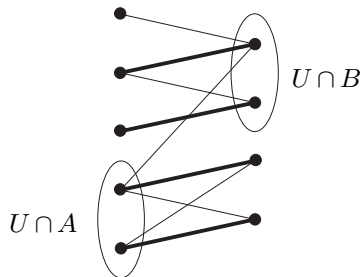


Fig. 2.1.2. The vertex cover U

Let $ab \in E$ be an edge; we show that either a or b lies in U . If $ab \in M$, this holds by definition of U , so we assume that $ab \notin M$. Since M is a maximal matching, it contains an edge $a'b'$ with $a = a'$ or $b = b'$. In fact, we may assume that $a = a'$: for if a is unmatched (and $b = b'$), then ab is an alternating path, and so the end of $a'b' \in M$ chosen for U was the vertex $b' = b$. Now if $a' = a$ is not in U , then $b' \in U$, and some alternating path P ends in b' . But then there is also an alternating path P' ending in b : either $P' := Pb$ (if $b \in P$) or $P' := Pb'a'b$. By the maximality of M , however, P' is not an augmenting path. So b must be matched, and was chosen for U from the edge of M containing it. \square

Let us return to our main problem, the search for some necessary and sufficient conditions for the existence of a 1-factor. In our present case of a bipartite graph, we may as well ask more generally when G contains a matching of A ; this will define a 1-factor of G if $|A| = |B|$, a condition that has to hold anyhow if G is to have a 1-factor.

A condition clearly necessary for the existence of a matching of A is that every subset of A has enough neighbours in B , i.e. that

$$|N(S)| \geq |S| \quad \text{for all } S \subseteq A.$$

*marriage
condition*

The following *marriage theorem* says that this obvious necessary condition is in fact sufficient:

[2.2.3]

Theorem 2.1.2. (Hall 1935) G contains a matching of A if and only if $|N(S)| \geq |S|$ for all $S \subseteq A$.

We give three proofs, ranging from the natural and pedestrian to the slick and elegant. The theorem can also be derived easily from König's theorem (Exercise 4).

Our first proof is algorithmic and uses alternating paths.

 M

First proof. Consider a matching M of G that leaves a vertex of A unmatched; we shall construct an augmenting path with respect to M .

Let $a_0, b_1, a_1, b_2, a_2, \dots$ be a maximal sequence of distinct vertices $a_i \in A$ and $b_i \in B$ satisfying the following conditions for all $i \geq 1$ (Fig. 2.1.3):

 $f(i)$

- (i) a_0 is unmatched;
- (ii) b_i is adjacent to some vertex $a_{f(i)} \in \{a_0, \dots, a_{i-1}\}$;
- (iii) $a_i b_i \in M$.

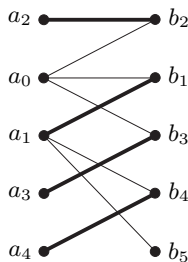


Fig. 2.1.3. Proving the marriage theorem by alternating paths

By the marriage condition, our sequence cannot end in a vertex of A : the i vertices a_0, \dots, a_{i-1} together have at least i neighbours in B , so we can always find a new vertex $b_i \neq b_1, \dots, b_{i-1}$ that satisfies (ii). Let $b_k \in B$ be the last vertex of the sequence. By (i)–(iii),

 k

$$P := b_k a_{f(k)} b_{f(k)} a_{f^2(k)} b_{f^2(k)} a_{f^3(k)} \dots a_{f^r(k)}$$

with $f^r(k) = 0$ is an alternating path.

What is it that prevents us from extending our sequence further? If b_k is matched, say to a , we can indeed extend it by setting $a_k := a$, unless $a = a_i$ with $0 < i < k$, in which case (iii) would imply $b_k = b_i$ with a contradiction. So b_k is unmatched, and hence P is an augmenting path between a_0 and b_k . \square

Second proof. We apply induction on $|A|$. For $|A| = 1$ the assertion is true. Now let $|A| \geq 2$, and assume that the marriage condition is sufficient for the existence of a matching of A when $|A|$ is smaller.

If $|N(S)| \geq |S| + 1$ for every non-empty set $S \subsetneq A$, we pick an edge $ab \in G$ and consider the graph $G' := G - \{a, b\}$. Then every non-empty set $S \subseteq A \setminus \{a\}$ satisfies

$$|N_{G'}(S)| \geq |N_G(S)| - 1 \geq |S|,$$

so by the induction hypothesis G' contains a matching of $A \setminus \{a\}$. Together with the edge ab , this yields a matching of A in G .

Suppose now that A has a non-empty proper subset A' with $|B'| = |A'|$ for $B' := N(A')$. By the induction hypothesis, $G' := G[A' \cup B']$ contains a matching of A' . But $G - G'$ satisfies the marriage condition too: for any set $S \subseteq A \setminus A'$ with $|N_{G-G'}(S)| < |S|$ we would have $|N_G(S \cup A')| < |S \cup A'|$, contrary to our assumption. Again by induction, $G - G'$ contains a matching of $A \setminus A'$. Putting the two matchings together, we obtain a matching of A in G . \square

A', B'
 G'

For our last proof, let H be a spanning subgraph of G that satisfies the marriage condition and is edge-minimal with this property. Note that $d_H(a) \geq 1$ for every $a \in A$, by the marriage condition with $S = \{a\}$.

H

Third proof. We show that $d_H(a) = 1$ for every $a \in A$. The edges of H then form a matching of A , since by the marriage condition no two such edges can share a vertex in B .

Suppose a has distinct neighbours b_1, b_2 in H . By definition of H , the graphs $H - ab_1$ and $H - ab_2$ violate the marriage condition. So for $i = 1, 2$ there is a set $A_i \subseteq A$ containing a such that $|A_i| > |B_i|$ for $B_i := N_{H-ab_i}(A_i)$. Since $b_1 \in B_2$ and $b_2 \in B_1$, we obtain

$$\begin{aligned} |N_H(A_1 \cap A_2 \setminus \{a\})| &\leq |B_1 \cap B_2| \\ &= |B_1| + |B_2| - |B_1 \cup B_2| \\ &= |B_1| + |B_2| - |N_H(A_1 \cup A_2)| \\ &\leq |A_1| - 1 + |A_2| - 1 - |A_1 \cup A_2| \\ &= |A_1 \cap A_2 \setminus \{a\}| - 1. \end{aligned}$$

Hence H violates the marriage condition, contrary to assumption. \square

This last proof has a pretty ‘dual’, which begins by showing that $d_H(b) \leq 1$ for every $b \in B$. See Exercise 5 and its hint for details.

Corollary 2.1.3. *If G is k -regular with $k \geq 1$, then G has a 1-factor.*

Proof. If G is k -regular, then clearly $|A| = |B|$; it thus suffices to show by Theorem 2.1.2 that G contains a matching of A . Now every set $S \subseteq A$ is joined to $N(S)$ by a total of $k|S|$ edges, and these are among the $k|N(S)|$ edges of G incident with $N(S)$. Therefore $k|S| \leq k|N(S)|$, so G does indeed satisfy the marriage condition. \square

In some real-life applications, matchings are not chosen on the basis of global criteria for the entire graph but evolve as the result of independent decisions made locally by the participating vertices. A typical situation is that vertices are not indifferent to which of their incident edges are picked to match them, but prefer some to others. Then if M is a matching and $e = ab$ is an edge not in M such that both a and b prefer e to their current matching edge (if they are matched), then a and b may agree to change M locally by including e and discarding their earlier matching edges. The matching M , although perhaps of maximal size, would thus be *unstable*.

preferences

stable
matching

More formally, call a family $(\leq_v)_{v \in V}$ of linear orderings \leq_v on $E(v)$ a *set of preferences* for G . Then call a matching M in G *stable* if for every edge $e \in E \setminus M$ there exists an edge $f \in M$ such that e and f have a common vertex v with $e <_v f$. The following result is sometimes called the *stable marriage theorem*:

[5.4.4]

Theorem 2.1.4. (Gale & Shapley 1962)

For every set of preferences, G has a stable matching.

Proof. Call a matching M in G *better* than a matching $M' \neq M$ if M makes the vertices in B happier than M' does, that is, if every vertex b in an edge $f' \in M'$ is incident also with some $f \in M$ such that $f' \leq_b f$. Given a matching M , call a vertex $a \in A$ *acceptable* to $b \in B$ if $e = ab \in E \setminus M$ and any edge $f \in M$ at b satisfies $f <_b e$. Call $a \in A$ *happy* with M if a is unmatched or its matching edge $f \in M$ satisfies $f >_a e$ for all edges $e = ab$ such that a is acceptable to b .

Starting with the empty matching, let us construct a sequence of matchings that each keep all the vertices in A happy. Given such a matching M , consider a vertex $a \in A$ that is unmatched but acceptable to some $b \in B$. (If no such a exists, terminate the sequence.) Add to M the \leq_a -maximal edge ab such that a is acceptable to b , and discard from M any other edge at b .

Clearly, each matching in our sequence is better than the previous, and it is easy to check inductively that they all keep the vertices in A happy. So the sequence continues until it terminates with a matching M such that every unmatched vertex in A is unacceptable to all its neighbours in B . As every matched vertex in A is happy with M , this matching is stable. \square

Despite its seemingly narrow formulation, the marriage theorem counts among the most frequently applied graph theorems, both outside graph theory and within. Often, however, recasting a problem in the setting of bipartite matching requires some clever adaptation. As a simple example, we now use the marriage theorem to derive one of the earliest results of graph theory, a result whose original proof is not all that simple, and certainly not short:

Corollary 2.1.5. (Petersen 1891)

Every regular graph of positive even degree has a 2-factor.

Proof. Let G be any $2k$ -regular graph ($k \geq 1$), without loss of generality connected. By Theorem 1.8.1, G contains an Euler tour $v_0 e_0 \dots e_{\ell-1} v_\ell$, with $v_\ell = v_0$. We replace every vertex v by a pair (v^-, v^+) , and every edge $e_i = v_i v_{i+1}$ by the edge $v_i^+ v_{i+1}^-$ (Fig. 2.1.4). The resulting bipartite graph G' is k -regular, so by Corollary 2.1.3 it has a 1-factor. Collapsing every vertex pair (v^-, v^+) back into a single vertex v , we turn this 1-factor of G' into a 2-factor of G . \square (1.8.1)

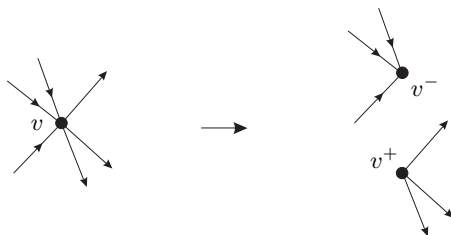


Fig. 2.1.4. Splitting vertices in the proof of Corollary 2.1.5

2.2 Matching in general graphs

Given a graph G , let us denote by \mathcal{C}_G the set of its components, and by $q(G)$ the number of its *odd components*, those of odd order. If G has a 1-factor, then clearly

$$q(G - S) \leq |S| \quad \text{for all } S \subseteq V(G),$$

\mathcal{C}_G
 $q(G)$

Tutte's condition

since every odd component of $G - S$ will send a factor edge to S .

Again, this obvious necessary condition for the existence of a 1-factor is also sufficient:

Theorem 2.2.1. (Tutte 1947)

A graph G has a 1-factor if and only if $q(G - S) \leq |S|$ for all $S \subseteq V(G)$.

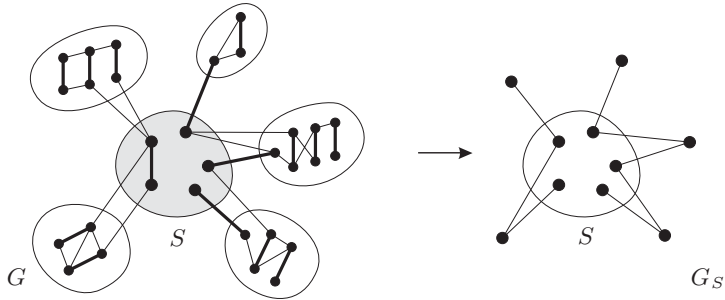


Fig. 2.2.1. Tutte's condition $q(G - S) \leq |S|$ for $q = 3$, and the contracted graph G_S from Theorem 2.2.3.

V, E
bad set

Proof. Let $G = (V, E)$ be a graph without a 1-factor. Our task is to find a *bad set* $S \subseteq V$, one that violates Tutte's condition.

We may assume that G is edge-maximal without a 1-factor. Indeed, if G' is obtained from G by adding edges and $S \subseteq V$ is bad for G' , then S is also bad for G : any odd component of $G' - S$ is the union of components of $G - S$, and one of these must again be odd.

What does G look like? Clearly, if G contains a bad set S then, by its edge-maximality and the trivial forward implication of the theorem,

all the components of $G - S$ are complete and every vertex $s \in S$ is adjacent to all the vertices of $G - s$. (*)

But also conversely, if a set $S \subseteq V$ satisfies (*) then either S or the empty set must be bad: if S is not bad we can join the odd components of $G - S$ disjointly to S and pair up all the remaining vertices—unless $|G|$ is odd, in which case \emptyset is bad.

S
 a, b, c
 d
 M_1, M_2

So it suffices to prove that G has a set S of vertices satisfying (*). Let S be the set of vertices that are adjacent to every other vertex. If this set S does not satisfy (*), then some component of $G - S$ has non-adjacent vertices a, a' . Let a, b, c be the first three vertices on a shortest $a - a'$ path in this component; then $ab, bc \in E$ but $ac \notin E$. Since $b \notin S$, there is a vertex $d \in V$ such that $bd \notin E$. By the maximality of G , there is a matching M_1 of V in $G + ac$, and a matching M_2 of V in $G + bd$.

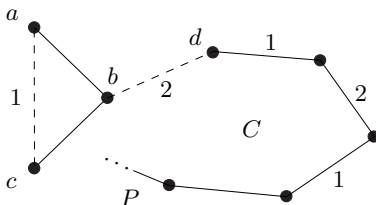


Fig. 2.2.2. Deriving a contradiction if S does not satisfy (*)

Let $P = d \dots v$ be a maximal path in G starting at d with an edge from M_1 and containing alternately edges from M_1 and M_2 (Fig. 2.2.2). If the last edge of P lies in M_1 , then $v = b$, since otherwise we could continue P . Let us then set $C := P + bd$. If the last edge of P lies in M_2 , then by the maximality of P the M_1 -edge at v must be ac , so $v \in \{a, c\}$; then let C be the cycle $dPvbd$. In each case, C is an even cycle with every other edge in M_2 , and whose only edge not in E is bd . Replacing in M_2 its edges on C with the edges of $C - M_2$, we obtain a matching of V contained in E , a contradiction. \square

Corollary 2.2.2. (Petersen 1891)

Every bridgeless cubic graph has a 1-factor.

Proof. We show that any bridgeless cubic graph G satisfies Tutte's condition. Let $S \subseteq V(G)$ be given, and consider an odd component C of $G - S$. Since G is cubic, the degrees (in G) of the vertices in C sum to an odd number, but only an even part of this sum arises from edges of C . So G has an odd number of S - C edges, and therefore has at least 3 such edges (since G has no bridge). The total number of edges between S and $G - S$ thus is at least $3q(G - S)$. But it is also at most $3|S|$, because G is cubic. Hence $q(G - S) \leq |S|$, as required. \square

In order to shed a little more light on the techniques used in matching theory, we now give a second proof of Tutte's theorem. In fact, we shall prove a slightly stronger result, a result that places a structure interesting from the matching point of view on an *arbitrary* graph. If the graph happens to satisfy the condition of Tutte's theorem, this structure will at once yield a 1-factor.

A graph $G = (V, E)$ is called *factor-critical* if $G \neq \emptyset$ and $G - v$ has a 1-factor for every vertex $v \in G$. Then G itself has no 1-factor, because it has odd order. We call a vertex set $S \subseteq V$ *matchable to* \mathcal{C}_{G-S} if the (bipartite¹) graph G_S , which arises from G by contracting the components $C \in \mathcal{C}_{G-S}$ to single vertices and deleting all the edges inside S , contains a matching of S . (Formally, G_S is the graph with vertex set $S \cup \mathcal{C}_{G-S}$ and edge set $\{sC \mid \exists c \in C: sc \in E\}$; see Fig. 2.2.1.)

factor-critical

matchable

G_S

Theorem 2.2.3. *Every graph $G = (V, E)$ contains a vertex set S with the following two properties:*

- (i) S is matchable to \mathcal{C}_{G-S} ;
- (ii) Every component of $G - S$ is factor-critical.

Given any such set S , the graph G contains a 1-factor if and only if $|S| = |\mathcal{C}_{G-S}|$.

¹ except for the—permitted—case that S or \mathcal{C}_{G-S} is empty

For any given G , the assertion of Tutte's theorem follows easily from this result. Indeed, by (i) and (ii) we have $|S| \leq |\mathcal{C}_{G-S}| = q(G-S)$ (since factor-critical graphs have odd order); thus Tutte's condition of $q(G-S) \leq |S|$ implies $|S| = |\mathcal{C}_{G-S}|$, and the existence of a 1-factor follows from the last statement of Theorem 2.2.3.

(2.1.2) **Proof of Theorem 2.2.3.** Note first that the last assertion of the theorem follows at once from the assertions (i) and (ii): if G has a 1-factor, we have $q(G-S) \leq |S|$ and hence $|S| = |\mathcal{C}_{G-S}|$ as above; conversely if $|S| = |\mathcal{C}_{G-S}|$, then the existence of a 1-factor follows straight from (i) and (ii).

We now prove the existence of a set S satisfying (i) and (ii), by induction on $|G|$. For $|G| = 0$ we may take $S = \emptyset$. Now let G be given with $|G| > 0$, and assume the assertion holds for graphs with fewer vertices.

Consider the sets $T \subseteq V$ for which Tutte's condition fails worst, i.e. for which

$$d(T) := d_G(T) := q(G-T) - |T|$$

S is maximum, and let S be a largest such set T . Note that $d(S) \geq d(\emptyset) \geq 0$.

\mathcal{C} We first show that every component $C \in \mathcal{C}_{G-S} =: \mathcal{C}$ is odd. If $|C|$ is even, pick a vertex $c \in C$, and consider $T := S \cup \{c\}$. As $C - c$ has odd order it has at least one odd component, which is also a component of $G - T$. Therefore

$$q(G-T) \geq q(G-S) + 1 \quad \text{while} \quad |T| = |S| + 1,$$

so $d(T) \geq d(S)$ contradicting the choice of S .

Next we prove the assertion (ii), that every $C \in \mathcal{C}$ is factor-critical. Suppose there exist $C \in \mathcal{C}$ and $c \in C$ such that $C' := C - c$ has no 1-factor. By the induction hypothesis (and the fact that, as shown earlier, for fixed G our theorem implies Tutte's theorem) there exists a set $S' \subseteq V(C')$ with

$$q(C' - S') > |S'|.$$

Since $|C|$ is odd and hence $|C'|$ is even, the numbers $q(C' - S')$ and $|S'|$ are either both even or both odd, so they cannot differ by exactly 1. We may therefore sharpen the above inequality to

$$q(C' - S') \geq |S'| + 2,$$

giving $d_{C'}(S') \geq 2$. Then for $T := S \cup \{c\} \cup S'$ we have

$$d(T) \geq d(S) - 1 - 1 + d_{C'}(S') \geq d(S),$$

where the first ‘ -1 ’ comes from the loss of C as an odd component and the second comes from including c in the set T . As before, this contradicts the choice of S .

It remains to show that S is matchable to \mathcal{C}_{G-S} . If not, then by the marriage theorem there exists a set $S' \subseteq S$ that sends edges to fewer than $|S'|$ components in \mathcal{C} . Since the other components in \mathcal{C} are also components of $G - (S \setminus S')$, the set $T = S \setminus S'$ satisfies $d(T) > d(S)$, contrary to the choice of S . \square

Let us consider once more the set S from Theorem 2.2.3, together with any matching M in G . As before, we write $\mathcal{C} := \mathcal{C}_{G-S}$. Let us denote by k_S the number of edges in M with at least one end in S , and by $k_{\mathcal{C}}$ the number of edges in M with both ends in $G - S$. Since each $C \in \mathcal{C}$ is odd, at least one of its vertices is not incident with an edge of the second type. Therefore every matching M satisfies

$$k_S \leq |S| \quad \text{and} \quad k_{\mathcal{C}} \leq \frac{1}{2}(|V| - |S| - |\mathcal{C}|). \quad (1)$$

Moreover, G contains a matching M_0 with equality in both cases: first choose $|S|$ edges between S and $\bigcup \mathcal{C}$ according to (i), and then use (ii) to find a suitable set of $\frac{1}{2}(|\mathcal{C}| - 1)$ edges in every component $C \in \mathcal{C}$. This matching M_0 thus has exactly

$$|M_0| = |S| + \frac{1}{2}(|V| - |S| - |\mathcal{C}|) \quad (2)$$

edges.

Now (1) and (2) together imply that every matching M of maximum cardinality satisfies both parts of (1) with equality: by $|M| \geq |M_0|$ and (2), M has at least $|S| + \frac{1}{2}(|V| - |S| - |\mathcal{C}|)$ edges, which implies by (1) that neither of the inequalities in (1) can be strict. But equality in (1), in turn, implies that M has the structure described above: by $k_S = |S|$, every vertex $s \in S$ is the end of an edge $st \in M$ with $t \in G - S$, and by $k_{\mathcal{C}} = \frac{1}{2}(|V| - |S| - |\mathcal{C}|)$ exactly $\frac{1}{2}(|\mathcal{C}| - 1)$ edges of M lie in C , for every $C \in \mathcal{C}$. Finally, since these latter edges miss only one vertex in each C , the ends t of the edges st above lie in different components C for different s .

The seemingly technical Theorem 2.2.3 thus hides a wealth of structural information: it contains the essence of a detailed description of all maximum-cardinality matchings in all graphs. A reference to the full statement of this structural result, known as the *Gallai-Edmonds matching theorem*, is given in the notes at the end of this chapter.

2.3 Packing and covering

Much of the charm of König's and Hall's theorems in Section 2.1 lies in the fact that they guarantee the existence of the desired matching as soon as some obvious obstruction does not occur. In König's theorem, we can find k independent edges in our graph unless we can cover all its edges by fewer than k vertices (in which case it is obviously impossible).

Erdős-Pósa property

More generally, if G is an arbitrary graph, not necessarily bipartite, and \mathcal{H} is any class of graphs, we might compare the largest number k of graphs from \mathcal{H} (not necessarily distinct) that we can pack disjointly into G with the smallest number s of vertices of G that will cover all its subgraphs in \mathcal{H} . If s can be bounded by a function of k , i.e. independently of G , we say that \mathcal{H} has the *Erdős-Pósa property*. (Thus, formally, \mathcal{H} has this property if there exists an $\mathbb{N} \rightarrow \mathbb{R}$ function $k \mapsto f(k)$ such that, for every k and G , either G contains k disjoint subgraphs each isomorphic to a graph in \mathcal{H} , or there is a set $U \subseteq V(G)$ of at most $f(k)$ vertices such that $G - U$ has no subgraph in \mathcal{H} .)

Our aim in this section is to prove the theorem of Erdős and Pósa that the class of all cycles has this property: we shall find a function f (about $4k \log k$) such that every graph contains either k disjoint cycles or a set of at most $f(k)$ vertices covering all its cycles.

We begin by proving a stronger assertion for cubic graphs. For $k \in \mathbb{N}$, put

r_k, s_k

$$r_k := \log k + \log \log k + 4 \quad \text{and} \quad s_k := \begin{cases} 4kr_k & \text{if } k \geq 2 \\ 1 & \text{if } k \leq 1. \end{cases}$$

Lemma 2.3.1. *Let $k \in \mathbb{N}$, and let H be a cubic multigraph. If $|H| \geq s_k$, then H contains k disjoint cycles.*

(1.3.5) *Proof.* We apply induction on k . For $k \leq 1$ the assertion is trivial, so let $k \geq 2$ be given for the induction step. Let C be a shortest cycle in H .

m

We first show that $H - C$ contains a subdivision of a cubic multigraph H' with $|H'| \geq |H| - 2|C|$. Let m be the number of edges between C and $H - C$. Since H is cubic and $d(C) = 2$, we have $m \leq |C|$. We now consider bipartitions $\{V_1, V_2\}$ of $V(H)$, beginning with $V_1 := V(C)$. If $H[V_2]$ has a vertex of degree at most 1 we move this vertex to V_1 , obtaining a new partition $\{V_1, V_2\}$ crossed by fewer edges. Suppose

n

we can perform a sequence of n such moves, but no more. Then the resulting partition $\{V_1, V_2\}$ is crossed by at most $m - n$ edges. And $H[V_2]$ has at most $m - n$ vertices of degree less than 3, because each of these is incident with a cut edge. These vertices have degree exactly 2 in $H[V_2]$, since we could not move them to V_1 . Let H' be the cubic multigraph obtained from $H[V_2]$ by suppressing these vertices. Then

$$|H'| \geq |H| - |C| - n - (m - n) \geq |H| - 2|C|,$$

as desired.

To complete the proof, it suffices to show that $|H'| \geq s_{k-1}$. Since $|C| \leq 2 \log |H|$ by Corollary 1.3.5 (or by $|H| \geq s_k$, if $|C| = g(H) \leq 2$), and $|H| \geq s_k \geq 6$, we have

$$|H'| \geq |H| - 2|C| \geq |H| - 4 \log |H| \geq s_k - 4 \log s_k.$$

(In the last inequality we use that the function $x \mapsto x - 4 \log x$ increases for $x \geq 6$.)

It thus remains to show that $s_k - 4 \log s_k \geq s_{k-1}$. For $k = 2$ this is clear, so we assume that $k \geq 3$. Then $r_k \leq 4 \log k$ (which is obvious for $k \geq 4$, while the case of $k = 3$ has to be calculated), and hence

$$\begin{aligned} s_k - 4 \log s_k &= 4(k-1)r_k + 4 \log k + 4 \log \log k + 16 \\ &\quad - (8 + 4 \log k + 4 \log r_k) \\ &\geq s_{k-1} + 4 \log \log k + 8 - 4 \log(4 \log k) \\ &= s_{k-1}. \end{aligned} \quad \square$$

Theorem 2.3.2. (Erdős & Pósa 1965)

There is a function $f: \mathbb{N} \rightarrow \mathbb{R}$ such that, given any $k \in \mathbb{N}$, every graph contains either k disjoint cycles or a set of at most $f(k)$ vertices meeting all its cycles.

Proof. We show the result for $f(k) := s_k + k - 1$. Let k be given, and let G be any graph. We may assume that G contains a cycle, and so it has a maximal subgraph H in which every vertex has degree 2 or 3. Let U be its set of degree 3 vertices. U

Let \mathcal{C} be the set of all cycles in G that avoid U and meet H in exactly one vertex. Let $Z \subseteq V(H) \setminus U$ be the set of those vertices. For each $z \in Z$ pick a cycle $C_z \in \mathcal{C}$ that meets H in z , and put $\mathcal{C}' := \{C_z \mid z \in Z\}$. Z
By the maximality of H , the cycles in \mathcal{C}' are disjoint.

Let \mathcal{D} be the set of the 2-regular components of H that avoid Z . Then $\mathcal{C}' \cup \mathcal{D}$ is another set of disjoint cycles. If $|\mathcal{C}' \cup \mathcal{D}| \geq k$, we are done. Otherwise we can add to Z one vertex from each cycle in \mathcal{D} to obtain a set X of at most $k - 1$ vertices that meets all the cycles in \mathcal{C} and all the 2-regular components of H . Now consider any cycle of G that avoids X . X
By the maximality of H it meets H . But it is not a component of H , it does not lie in \mathcal{C} , and it does not contain an H -path between distinct vertices outside U (by the maximality of H). So this cycle meets U .

We have shown that every cycle in G meets $X \cup U$. As $|X| \leq k - 1$, it thus suffices to show that $|U| < s_k$ unless H contains k disjoint cycles. But this follows from Lemma 2.3.1 applied to the graph obtained from H by suppressing its vertices of degree 2. □

We shall meet the Erdős-Pósa property again in Chapter 12. There, a considerable extension of Theorem 2.3.2 will appear as an unexpected and easy corollary of the theory of graph minors.

2.4 Tree-packing and arboricity

In this section we consider packing and covering in terms of edges rather than vertices. How many edge-disjoint spanning trees can we find in a given graph? And how few trees in it, not necessarily edge-disjoint, suffice to cover all its edges?

To motivate the tree-packing problem, assume for a moment that our graph represents a communication network, and that for every choice of two vertices we want to be able to find k edge-disjoint paths between them. Menger's theorem (3.3.6 (ii)) in the next chapter will tell us that such paths exist as soon as our graph is k -edge-connected, which is clearly also necessary. This is a good theorem, but it does not tell us how to find those paths; in particular, having found them for one pair of endvertices we are not necessarily better placed to find them for another pair. If our graph has k edge-disjoint spanning trees, however, there will always be k canonical such paths, one in each tree. Once we have stored those trees in our computer, we shall always be able to find the k paths quickly, for any given pair of endvertices.

When does a graph G have k edge-disjoint spanning trees? If it does, it clearly must be k -edge-connected. The converse, however, is easily seen to be false (try $k = 2$); indeed it is not even clear at that any edge-connectivity will imply the existence of k edge-disjoint spanning trees. (But see Corollary 2.4.2 below.)

cross-edges

Here is another necessary condition. If G has k edge-disjoint spanning trees, then with respect to any partition of $V(G)$ into r sets, every spanning tree of G has at least $r - 1$ *cross-edges*, edges whose ends lie in different partition sets (why?). Thus if G has k edge-disjoint spanning trees, it has at least $k(r - 1)$ cross-edges. This condition is also sufficient:

Theorem 2.4.1. (Nash-Williams 1961; Tutte 1961)

A multigraph contains k edge-disjoint spanning trees if and only if for every partition P of its vertex set it has at least $k(|P| - 1)$ cross-edges.

Before we prove Theorem 2.4.1, let us note a surprising corollary: to ensure the existence of k edge-disjoint spanning trees, it suffices to raise the edge-connectivity to just $2k$:

[6.4.4]

Corollary 2.4.2. *Every $2k$ -edge-connected multigraph G has k edge-disjoint spanning trees.*

Proof. Every set in a vertex partition of G is joined to other partition sets by at least $2k$ edges. Hence, for any partition into r sets, G has at least $\frac{1}{2} \sum_{i=1}^r 2k = kr$ cross-edges. The assertion thus follows from Theorem 2.4.1. \square

For the proof of Theorem 2.4.1, let a multigraph $G = (V, E)$ and $k \in \mathbb{N}$ be given. Let \mathcal{F} be the set of all k -tuples $F = (F_1, \dots, F_k)$ of edge-disjoint spanning forests in G with the maximum total number of edges, i.e. such that $\|F\| := |E[F]|$ with $E[F] := E(F_1) \cup \dots \cup E(F_k)$ is as large as possible.

If $F = (F_1, \dots, F_k) \in \mathcal{F}$ and $e \in E \setminus E[F]$, then every $F_i + e$ contains a cycle ($i = 1, \dots, k$): otherwise we could replace F_i by $F_i + e$ in F and obtain a contradiction to the maximality of $\|F\|$. Let us consider an edge $e' \neq e$ of this cycle, for some fixed i . Putting $F'_i := F_i + e - e'$, and $F'_j := F_j$ for all $j \neq i$, we see that $F' := (F'_1, \dots, F'_k)$ is again in \mathcal{F} ; we say that F' has been obtained from F by the *replacement* of the edge e' with e . Note that the component of F_i containing e' keeps its vertex set when it changes into a component of F'_i . Hence for every path $x \dots y \subseteq F'_i$ there is a unique path xF_iy in F_i ; this will be used later.

We now consider a fixed k -tuple $F^0 = (F_1^0, \dots, F_k^0) \in \mathcal{F}$. The set of all k -tuples in \mathcal{F} that can be obtained from F^0 by a series of edge replacements will be denoted by \mathcal{F}^0 . Finally, we let

$$E^0 := \bigcup_{F \in \mathcal{F}^0} (E \setminus E[F])$$

and $G^0 := (V, E^0)$.

Lemma 2.4.3. *For every $e^0 \in E \setminus E[F^0]$ there exists a set $U \subseteq V$ that is connected in every F_i^0 ($i = 1, \dots, k$) and contains the ends of e^0 .*

Proof. As $F^0 \in \mathcal{F}^0$, we have $e^0 \in E^0$; let C^0 be the component of G^0 containing e^0 . We shall prove the assertion for $U := V(C^0)$.

Let $i \in \{1, \dots, k\}$ be given; we have to show that U is connected in F_i^0 . To this end, we first prove the following:

Let $F = (F_1, \dots, F_k) \in \mathcal{F}^0$, and let (F'_1, \dots, F'_k) have been obtained from F by the replacement of an edge of F_i . If x, y are the ends of a path in $F'_i \cap C^0$, then also $xF_iy \subseteq C^0$. (1)

Let $e = vw$ be the new edge in $E(F'_i) \setminus E[F]$; this is the only edge of F'_i not lying in F_i . We assume that $e \in xF'_iy$: otherwise we would have $xF_iy = xF'_iy$ and nothing to show. It suffices to show that $vF_iw \subseteq C^0$: then $(xF'_iy - e) \cup vF_iw$ is a connected subgraph of $F_i \cap C^0$ that contains x, y , and hence also xF_iy . Let e' be any edge of vF_iw . Since we could replace e' in $F \in \mathcal{F}^0$ by e and obtain an element of \mathcal{F}^0 not containing e' , we have $e' \in E^0$. Thus $vF_iw \subseteq G^0$, and hence $vF_iw \subseteq C^0$ since $v, w \in xF'_iy \subseteq C^0$. This proves (1).

In order to prove that $U = V(C^0)$ is connected in F_i^0 we show that, for every edge $xy \in C^0$, the path xF_i^0y exists and lies in C^0 . As C^0 is connected, the union of all these paths will then be a connected spanning subgraph of $F_i^0[U]$.

So let $e = xy \in C^0$ be given. As $e \in E^0$, there exist an $s \in \mathbb{N}$ and k -tuples $F^r = (F_1^r, \dots, F_k^r)$ for $r = 1, \dots, s$ such that each F^r is obtained from F^{r-1} by edge replacement and $e \in E \setminus E[F^s]$. Setting $F := F^s$ in (1), we may think of e as a path of length 1 in $F'_i \cap C^0$. Successive applications of (1) to $F = F^s, \dots, F^0$ then give $xF_i^0y \subseteq C^0$ as desired. \square

(1.5.3) **Proof of Theorem 2.4.1.** We prove the backward implication by induction on $|G|$. For $|G| = 2$ the assertion holds. For the induction step, we now suppose that for every partition P of V there are at least $k(|P| - 1)$ cross-edges, and construct k edge-disjoint spanning trees in G .

F^0 Pick a k -tuple $F^0 = (F_1^0, \dots, F_k^0) \in \mathcal{F}$. If every F_i^0 is a tree, we are done. If not, we have

$$\|F^0\| = \sum_{i=1}^k \|F_i^0\| < k(|G| - 1)$$

by Corollary 1.5.3. On the other hand, we have $\|G\| \geq k(|G| - 1)$ by assumption: consider the partition of V into single vertices. So there exists an edge $e^0 \in E \setminus E[F^0]$. By Lemma 2.4.3, there exists a set $U \subseteq V$ that is connected in every F_i^0 and contains the ends of e_0 ; in particular, $|U| \geq 2$. Since every partition of the contracted multigraph G/U induces a partition of G with the same cross-edges,² G/U has at least $k(|P| - 1)$ cross-edges with respect to any partition P . By the induction hypothesis, therefore, G/U has k edge-disjoint spanning trees T_1, \dots, T_k . Replacing in each T_i the vertex v_U contracted from U by the spanning tree $F_i^0 \cap G[U]$ of $G[U]$, we obtain k edge-disjoint spanning trees in G . \square

graph
partition

Let us say that subgraphs G_1, \dots, G_k of a graph G *partition* G if their edge sets form a partition of $E(G)$. Our spanning tree problem may then be recast as follows: into how *many connected* spanning subgraphs can we partition a given graph? The excuse for rephrasing our simple tree problem in this more complicated way is that it now has an obvious dual (cf. Theorem 1.5.1): into how *few acyclic* (spanning) subgraphs can we partition a given graph? Or for given k : which graphs can be partitioned into at most k forests?

An obvious necessary condition now is that every set $U \subseteq V(G)$ induces at most $k(|U| - 1)$ edges, no more than $|U| - 1$ for each forest.

² see Chapter 1.10 on contraction in multigraphs

Once more, this condition turns out to be sufficient too. And surprisingly, this can be shown with the help of Lemma 2.4.3, which was designed for the proof of our theorem on edge-disjoint spanning trees:

Theorem 2.4.4. (Nash-Williams 1964)

A multigraph $G = (V, E)$ can be partitioned into at most k forests if and only if $\|G[U]\| \leq k(|U| - 1)$ for every non-empty set $U \subseteq V$.

Proof. The forward implication was shown above. Conversely, we show that every k -tuple $F = (F_1, \dots, F_k) \in \mathcal{F}$ partitions G , i.e. that $E[F] = E$. If not, let $e \in E \setminus E[F]$. By Lemma 2.4.3, there exists a set $U \subseteq V$ that is connected in every F_i and contains the ends of e . Then $G[U]$ contains $|U| - 1$ edges from each F_i , and in addition the edge e . Thus $\|G[U]\| > k(|U| - 1)$, contrary to our assumption. \square (1.5.3)

The least number of forests forming a partition of a graph G is called the *arboricity* of G . By Theorem 2.4.4, the arboricity is a measure for the maximum local density: a graph has small arboricity if and only if it is ‘nowhere dense’, i.e. if and only if it has no subgraph H with $\varepsilon(H)$ large. arboricity

We shall meet Theorem 2.4.1 again in Chapter 8.5, where we prove its infinite version. This is based not on ordinary spanning trees (for which the result is false) but on ‘topological spanning trees’: the analogous structures in a topological space formed by the graph together with its *ends*.

2.5 Path covers

Let us return once more to König’s duality theorem for bipartite graphs, Theorem 2.1.1. If we orient every edge of G from A to B , the theorem tells us how many disjoint directed paths we need in order to cover all the vertices of G : every directed path has length 0 or 1, and clearly the number of paths in such a ‘path cover’ is smallest when it contains as many paths of length 1 as possible—in other words, when it contains a maximum-cardinality matching.

In this section we put the above question more generally: how many paths in a given directed graph will suffice to cover its entire vertex set? Of course, this could be asked just as well for undirected graphs. As it turns out, however, the result we shall prove is rather more trivial in the undirected case (exercise), and the directed case will also have an interesting corollary.

A *directed path* is a directed graph $P \neq \emptyset$ with distinct vertices x_0, \dots, x_k and edges e_0, \dots, e_{k-1} such that e_i is an edge directed from x_i to x_{i+1} , for all $i < k$. In this section, *path* will always mean ‘directed’ path

ter(\mathcal{P})
path cover

path'. The vertex x_k above is the *last vertex* of the path P , and when \mathcal{P} is a set of paths we write $\text{ter}(\mathcal{P})$ for the set of their last vertices. A *path cover* of a directed graph G is a set of disjoint paths in G which together contain all the vertices of G .

Theorem 2.5.1. (Gallai & Milgram 1960)

Every directed graph G has a path cover \mathcal{P} and an independent set $\{v_P \mid P \in \mathcal{P}\}$ of vertices such that $v_P \in P$ for every $P \in \mathcal{P}$.

\mathcal{P}
 P_i
 v_i

Proof. We prove by induction on $|G|$ that for every path cover $\mathcal{P} = \{P_1, \dots, P_m\}$ of G with $\text{ter}(\mathcal{P})$ minimal there is a set $\{v_P \mid P \in \mathcal{P}\}$ as claimed. For each i , let v_i denote the last vertex of P_i .

v
 \mathcal{P}', G'

If $\text{ter}(\mathcal{P}) = \{v_1, \dots, v_m\}$ is independent there is nothing more to show, so we assume that G has an edge from v_2 to v_1 . Since $P_2 v_2 v_1$ is again a path, the minimality of $\text{ter}(\mathcal{P})$ implies that v_1 is not the only vertex of P_1 ; let v be the vertex preceding v_1 on P_1 . Then $\mathcal{P}' := \{P_1 v, P_2, \dots, P_m\}$ is a path cover of $G' := G - v_1$ (Fig. 2.5.1). Clearly, any independent set of representatives for \mathcal{P}' in G' will also work for \mathcal{P} in G , so all we have to check is that we may apply the induction hypothesis to \mathcal{P}' . It thus remains to show that $\text{ter}(\mathcal{P}') = \{v, v_2, \dots, v_m\}$ is minimal among the sets of last vertices of path covers of G' .

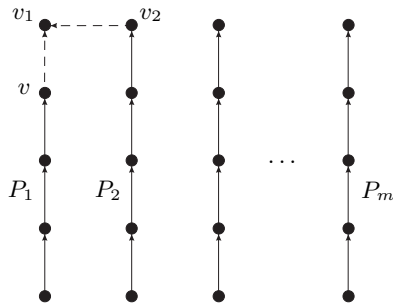


Fig. 2.5.1. Path covers of G and G'

Suppose then that G' has a path cover \mathcal{P}'' with $\text{ter}(\mathcal{P}'') \subsetneq \text{ter}(\mathcal{P}')$. If a path $P \in \mathcal{P}''$ ends in v , we may replace P in \mathcal{P}'' by $P v v_1$ to obtain a path cover of G whose set of last vertices is a proper subset of $\text{ter}(\mathcal{P})$, contradicting the choice of \mathcal{P} . If a path $P \in \mathcal{P}''$ ends in v_2 (but none in v), we similarly replace P in \mathcal{P}'' by $P v_2 v_1$ to obtain a contradiction to the minimality of $\text{ter}(\mathcal{P})$. Hence $\text{ter}(\mathcal{P}'') \subseteq \{v_3, \dots, v_m\}$. But now \mathcal{P}'' and the trivial path $\{v_1\}$ together form a path cover of G that contradicts the minimality of $\text{ter}(\mathcal{P})$. \square

As a corollary to Theorem 2.5.1 we obtain a classical result from the theory of partial orders. Recall that a subset of a partially ordered

set (P, \leq) is a *chain* in P if its elements are pairwise comparable; it is an *antichain* if they are pairwise incomparable.

chain
antichain

Corollary 2.5.2. (Dilworth 1950)

In every finite partially ordered set (P, \leq) , the minimum number of chains with union P is equal to the maximum cardinality of an antichain in P .

Proof. If A is an antichain in P of maximum cardinality, then clearly P cannot be covered by fewer than $|A|$ chains. The fact that $|A|$ chains will suffice follows from Theorem 2.5.1 applied to the directed graph on P with the edge set $\{(x, y) \mid x < y\}$. \square

Exercises

1. Let M be a matching in a bipartite graph G . Show that if M is sub-optimal, i.e. contains fewer edges than some other matching in G , then G contains an augmenting path with respect to M . Does this fact generalize to matchings in non-bipartite graphs?
2. Describe an algorithm that finds, as efficiently as possible, a matching of maximum cardinality in any bipartite graph.
3. Show that if there exist injective functions $A \rightarrow B$ and $B \rightarrow A$ between two infinite sets A and B then there exists a bijection $A \rightarrow B$.
4. Derive the marriage theorem from König's theorem.
5. Let G and H be defined as for the third proof of Hall's theorem. Show that $d_H(b) \leq 1$ for every $b \in B$, and deduce the marriage theorem.
- 6.⁺ Find an infinite counterexample to the statement of the marriage theorem.
7. Let k be an integer. Show that any two partitions of a finite set into k -sets admit a common choice of representatives.
8. Let A be a finite set with subsets A_1, \dots, A_n , and let $d_1, \dots, d_n \in \mathbb{N}$. Show that there are disjoint subsets $D_k \subseteq A_k$, with $|D_k| = d_k$ for all $k \leq n$, if and only if

$$\left| \bigcup_{i \in I} A_i \right| \geq \sum_{i \in I} d_i$$

for all $I \subseteq \{1, \dots, n\}$.

- 9.⁺ Prove *Sperner's lemma*: in an n -set X there are never more than $\binom{n}{\lfloor n/2 \rfloor}$ subsets such that none of these contains another.
(Hint. Construct $\binom{n}{\lfloor n/2 \rfloor}$ chains covering the power set lattice of X .)
- 10.⁻ Find a bipartite graph and a set of preferences such that no matching of maximal size is stable and no stable matching has maximal size.

11. Find a non-bipartite graph with a set of preferences that has no stable matching.
12. Show that all stable matchings of a given bipartite graph cover the same vertices. (In particular, they have the same size.)
13. Find a set S for Theorem 2.2.3 when G is a forest.
14. A graph G is called (vertex-) *transitive* if, for any two vertices $v, w \in G$, there is an automorphism of G mapping v to w . Using the observations following the proof of Theorem 2.2.3, show that every transitive connected graph of even order contains a 1-factor.
15. Show that a graph G contains k independent edges if and only if $q(G - S) \leq |S| + |G| - 2k$ for all sets $S \subseteq V(G)$.
16. Find a cubic graph without a 1-factor.
17. Derive the marriage theorem from Tutte's theorem.
18. Disprove the analogue of König's theorem (2.1.1) for non-bipartite graphs, but show that $\mathcal{H} = \{K^2\}$ has the Erdős-Pósa property.
19. For cubic graphs, Lemma 2.3.1 is considerably stronger than the Erdős-Pósa theorem. Extend the lemma to arbitrary multigraphs of minimum degree ≥ 3 , by finding a function $g: \mathbb{N} \rightarrow \mathbb{N}$ such that every multigraph of minimum degree ≥ 3 and order at least $g(k)$ contains k disjoint cycles, for all $k \in \mathbb{N}$. Alternatively, show that no such function g exists.
20. Given a graph G , let $\alpha(G)$ denote the largest size of a set of independent vertices in G . Prove that the vertices of G can be covered by at most $\alpha(G)$ disjoint subgraphs each isomorphic to a cycle or a K^2 or K^1 .
21. Find the error in the following short 'proof' of Theorem 2.4.1. Call a partition *non-trivial* if it has at least two classes and at least one of the classes has more than one element. We show by induction on $|V| + |E|$ that $G = (V, E)$ has k edge-disjoint spanning trees if every non-trivial partition of V into r sets (say) has at least $k(r - 1)$ cross-edges. The induction starts trivially with $G = K^1$ if we allow k copies of K^1 as a family of k edge-disjoint spanning trees of K^1 . We now consider the induction step. If every non-trivial partition of V into r sets (say) has more than $k(r - 1)$ cross-edges, we delete any edge of G and are done by induction. So V has a non-trivial partition $\{V_1, \dots, V_r\}$ with exactly $k(r - 1)$ cross-edges. Assume that $|V_1| \geq 2$. If $G' := G[V_1]$ has k disjoint spanning trees, we may combine these with k disjoint spanning trees that exist in G/V_1 by induction. We may thus assume that G' has no k disjoint spanning trees. Then by induction it has a non-trivial vertex partition $\{V'_1, \dots, V'_s\}$ with fewer than $k(s - 1)$ cross-edges. Then $\{V'_1, \dots, V'_s, V_2, \dots, V_r\}$ is a non-trivial vertex partition of G into $r + s - 1$ sets with fewer than $k(r - 1) + k(s - 1) = k((r + s - 1) - 1)$ cross-edges, a contradiction.
22. Prove the undirected version of the theorem of Gallai & Milgram (without using the directed version).

23. Derive the marriage theorem from the theorem of Gallai & Milgram.
24. Show that a partially ordered set of at least $rs + 1$ elements contains either a chain of size $r + 1$ or an antichain of size $s + 1$.
25. Prove the following dual version of Dilworth's theorem: in every finite partially ordered set (P, \leq) , the minimum number of antichains with union P is equal to the maximum cardinality of a chain in P .
26. Derive König's theorem from Dilworth's theorem.
27. Find a partially ordered set that has no infinite antichain but is not a union of finitely many chains.

Notes

There is a very readable and comprehensive monograph about matching in finite graphs: L. Lovász & M.D. Plummer, *Matching Theory*, Annals of Discrete Math. **29**, North Holland 1986. Another very comprehensive source is A. Schrijver, *Combinatorial optimization*, Springer 2003. All the references for the results in this chapter can be found in these two books.

As we shall see in Chapter 3, König's Theorem of 1931 is no more than the bipartite case of a more general theorem due to Menger, of 1929. At the time, neither of these results was nearly as well known as Hall's marriage theorem, which was proved even later, in 1935. To this day, Hall's theorem remains one of the most applied graph-theoretic results. The first two of our proofs are folklore; the third and its dual (Exercise 5) are due to Kriesell (2005). For background and applications of the stable marriage theorem, see D. Gusfield & R.W. Irving, *The Stable Marriage Problem: Structure and Algorithms*, MIT Press 1989.

Our proof of Tutte's 1-factor theorem is based on a proof by Lovász (1975). Our extension of Tutte's theorem, Theorem 2.2.3 (including the informal discussion following it) is a lean version of a comprehensive structure theorem for matchings, due to Gallai (1964) and Edmonds (1965). See Lovász & Plummer for a detailed statement and discussion of this theorem.

Theorem 2.3.2 is due to P. Erdős & L. Pósa, On independent circuits contained in a graph, *Canad. J. Math.* **17** (1965), 347–352. Our proof is essentially due to M. Simonovits, A new proof and generalization of a theorem of Erdős and Pósa on graphs without $k + 1$ independent circuits, *Acta Sci. Hungar* **18** (1967), 191–206. Calculations such as in Lemma 2.3.1 are standard for proofs where one aims to bound one numerical invariant in terms of another. This book does not emphasize this aspect of graph theory, but it is not atypical.

There is also an analogue of the Erdős-Pósa theorem for directed graphs (with directed cycles), which had long been conjectured but was only recently proved by B. Reed, N. Robertson, P.D. Seymour and R. Thomas, Packing directed circuits, *Combinatorica* **16** (1996), 535–554. Its proof is much more difficult than the undirected case; see Chapter 12.4, and in particular Corollary 12.4.10, for a glimpse of the techniques used.

Theorem 2.4.1 was proved independently by Nash-Williams and by Tutte; both papers are contained in *J. London Math. Soc.* **36** (1961). Theorem 2.4.4

is due to C.St.J.A. Nash-Williams, Decompositions of finite graphs into forests, *J. London Math. Soc.* **39** (1964), 12. Both results can be elegantly expressed and proved in the setting of matroids; see §18 in B. Bollobás, *Combinatorics*, Cambridge University Press 1986.

An interesting vertex analogue of Corollary 2.4.2 is to ask which connectivity forces the existence of k spanning trees T_1, \dots, T_k , all rooted at a given vertex r , such that for every vertex v the k paths $vT_i r$ are independent. For example, if G is a cycle then deleting the edge left or right of r produces two such spanning trees. A. Itai and A. Zehavi, Three tree-paths, *J. Graph Theory* **13** (1989), 175–187, conjectured that $\kappa \geq k$ should suffice. This conjecture has been proved for $k \leq 4$; see S. Curran, O. Lee & X. Yu, Chain decompositions and independent trees in 4-connected graphs, *Proc. 14th Ann. ACM SIAM symposium on Discrete algorithms* (Baltimore 2003), 186–191.

Theorem 2.5.1 is due to T. Gallai & A.N. Milgram, Verallgemeinerung eines graphentheoretischen Satzes von Rédei, *Acta Sci. Math. (Szeged)* **21** (1960), 181–186.

Our definition of k -connectedness, given in Chapter 1.4, is somewhat unintuitive. It does not tell us much about ‘connections’ in a k -connected graph: all it says is that we need at least k vertices to *disconnect* it. The following definition—which, incidentally, implies the one above—might have been more descriptive: ‘a graph is *k-connected* if any two of its vertices can be joined by k independent paths’.

It is one of the classic results of graph theory that these two definitions are in fact equivalent, are dual aspects of the same property. We shall study this theorem of Menger (1927) in some depth in Section 3.3.

In Sections 3.1 and 3.2, we investigate the structure of the 2-connected and the 3-connected graphs. For these small values of k it is still possible to give a simple general description of how these graphs can be constructed.

In Sections 3.4 and 3.5 we look at other concepts of connectedness, more recent than the standard one but no less important: the number of H -paths in G for a subgraph H of G , and the existence of disjoint paths in G linking up specified pairs of vertices.

3.1 2-Connected graphs and subgraphs

A maximal connected subgraph without a cutvertex is called a *block*. Thus, every block of a graph G is either a maximal 2-connected subgraph, or a bridge (with its ends), or an isolated vertex. Conversely, every such subgraph is a block. By their maximality, different blocks of G overlap in at most one vertex, which is then a cutvertex of G . Hence, every edge of G lies in a unique block, and G is the union of its blocks.

block

Cycles and bonds, too, are confined to a single block:

[4.6.3]
[6.5.2]

Lemma 3.1.1.

- (i) *The cycles of G are precisely the cycles of its blocks.*
- (ii) *The bonds of G are precisely the minimal cuts of its blocks.*

Proof. (i) Any cycle in G is a connected subgraph without a cutvertex, and hence lies in some maximal such subgraph. By definition, this is a block of G .

(ii) Consider any cut in G . Let xy be one of its edges, and B the block containing it. By the maximality of B in the definition of a block, G contains no B -path. Hence every x - y path of G lies in B , so those edges of our cut that lie in B separate x from y even in G . Assertion (ii) follows easily by repeated application of this argument. \square

In a sense, blocks are the 2-connected analogues of components, the maximal connected subgraphs of a graph. While the structure of G is determined fully by that of its components, however, it is not captured completely by the structure of its blocks: since the blocks need not be disjoint, the way they intersect defines another structure, giving a coarse picture of G as if viewed from a distance.

The following proposition describes this coarse structure of G as formed by its blocks. Let A denote the set of cutvertices of G , and \mathcal{B} the set of its blocks. We then have a natural bipartite graph on $A \cup \mathcal{B}$ formed by the edges aB with $a \in B$. This *block graph* of G is shown in Figure 3.1.1.

block
graph

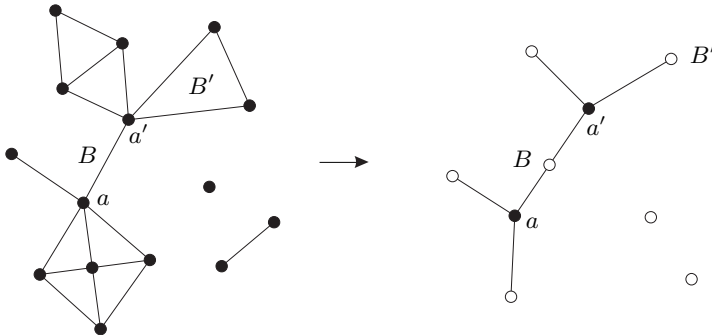


Fig. 3.1.1. A graph and its block graph

Proposition 3.1.2. *The block graph of a connected graph is a tree.*

\square

Proposition 3.1.2 reduces the structure of a given graph to that of its blocks. So what can we say about the blocks themselves? The following proposition gives a simple method by which, in principle, a list of all 2-connected graphs could be compiled:

Proposition 3.1.3. *A graph is 2-connected if and only if it can be constructed from a cycle by successively adding H -paths to graphs H already constructed (Fig. 3.1.2).*

[4.2.6]

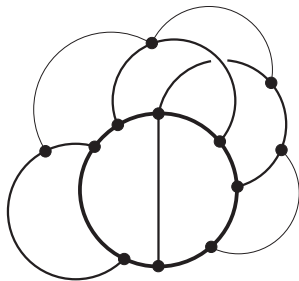


Fig. 3.1.2. The construction of 2-connected graphs

Proof. Clearly, every graph constructed as described is 2-connected. Conversely, let a 2-connected graph G be given. Then G contains a cycle, and hence has a maximal subgraph H constructible as above. Since any edge $xy \in E(G) \setminus E(H)$ with $x, y \in H$ would define an H -path, H is an induced subgraph of G . Thus if $H \neq G$, then by the connectedness of G there is an edge vw with $v \in G - H$ and $w \in H$. As G is 2-connected, $G - w$ contains a v - H path P . Then wvP is an H -path in G , and $H \cup wvP$ is a constructible subgraph of G larger than H . This contradicts the maximality of H . \square

 H

3.2 The structure of 3-connected graphs

In the last section we showed first how every connected graph decomposes canonically into 2-connected subgraphs (and bridges), and how these are arranged in a tree-like way to make up the whole graph. There is a similar canonical decomposition of 2-connected graphs into 3-connected pieces (and cycles), which are again organized in a tree-like way. This non-trivial structure theorem of Tutte is most naturally expressed in terms of *tree-decompositions*, to be introduced in Chapter 12. We therefore omit it here.¹

Instead, we shall describe how every 3-connected graph can be obtained from a K^4 by a succession of elementary operations preserving 3-connectedness. We then prove a deep result of Tutte about the algebraic structure of the cycle space of 3-connected graphs; this will play an important role again in Chapter 4.5.

In Proposition 3.1.3 we saw how every 2-connected graph can be constructed inductively by a sequence of steps starting from a cycle. All

¹ The curious reader may take a glance at Exercise 20 of Chapter 12.

the graphs in the sequence were themselves 2-connected, so the graphs obtainable by this construction method are precisely the 2-connected graphs. Note that the cycles as starting graphs cannot be replaced by a smaller class, because they do not have proper 2-connected subgraphs.

When we try to do the same for 3-connected graphs, we soon notice that both the set of starting graphs and the construction steps required become too complicated. If we base our construction sequences on the minor relation instead of subgraphs, however, it all works smoothly again:

[4.4.3] **Lemma 3.2.1.** *If G is 3-connected and $|G| > 4$, then G has an edge e such that G/e is again 3-connected.*

Proof. Suppose there is no such edge e . Then, for every edge $xy \in G$, the graph G/xy contains a separator S of at most 2 vertices. Since $\kappa(G) \geq 3$, the contracted vertex v_{xy} of G/xy (see Chapter 1.7) lies in S and $|S| = 2$, i.e. G has a vertex $z \notin \{x, y\}$ such that $\{v_{xy}, z\}$ separates G/xy . Then any two vertices separated by $\{v_{xy}, z\}$ in G/xy are separated in G by $T := \{x, y, z\}$. Since no proper subset of T separates G , every vertex in T has a neighbour in every component C of $G - T$.

We choose the edge xy , the vertex z , and the component C so that $|C|$ is as small as possible, and pick a neighbour v of z in C (Fig. 3.2.1). By assumption, G/zv is again not 3-connected, so again there is a vertex w such that $\{z, v, w\}$ separates G , and as before every vertex in $\{z, v, w\}$ has a neighbour in every component of $G - \{z, v, w\}$.

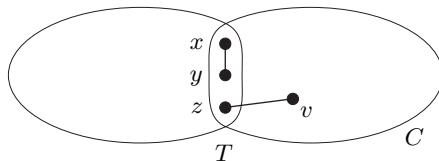


Fig. 3.2.1. Separating vertices in the proof of Lemma 3.2.1

As x and y are adjacent, $G - \{z, v, w\}$ has a component D such that $D \cap \{x, y\} = \emptyset$. Then every neighbour of v in D lies in C (since $v \in C$), so $D \cap C \neq \emptyset$ and hence $D \subsetneq C$ by the choice of D . This contradicts the choice of xy , z and C . \square

Theorem 3.2.2. (Tutte 1961)

A graph G is 3-connected if and only if there exists a sequence G_0, \dots, G_n of graphs with the following properties:

- (i) $G_0 = K^4$ and $G_n = G$;
- (ii) G_{i+1} has an edge xy with $d(x), d(y) \geq 3$ and $G_i = G_{i+1}/xy$, for every $i < n$.

Proof. If G is 3-connected, a sequence as in the theorem exists by Lemma 3.2.1. Note that all the graphs in this sequence are 3-connected.

Conversely, let G_0, \dots, G_n be a sequence of graphs as stated; we show that if $G_i = G_{i+1}/xy$ is 3-connected then so is G_{i+1} , for every $i < n$. Suppose not, let S be a separator of at most 2 vertices in G_{i+1} , and let C_1, C_2 be two components of $G_{i+1} - S$. As x and y are adjacent, we may assume that $\{x, y\} \cap V(C_1) = \emptyset$ (Fig. 3.2.2). Then C_2 contains neither

xy
 S
 C_1, C_2

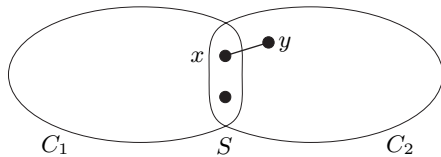


Fig. 3.2.2. The position of $xy \in G_{i+1}$ in the proof of Theorem 3.2.2

both vertices x, y nor a vertex $v \notin \{x, y\}$: otherwise v_{xy} or v would be separated from C_1 in G_i by at most two vertices, a contradiction. But now C_2 contains only one vertex: either x or y . This contradicts our assumption of $d(x), d(y) \geq 3$. \square

Theorem 3.2.2 is the essential core of a result of Tutte known as his *wheel theorem*.² Like Proposition 3.1.3 for 2-connected graphs, it enables us to construct all 3-connected graphs by a simple inductive process depending only on local information: starting with K^4 , we pick a vertex v in a graph constructed already, split it into two adjacent vertices v', v'' , and join these to the former neighbours of v as we please—provided only that v' and v'' each acquire at least 3 incident edges, and that every former neighbour of v becomes adjacent to at least one of v', v'' .

Theorem 3.2.3. (Tutte 1963)

[4.5.2]

The cycle space of a 3-connected graph is generated by its non-separating induced cycles.

Proof. We apply induction on the order of the graph G considered. In K^4 , every cycle is a triangle or (in terms of edges) the symmetric difference of triangles. As these are induced and non-separating, the assertion holds for $|G| = 4$. (1.9.1)

For the induction step, let $e = xy$ be an edge of G for which $G' := G/e$ is again 3-connected; cf. Lemma 3.2.1. Then every edge $e' \in E(G') \setminus E(G)$ is of the form $e' = uv_e$, where at least one of the two edges ux and uy lies in G . We pick one that does (either ux or uy), and identify it notationally with the edge e' ; thus e' now denotes both

$e = xy$
 G'

² Graphs of the form $C^n * K^1$ are called *wheels*; thus, K^4 is the smallest wheel.

wheel

the edge uv_e of G' and one of the two edges ux, uy . In this way we may regard $E(G')$ as a subset of $E(G)$, and $\mathcal{E}(G')$ as a subspace of $\mathcal{E}(G)$; thus all additions of edge sets will take place unambiguously in $\mathcal{E}(G)$.

fundamental triangles

A special role in this proof will be played by the triangles uxy in G that contain the edge e . We shall call these the *fundamental triangles* of G ; they are clearly (induced and) non-separating, as otherwise $\{u, v_e\}$ would separate G' , contradicting its 3-connectedness.

C/e

Now consider an induced cycle $C \subseteq G$ that is not a fundamental triangle. If $e \in C$, then C/e is a cycle in G' . If $e \notin C$, then at most one of x, y lies on C , as otherwise e would be a chord. Then the vertices of C in order also form a cycle in G' (replace x or y by v_e as necessary); this cycle, too, will be denoted by C/e . Thus, for every induced cycle $C \subseteq G$ that is not a fundamental triangle, C/e denotes a unique cycle in G' . However, even in the case of $e \notin C$ the edge set of C/e when viewed as a subset of $E(G)$ need not coincide with $E(C)$, or even form a cycle at all; an example is shown in Figure 3.2.3.

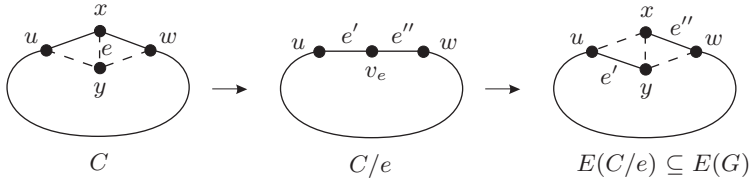


Fig. 3.2.3. One of the four possibilities for $E(C/e)$ when $e \notin C$

basic cycles

C

C'

Let us refer to the non-separating induced cycles in G or G' as *basic cycles*. We thus want to show that every element of $\mathcal{C}(G)$ is a sum of basic cycles in G . Let $C \in \mathcal{C}(G)$ be given. By Proposition 1.9.1 and our observation that fundamental triangles are themselves basic, we may assume that C is an induced cycle but not a fundamental triangle. Hence, $C' := C/e$ is a cycle in G' .

similar

Roughly, our plan is to generate C' from basic cycles in G' by induction, and lift the generators back to basic cycles in G that generate C . Now as we have seen, the edge set C' can differ a little from C , and similarly the basic cycles of G' that generate C' may differ a little from basic cycles in G . To make these differences precise, and to show that they do not really matter, let us call two sets $F, \tilde{F} \in \mathcal{E}(G)$ *similar* if they differ only by fundamental triangles and possibly in e , i.e., if there exists a sum D of fundamental triangles such that

$$F + \tilde{F} + D \in \{\emptyset, \{e\}\}.$$

Clearly, similarity is an equivalence relation.

Instead of generating C from basic cycles, it will be enough to generate a set $\tilde{C} \in \mathcal{C}(G)$ similar to C :

If C is similar to $\tilde{C} \in \mathcal{C}(G)$ and \tilde{C} is a sum of basic cycles in G , then so is C . (1)

For if D is a sum of fundamental triangles such that $C + \tilde{C} + D \in \{\emptyset, \{e\}\}$, then $C + \tilde{C} + D = \emptyset$, because $C + \tilde{C} + D$ lies in $\mathcal{C}(G)$ but $\{e\}$ does not. Hence, as D is a sum of basic cycles, so is $C = \tilde{C} + D$.

Let us begin our proof by noting that

C' is similar to C . (2)

Indeed, if $e \in C$ or neither x nor y lies on C , then C' differs from C exactly in e or not at all. Otherwise, C contains one of the vertices x, y but not the other. Then $v_e \in C'$; let u, w be the two neighbours of v_e on C' , and $e' = uv_e$ and $e'' = v_e w$ its incident edges (as in Fig. 3.2.3). If $e' \notin C$, let D_u be the fundamental triangle uxy ; otherwise put $D_u := \emptyset$. If $e'' \notin C$, let D_w be the fundamental triangle wxy ; otherwise put $D_w := \emptyset$. Then $C + C' + D_u + D_w \in \{\emptyset, \{e\}\}$, completing the proof of (2).

By the induction hypothesis, C' is a sum of basic cycles C'_1, \dots, C'_k in G' . Let us lift these back to G , as follows:

For every $i = 1, \dots, k$ there exists a basic cycle C_i in G that is similar to C'_i . (3)

To prove (3), we shall choose the C_i so that $C_i/e = C'_i$; these will be similar to the C'_i as in (2). If $v_e \notin C'_i$ then this holds with $C_i := C'_i$, so we assume that $v_e \in C'_i$. Let u and w be the two neighbours of v_e on C'_i , and let P be the u - w path in C'_i avoiding v_e (Fig. 3.2.4). Then $P \subseteq G$.

u, w
 P

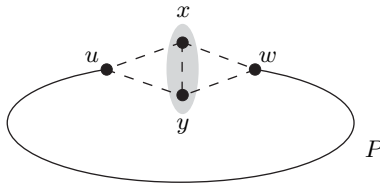


Fig. 3.2.4. The search for a basic cycle C_i with $C_i/e = C'_i$

We first assume that $\{ux, uy, wx, wy\} \subseteq E(G)$, and consider (as candidates for C_i) the cycles $C_x := uPwxu$ and $C_y := uPwyu$. Both are induced cycles in G (because C'_i is induced in G'), and clearly $C_x/e = C'_i = C_y/e$. Moreover, neither of these cycles separates two vertices of $G - (V(P) \cup \{x, y\})$ in G , since C'_i does not separate such vertices in G' . Thus, if C_x (say) is a separating cycle in G , then one of the

C_x, C_y

components of $G - C_x$ consists just of y . Likewise, if C_y separates G then one of the arising components contains only x . However, this cannot happen for both C_x and C_y at once: otherwise $N_G(\{x, y\}) \subseteq V(P)$ and hence $N_G(\{x, y\}) = \{u, w\}$ (since C'_i has no chord), which contradicts $\kappa(G) \geq 3$. Hence, at least one of C_x, C_y is a basic cycle in G , and we choose this as C_i .

It remains to consider the case that $\{ux, uy, wx, wy\} \not\subseteq E(G)$, say $ux \notin E(G)$. Using the 3-connectedness of G as above, we see that either $uPwyu$ or $uPwxyu$ is a basic cycle in G (which we choose as C_i), according as wy is an edge of G or not. This completes the proof of (3).

By (3), $\tilde{C} := C_1 + \dots + C_k$ is similar to $C' = C'_1 + \dots + C'_k$, which in turn is similar to C by (2). By (1), this completes the proof. \square

3.3 Menger's theorem

The following theorem is one of the cornerstones of graph theory.

Theorem 3.3.1. (Menger 1927)

Let $G = (V, E)$ be a graph and $A, B \subseteq V$. Then the minimum number of vertices separating A from B in G is equal to the maximum number of disjoint A – B paths in G .

We offer three proofs. Whenever G, A, B are given as in the theorem, we denote by $k = k(G, A, B)$ the minimum number of vertices separating A from B in G . Clearly, G cannot contain more than k disjoint A – B paths; our task will be to show that k such paths exist.

First proof. We apply induction on $\|G\|$. If G has no edge, then $|A \cap B| = k$ and we have k trivial A – B paths. So we assume that G has an edge $e = xy$. If G has no k disjoint A – B paths, then neither does G/e ; here, we count the contracted vertex v_e as an element of A (resp. B) in G/e if in G at least one of x, y lies in A (resp. B). By the induction hypothesis, G/e contains an A – B separator Y of fewer than k vertices. Among these must be the vertex v_e , since otherwise $Y \subseteq V$ would be an A – B separator in G . Then $X := (Y \setminus \{v_e\}) \cup \{x, y\}$ is an A – B separator in G of exactly k vertices.

We now consider the graph $G - e$. Since $x, y \in X$, every A – X separator in $G - e$ is also an A – B separator in G and hence contains at least k vertices. So by induction there are k disjoint A – X paths in $G - e$, and similarly there are k disjoint X – B paths in $G - e$. As X separates A from B , these two path systems do not meet outside X , and can thus be combined to k disjoint A – B paths. \square

Let \mathcal{P} be a set of disjoint A – B paths, and let \mathcal{Q} be another such set. We say that \mathcal{Q} *exceeds* \mathcal{P} if the set of vertices in A that lie on a path in \mathcal{P} is a proper subset of the set of vertices in A that lie on a path in \mathcal{Q} , and likewise for B . Then, in particular, $|\mathcal{Q}| \geq |\mathcal{P}| + 1$.

exceeds

Second proof. We prove the following stronger statement:

If \mathcal{P} is any set of fewer than k disjoint A – B paths in G , then G contains a set of $|\mathcal{P}| + 1$ disjoint A – B paths exceeding \mathcal{P} .

Keeping G and A fixed, we let B vary and apply induction on $|\bigcup \mathcal{P}|$. Let R be an A – B path that avoids the (fewer than k) vertices of B that lie on a path in \mathcal{P} . If R avoids all the paths in \mathcal{P} , then $\mathcal{P} \cup \{R\}$ exceeds \mathcal{P} , as desired. (This will happen when $\mathcal{P} = \emptyset$, so the induction starts.) If not, let x be the last vertex of R that lies on some $P \in \mathcal{P}$. Put $B' := B \cup V(xP \cup xR)$ and $\mathcal{P}' := (\mathcal{P} \setminus \{P\}) \cup \{xP\}$ (Fig. 3.3.1). Then $|\mathcal{P}'| = |\mathcal{P}|$ (but $|\bigcup \mathcal{P}'| < |\bigcup \mathcal{P}|$) and $k(G, A, B') \geq k(G, A, B)$, so by the induction hypothesis there is a set \mathcal{Q}' of $|\mathcal{P}'| + 1$ disjoint A – B' paths exceeding \mathcal{P}' . Then \mathcal{Q}' contains a path Q ending in x , and a unique path Q' whose last vertex y is not among the last vertices of the paths in \mathcal{P}' . If $y \notin xP$, we let \mathcal{Q} be obtained from \mathcal{Q}' by adding xP to Q , and adding yR to Q' if $y \notin B$. Otherwise $y \in xP$, and we let \mathcal{Q} be obtained from \mathcal{Q}' by adding xR to Q and adding yP to Q' . In both cases \mathcal{Q} exceeds \mathcal{P} , as desired. \square

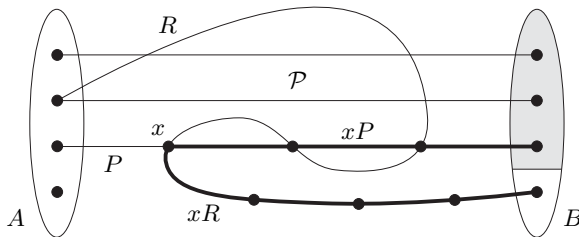


Fig. 3.3.1. Paths in the second proof of Menger's theorem

Applied to a bipartite graph, Menger's theorem specializes to the assertion of König's theorem (2.1.1). For our third proof, we shall adapt the alternating path proof of König's theorem to the more general set-up of Theorem 3.3.1. Let again G, A, B be given, and let \mathcal{P} be a set of disjoint A – B paths in G . Let us say that an A – B separator $X \subseteq V$ lies *on* \mathcal{P} if it consists of a choice of exactly one vertex from each path in \mathcal{P} . If we can find such a separator X , then clearly $k \leq |X| = |\mathcal{P}|$, and Menger's theorem will be proved.

 \mathcal{P}

on

Put

$$V[\mathcal{P}] := \bigcup \{V(P) \mid P \in \mathcal{P}\}$$

$$E[\mathcal{P}] := \bigcup \{E(P) \mid P \in \mathcal{P}\}.$$

W, x_i, e_i

alternating
walk

Let a walk $W = x_0 e_0 x_1 e_1 \dots e_{n-1} x_n$ in G with $e_i \neq e_j$ for $i \neq j$ be said to *alternate* with respect to \mathcal{P} (Fig. 3.3.2) if it starts in $A \setminus V[\mathcal{P}]$ and the following three conditions hold for all $i < n$ (with $e_{-1} := e_0$ in (iii)):

- (i) if $e_i = e \in E[\mathcal{P}]$, then W traverses the edge e backwards, i.e. $x_{i+1} \in P\hat{x}_i$ for some $P \in \mathcal{P}$;
- (ii) if $x_i = x_j$ with $i \neq j$, then $x_i \in V[\mathcal{P}]$;
- (iii) if $x_i \in V[\mathcal{P}]$, then $\{e_{i-1}, e_i\} \cap E[\mathcal{P}] \neq \emptyset$.

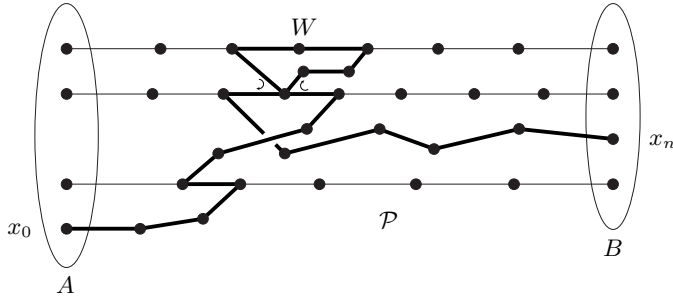


Fig. 3.3.2. An alternating walk from A to B

Note that, by (ii), any vertex outside $V[\mathcal{P}]$ occurs at most once on W . And since the edges e_i of W are all distinct, (iii) implies that any vertex $v \in V[\mathcal{P}]$ occurs at most twice on W . For $v \neq x_n$, this can happen in exactly the following two ways. If $x_i = x_j$ with $0 < i < j < n$, then

$$\begin{aligned} &\text{either } e_{i-1}, e_j \in E[\mathcal{P}] \text{ and } e_i, e_{j-1} \notin E[\mathcal{P}] \\ &\text{or } e_i, e_{j-1} \in E[\mathcal{P}] \text{ and } e_{i-1}, e_j \notin E[\mathcal{P}]. \end{aligned}$$

Unless otherwise stated, any use of the word ‘alternate’ below will refer to our fixed path system \mathcal{P} .

[8.4.5]

Lemma 3.3.2. *If an alternating walk W as above ends in $B \setminus V[\mathcal{P}]$, then G contains a set of disjoint A – B paths exceeding \mathcal{P} .*

Proof. We may assume that W has only its first vertex in $A \setminus V[\mathcal{P}]$ and only its last vertex in $B \setminus V[\mathcal{P}]$. Let H be the graph on $V(G)$ whose edge set is the symmetric difference of $E[\mathcal{P}]$ with $\{e_0, \dots, e_{n-1}\}$. In H , the ends of the paths in \mathcal{P} and of W have degree 1 (or 0, if the path or W is trivial), and all other vertices have degree 0 or 2.

Similarly, for every $b \in (B \cap V[\mathcal{P}]) \cup \{x_n\}$ there is an A - B path in H that ends in b . The set of A - B paths in H therefore exceeds \mathcal{P} . \square

[8.4.5]

 A_1, A_2

B_1, B_2

 x_P

X

 Q

\mathcal{P}'

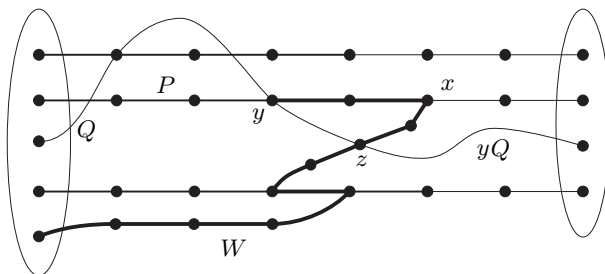
 y, P, x 

Fig. 3.3.3. Alternating walks in the proof of Lemma 3.3.3.

W not the first vertex of P , and so there is an alternating walk W ending at x . Then $W \cup xPyQ$ is a walk from A_2 to B (Fig. 3.3.3). If this walk alternates and ends in B_2 , we have our desired contradiction.

x', W' How could $W \cup xPyQ$ fail to alternate? For example, W might already use an edge of xPy . But if x' is the first vertex of W on xPy , then $W' := Wx'Py$ is an alternating walk from A_2 to y . (By Wx' we mean the initial segment of W ending at the first occurrence of x' on W ; from there, W' follows P back to y .) Even our new walk $W'yQ$ need not yet alternate: W' might still meet $\hat{y}Q$. By definition of \mathcal{P}' and W , however, and the choice of y on Q , we have

$$V(W') \cap V[\mathcal{P}] \subseteq V[\mathcal{P}'] \quad \text{and} \quad V(\hat{y}Q) \cap V[\mathcal{P}'] = \emptyset.$$

Thus, W' and $\hat{y}Q$ can meet only outside \mathcal{P} .

z
 W'' If W' does indeed meet $\hat{y}Q$, we let z be the first vertex of W' on $\hat{y}Q$ and set $W'' := W'zQ$. Otherwise we set $W'' := W' \cup yQ$. In both cases W'' alternates with respect to \mathcal{P}' , because W' does and $\hat{y}Q$ avoids $V[\mathcal{P}']$. (W'' satisfies condition (iii) at y in the second case even if y occurs twice on W' , because W'' then contains the entire walk W' and not just its initial segment $W'y$.) By definition of \mathcal{P}' , therefore, W'' avoids $V[\mathcal{P}] \setminus V[\mathcal{P}']$. Thus W'' also alternates with respect to \mathcal{P} and ends in B_2 , contrary to our assumptions. \square

Third proof of Menger's theorem. Let \mathcal{P} contain as many disjoint A – B paths in G as possible. Then by Lemma 3.3.2, no alternating walk ends in $B \setminus V[\mathcal{P}]$. By Lemma 3.3.3, this implies that G has an A – B separator X on \mathcal{P} , giving $k \leq |X| = |\mathcal{P}|$ as desired. \square

fan A set of a – B paths is called an a – B *fan* if any two of the paths have only a in common.

[10.1.2] **Corollary 3.3.4.** *For $B \subseteq V$ and $a \in V \setminus B$, the minimum number of vertices $\neq a$ separating a from B in G is equal to the maximum number of paths forming an a – B fan in G .*

Proof. Apply Theorem 3.3.1 with $A := N(a)$. \square

Corollary 3.3.5. *Let a and b be two distinct vertices of G .*

- (i) *If $ab \notin E$, then the minimum number of vertices $\neq a, b$ separating a from b in G is equal to the maximum number of independent a – b paths in G .*
- (ii) *The minimum number of edges separating a from b in G is equal to the maximum number of edge-disjoint a – b paths in G .*

Proof. (i) Apply Theorem 3.3.1 with $A := N(a)$ and $B := N(b)$.

(ii) Apply Theorem 3.3.1 to the line graph of G , with $A := E(a)$ and $B := E(b)$. \square

Theorem 3.3.6. (Global Version of Menger's Theorem)

[4.2.7]
[6.6.1]
[9.4.2]

- (i) A graph is k -connected if and only if it contains k independent paths between any two vertices.
- (ii) A graph is k -edge-connected if and only if it contains k edge-disjoint paths between any two vertices.

Proof. (i) If a graph G contains k independent paths between any two vertices, then $|G| > k$ and G cannot be separated by fewer than k vertices; thus, G is k -connected.

Conversely, suppose that G is k -connected (and, in particular, has more than k vertices) but contains vertices a, b not linked by k independent paths. By Corollary 3.3.5 (i), a and b are adjacent; let $G' := G - ab$. Then G' contains at most $k - 2$ independent a - b paths. By Corollary 3.3.5 (i), we can separate a and b in G' by a set X of at most $k - 2$ vertices. As $|G| > k$, there is at least one further vertex $v \notin X \cup \{a, b\}$ in G . Now X separates v in G' from either a or b —say, from a . But then $X \cup \{b\}$ is a set of at most $k - 1$ vertices separating v from a in G , contradicting the k -connectedness of G .

(ii) follows straight from Corollary 3.3.5 (ii). \square

a, b
 G'
 X
 v

3.4 Mader's theorem

In analogy to Menger's theorem we may consider the following question: given a graph G with an induced subgraph H , up to how many independent H -paths can we find in G ?

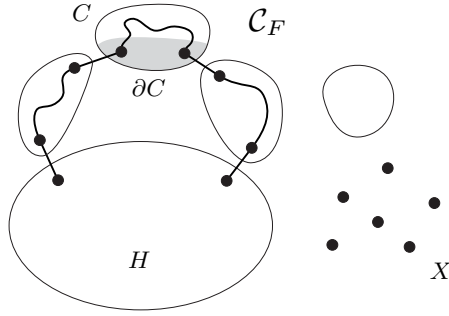
In this section, we present without proof a deep theorem of Mader, which solves the above problem in a fashion similar to Menger's theorem. Again, the theorem says that an upper bound on the number of such paths that arises naturally from the size of certain separators is indeed attained by some suitable set of paths.

What could such an upper bound look like? Clearly, if $X \subseteq V(G - H)$ and $F \subseteq E(G - H)$ are such that every H -path in G has a vertex or an edge in $X \cup F$, then G cannot contain more than $|X \cup F|$ independent H -paths. Hence, the least cardinality of such a set $X \cup F$ is a natural upper bound for the maximum number of independent H -paths. (Note that every H -path meets $G - H$, because H is induced in G and edges of H do not count as H -paths.)

X
 F

In contrast to Menger's theorem, this bound can still be improved. The minimality of $|X \cup F|$ implies that no edge in F has an end in X : otherwise this edge would not be needed in the separator. Let $Y := V(G - H) \setminus X$, and denote by \mathcal{C}_F the set of components of the graph (Y, F) . Since every H -path avoiding X contains an edge from F , it has

\mathcal{C}_F

Fig. 3.4.1. An H -path in $G - X$

∂C at least two vertices in ∂C for some $C \in \mathcal{C}_F$, where ∂C denotes the set of vertices in C with a neighbour in $G - X - C$ (Fig. 3.4.1). The number of independent H -paths in G is therefore bounded above by

$$M_G(H) \quad M_G(H) := \min \left(|X| + \sum_{C \in \mathcal{C}_F} \left\lfloor \frac{1}{2} |\partial C| \right\rfloor \right),$$

X where the minimum is taken over all X and F as described above: $X \subseteq V(G - H)$ and $F \subseteq E(G - H - X)$ such that every H -path in G has a vertex or an edge in $X \cup F$.

Now Mader's theorem says that this upper bound is always attained by some set of independent H -paths:

Theorem 3.4.1. (Mader 1978)

Given a graph G with an induced subgraph H , there are always $M_G(H)$ independent H -paths in G .

In order to obtain direct analogues to the vertex and edge version of Menger's theorem, let us consider the two special cases of the above problem where either F or X is required to be empty. Given an induced subgraph $H \subseteq G$, we denote by $\kappa_G(H)$ the least cardinality of a vertex set $X \subseteq V(G - H)$ that meets every H -path in G . Similarly, we let $\lambda_G(H)$ denote the least cardinality of an edge set $F \subseteq E(G)$ that meets every H -path in G .

Corollary 3.4.2. Given a graph G with an induced subgraph H , there are at least $\frac{1}{2}\kappa_G(H)$ independent H -paths and at least $\frac{1}{2}\lambda_G(H)$ edge-disjoint H -paths in G .

k *Proof.* To prove the first assertion, let k be the maximum number of independent H -paths in G . By Theorem 3.4.1, there are sets $X \subseteq V(G - H)$ and $F \subseteq E(G - H - X)$ with

$$k = |X| + \sum_{C \in \mathcal{C}_F} \left\lfloor \frac{1}{2} |\partial C| \right\rfloor$$

such that every H -path in G has a vertex in X or an edge in F . For every $C \in \mathcal{C}_F$ with $\partial C \neq \emptyset$, pick a vertex $v \in \partial C$ and let $Y_C := \partial C \setminus \{v\}$; if $\partial C = \emptyset$, let $Y_C := \emptyset$. Then $\lfloor \frac{1}{2} |\partial C| \rfloor \geq \frac{1}{2} |Y_C|$ for all $C \in \mathcal{C}_F$. Moreover, for $Y := \bigcup_{C \in \mathcal{C}_F} Y_C$ every H -path has a vertex in $X \cup Y$. Hence

Y

$$k \geq |X| + \sum_{C \in \mathcal{C}_F} \frac{1}{2} |Y_C| \geq \frac{1}{2} |X \cup Y| \geq \frac{1}{2} \kappa_G(H)$$

as claimed.

The second assertion follows from the first by considering the line graph of G (Exercise 18). \square

It may come as a surprise to see that the bounds in Corollary 3.4.2 are best possible (as general bounds): one can find examples for G and H where G contains no more than $\frac{1}{2} \kappa_G(H)$ independent H -paths or no more than $\frac{1}{2} \lambda_G(H)$ edge-disjoint H -paths (Exercises 19 and 20).

3.5 Linking pairs of vertices

Let G be a graph, and let $X \subseteq V(G)$ be a set of vertices. We call X *linked* in G if whenever we pick distinct vertices $s_1, \dots, s_\ell, t_1, \dots, t_\ell$ in X we can find disjoint paths P_1, \dots, P_ℓ in G such that each P_i links s_i to t_i and has no inner vertex in X . Thus, unlike in Menger's theorem, we are not merely asking for disjoint paths between two sets of vertices: we insist that each of these paths shall link a specified pair of endvertices.

linked

If $|G| \geq 2k$ and every set of at most $2k$ vertices is linked in G , then G is *k-linked*. As is easily checked, this is equivalent to requiring that disjoint paths $P_i = s_i \dots t_i$ exist for every choice of exactly $2k$ vertices $s_1, \dots, s_k, t_1, \dots, t_k$. In practice, the latter is easier to prove, because we need not worry about inner vertices in X .

k-linked

Clearly, every k -linked graph is k -connected. The converse, however, seems far from true: being k -linked is clearly a much stronger property than k -connectedness. Still, we shall prove in this section that we can force a graph to be k -linked by assuming that it is $f(k)$ -connected, for some function $f: \mathbb{N} \rightarrow \mathbb{N}$. We first give a nice and simple proof that such a function f exists at all. In the remainder of the section we then prove that f can even be chosen linear.

The basic idea in the simple proof is as follows. If we can prove that G contains a subdivision K of a large complete graph, we can use Menger's theorem to link the vertices of X disjointly to branch vertices of K , and then hope to pair them up as desired through the subdivided edges of K . This requires, of course, that our paths do not hit too many of the subdivided edges before reaching the branch vertices of K .

To show that K exists is a lemma which more properly belongs in Chapter 7, and we shall derive an improved version there from the

linearity theorem (3.5.3) proved later in this section. Instead of assuming high connectivity, it suffices that G has large enough average degree:

Lemma 3.5.1. *There is a function $h: \mathbb{N} \rightarrow \mathbb{N}$ such that every graph of average degree at least $h(r)$ contains K^r as a topological minor, for every $r \in \mathbb{N}$.*

(1.2.2) *Proof.* For $r \leq 2$, the assertion holds with $h(r) = 1$; we now assume that
(1.3.1) $r \geq 3$. We show by induction on $m = r, \dots, \binom{r}{2}$ that every graph G with average degree $d(G) \geq 2^m$ has a topological minor X with r vertices and m edges; for $m = \binom{r}{2}$ this implies the assertion with $h(r) = 2^{\binom{r}{2}}$.

If $m = r$ then, by Propositions 1.2.2 and 1.3.1, G contains a cycle of length at least $\varepsilon(G) + 1 \geq 2^{r-1} + 1 \geq r + 1$, and the assertion follows with $X = C^r$.

Now let $r < m \leq \binom{r}{2}$, and assume the assertion holds for smaller m . Let G with $d(G) \geq 2^m$ be given; thus, $\varepsilon(G) \geq 2^{m-1}$. Since G has a component C with $\varepsilon(C) \geq \varepsilon(G)$, we may assume that G is connected. Consider a maximal set $U \subseteq V(G)$ such that U is connected in G and $\varepsilon(G/U) \geq 2^{m-1}$; such a set U exists, because G itself has the form G/U with $|U| = 1$. Since G is connected, we have $N(U) \neq \emptyset$.

Let $H := G[N(U)]$. If H has a vertex v of degree $d_H(v) < 2^{m-1}$, we may add it to U and obtain a contradiction to the maximality of U : when we contract the edge vv_U in G/U , we lose one vertex and $d_H(v) + 1 \leq 2^{m-1}$ edges, so ε will still be at least 2^{m-1} . Therefore $d(H) \geq \delta(H) \geq 2^{m-1}$. By the induction hypothesis, H contains a TY with $|Y| = r$ and $\|Y\| = m - 1$. Let x, y be two branch vertices of this TY that are non-adjacent in Y . Since x and y lie in $N(U)$ and U is connected in G , G contains an x - y path whose inner vertices lie in U . Adding this path to the TY , we obtain the desired TX . \square

Theorem 3.5.2. (Jung 1970; Larman & Mani 1970)

There is a function $f: \mathbb{N} \rightarrow \mathbb{N}$ such that every $f(k)$ -connected graph is k -linked, for all $k \in \mathbb{N}$.

(3.3.1) *Proof.* We prove the assertion for $f(k) = h(3k) + 2k$, where h is a function as in Lemma 3.5.1. Let G be an $f(k)$ -connected graph. Then $d(G) \geq \delta(G) \geq \kappa(G) \geq h(3k)$; choose $K = TK^{3k} \subseteq G$ as in Lemma 3.5.1, and let U denote its set of branch vertices.

s_i, t_i For the proof that G is k -linked, let distinct vertices s_1, \dots, s_k and t_1, \dots, t_k be given. By definition of $f(k)$, we have $\kappa(G) \geq 2k$. Hence by Menger's theorem (3.3.1), G contains disjoint paths P_1, \dots, P_k , Q_1, \dots, Q_k , such that each P_i starts in s_i , each Q_i starts in t_i , and all these paths end in U but have no inner vertices in U . Let the set \mathcal{P} of these paths be chosen so that their total number of edges outside $E(K)$ is as small as possible.

Let u_1, \dots, u_k be those k vertices in U that are not an end of a path in \mathcal{P} . For each $i = 1, \dots, k$, let L_i be the U -path in K (i.e., the subdivided edge of the K^{3k}) from u_i to the end of P_i in U , and let v_i be the first vertex of L_i on any path $P \in \mathcal{P}$. By definition of \mathcal{P} , P has no more edges outside $E(K)$ than $Pv_iL_iu_i$ does, so $v_iP = v_iL_i$ and hence $P = P_i$ (Fig. 3.5.1). Similarly, if M_i denotes the U -path in K from u_i to the end of Q_i in U , and w_i denotes the first vertex of M_i on any path in \mathcal{P} , then this path is Q_i . Then the paths $s_iP_iv_iL_iu_iM_iw_iQ_it_i$ are disjoint for different i and show that G is k -linked. \square

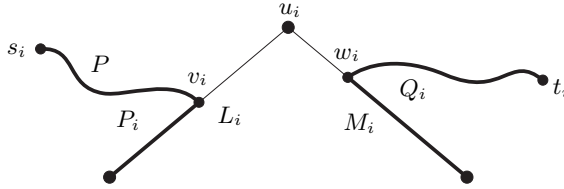


Fig. 3.5.1. Constructing an s_i - t_i path via u_i

The proof of Theorem 3.5.2 yields only an exponential upper bound for the function $f(k)$. As $2\varepsilon(G) \geq \delta(G) \geq \kappa(G)$, the following result implies the linear bound of $f(k) = 16k$:

Theorem 3.5.3. (Thomas & Wollan 2005)

[7.2.1]

Let G be a graph and $k \in \mathbb{N}$. If G is $2k$ -connected and $\varepsilon(G) \geq 8k$, then G is k -linked.

We begin our proof of Theorem 3.5.3 with a lemma.

Lemma 3.5.4. If $\delta(G) \geq 8k$ and $|G| \leq 16k$, then G has a k -linked subgraph.

Proof. If G itself is k -linked there is nothing to show, so suppose not. Then we can find a set X of $2k$ vertices $s_1, \dots, s_k, t_1, \dots, t_k$ that cannot be linked in G by disjoint paths $P_i = s_i \dots t_i$. Let \mathcal{P} be a set of as many such paths as possible, but all of length at most 7. If there are several such sets \mathcal{P} , we choose one with $|\bigcup \mathcal{P}|$ minimum. We may assume that \mathcal{P} contains no path from s_1 to t_1 . Let J be the subgraph of G induced by X and all the vertices on the paths in \mathcal{P} , and let $H := G - J$.

X
 \mathcal{P}
 s_1, t_1
 J, H

Note that each vertex $v \in H$ has at most three neighbours on any given $P_i \in \mathcal{P}$: if it had four, then replacing the segment uP_iw between its first and its last neighbour on P_i by the path uvw would reduce $|\bigcup \mathcal{P}|$ and thus contradict our choice of \mathcal{P} . Moreover, v is not adjacent to both s_i and t_i whenever $s_i, t_i \notin \bigcup \mathcal{P}$, by the maximality of \mathcal{P} . Thus if $|\mathcal{P}| = h$, then v has at most $3h + (2k - 2h)/2 \leq 3k$ neighbours in J . As $\delta(G) \geq 8k$

and $|G| \leq 16k$ by assumption, while $|X| = 2k$, we deduce that

$$\delta(H) \geq 5k \quad \text{and} \quad |H| \leq 14k. \quad (1)$$

Our next aim is to show that H is disconnected. Since each of the paths in \mathcal{P} has at most eight vertices, we have $|J - \{s_1, t_1\}| \leq 8(k-1)$. Therefore both s_1 and t_1 have neighbours in H . Let $S \subseteq V(H)$ be the set of vertices at distance at most 2 (measured in H) from a neighbour of s_1 in H , and let $T \subseteq V(H)$ be the corresponding set for t_1 . Since $G - \bigcup \mathcal{P}$ contains no s_1 - t_1 path of length at most 7, we have $S \cap T = \emptyset$ and there is no S - T edge in H . To prove that H is disconnected, it thus suffices to show that $V(H) = S \cup T$. Pick a neighbour $s \in S$ of s_1 , and a neighbour $t \in T$ of t_1 . Then for any vertex $v \in H - (S \cup T)$ the sets $N_H(s)$, $N_H(t)$ and $N_H(v)$ are disjoint and each have size at least $5k$, contradicting (1).

So H is disconnected; let C be its smallest component. By (1),

$$2\delta(C) \geq 2\delta(H) \geq 7k + 3k \geq \frac{1}{2}|H| + 3k \geq |C| + 3k. \quad (2)$$

We complete the proof by showing that C is k -linked. As $\delta(C) \geq 5k$, we have $|C| \geq 2k$. Let Y be a set of at most $2k$ vertices in C . By (2), every two vertices in Y have at least $3k$ common neighbours, at least k of which lie outside Y . We can therefore link any desired $\ell \leq k$ pairs of vertices in Y inductively by paths of length 2 whose inner vertex lies outside Y . \square

Before we launch into the proof of Theorem 3.5.3, let us look at its main ideas. To prove that G is k -linked, we have to consider a given set X of up to $2k$ vertices and show that X is linked in G . Ideally, we would like to use Lemma 3.5.4 to find a linked subgraph L somewhere in G , and then use our assumption of $\kappa(G) \geq 2k$ to obtain a set of $|X|$ disjoint X - L paths by Menger's theorem (3.3.1). Then X could be linked via these paths and L , completing the proof.

Unfortunately, we cannot expect to find a subgraph H such that $\delta(H) \geq 8k$ and $|H| \leq 16k$ (in which L could be found by Lemma 3.5.4); cf. Corollary 11.2.3. However, it is not too difficult to find a minor $H \preceq G$ that has such a subgraph (Ex. 22, Ch. 7), even so that the vertices of X come to lie in distinct branch sets of H . We may then regard X as a subset of $V(H)$, and Lemma 3.5.4 provides us with a linked subgraph L of H . The only problem now is that H need no longer be $2k$ -connected, that is, our assumption of $\kappa(G) \geq 2k$ will not ensure that we can link X to L by $|X|$ disjoint paths in H .

And here comes the clever bit of the proof: it relaxes the assumption of $\kappa \geq 2k$ to a weaker assumption that does get passed on to H . This weaker assumption is that *if* we can separate X from some other

subgraph by fewer than $|X|$ vertices, then this other part must be ‘light’: roughly, its own value of ε must not exceed $8k$. Now if we fail to link X to L by $|X|$ disjoint paths, then H has such a separation $\{A, B\}$, with $X \subseteq A$ and $L \subseteq B$ and such that $|A \cap B| < |X|$. If we choose this with $|A \cap B|$ minimum, then by Menger’s theorem we can link $A \cap B$ to L in $H[B]$ by $|A \cap B|$ disjoint paths. We may then continue our proof inside $H[A]$, whose value of ε is still as big as before, because the B -part of H was ‘light’. In fact, we may even turn $A \cap B$ into a complete subgraph of $H[A]$, because such new edges, if used by our linking paths, can be replaced by paths through B and L . This helps ensure that we do not in $H[A]$ have new separations of order less than $|X|$ that split a ‘heavy’ part away from X . Hence, both our inductive assumptions—the value of $\varepsilon \geq 8k$ and the fact that small separators can only split light parts away from X —hold for $H[A]$ because they did in H . This will complete the inductive proof.

Given $k \in \mathbb{N}$, a graph G , and $A, B, X \subseteq V(G)$, call the ordered pair (A, B) an *X -separation* of G if $\{A, B\}$ is a proper separation of G of order at most $|X|$ and $X \subseteq A$. An X -separation (A, B) is *small* if $|A \cap B| < |X|$, and *linked* if $A \cap B$ is linked in $G[B]$.

Call a set $U \subseteq V(G)$ *light* in G if $\|U\|^+ \leq 8k|U|$, where $\|U\|^+$ denotes the number of edges of G with at least one end in U . A set of vertices is *heavy* if it is not light.

Proof of Theorem 3.5.3. We shall prove the following, for fixed $k \in \mathbb{N}$:

Let $G = (V, E)$ be a graph and $X \subseteq V$ a set of at most $2k$ vertices. If $V \setminus X$ is heavy and for every small X -separation (A, B) the set $B \setminus A$ is light, then X is linked in G . (*)

To see that (*) implies the theorem, assume that $\kappa(G) \geq 2k$ and $\varepsilon(G) \geq 8k$, and let X be a set of exactly $2k$ vertices. Then G has no small X -separation. And $V \setminus X$ is heavy, since

$$\|V \setminus X\|^+ \geq \|G\| - \binom{2k}{2} \geq 8k|V| - \binom{2k}{2} > 8k|V \setminus X|.$$

By (*), X is linked in G , completing the proof that G is k -linked.

We prove (*) by induction on $|G|$, and for each value of $|G|$ by induction on $\|V \setminus X\|^+$. If $|G| = 1$ then X is linked in G . For the induction step, let G and X be given as in (*). We first prove the following:

We may assume that G has no linked X -separation. (1)

For our proof of (1), suppose that G has a linked X -separation (A, B) . Let us choose one with A minimal, and put $S := A \cap B$.

We first consider the case that $|S| = |X|$. If $G[A]$ contains $|X|$ disjoint X - S paths, then X is linked in G because (A, B) is linked, completing the proof of (*). If not, then by Menger's theorem (3.3.1) $G[A]$ has a small X -separation (A', B') such that $B' \supseteq S$. If we choose this with $|A' \cap B'|$ minimum, we can link $A' \cap B'$ to S in $G[B']$ by $|A' \cap B'|$ disjoint paths, again by Menger's theorem. But then $(A', B' \cup B)$ is a linked X -separation of G that contradicts the choice of (A, B) .

So $|S| < |X|$. Let G' be obtained from $G[A]$ by adding any missing edges on S , so that $G'[S]$ is a complete subgraph of G' . As (A, B) is now a small X -separation, our assumption in (*) says that $B \setminus A$ is light in G . Thus, G' arises from G by deleting $|B \setminus A|$ vertices outside X and at most $8k|B \setminus A|$ edges, and possibly adding some edges. As $V \setminus X$ is heavy in G , this implies that

$$A \setminus X \text{ is heavy in } G'.$$

In order to be able to apply the induction hypothesis to G' , let us show next that for every small X -separation (A', B') of G' the set $B' \setminus A'$ is light in G' . Suppose not, and choose a counterexample (A', B') with B' minimal. As $G'[S]$ is complete, we have $S \subseteq A'$ or $S \subseteq B'$.

If $S \subseteq A'$ then $B' \cap B \subseteq S \subseteq A'$, so $(A' \cup B, B')$ is a small X -separation of G . Moreover,

$$B' \setminus (A' \cup B) = B' \setminus A',$$

and no edge of $G' - E$ is incident with this set (Fig 3.5.2). Our assumption that this set is heavy in G' , by the choice of (A', B') , therefore implies that it is heavy also in G . As $(A' \cup B, B')$ is a small X -separation of G , this contradicts our assumptions in (*).

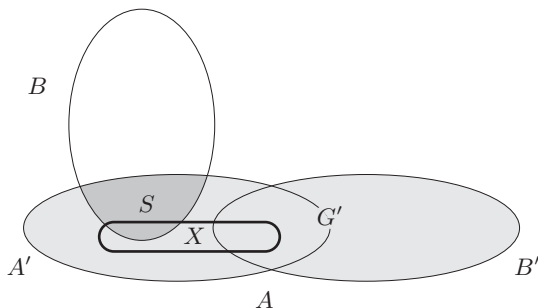


Fig. 3.5.2. If $S \subseteq A'$, then $(A' \cup B, B')$ is an X -separation of G

Hence $S \subseteq B'$. By our choice of (A', B') , the graph $G'' := G'[B']$ satisfies the premise of (*) for $X'' := A' \cap B'$. By the induction hypothesis, X'' is linked in G'' . But then X'' is also linked in $G[B' \cup B]$:

as S was linked in $G[B]$, we simply replace any edges added on S in the definition of G' by disjoint paths through B (Fig. 3.5.3). But now $(A', B' \cup B)$ is a linked X -separation of G that violates the minimality of A in the choice of (A, B) .

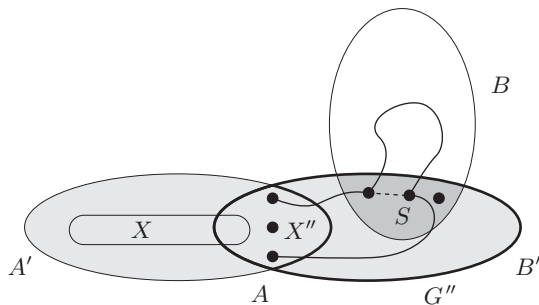


Fig. 3.5.3. If $S \subseteq B'$, then $(A', B' \cup B)$ is linked in G

We have thus shown that G' satisfies the premise of $(*)$ with respect to X . Since $\{A, B\}$ is a proper separation, G' has fewer vertices than G . By the induction hypothesis, therefore, X is linked in G' . Replacing edges of $G' - E$ on S by paths through B as before, we can turn any linkage of X in G' into one in G , completing the proof of $(*)$. This completes the proof of (1).

Our next goal is to show that, by the induction hypothesis, we may assume that G has not only large average degree but even large minimum degree. For our proof that X is linked in G , let $s_1, \dots, s_\ell, t_1, \dots, t_\ell$ be the distinct vertices in X which we wish to link by disjoint paths $P_i = s_i \dots t_i$. Since these paths must not have any inner vertices in X , we may assume that G has all edges on X except possibly the edges $s_i t_i$: as no other edges on X may be used by the paths P_i , we may add them without affecting either the premise or the conclusion in $(*)$.

$G[X]$

After this modification, we can now prove the following:

We may assume that any two adjacent vertices u, v which do not both lie in X have at least $8k - 1$ common neighbours. (2)

To prove (2), let $e = uv$ be such an edge, let n denote the number of common neighbours of u and v , and let $G' := G/e$ be the graph obtained by contracting e . Since u, v are not both in X we may view X as a subset also of $V' := V(G')$, replacing u or v in X with the contracted vertex v_e if $X \cap \{u, v\} \neq \emptyset$. Our aim is to show that unless $n \geq 8k - 1$ as desired in (2), G' satisfies the premise of $(*)$. Then X will be linked in G' by the induction hypothesis, so the desired paths P_1, \dots, P_ℓ exist in G' . If one of them contains v_e , replacing v_e by u or v or uv turns it into a path in G , completing the proof of $(*)$.

$e = uv$
 n
 G'
 V'

In order to show that G' satisfies the premise of $(*)$ with respect to X , let us show first that $V' \setminus X$ is heavy. Since $V \setminus X$ was heavy and $|V' \setminus X| = |V \setminus X| - 1$, it suffices to show that the contraction of e resulted in the loss of at most $8k$ edges incident with a vertex outside X . If u and v are both outside X , then the number of such edges lost is only $n + 1$: one edge at every common neighbour of u and v , as well as e . But if $u \in X$, then $v \notin X$, and we lost all the X - v edges xv of G , too: while xv counted towards $\|V \setminus X\|^+$, the edge xv_e lies in $G'[X]$ and does not count towards $\|V' \setminus X\|^+$. If $x \neq u$ and x is not a common neighbour of u and v , then this is an additional loss. But u is adjacent to every $x \in X \setminus \{u\}$ except at most one (by our assumption about $G[X]$), so every such x except at most one is in fact a common neighbour of u and v . Thus in total, we lost at most $n + 2$ edges. Unless $n \geq 8k - 1$ (which would prove (2) directly for u and v), this means that we lost at most $8k$ edges, as desired for our proof that $V' \setminus X$ is heavy.

(A', B') It remains to show that for every small X -separation (A', B') of G' the set $B' \setminus A'$ is light. Let (A', B') be a counterexample, chosen with B' minimal. Then $G'[B']$ satisfies the premise of $(*)$ with respect to X'
 X' $X' := A' \cap B'$, so X' is linked in $G'[B']$ by induction. Let A and B be obtained from A' and B' by replacing v_e , where applicable, with both u and v . We may assume that $u, v \in B$, since otherwise (A, B) is a small X -separation of G with $B \setminus A$ heavy, contradicting our assumptions
 X'' in $(*)$. We shall prove that $X'' := A \cap B$ is linked in $G[B]$; then (A, B) is a linked X -separation of G , which contradicts (1).

If $v_e \notin X'$, then $u, v \in B \setminus A$. Now X'' is linked in $G[B]$ because X' is linked in $G'[B']$: if v_e occurs on one of the linking paths for X' , just replace it by u or v or uv as earlier.

Now assume that $v_e \in X'$. Our aim is to show that $G[B]$ satisfies the premise of $(*)$ with respect to X'' , so that X'' is linked in $G[B]$ by induction. We know that $B \setminus X'' = B' \setminus A'$ is heavy in G , since it is heavy in G' by the choice of (A', B') . Consider a small X'' -separation (A'', B'') of $G[B]$. Then $(A \cup A'', B'')$ is a small X -separation of G , so $B'' \setminus A'' = B'' \setminus (A \cup A'')$ is light by the assumption in $(*)$. This completes the proof that X'' is linked in $G[B]$, and hence the proof of (2).

d^* Using induction by contracting an edge, we have just shown that the vertices in $V \setminus X$ may be assumed to have large degree. Using induction by deleting an edge, we now show that their degrees cannot be too large. Since $(*)$ holds if $V = X$, we may assume that $V \setminus X \neq \emptyset$; let d^* denote the smallest degree in G of a vertex in $V \setminus X$. Let us prove that

$$8k \leq d^* \leq 16k - 1. \quad (3)$$

The lower bound in (3) follows from (2) if we assume that G has no isolated vertex outside X , which we may clearly assume by induction. To prove the upper bound, let us see what happens if we delete an edge

e whose ends u, v are not both in X . If $G - e$ satisfies the premise of $(*)$ with respect to X , then X is linked in $G - e$ by induction, and hence in G . If not, then either $V \setminus X$ is light in $G - e$, or $G - e$ has a small X -separation (A, B) such that $B \setminus A$ is heavy. If the latter happens then e must be an $(A \setminus B)$ – $(B \setminus A)$ edge: otherwise, (A, B) would be a small X -separation also of G , and $B \setminus A$ would be heavy also in G , in contradiction to our assumptions in $(*)$. But if e is such an edge then any common neighbours of u and v lie in $A \cap B$, so there are fewer than $|X| \leq 2k$ such neighbours. This contradicts (2).

So $V \setminus X$ must be light in $G - e$. For G , this yields

$$\|V \setminus X\|^+ \leq 8k|V \setminus X| + 1. \quad (4)$$

In order to show that this implies the desired upper bound for d^* , let us estimate the number $f(x)$ of edges that a vertex $x \in X$ sends to $V \setminus X$. There must be at least one such edge, xy say, as otherwise $(X, V \setminus \{x\})$ would be a small X -separation of G that contradicts our assumptions in $(*)$. But then, by (2), x and y have at least $8k - 1$ common neighbours, at most $2k - 1$ of which lie in X . Hence $f(x) \geq 6k$. As

$$2\|V \setminus X\|^+ = \sum_{v \in V \setminus X} d_G(v) + \sum_{x \in X} f(x),$$

an assumption of $d^* \geq 16k$ would thus imply that

$$2(8k|V \setminus X| + 1) \stackrel{(4)}{\geq} 2\|V \setminus X\|^+ \geq 16k|V \setminus X| + 6k|X|,$$

yielding the contradiction of $2 \geq 6k|X|$. This completes the proof of (3).

To complete our proof of $(*)$, pick a vertex $v_0 \in V \setminus X$ of degree d^* , and consider the subgraph H induced in G by v_0 and its neighbours. By (2) we have $\delta(H) \geq 8k$, and by (3) and the choice of v_0 we have $|H| \leq 16k$. By Lemma 3.5.4, then, H has a k -linked subgraph; let L be its vertex set. By definition of ‘ k -linked’, we have $|L| \geq 2k \geq |X|$. If G contains $|X|$ disjoint X – L paths, then X is linked in G , as desired. If not, then G has a small X -separation (A, B) with $L \subseteq B$. If we choose (A, B) of minimum order, then $G[B]$ contains $|A \cap B|$ disjoint $(A \cap B)$ – L paths by Menger’s theorem (3.3.1). But then (A, B) is a linked X -separation that contradicts (1). \square

$e = uv$

$f(x)$

Exercises

For the first three exercises let G be a graph with vertices a and b , and let $X \subseteq V(G) \setminus \{a, b\}$ be an a - b separator in G .

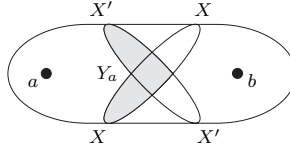
1. Show that X is minimal as an a - b separator if and only if every vertex in X has a neighbour in the component C_a of $G - X$ containing a , and another in the component C_b of $G - X$ containing b .
2. Let $X' \subseteq V(G) \setminus \{a, b\}$ be another a - b separator, and define C'_a and C'_b correspondingly. Show that both

$$Y_a := (X \cap C'_a) \cup (X \cap X') \cup (X' \cap C_a)$$

and

$$Y_b := (X \cap C'_b) \cup (X \cap X') \cup (X' \cap C_b)$$

separate a from b (see figure).



3. Are Y_a and Y_b minimal a - b separators if X and X' are? Are $|Y_a|$ and $|Y_b|$ minimal for a - b separators from $V(G) \setminus \{a, b\}$ if $|X|$ and $|X'|$ are?
4. Let X and X' be minimal separators in G such that X meets at least two components of $G - X'$. Show that X' meets all the components of $G - X$, and that X meets all the components of $G - X'$.
5. Prove the elementary properties of blocks mentioned at the beginning of Section 3.1.
6. Show that the block graph of any connected graph is a tree.
7. Show, without using Menger's theorem, that any two vertices of a 2-connected graph lie on a common cycle.
8. For edges $e, e' \in G$ write $e \sim e'$ if either $e = e'$ or e and e' lie on some common cycle in G . Show that \sim is an equivalence relation on $E(G)$ whose equivalence classes are the edge sets of the non-trivial blocks of G .
9. Let G be a 2-connected graph but not a triangle, and let e be an edge of G . Show that either $G - e$ or G/e is again 2-connected. Deduce a constructive characterization of the 2-connected graphs analogous to Theorem 3.2.2.
10. Let G be a 3-connected graph, and let xy be an edge of G . Show that G/xy is 3-connected if and only if $G - \{x, y\}$ is 2-connected.

11. (i)⁻ Show that every cubic 3-edge-connected graph is 3-connected.
 (ii) Show that a graph is cubic and 3-connected if and only if it can be constructed from a K^4 by successive applications of the following operation: subdivide two edges by inserting a new vertex on each of them, and join the two new subdividing vertices by an edge.
- 12.⁺ Find a finite set of 3-connected graphs from which all 3-connected graphs can be constructed iteratively by the following operation, or show that no such set exists. The operation consists of adding a new vertex to the graph H constructed so far and joining it by at least three edges to some subdivision of H . (In other words, every new edge is either incident with a vertex of H or else with a new subdividing vertex of H created for this purpose, and the new edges should obviously not all go to the same subdivided edge of H including its ends.)
13. Find the error in the following ‘simple proof’ of Menger’s theorem (3.3.1). Let X be an A – B separator of minimum size. Denote by G_A the subgraph of G induced by X and all the components of $G - X$ that meet A , and define G_B correspondingly. By the minimality of X , there can be no A – X separator in G_A with fewer than $|X|$ vertices, so G_A contains k disjoint A – X paths by induction. Similarly, G_B contains k disjoint X – B paths. Together, all these paths form the desired A – B paths in G .
14. Prove Menger’s theorem by induction on $\|G\|$, as follows. Given an edge $e = xy$, consider a smallest A – B separator S in $G - e$. Show that the induction hypothesis implies a solution for G unless $S \cup \{x\}$ and $S \cup \{y\}$ are smallest A – B separators in G . Then show that if choosing neither of these separators as X in the previous exercise gives a valid proof, there is only one easy case left to do.
15. Work out the details of the proof of Corollary 3.3.5 (ii).
16. Let $k \geq 2$. Show that every k -connected graph of order at least $2k$ contains a cycle of length at least $2k$.
17. Let $k \geq 2$. Show that in a k -connected graph any k vertices lie on a common cycle.
18. Derive the edge part of Corollary 3.4.2 from the vertex part.
 (Hint. Consider the H -paths in the graph obtained from the disjoint union of H and the line graph $L(G)$ by adding all the edges he such that h is a vertex of H and $e \in E(G) \setminus E(H)$ is an edge at h .)
- 19.⁻ To the disjoint union of the graph $H = \overline{K^{2m+1}}$ with k copies of K^{2m+1} add edges joining H bijectively to each of the K^{2m+1} . Show that the resulting graph G contains at most $km = \frac{1}{2}\kappa_G(H)$ independent H -paths.
20. Find a bipartite graph G , with partition classes A and B say, such that for $H := G[A]$ there are at most $\frac{1}{2}\lambda_G(H)$ edge-disjoint H -paths in G .

- 21.⁺ Derive Tutte's 1-factor theorem (2.2.1) from Mader's theorem.
(Hint. Extend the given graph G to a graph G' by adding, for each vertex $v \in G$, a new vertex v' and joining v' to v . Choose $H \subseteq G'$ so that the 1-factors in G correspond to the large enough sets of independent H -paths in G' .)
- 22.⁻ Show that k -linked graphs are $(2k - 1)$ -connected. Are they even $2k$ -connected?
23. For every $k \in \mathbb{N}$ find an $\ell = \ell(k)$, as large as possible, such that not every ℓ -connected graph is k -linked.
24. Show that if G is k -linked and $s_1, \dots, s_k, t_1, \dots, t_k$ are not necessarily distinct vertices such that $s_i \neq t_i$ for all i , then G contains independent paths $P_i = s_i \dots t_i$ for $i = 1, \dots, k$.
25. Use Theorem 3.5.3 to show that the function h in Lemma 3.5.1 can be chosen as $h(r) = cr^2$, for some $c \in \mathbb{N}$.

Notes

Although connectivity theorems are doubtless among the most natural, and also the most applicable, results in graph theory, there is still no monograph on this subject. The most comprehensive source is perhaps A. Schrijver, *Combinatorial optimization*, Springer 2003, together with a number of surveys on specific topics by A. Frank, to be found on his home page. Some areas are covered in B. Bollobás, *Extremal Graph Theory*, Academic Press 1978, in R. Halin, *Graphentheorie*, Wissenschaftliche Buchgesellschaft 1980, and in A. Frank's chapter of the *Handbook of Combinatorics* (R.L. Graham, M. Grötschel & L. Lovász, eds.), North-Holland 1995. A survey specifically of techniques and results on minimally k -connected graphs (see below) is given by W. Mader, On vertices of degree n in minimally n -connected graphs and digraphs, in (D. Miklós, V.T. Sós & T. Szőnyi, eds.) *Paul Erdős is 80*, Vol. 2, Proc. Colloq. Math. Soc. János Bolyai, Budapest 1996.

Our proof of Tutte's Theorem 3.2.3 is due to C. Thomassen, Planarity and duality of finite and infinite graphs, *J. Combin. Theory B* **29** (1980), 244–271. This paper also contains Lemma 3.2.1 and its short proof from first principles. (The lemma's assertion, of course, follows from Tutte's wheel theorem—its significance lies in its independent proof, which has shortened the proofs of both of Tutte's theorems considerably.)

An approach to the study of connectivity not touched upon in this chapter is the investigation of *minimal* k -connected graphs, those that lose their k -connectedness as soon as we delete an edge. Like all k -connected graphs, these have minimum degree at least k , and by a fundamental result of Halin (1969), their minimum degree is exactly k . The existence of a vertex of small degree can be particularly useful in induction proofs about k -connected graphs. Halin's theorem was the starting point for a series of more and more sophisticated studies of minimal k -connected graphs; see the books of Bollobás and Halin cited above, and in particular Mader's survey.

Our first proof of Menger's theorem is extracted from Halin's book. The second is due to T. Böhme, F. Göring and J. Harant, Menger's theorem, *J. Graph Theory* **37** (2001), 35–36, the third to T. Grünwald (later Gallai), Ein neuer Beweis eines Mengerschen Satzes, *J. London Math. Soc.* **13** (1938), 188–192. The global version of Menger's theorem (Theorem 3.3.6) was first stated and proved by Whitney (1932).

Mader's Theorem 3.4.1 is taken from W. Mader, Über die Maximalzahl kreuzungsfreier H -Wege, *Arch. Math.* **31** (1978), 387–402; a short proof has been given by A. Schrijver, A short proof of Mader's \mathcal{S} -paths theorem, *J. Combin. Theory B* **82** (2001), 319–321. The theorem may be viewed as a common generalization of Menger's theorem and Tutte's 1-factor theorem (Exercise 21).

Theorem 3.5.3 is due to R. Thomas and P. Wollan, An improved linear bound for graph linkages, *Europ. J. Combinatorics* **26** (2005), 309–324. Using a more involved version of Lemma 3.5.4, they prove that $2k$ -connected graphs even with only $\varepsilon \geq 5k$ must be k -linked. And for graphs of large enough girth the condition on ε can be dropped altogether: as shown by W. Mader, Topological subgraphs in graphs of large girth, *Combinatorica* **18** (1998), 405–412, such graphs are k -linked as soon as they are $2k$ -connected, which is best possible. (Mader assumes a lower bound on the girth that depends on k , but this is not necessary; see D. Kühn & D. Osthus, Topological minors in graphs of large girth, *J. Combin. Theory B* **86** (2002), 364–380.) In fact, for every $s \in \mathbb{N}$ there exists a k_s such that if $G \not\supseteq K_{s,s}$ and $\kappa(G) \geq 2k \geq k_s$ then G is k -linked; see D. Kühn & D. Osthus, Complete minors in $K_{s,s}$ -free graphs, *Combinatorica* **25** (2005) 49–64.

When we draw a graph on a piece of paper, we naturally try to do this as transparently as possible. One obvious way to limit the mess created by all the lines is to avoid intersections. For example, we may ask if we can draw the graph in such a way that no two edges meet in a point other than a common end.

Graphs drawn in this way are called *plane graphs*; abstract graphs that *can* be drawn in this way are called *planar*. In this chapter we study both plane and planar graphs—as well as the relationship between the two: the question of how an abstract graph might be drawn in fundamentally different ways. After collecting together in Section 4.1 the few basic topological facts that will enable us later to prove all results rigorously without too much technical ado, we begin in Section 4.2 by studying the structural properties of plane graphs. In Section 4.3, we investigate how two drawings of the same graph can differ. The main result of that section is that 3-connected planar graphs have essentially only one drawing, in some very strong and natural topological sense. The next two sections are devoted to the proofs of all the classical planarity criteria, conditions telling us when an abstract graph is planar. We complete the chapter with a section on *plane duality*, a notion with fascinating links to algebraic, colouring, and flow properties of graphs (Chapters 1.9 and 6.5).

The traditional notion of a graph drawing is that its vertices are represented by points in the Euclidean plane, its edges are represented by curves between these points, and different curves meet only in common endpoints. To avoid unnecessary topological complication, however, we shall only consider curves that are piecewise linear; it is not difficult to show that any drawing can be straightened out in this way, so the two notions come to the same thing.

4.1 Topological prerequisites

In this section we briefly review some basic topological definitions and facts needed later. All these facts have (by now) easy and well-known proofs; see the notes for sources. Since those proofs contain no graph theory, we do not repeat them here: indeed our aim is to collect precisely those topological facts that we need but do *not* want to prove. Later, all proofs will follow strictly from the definitions and facts stated here (and be guided by but not rely on geometric intuition), so the material presented now will help to keep elementary topological arguments in those proofs to a minimum.

A straight line segment in the Euclidean plane is a subset of \mathbb{R}^2 that has the form $\{p + \lambda(q - p) \mid 0 \leq \lambda \leq 1\}$ for distinct points $p, q \in \mathbb{R}^2$. A *polygon* is a subset of \mathbb{R}^2 which is the union of finitely many straight line segments and is homeomorphic to the unit circle S^1 , the set of points in \mathbb{R}^2 at distance 1 from the origin. Here, as later, any subset of a topological space is assumed to carry the subspace topology. A *polygonal arc* is a subset of \mathbb{R}^2 which is the union of finitely many straight line segments and is homeomorphic to the closed unit interval $[0, 1]$. The images of 0 and of 1 under such a homeomorphism are the *endpoints* of this polygonal arc, which *links* them and runs *between* them. Instead of ‘polygonal arc’ we shall simply say *arc* in this chapter. If P is an arc between x and y , we denote the point set $P \setminus \{x, y\}$, the *interior* of P , by \dot{P} .

Let $O \subseteq \mathbb{R}^2$ be an open set. Being linked by an arc in O defines an equivalence relation on O . The corresponding equivalence classes are again open; they are the *regions* of O . A closed set $X \subseteq \mathbb{R}^2$ is said to *separate* O if $O \setminus X$ has more than one region. The *frontier* of a set $X \subseteq \mathbb{R}^2$ is the set Y of all points $y \in \mathbb{R}^2$ such that every neighbourhood of y meets both X and $\mathbb{R}^2 \setminus X$. Note that if X is open then its frontier lies in $\mathbb{R}^2 \setminus X$.

The frontier of a region O of $\mathbb{R}^2 \setminus X$, where X is a finite union of points and arcs, has two important properties. The first is accessibility: if $x \in X$ lies on the frontier of O , then x can be linked to some point in O by a straight line segment whose interior lies wholly inside O . As a consequence, any two points on the frontier of O can be linked by an arc whose interior lies in O (why?). The second notable property of the frontier of O is that it separates O from the rest of \mathbb{R}^2 . Indeed, if $\varphi: [0, 1] \rightarrow P \subseteq \mathbb{R}^2$ is continuous, with $\varphi(0) \in O$ and $\varphi(1) \notin O$, then P meets the frontier of O at least in the point $\varphi(y)$ for $y := \inf \{x \mid \varphi(x) \notin O\}$, the *first point* of P in $\mathbb{R}^2 \setminus O$.

Theorem 4.1.1. (Jordan Curve Theorem for Polygons)

For every polygon $P \subseteq \mathbb{R}^2$, the set $\mathbb{R}^2 \setminus P$ has exactly two regions. Each of these has the entire polygon P as its frontier.

[4.2.2]
[4.2.5]
[4.2.6]
[4.2.7]
[4.3.1]
[4.5.1]
[4.6.1]
[5.1.2]

With the help of Theorem 4.1.1, it is not difficult to prove the following lemma.

Lemma 4.1.2. *Let P_1, P_2, P_3 be three arcs, between the same two end-point but otherwise disjoint.*

- (i) $\mathbb{R}^2 \setminus (P_1 \cup P_2 \cup P_3)$ has exactly three regions, with frontiers $P_1 \cup P_2$, $P_2 \cup P_3$ and $P_1 \cup P_3$.
- (ii) If P is an arc between a point in \mathring{P}_1 and a point in \mathring{P}_3 whose interior lies in the region of $\mathbb{R}^2 \setminus (P_1 \cup P_3)$ that contains \mathring{P}_2 , then $\mathring{P} \cap \mathring{P}_2 \neq \emptyset$.

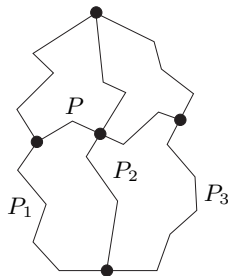


Fig. 4.1.1. The arcs in Lemma 4.1.2 (ii)

Our next lemma complements the Jordan curve theorem by saying that an arc does not separate the plane. For easier application later, we phrase this a little more generally:

Lemma 4.1.3. *Let $X_1, X_2 \subseteq \mathbb{R}^2$ be disjoint sets, each the union of finitely many points and arcs, and let P be an arc between a point in X_1 and one in X_2 whose interior \mathring{P} lies in a region O of $\mathbb{R}^2 \setminus (X_1 \cup X_2)$. Then $O \setminus \mathring{P}$ is a region of $\mathbb{R}^2 \setminus (X_1 \cup P \cup X_2)$.*

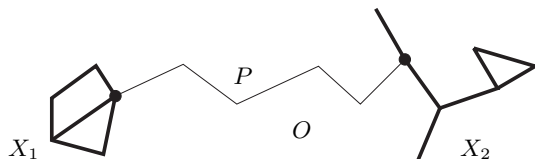


Fig. 4.1.2. P does not separate the region O of $\mathbb{R}^2 \setminus (X_1 \cup X_2)$

It remains to introduce a few terms and facts that will be used only once, when we consider notions of equivalence for graph drawings in Chapter 4.3.

As usual, we denote by S^n the n -dimensional sphere, the set of points in \mathbb{R}^{n+1} at distance 1 from the origin. The 2-sphere minus its ‘north pole’ $(0, 0, 1)$ is homeomorphic to the plane; let us choose a fixed such homeomorphism $\pi: S^2 \setminus \{(0, 0, 1)\} \rightarrow \mathbb{R}^2$ (for example, stereographic projection). If $P \subseteq \mathbb{R}^2$ is a polygon and O is the bounded region of

[4.2.6]
[4.2.8]
[4.2.7]
[12.5.4]

[4.2.2]
[4.2.4]

S^n

π

$\mathbb{R}^2 \setminus P$, let us call $C := \pi^{-1}(P)$ a *circle on S^2* , and the sets $\pi^{-1}(O)$ and $S^2 \setminus \pi^{-1}(P \cup O)$ the *regions* of C .

Our last tool is the theorem of Jordan and Schoenflies, again adapted slightly for our purposes:

[4.3.1] **Theorem 4.1.4.** *Let $\varphi: C_1 \rightarrow C_2$ be a homeomorphism between two circles on S^2 , let O_1 be a region of C_1 , and let O_2 be a region of C_2 . Then φ can be extended to a homeomorphism $C_1 \cup O_1 \rightarrow C_2 \cup O_2$.*

4.2 Plane graphs

plane
graph

A *plane graph* is a pair (V, E) of finite sets with the following properties (the elements of V are again called *vertices*, those of E *edges*):

- (i) $V \subseteq \mathbb{R}^2$;
- (ii) every edge is an arc between two vertices;
- (iii) different edges have different sets of endpoints;
- (iv) the interior of an edge contains no vertex and no point of any other edge.

A plane graph (V, E) defines a graph G on V in a natural way. As long as no confusion can arise, we shall use the name G of this abstract graph also for the plane graph (V, E) , or for the point set $V \cup \bigcup E$; similar notational conventions will be used for abstract versus plane edges, for subgraphs, and so on.¹

faces

For every plane graph G , the set $\mathbb{R}^2 \setminus G$ is open; its regions are the *faces* of G . Since G is bounded—i.e., lies inside some sufficiently large disc D —exactly one of its faces is unbounded: the face that contains $\mathbb{R}^2 \setminus D$. This face is the *outer face* of G ; the other faces are its *inner faces*. We denote the set of faces of G by $F(G)$.

$F(G)$

The faces of plane graphs and their subgraphs are related in the obvious way:

Lemma 4.2.1. *Let G be a plane graph, $f \in F(G)$ a face, and $H \subseteq G$ a subgraph.*

- (i) *H has a face f' containing f .*
- (ii) *If the frontier of f lies in H , then $f' = f$.*

¹ However, we shall continue to use \setminus for differences of point sets and $-$ for graph differences—which may help a little to keep the two apart.

Proof. (i) Clearly, the points in f are equivalent also in $\mathbb{R}^2 \setminus H$; let f' be the equivalence class of $\mathbb{R}^2 \setminus H$ containing them.

(ii) Recall from Section 4.1 that any arc between f and $f' \setminus f$ meets the frontier X of f . If $f' \setminus f \neq \emptyset$ then there is such an arc inside f' , whose points in X do not lie in H . Hence $X \not\subseteq H$. \square

In order to lay the foundations for the (easy but) rigorous introduction to plane graphs that this section aims to provide, let us descend once now into the realm of truly elementary topology of the plane, and prove what seems entirely obvious:² that the frontier of a face of a plane graph G is always a subgraph of G —not, say, half an edge.

The following lemma states this formally, together with two similarly ‘obvious’ properties of plane graphs:

Lemma 4.2.2. *Let G be a plane graph and e an edge of G .*

- (i) *If X is the frontier of a face of G , then either $e \subseteq X$ or $X \cap \mathring{e} = \emptyset$.*
- (ii) *If e lies on a cycle $C \subseteq G$, then e lies on the frontier of exactly two faces of G , and these are contained in distinct faces of C .*
- (iii) *If e lies on no cycle, then e lies on the frontier of exactly one face of G .*

[4.5.1]
[4.5.2]
[12.5.4]

Proof. We prove all three assertions together. Let us start by considering one point $x_0 \in \mathring{e}$. We show that x_0 lies on the frontier of either exactly two faces or exactly one, according as e lies on a cycle in G or not. We then show that every other point in \mathring{e} lies on the frontier of exactly the same faces as x_0 . Then the endpoints of e will also lie on the frontier of these faces—simply because every neighbourhood of an endpoint of e is also the neighbourhood of an inner point of e .

(4.1.1)
(4.1.3)

G is the union of finitely many straight line segments; we may assume that any two of these intersect in at most one point. Around every point $x \in \mathring{e}$ we can find an open disc D_x , with centre x , which meets only those (one or two) straight line segments that contain x .

D_x

Let us pick an inner point x_0 from a straight line segment $S \subseteq e$. Then $D_{x_0} \cap G = D_{x_0} \cap S$, so $D_{x_0} \setminus G$ is the union of two open half-discs. Since these half-discs do not meet G , they each lie in a face of G . Let us denote these faces by f_1 and f_2 ; they are the only faces of G with x_0 on their frontier, and they may coincide (Fig. 4.2.1).

x_0, S

f_1, f_2

If e lies on a cycle $C \subseteq G$, then D_{x_0} meets both faces of C (Theorem 4.1.1). Since f_1 and f_2 are contained in faces of C by Lemma 4.2.1, this implies $f_1 \neq f_2$. If e does not lie on any cycle, then e is a bridge

² Note that even the best intuition can only ever be ‘accurate’, i.e., coincide with what the technical definitions imply, inasmuch as those definitions do indeed formalize what is intuitively intended. Given the complexity of definitions in elementary topology, this can hardly be taken for granted.

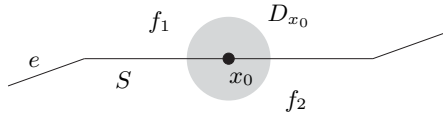


Fig. 4.2.1. Faces f_1, f_2 of G in the proof of Lemma 4.2.2

and thus links two disjoint point sets X_1, X_2 as in Lemma 4.1.3, with $X_1 \cup X_2 = G \setminus \dot{e}$. Clearly, $f_1 \cup \dot{e} \cup f_2$ is the subset of a face f of $G - e$. By Lemma 4.1.3, $f \setminus \dot{e}$ is a face of G . But $f \setminus \dot{e}$ contains f_1 and f_2 by definition of f , so $f_1 = f \setminus \dot{e} = f_2$ since f_1, f_2 and f are all faces of G .

Now consider any other point $x_1 \in \dot{e}$. Let P be the arc from x_0 to x_1 contained in e . Since P is compact, finitely many of the discs D_x with $x \in P$ cover P . Let us enumerate these discs as D_0, \dots, D_n in the natural order of their centres along P ; adding D_{x_0} or D_{x_1} as necessary, we may assume that $D_0 = D_{x_0}$ and $D_n = D_{x_1}$. By induction on n , one easily proves that every point $y \in D_n \setminus e$ can be linked by an arc inside $(D_0 \cup \dots \cup D_n) \setminus e$ to a point $z \in D_0 \setminus e$ (Fig. 4.2.2); then y and z are equivalent in $\mathbb{R}^2 \setminus G$. Hence, every point of $D_n \setminus e$ lies in f_1 or in f_2 , so x_1 cannot lie on the frontier of any other face of G . Since both half-discs of $D_0 \setminus e$ can be linked to $D_n \setminus e$ in this way (swap the roles of D_0 and D_n), we find that x_1 lies on the frontier of both f_1 and f_2 . \square

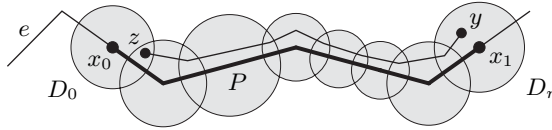


Fig. 4.2.2. An arc from y to D_0 , close to P

Corollary 4.2.3. *The frontier of a face is always the point set of a subgraph.* \square

The subgraph of G whose point set is the frontier of a face f is said to *bound* f and is called its *boundary*; we denote it by $G[f]$. A face is said to be *incident* with the vertices and edges of its boundary. By Lemma 4.2.1 (ii), every face of G is also a face of its boundary; we shall use this fact frequently in the proofs to come.

[4.6.1] **Proposition 4.2.4.** *A plane forest has exactly one face.*

(4.1.3) *Proof.* Use induction on the number of edges and Lemma 4.1.3. \square

With just one exception, different faces of a plane graph have different boundaries:

[4.3.1] **Lemma 4.2.5.** *If a plane graph has different faces with the same boundary, then the graph is a cycle.*

Proof. Let G be a plane graph, and let $H \subseteq G$ be the boundary of distinct faces f_1, f_2 of G . Since f_1 and f_2 are also faces of H , Proposition 4.2.4 implies that H contains a cycle C . By Lemma 4.2.2 (ii), f_1 and f_2 are contained in different faces of C . Since f_1 and f_2 both have all of H as boundary, this implies that $H = C$: any further vertex or edge of H would lie in one of the faces of C and hence not on the boundary of the other. Thus, f_1 and f_2 are distinct faces of C . As C has only two faces, it follows that $f_1 \cup C \cup f_2 = \mathbb{R}^2$ and hence $G = C$. \square

Proposition 4.2.6. *In a 2-connected plane graph, every face is bounded by a cycle.*

[4.3.1]
[4.4.3]
[4.5.1]
[4.5.2]

Proof. Let f be a face in a 2-connected plane graph G . We show by induction on $|G|$ that $G[f]$ is a cycle. If G is itself a cycle, this holds by Theorem 4.1.1; we therefore assume that G is not a cycle. (3.1.3)
(4.1.1)
(4.1.2)

By Proposition 3.1.3, there exist a 2-connected plane graph $H \subseteq G$ and a plane H -path P such that $G = H \cup P$. The interior of P lies in a face f' of H , which by the induction hypothesis is bounded by a cycle C . H
P
f', C

If f is also a face of H , we are home by the induction hypothesis. If not, then the frontier of f meets $P \setminus H$, so $f \subseteq f'$ and $G[f] \subseteq C \cup P$. By Lemma 4.2.1 (ii), then, f is a face of $C \cup P$ and hence bounded by a cycle (Lemma 4.1.2 (i)). \square

In a 3-connected graph, we can identify the face boundaries among the other cycles in purely combinatorial terms:

Proposition 4.2.7. *The face boundaries in a 3-connected plane graph are precisely its non-separating induced cycles.*

[4.3.2]
[4.5.2]

Proof. Let G be a 3-connected plane graph, and let $C \subseteq G$. If C is a non-separating induced cycle, then by the Jordan curve theorem its two faces cannot both contain points of $G \setminus C$. Therefore it bounds a face of G . (3.3.6)
(4.1.1)
(4.1.2)

Conversely, suppose that C bounds a face f . By Proposition 4.2.6, C is a cycle. If C has a chord $e = xy$, then the components of $C - \{x, y\}$ are linked by a C -path in G , because G is 3-connected. This path and e both run through the other face of C (not f) but do not intersect, a contradiction to Lemma 4.1.2 (ii). C, f

It remains to show that C does not separate any two vertices $x, y \in G - C$. By Menger's theorem (3.3.6), x and y are linked in G by three independent paths. Clearly, f lies inside a face of their union, and by Lemma 4.1.2 (i) this face is bounded by only two of the paths. The third therefore avoids f and its boundary C . \square

maximal
plane graph

A plane graph G is called *maximally plane*, or just *maximal*, if we cannot add a new edge to form a plane graph $G' \supsetneq G$ with $V(G') = V(G)$.

plane
triangulation

We call G a *plane triangulation* if every face of G (including the outer face) is bounded by a triangle.

[4.4.1]
[5.4.2]

Proposition 4.2.8. *A plane graph of order at least 3 is maximally plane if and only if it is a plane triangulation.*

(4.1.2)

Proof. Let G be a plane graph of order at least 3. It is easy to see that if every face of G is bounded by a triangle, then G is maximally plane. Indeed, any additional edge e would have its interior inside a face of G and its ends on the boundary of that face. Hence these ends are already adjacent in G , so $G \cup e$ cannot satisfy condition (iii) in the definition of a plane graph.

f
 H

Conversely, assume that G is maximally plane and let $f \in F(G)$ be a face; let us write $H := G[f]$. Since G is maximal as a plane graph, $G[H]$ is complete: any two vertices of H that are not already adjacent in G could be linked by an arc through f , extending G to a larger plane graph. Thus $G[H] = K^n$ for some n —but we do not know yet which edges of $G[H]$ lie in H .

n

Let us show first that H contains a cycle. If not, then $G \setminus H \neq \emptyset$: by $G \supseteq K^n$ if $n \geq 3$, or else by $|G| \geq 3$. On the other hand we have $f \cup H = \mathbb{R}^2$ by Proposition 4.2.4 and hence $G = H$, a contradiction.

C, v_i

Since H contains a cycle, it suffices to show that $n \leq 3$: then $H = K^3$ as claimed. Suppose $n \geq 4$, and let $C = v_1 v_2 v_3 v_4 v_1$ be a cycle in $G[H]$ ($= K^n$). By $C \subseteq G$, our face f is contained in a face f_C of C ; let f'_C be the other face of C . Since the vertices v_1 and v_3 lie on the boundary of f , they can be linked by an arc whose interior lies in f'_C and avoids G . Hence by Lemma 4.1.2 (ii), the plane edge $v_2 v_4$ of $G[H]$ runs through f'_C rather than f_C (Fig. 4.2.3). Analogously, since $v_2, v_4 \in G[f]$, the edge $v_1 v_3$ runs through f'_C . But the edges $v_1 v_3$ and $v_2 v_4$ are disjoint, so this contradicts Lemma 4.1.2 (ii). \square

f_C, f'_C

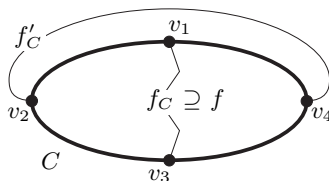


Fig. 4.2.3. The edge $v_2 v_4$ of G runs through the face f'_C

The following classic result of Euler (1752)—here stated in its simplest form, for the plane—marks one of the common origins of graph theory and topology. The theorem relates the number of vertices, edges and faces in a plane graph: taken with the correct signs, these numbers

always add up to 2. The general form of Euler's theorem asserts the same for graphs suitably embedded in other surfaces, too: the sum obtained is always a fixed number depending only on the surface, not on the graph, and this number differs for distinct (orientable closed) surfaces. Hence, any two such surfaces can be distinguished by a simple arithmetic invariant of the graphs embedded in them!³

Let us then prove Euler's theorem in its simplest form:

Theorem 4.2.9. (Euler's Formula)

Let G be a connected plane graph with n vertices, m edges, and ℓ faces. Then

$$n - m + \ell = 2.$$

Proof. We fix n and apply induction on m . For $m \leq n - 1$, G is a tree and $m = n - 1$ (why?), so the assertion follows from Proposition 4.2.4.

Now let $m \geq n$. Then G has an edge e that lies on a cycle; let $G' := G - e$. By Lemma 4.2.2 (ii), e lies on the boundary of exactly two faces f_1, f_2 of G , and as the points in \mathring{e} are all equivalent in $\mathbb{R}^2 \setminus G'$, there is a face f_e of G' containing \mathring{e} . We show that

$$F(G) \setminus \{f_1, f_2\} = F(G') \setminus \{f_e\}; \quad (*)$$

then G' has exactly one face and one edge less than G , and so the assertion follows from the induction hypothesis for G' .

For a proof of $(*)$ let first $f \in F(G) \setminus \{f_1, f_2\}$ be given. By Lemma 4.2.2 (i) we have $G[f] \subseteq G \setminus \mathring{e} = G'$, and hence $f \in F(G')$ by Lemma 4.2.1 (ii). As clearly $f \neq f_e$, this establishes the forward inclusion in $(*)$.

Conversely, consider any face $f' \in F(G') \setminus \{f_e\}$. Clearly $f' \neq f_1, f_2$, and $f' \cap \mathring{e} = \emptyset$. Hence every two points of f' lie in $\mathbb{R}^2 \setminus G$ and are equivalent there, so G has a face f containing f' . By Lemma 4.2.1 (i), however, f lies inside a face f'' of G' . Thus $f' \subseteq f \subseteq f''$ and hence $f' = f = f''$, since both f' and f'' are faces of G' . \square

Corollary 4.2.10. A plane graph with $n \geq 3$ vertices has at most $3n - 6$ edges. Every plane triangulation with n vertices has $3n - 6$ edges.

Proof. By Proposition 4.2.8 it suffices to prove the second assertion. In a plane triangulation G , every face boundary contains exactly three edges, and every edge lies on the boundary of exactly two faces (Lemma 4.2.2). The bipartite graph on $E(G) \cup F(G)$ with edge set $\{ef \mid e \in G[f]\}$ thus has exactly $2|E(G)| = 3|F(G)|$ edges. According to this identity we may replace ℓ with $2m/3$ in Euler's formula, and obtain $m = 3n - 6$. \square

³ This fundamental connection between graphs and surfaces lies at the heart of the proof of the famous Robertson-Seymour *graph minor theorem*; see Chapter 12.5.

(1.5.1)
(1.5.3)

e
 G'
 f_1, f_2
 f_e

[4.4.1]
[5.1.2]
[7.3.5]

Euler's formula can be useful for showing that certain graphs cannot occur as plane graphs. The graph K^5 , for example, has $10 > 3 \cdot 5 - 6$ edges, more than allowed by Corollary 4.2.10. Similarly, $K_{3,3}$ cannot be a plane graph. For since $K_{3,3}$ is 2-connected but contains no triangle, every face of a plane $K_{3,3}$ would be bounded by a cycle of length ≥ 4 (Proposition 4.2.6). As in the proof of Corollary 4.2.10 this implies $2m \geq 4\ell$, which yields $m \leq 2n - 4$ when substituted in Euler's formula. But $K_{3,3}$ has $9 > 2 \cdot 6 - 4$ edges.

Clearly, along with K^5 and $K_{3,3}$ themselves, their subdivisions cannot occur as plane graphs either:

[4.4.5] **Corollary 4.2.11.** *A plane graph contains neither K^5 nor $K_{3,3}$ as a*
 [4.4.6] *topological minor.* □

Surprisingly, it turns out that this simple property of plane graphs identifies them among all other graphs: as Section 4.4 will show, an arbitrary graph can be drawn in the plane if and only if it has no (topological) K^5 or $K_{3,3}$ minor.

4.3 Drawings

*planar
embedding*

drawing

An embedding in the plane, or *planar embedding*, of an (abstract) graph G is an isomorphism between G and a plane graph H . The latter will be called a *drawing* of G . We shall not always distinguish notationally between the vertices and edges of G and of H . In this section we investigate how two planar embeddings of a graph can differ.

How should we measure the likeness of two embeddings $\rho: G \rightarrow H$ and $\rho': G \rightarrow H'$ of a planar graph G ? An obvious way to do this is to consider the canonical isomorphism $\sigma := \rho' \circ \rho^{-1}$ between H and H' as abstract graphs, and ask how much of their position in the plane this isomorphism respects or preserves. For example, if σ is induced by a simple rotation of the plane, we would hardly consider ρ and ρ' as genuinely different ways of drawing G .

σ

$H; V, E, F$
 $H'; V', E', F'$

So let us begin by considering any abstract isomorphism $\sigma: V \rightarrow V'$ between two plane graphs $H = (V, E)$ and $H' = (V', E')$, with face sets $F(H) =: F$ and $F(H') =: F'$ say, and try to measure to what degree σ respects or preserves the features of H and H' as plane graphs. In what follows we shall propose three criteria for this in decreasing order of strictness (and increasing order of ease of handling), and then prove that for most graphs these three criteria turn out to agree. In particular, applied to the isomorphism $\sigma = \rho' \circ \rho^{-1}$ considered earlier, all three criteria will say that there is essentially only one way to draw a 3-connected graph.

Our first criterion for measuring how well our abstract isomorphism σ preserves the plane features of H and H' is perhaps the most natural one. Intuitively, we would like to call σ ‘topological’ if it is induced by a homeomorphism from the plane \mathbb{R}^2 to itself. To avoid having to grant the outer faces of H and H' a special status, however, we take a detour via the homeomorphism $\pi: S^2 \setminus \{(0, 0, 1)\} \rightarrow \mathbb{R}^2$ chosen in Section 4.1: we call σ a *topological isomorphism* between the plane graphs H and H' if there exists a homeomorphism $\varphi: S^2 \rightarrow S^2$ such that $\psi := \pi \circ \varphi \circ \pi^{-1}$ induces σ on $V \cup E$. (More formally: we ask that ψ agree with σ on V , and that it map every plane edge $xy \in H$ onto the plane edge $\sigma(x)\sigma(y) \in H'$. Unless φ fixes the point $(0, 0, 1)$, the map ψ will be undefined at $\pi(\varphi^{-1}(0, 0, 1))$.)

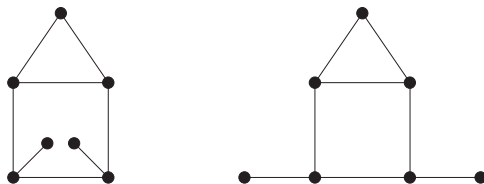
 π topological
isomorphism

Fig. 4.3.1. Two drawings of a graph that are not topologically isomorphic—why not?

It can be shown that, up to topological isomorphism, inner and outer faces are indeed no longer different: if we choose as φ a rotation of S^2 mapping the π^{-1} -image of a point of some inner face of H to the north pole $(0, 0, 1)$ of S^2 , then ψ maps the rest of this face to the outer face of $\psi(H)$. (To ensure that the edges of $\psi(H)$ are again piecewise linear, however, one may have to adjust φ a little.)

If σ is a topological isomorphism as above, then—except possibly for a pair of missing points where ψ or ψ^{-1} is undefined— ψ maps the faces of H onto those of H' (proof?). In this way, σ extends naturally to a bijection $\sigma: V \cup E \cup F \rightarrow V' \cup E' \cup F'$ which preserves incidence of vertices, edges and faces.

Let us single out this last property of a topological isomorphism as the second criterion for how well an abstract isomorphism between plane graphs respects their position in the plane: let us call σ a *combinatorial isomorphism* of the plane graphs H and H' if it can be extended to a bijection $\sigma: V \cup E \cup F \rightarrow V' \cup E' \cup F'$ that preserves incidence not only of vertices with edges but also of vertices and edges with faces. (Formally: we require that a vertex or edge $x \in H$ shall lie on the boundary of a face $f \in F$ if and only if $\sigma(x)$ lies on the boundary of the face $\sigma(f)$.)

combinatorial
isomorphism

If σ is a combinatorial isomorphism of the plane graphs H and H' , it maps the face boundaries of H to those of H' . Let us pick out this property as our third criterion, and call σ a *graph-theoretical isomorphism* of

graph-
theoretical
isomorphism



Fig. 4.3.2. Two drawings of a graph that are combinatorially isomorphic but not topologically—why not?

the plane graphs H and H' if

$$\{ \sigma(H[f]) : f \in F \} = \{ H'[f'] : f' \in F' \}.$$

Thus, we no longer keep track of *which* face is bounded by a given subgraph: the only information we keep is whether a subgraph bounds some face or not, and we require that σ map the subgraphs that do onto each other. At first glance, this third criterion may appear a little less natural than the previous two. However, it has the practical advantage of being formally weaker and hence easier to verify, and moreover, it will turn out to be equivalent to the other two in most cases.

As we have seen, every topological isomorphism between two plane graphs is also combinatorial, and every combinatorial isomorphism is also graph-theoretical. The following theorem shows that, for most graphs, the converse is true as well:

Theorem 4.3.1.

- (i) *Every graph-theoretical isomorphism between two plane graphs is combinatorial. Its extension to a face bijection is unique if and only if the graph is not a cycle.*
- (ii) *Every combinatorial isomorphism between two 2-connected plane graphs is topological.*

Proof. Let $H = (V, E)$ and $H' = (V', E')$ be two plane graphs, put $F(H) =: F$ and $F(H') =: F'$, and let $\sigma: V \rightarrow V'$ be an isomorphism between the underlying abstract graphs. Extend σ to a map $V \cup E \rightarrow V' \cup E'$ by letting $\sigma(xy) := \sigma(x)\sigma(y)$.

(i) If H is a cycle, the assertion follows from the Jordan curve theorem. We now assume that H is not a cycle. Let \mathcal{B} and \mathcal{B}' be the sets of all face boundaries in H and H' , respectively. If σ is a graph-theoretical isomorphism, then the map $B \mapsto \sigma(B)$ is a bijection between \mathcal{B} and \mathcal{B}' . By Lemma 4.2.5, the map $f \mapsto H[f]$ is a bijection between F and \mathcal{B} , and likewise for F' and \mathcal{B}' . The composition of these three bijections is a bijection between F and F' , which we choose as $\sigma: F \rightarrow F'$. By construction, this extension of σ to $V \cup E \cup F$ preserves incidences (and is unique with this property), so σ is indeed a combinatorial isomorphism.

(ii) Let us assume that H is 2-connected, and that σ is a combinatorial isomorphism. We have to construct a homeomorphism $\varphi: S^2 \rightarrow S^2$ which, for every vertex or plane edge $x \in H$, maps $\pi^{-1}(x)$ to $\pi^{-1}(\sigma(x))$. Since σ is a combinatorial isomorphism, $\tilde{\sigma}: \pi^{-1} \circ \sigma \circ \pi$ is an incidence preserving bijection from the vertices, edges and faces⁴ of $\tilde{H} := \pi^{-1}(H)$ to the vertices, edges and faces of $\tilde{H}' := \pi^{-1}(H')$.

$$\begin{array}{ccc}
 S^2 \supseteq \tilde{H} & \xrightarrow{\tilde{\sigma}} & \tilde{H}' \subseteq S^2 \\
 \pi \downarrow & & \downarrow \pi \\
 \mathbb{R}^2 \supseteq H & \xrightarrow{\sigma} & H' \subseteq \mathbb{R}^2
 \end{array}$$

Fig. 4.3.3. Defining $\tilde{\sigma}$ via σ

We construct φ in three steps. Let us first define φ on the vertex set of \tilde{H} , setting $\varphi(x) := \tilde{\sigma}(x)$ for all $x \in V(\tilde{H})$. This is trivially a homeomorphism between $V(\tilde{H})$ and $V(\tilde{H}')$.

As the second step, we now extend φ to a homeomorphism between \tilde{H} and \tilde{H}' that induces $\tilde{\sigma}$ on $V(\tilde{H}) \cup E(\tilde{H})$. We may do this edge by edge, as follows. Every edge xy of \tilde{H} is homeomorphic to the edge $\tilde{\sigma}(xy) = \varphi(x)\varphi(y)$ of \tilde{H}' , by a homeomorphism mapping x to $\varphi(x)$ and y to $\varphi(y)$. Then the union of all these homeomorphisms, one for every edge of \tilde{H} , is indeed a homeomorphism between \tilde{H} and \tilde{H}' —our desired extension of φ to \tilde{H} : all we have to check is continuity at the vertices (where the edge homeomorphisms overlap), and this follows at once from our assumption that the two graphs and their individual edges all carry the subspace topology in \mathbb{R}^3 .

In the third step we now extend our homeomorphism $\varphi: \tilde{H} \rightarrow \tilde{H}'$ to all of S^2 . This can be done analogously to the second step, face by face. By Proposition 4.2.6, all face boundaries in \tilde{H} and \tilde{H}' are cycles. Now if f is a face of \tilde{H} and C its boundary, then $\tilde{\sigma}(C) := \bigcup \{ \tilde{\sigma}(e) \mid e \in E(C) \}$ bounds the face $\tilde{\sigma}(f)$ of \tilde{H}' . By Theorem 4.1.4, we may therefore extend the homeomorphism $\varphi: C \rightarrow \tilde{\sigma}(C)$ defined so far to a homeomorphism from $C \cup f$ to $\tilde{\sigma}(C) \cup \tilde{\sigma}(f)$. We finally take the union of all these homeomorphisms, one for every face f of \tilde{H} , as our desired homeomorphism $\varphi: S^2 \rightarrow S^2$; as before, continuity is easily checked. \square

Let us return now to our original goal, the definition of equivalence for planar embeddings. Let us call two planar embeddings ρ, ρ' of a graph

⁴ By the ‘vertices, edges and faces’ of \tilde{H} and \tilde{H}' we mean the images under π^{-1} of the vertices, edges and faces of H and H' (plus $(0, 0, 1)$ in the case of the outer face). Their sets will be denoted by $V(\tilde{H})$, $E(\tilde{H})$, $F(\tilde{H})$ and $V(\tilde{H}')$, $E(\tilde{H}')$, $F(\tilde{H}')$, and incidence is defined as inherited from H and H' .

equivalent
embeddings

G *topologically* (respectively, *combinatorially*) *equivalent* if $\rho' \circ \rho^{-1}$ is a topological (respectively, combinatorial) isomorphism between $\rho(G)$ and $\rho'(G)$. If G is 2-connected, the two definitions coincide by Theorem 4.3.1, and we simply speak of *equivalent* embeddings. Clearly, this is indeed an equivalence relation on the set of planar embeddings of any given graph.

Note that two drawings of G resulting from inequivalent embeddings may well be topologically isomorphic (exercise): for the equivalence of two embeddings we ask not only that some (topological or combinatorial) isomorphism exist between the their images, but that the canonical isomorphism $\rho' \circ \rho^{-1}$ be a topological or combinatorial one.

Even in this strong sense, 3-connected graphs have only one embedding up to equivalence:

[12.5.4]

Theorem 4.3.2. (Whitney 1932)

Any two planar embeddings of a 3-connected graph are equivalent.

(4.2.7)

Proof. Let G be a 3-connected graph with planar embeddings $\rho: G \rightarrow H$ and $\rho': G \rightarrow H'$. By Theorem 4.3.1 it suffices to show that $\rho' \circ \rho^{-1}$ is a graph-theoretical isomorphism, i.e. that $\rho(C)$ bounds a face of H if and only if $\rho'(C)$ bounds a face of H' , for every subgraph $C \subseteq G$. This follows at once from Proposition 4.2.7. \square

4.4 Planar graphs: Kuratowski's theorem

planar

A graph is called *planar* if it can be embedded in the plane: if it is isomorphic to a plane graph. A planar graph is *maximal*, or *maximally planar*, if it is planar but cannot be extended to a larger planar graph by adding an edge (but no vertex).

Drawings of maximal planar graphs are clearly maximally plane. The converse, however, is not obvious: when we start to draw a planar graph, could it happen that we get stuck half-way with a proper subgraph that is already maximally plane? Our first proposition says that this can never happen, that is, a plane graph is never maximally plane just because it is badly drawn:

Proposition 4.4.1.

- (i) *Every maximal plane graph is maximally planar.*
- (ii) *A planar graph with $n \geq 3$ vertices is maximally planar if and only if it has $3n - 6$ edges.*

(4.2.8)
(4.2.10)

Proof. Apply Proposition 4.2.8 and Corollary 4.2.10. \square

Which graphs are planar? As we saw in Corollary 4.2.11, no planar graph contains K^5 or $K_{3,3}$ as a topological minor. Our aim in this section is to prove the surprising converse, a classic theorem of Kuratowski: any graph without a topological K^5 or $K_{3,3}$ minor is planar.

Before we prove Kuratowski's theorem, let us note that it suffices to consider ordinary minors rather than topological ones:

Lemma 4.4.2. *A graph contains K^5 or $K_{3,3}$ as a minor if and only if it contains K^5 or $K_{3,3}$ as a topological minor.*

Proof. By Proposition 1.7.2 it suffices to show that every graph G with a K^5 minor contains either K^5 as a topological minor or $K_{3,3}$ as a minor. So suppose that $G \succ K^5$, and let $K \subseteq G$ be minimal such that $K = MK^5$. Then every branch set of K induces a tree in K , and between any two branch sets K has exactly one edge. If we take the tree induced by a branch set V_x and add to it the four edges joining it to other branch sets, we obtain another tree, T_x say. By the minimality of K , T_x has exactly 4 leaves, the 4 neighbours of V_x in other branch sets (Fig. 4.4.1). (1.7.2)

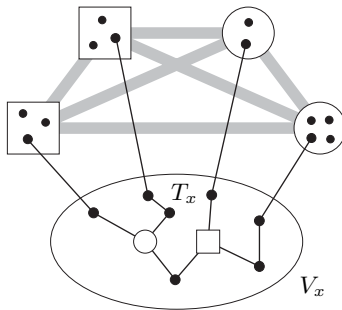


Fig. 4.4.1. Every MK^5 contains a TK^5 or $MK_{3,3}$

If each of the five trees T_x is a $TK_{1,4}$ then K is a TK^5 , and we are done. If one of the T_x is not a $TK_{1,4}$ then it has exactly two vertices of degree 3. Contracting V_x onto these two vertices, and every other branch set to a single vertex, we obtain a graph on 6 vertices containing a $K_{3,3}$. Thus, $G \succ K_{3,3}$ as desired. \square

We first prove Kuratowski's theorem for 3-connected graphs. This is the heart of the proof: the general case will then follow easily.

Lemma 4.4.3. *Every 3-connected graph G without a K^5 or $K_{3,3}$ minor is planar.*

(3.2.1)
(4.2.6)

xy

\tilde{G}

f, C

X, Y

Proof. We apply induction on $|G|$. For $|G| = 4$ we have $G = K^4$, and the assertion holds. Now let $|G| > 4$, and assume the assertion is true for smaller graphs. By Lemma 3.2.1, G has an edge xy such that G/xy is again 3-connected. Since the minor relation is transitive, G/xy has no K^5 or $K_{3,3}$ minor either. Thus, by the induction hypothesis, G/xy has a drawing \tilde{G} in the plane. Let f be the face of $\tilde{G} - v_{xy}$ containing the point v_{xy} , and let C be the boundary of f . Let $X := N_G(x) \setminus \{y\}$ and $Y := N_G(y) \setminus \{x\}$; then $X \cup Y \subseteq V(C)$, because $v_{xy} \in f$. Clearly,

\tilde{G}'

$$\tilde{G}' := \tilde{G} - \{v_{xy}v \mid v \in Y \setminus X\}$$

may be viewed as a drawing of $G - y$, in which the vertex x is represented by the point v_{xy} (Fig. 4.4.2). Our aim is to add y to this drawing to obtain a drawing of G .

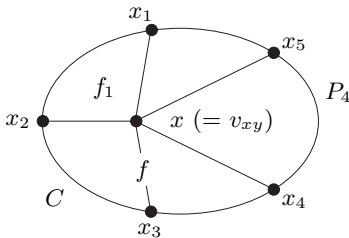


Fig. 4.4.2. \tilde{G}' as a drawing of $G - y$: the vertex x is represented by the point v_{xy}

x_1, \dots, x_k
 P_i

Since \tilde{G} is 3-connected, $\tilde{G} - v_{xy}$ is 2-connected, so C is a cycle (Proposition 4.2.6). Let x_1, \dots, x_k be an enumeration along this cycle of the vertices in X , and let $P_i = x_i \dots x_{i+1}$ be the X -paths on C between them ($i = 1, \dots, k$; with $x_{k+1} := x_1$). Let us show that $Y \subseteq V(P_i)$ for some i . If not, then either x and y have three common neighbours on C and form a TK^5 with these, or y has two neighbours on C that are separated in C by two neighbours of x , and these four vertices of C form with x and y the branch vertices of a $TK_{3,3}$. In either case have a contradiction, since G contains neither a TK^5 nor a $TK_{3,3}$.

C_i
 f_i

Now fix i so that $Y \subseteq P_i$. The set $C \setminus P_i$ is contained in one of the two faces of the cycle $C_i := x x_i P_i x_{i+1} x$; we denote the *other* face of C_i by f_i . Since f_i contains points of f (close to x) but no points of C , we have $f_i \subseteq f$. Moreover, the plane edges xx_j with $j \notin \{i, i+1\}$ meet C_i only in x and end outside f_i in $C \setminus P_i$, so f_i meets none of those edges. Hence $f_i \subseteq \mathbb{R}^2 \setminus \tilde{G}'$, that is, f_i is contained in (and hence equal to) a face of \tilde{G}' . We may therefore extend \tilde{G}' to a drawing of G by placing y and its incident edges in f_i . \square

Compared with other proofs of Kuratowski's theorem, the above proof has the attractive feature that it can easily be adapted to produce a drawing in which every inner face is convex (exercise); in particular, every edge can be drawn straight. Note that 3-connectedness is essential here: a 2-connected planar graph need not have a drawing with all inner faces convex (example?), although it always has a straight-line drawing (Exercise 12).

It is not difficult, in principle, to reduce the general Kuratowski theorem to the 3-connected case by manipulating and combining partial drawings assumed to exist by induction. For example, if $\kappa(G) = 2$ and $G = G_1 \cup G_2$ with $V(G_1 \cap G_2) = \{x, y\}$, and if G has no TK^5 or $TK_{3,3}$ subgraph, then neither $G_1 + xy$ nor $G_2 + xy$ has such a subgraph, and we may try to combine drawings of these graphs to one of $G + xy$. (If xy is already an edge of G , the same can be done with G_1 and G_2 .) For $\kappa(G) \leq 1$, things become even simpler. However, the geometric operations involved require some cumbersome shifting and scaling, even if all the plane edges occurring are assumed to be straight.

The following more combinatorial route is just as easy, and may be a welcome alternative.

Lemma 4.4.4. *Let \mathcal{X} be a set of 3-connected graphs. Let G be a graph with $\kappa(G) \leq 2$, and let G_1, G_2 be proper induced subgraphs of G such that $G = G_1 \cup G_2$ and $|G_1 \cap G_2| = \kappa(G)$. If G is edge-maximal without a topological minor in \mathcal{X} , then so are G_1 and G_2 , and $G_1 \cap G_2 = K^2$.* [7.3.1]

Proof. Note first that every vertex $v \in S := V(G_1 \cap G_2)$ has a neighbour in every component of $G_i - S$, $i = 1, 2$: otherwise $S \setminus \{v\}$ would separate G , contradicting $|S| = \kappa(G)$. By the maximality of G , every edge e added to G lies in a $TX \subseteq G + e$ with $X \in \mathcal{X}$. For all the choices of e considered below, the 3-connectedness of X will imply that the branch vertices of this TX all lie in the same G_i , say in G_1 . (The position of e will always be symmetrical with respect to G_1 and G_2 , so this assumption entails no loss of generality.) Then the TX meets G_2 at most in a path P corresponding to an edge of X . S
X
P

If $S = \emptyset$, we obtain an immediate contradiction by choosing e with one end in G_1 and the other in G_2 . If $S = \{v\}$ is a singleton, let e join a neighbour v_1 of v in $G_1 - S$ to a neighbour v_2 of v in $G_2 - S$ (Fig. 4.4.3). Then P contains both v and the edge v_1v_2 ; replacing vPv_1 with the edge vv_1 , we obtain a TX in $G_1 \subseteq G$, a contradiction.

So $|S| = 2$, say $S = \{x, y\}$. If $xy \notin G$, we let $e := xy$, and in the arising TX replace e by an x - y path through G_2 ; this gives a TX in G , a contradiction. Hence $xy \in G$, and $G[S] = K^2$ as claimed. x, y

It remains to show that G_1 and G_2 are edge-maximal without a topological minor in \mathcal{X} . So let e' be an additional edge for G_1 , say. Replacing xPy with the edge xy if necessary, we obtain a TX either

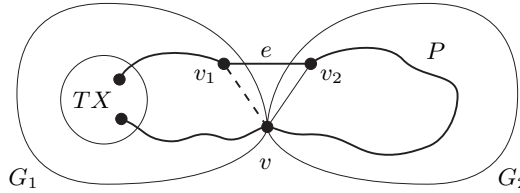


Fig. 4.4.3. If $G + e$ contains a TX , then so does G_1 or G_2

in $G_1 + e'$ (which shows the edge-maximality of G_1 , as desired) or in G_2 (which contradicts $G_2 \subseteq G$). \square

Lemma 4.4.5. *If $|G| \geq 4$ and G is edge-maximal with $TK^5, TK_{3,3} \not\subseteq G$, then G is 3-connected.*

(4.2.11) *Proof.* We apply induction on $|G|$. For $|G| = 4$, we have $G = K^4$ and the assertion holds. Now let $|G| > 4$, and let G be edge-maximal without a TK^5 or $TK_{3,3}$. Suppose $\kappa(G) \leq 2$, and choose G_1 and G_2 as in Lemma 4.4.4. For $\mathcal{X} := \{K^5, K_{3,3}\}$, the lemma says that $G_1 \cap G_2$ is a K^2 , with vertices x, y say. By Lemmas 4.4.4, 4.4.3 and the induction hypothesis, G_1 and G_2 are planar. For each $i = 1, 2$ separately, choose a drawing of G_i , a face f_i with the edge xy on its boundary, and a vertex $z_i \neq x, y$ on the boundary of f_i . Let K be a TK^5 or $TK_{3,3}$ in the abstract graph $G + z_1 z_2$ (Fig. 4.4.4).

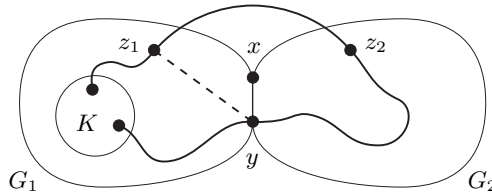


Fig. 4.4.4. A TK^5 or $TK_{3,3}$ in $G + z_1 z_2$

If all the branch vertices of K lie in the same G_i , then either $G_i + xz_i$ or $G_i + yz_i$ (or G_i itself, if z_i is already adjacent to x or y , respectively) contains a TK^5 or $TK_{3,3}$; this contradicts Corollary 4.2.11, since these graphs are planar by the choice of z_i . Since $G + z_1 z_2$ does not contain four independent paths between $(G_1 - G_2)$ and $(G_2 - G_1)$, these subgraphs cannot both contain a branch vertex of a TK^5 , and cannot both contain two branch vertices of a $TK_{3,3}$. Hence K is a $TK_{3,3}$ with only one branch vertex v in, say, $G_2 - G_1$. But then also the graph $G_1 + v + \{vx, vy, vz_1\}$, which is planar by the choice of z_1 , contains a $TK_{3,3}$. This contradicts Corollary 4.2.11. \square

Theorem 4.4.6. (Kuratowski 1930; Wagner 1937)

[4.5.1]
[12.4.3]

The following assertions are equivalent for graphs G :

- (i) G is planar;
- (ii) G contains neither K^5 nor $K_{3,3}$ as a minor;
- (iii) G contains neither K^5 nor $K_{3,3}$ as a topological minor.

Proof. Combine Corollary 4.2.11 with Lemmas 4.4.2, 4.4.3 and 4.4.5.

(4.2.11)

□

Corollary 4.4.7. Every maximal planar graph with at least four vertices is 3-connected.

Proof. Apply Lemma 4.4.5 and Theorem 4.4.6.

□

4.5 Algebraic planarity criteria

One of the most conspicuous features of a plane graph G are its *facial cycles*, the cycles that bound a face. If G is 2-connected it is covered by its facial cycles, so in a sense these form a ‘large’ set. In fact, the set of facial cycles is large even in the sense that they generate the entire cycle space: every cycle in G is easily seen to be the sum of the facial cycles (see below). On the other hand, the facial cycles only cover G ‘thinly’, as every edge lies on at most two of them. Our first aim in this section is to show that the existence of such a large yet thinly spread family of cycles is not only a conspicuous feature of planarity but lies at its very heart: it characterizes it.

facial
cycles

Let $G = (V, E)$ be any graph. We call a subset \mathcal{F} of its edge space $\mathcal{E}(G)$ *simple* if every edge of G lies in at most two sets of \mathcal{F} . For example, the cut space $\mathcal{C}^*(G)$ has a simple basis: according to Proposition 1.9.3 it is generated by the cuts $E(v)$ formed by all the edges at a given vertex v , and an edge $xy \in G$ lies in $E(v)$ only for $v = x$ and for $v = y$.

simple

Theorem 4.5.1. (MacLane 1937)

[4.6.3]

A graph is planar if and only if its cycle space has a simple basis.

Proof. The assertion being trivial for graphs of order at most 2, we consider a graph G of order at least 3. If $\kappa(G) \leq 1$, then G is the union of two proper induced subgraphs G_1, G_2 with $|G_1 \cap G_2| \leq 1$. Then $\mathcal{C}(G)$ is the direct sum of $\mathcal{C}(G_1)$ and $\mathcal{C}(G_2)$, and hence has a simple basis if and only if both $\mathcal{C}(G_1)$ and $\mathcal{C}(G_2)$ do (proof?). Moreover, G is planar if and only if both G_1 and G_2 are: this follows at once from Kuratowski's theorem, but also from easy geometrical considerations. The assertion for G thus follows inductively from those for G_1 and G_2 . For the rest of the proof, we now assume that G is 2-connected.

(1.9.2)
(1.9.6)
(4.1.1)
(4.2.2)
(4.2.6)
(4.4.6)

We first assume that G is planar and choose a drawing. By Proposition 4.2.6, the face boundaries of G are cycles, so they are elements of $\mathcal{C}(G)$. We shall show that the face boundaries generate all the cycles in G ; then $\mathcal{C}(G)$ has a simple basis by Lemma 4.2.2. Let $C \subseteq G$ be any cycle, and let f be its inner face. By Lemma 4.2.2, every edge e with $\bar{e} \subseteq f$ lies on exactly two face boundaries $G[f']$ with $f' \subseteq f$, and every edge of C lies on exactly one such face boundary. Hence the sum in $\mathcal{C}(G)$ of all those face boundaries is exactly C .

Conversely, let $\{C_1, \dots, C_k\}$ be a simple basis of $\mathcal{C}(G)$. Then, for every edge $e \in G$, also $\mathcal{C}(G - e)$ has a simple basis. Indeed, if e lies in just one of the sets C_i , say in C_1 , then $\{C_2, \dots, C_k\}$ is a simple basis of $\mathcal{C}(G - e)$; if e lies in two of the C_i , say in C_1 and C_2 , then $\{C_1 + C_2, C_3, \dots, C_k\}$ is such a basis. (Note that the two bases are indeed subsets of $\mathcal{C}(G - e)$ by Proposition 1.9.2.) Thus every subgraph of G has a cycle space with a simple basis. For our proof that G is planar, it thus suffices to show that the cycle spaces of K^5 and $K_{3,3}$ (and hence those of their subdivisions) do *not* have a simple basis: then G cannot contain a TK^5 or $TK_{3,3}$, and so is planar by Kuratowski's theorem.

Let us consider K^5 first. By Theorem 1.9.6, $\dim \mathcal{C}(K^5) = 6$; let $\mathcal{B} = \{C_1, \dots, C_6\}$ be a simple basis, and put $C_0 := C_1 + \dots + C_6$. As \mathcal{B} is linearly independent, none of the sets C_0, \dots, C_6 is empty, so each of them contains at least three edges (cf. Proposition 1.9.2). Moreover, as every edge from C_0 lies in just one of C_1, \dots, C_6 , the set $\{C_0, \dots, C_6\}$ is still simple. But this implies that K^5 should have more edges than it does, i.e. we obtain the contradiction of

$$21 = 7 \cdot 3 \leq |C_0| + \dots + |C_6| \leq 2 \|K^5\| = 20.$$

For $K_{3,3}$, Theorem 1.9.6 gives $\dim \mathcal{C}(K_{3,3}) = 4$; let $\mathcal{B} = \{C_1, \dots, C_4\}$ be a simple basis, and put $C_0 := C_1 + \dots + C_4$. As $K_{3,3}$ has girth 4, each C_i contains at least four edges. We then obtain the contradiction of

$$20 = 5 \cdot 4 \leq |C_0| + \dots + |C_4| \leq 2 \|K_{3,3}\| = 18.$$

□

It is one of the hidden beauties of planarity theory that two such abstract and seemingly unintuitive results about generating sets in cycle spaces as MacLane's theorem and Tutte's theorem 3.2.3 conspire to produce a very tangible planarity criterion for 3-connected graphs:

Theorem 4.5.2. (Kelmans 1978)

A 3-connected graph is planar if and only if every edge lies on at most (equivalently: exactly) two non-separating induced cycles.

Proof. The forward implication follows from Propositions 4.2.7 and 4.2.2 (and Proposition 4.2.6 for the 'exactly two' version); the backward implication follows from Theorems 3.2.3 and 4.5.1. □

(3.2.3)
(4.2.2)
(4.2.6)
(4.2.7)

4.6 Plane duality

In this section we shall use MacLane's theorem to uncover another connection between planarity and algebraic structure: a connection between the duality of plane graphs, defined below, and the duality of the cycle and cut space hinted at in Chapters 1.9 and 2.4.

A *plane multigraph* is a pair $G = (V, E)$ of finite sets (of *vertices* and *edges*, respectively) satisfying the following conditions:

plane
multigraph

- (i) $V \subseteq \mathbb{R}^2$;
- (ii) every edge is either an arc between two vertices or a polygon containing exactly one vertex (its *endpoint*);
- (iii) apart from its own endpoint(s), an edge contains no vertex and no point of any other edge.

We shall use terms defined for plane graphs freely for plane multigraphs. Note that, as in abstract multigraphs, both loops and double edges count as cycles.

Let us consider the plane multigraph G shown in Figure 4.6.1. Let us place a new vertex inside each face of G and link these new vertices up to form another plane multigraph G^* , as follows: for every edge e of G we link the two new vertices in the faces incident with e by an edge e^* crossing e ; if e is incident with only one face, we attach a loop e^* to the new vertex in that face, again crossing the edge e . The plane multigraph G^* formed in this way is then dual to G in the following sense: if we apply the same procedure as above to G^* , we obtain a plane multigraph very similar to G ; in fact, G itself may be reobtained from G^* in this way.

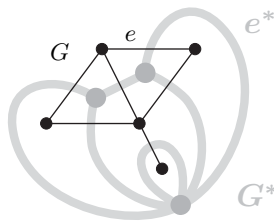


Fig. 4.6.1. A plane graph and its dual

To make this idea more precise, let $G = (V, E)$ and (V^*, E^*) be any two plane multigraphs, and put $F(G) =: F$ and $F((V^*, E^*)) =: F^*$. We call (V^*, E^*) a *plane dual* of G , and write $(V^*, E^*) =: G^*$, if there are bijections

plane
dual G^*

$$\begin{array}{lll} F \rightarrow V^* & E \rightarrow E^* & V \rightarrow F^* \\ f \mapsto v^*(f) & e \mapsto e^* & v \mapsto f^*(v) \end{array}$$

satisfying the following conditions:

- (i) $v^*(f) \in f$ for all $f \in F$;
- (ii) $|e^* \cap G| = |\dot{e}^* \cap \dot{e}| = |e \cap G^*| = 1$ for all $e \in E$, and in each of e and e^* this point is an inner point of a straight line segment;
- (iii) $v \in f^*(v)$ for all $v \in V$.

Every connected plane multigraph has a plane dual. Indeed, to satisfy condition (i) we start by picking from each face f of G a point $v^*(f)$ as a vertex for G^* . We can then link these vertices up by independent arcs as required by (ii), and using the connectedness of G show that there is indeed a bijection $V \rightarrow F^*$ satisfying (iii) (Exercise 27).

If G_1^* and G_2^* are two plane duals of G , then clearly $G_1^* \simeq G_2^*$; in fact, one can show that the natural bijection $v_1^*(f) \mapsto v_2^*(f)$ is a topological isomorphism between G_1^* and G_2^* . In this sense, we may speak of *the* plane dual G^* of G .

Finally, G is in turn a plane dual of G^* . Indeed, this is witnessed by the inverse maps of the bijections from the definition of G^* : setting $v^*(f^*(v)) := v$ and $f^*(v^*(f)) := f$ for $f^*(v) \in F^*$ and $v^*(f) \in V^*$, we see that conditions (i) and (iii) for G^* transform into (iii) and (i) for G , while condition (ii) is symmetrical in G and G^* . As duals are easily seen to be connected (Exercise 26), this symmetry implies that connectedness is also a necessary condition for G to have a dual.

Perhaps the most interesting aspect of plane duality is that it relates geometrically two types of edge sets—cycles and bonds—that we have previously seen to be algebraically related (Theorem 1.9.5):

[6.5.2]

Proposition 4.6.1. *For any connected plane multigraph G , an edge set $E \subseteq E(G)$ is the edge set of a cycle in G if and only if $E^* := \{e^* \mid e \in E\}$ is a minimal cut in G^* .*

(4.1.1)
(4.2.4)

Proof. By conditions (i) and (ii) in the definition of G^* , two vertices $v^*(f_1)$ and $v^*(f_2)$ of G^* lie in the same component of $G^* - E^*$ if and only if f_1 and f_2 lie in the same region of $\mathbb{R}^2 \setminus \bigcup E$: every $v^*(f_1) - v^*(f_2)$ path in $G^* - E^*$ is an arc between f_1 and f_2 in $\mathbb{R}^2 \setminus \bigcup E$, and conversely every such arc P (with $P \cap V(G) = \emptyset$) defines a walk in $G^* - E^*$ between $v^*(f_1)$ and $v^*(f_2)$.

Now if $C \subseteq G$ is a cycle and $E = E(C)$ then, by the Jordan curve theorem and the above correspondence, $G^* - E^*$ has exactly two components, so E^* is a minimal cut in G^* .

Conversely, if $E \subseteq E(G)$ is such that E^* is a cut in G^* , then, by Proposition 4.2.4 and the above correspondence, E contains the edges of a cycle $C \subseteq G$. If E^* is minimal as a cut, then E cannot contain any further edges (by the implication shown before), so $E = E(C)$. \square

Proposition 4.6.1 suggests the following generalization of plane duality to abstract multigraphs. Call a multigraph G^* an *abstract dual* of a multigraph G if $E(G^*) = E(G)$ and the bonds in G^* are precisely the edge sets of cycles in G . (Neither G nor G^* need be connected now.)

abstract
dual

This correspondence between cycles and bonds extends to the spaces they generate:

Proposition 4.6.2. *If G^* is an abstract dual of G , then the cut space of G^* is the cycle space of G , i.e.,*

$$\mathcal{C}^*(G^*) = \mathcal{C}(G).$$

Proof. Since the cycles of G are precisely the bonds of G^* , the subspace $\mathcal{C}(G)$ they generate in $\mathcal{E}(G) = \mathcal{E}(G^*)$ is the same as the subspace generated by the bonds in G^* . By Lemma 1.9.4,⁵ this is the space $\mathcal{C}^*(G^*)$. \square

(1.9.4)

By Theorem 1.9.5, Proposition 4.6.2 implies at once that if G^* is an abstract dual of G then G is an abstract dual of G^* . One can show that if G is 3-connected, then G^* is unique up to isomorphism.

Although the notion of abstract duality arose as a generalization of plane duality, it could have been otherwise. We knew already from Theorem 1.9.5 that the cycles and the bonds of a graph form natural and related sets of edges. It would not have been unthinkable to ask whether, for some graphs, the orthogonality between these collections of edge sets might give them sufficiently similar intersection patterns that a collection forming the cycles in one graph could form the bonds in another, and vice versa. In other words, for which graphs can we move their entire edge set to a new set of vertices, redefining incidences, so that precisely those sets of edges that used to form cycles now become bonds (and vice versa)? Put in this way, it seems surprising that this could ever be achieved, let alone for such a large and natural class of graphs as all planar graphs.

As the one of the highlights of classical planarity theory we now show that the planar graphs are *precisely* those for which this can be done. Admitting an abstract dual thus appears as a new planarity criterion. Conversely, the theorem can be read as a surprising topological characterization of the equally fundamental property of admitting an abstract dual:

Theorem 4.6.3. (Whitney 1933)

A graph is planar if and only if it has an abstract dual.

⁵ Although the lemma was stated for graphs only, its proof remains the same for multigraphs.

(1.9.3)
(4.5.1)

Proof. Let G be a planar graph, and consider any drawing. Every component⁶ C of this drawing has a plane dual C^* . Consider these C^* as abstract multigraphs, and let G^* be their disjoint union. Then the bonds of G^* are precisely the minimal cuts in the C^* , which by Proposition 4.6.1 correspond to the cycles in G .

Conversely, suppose that G has an abstract dual G^* . For a proof that G is planar, it suffices by Theorem 4.5.1 and Proposition 4.6.2 to show that $\mathcal{C}^*(G^*)$ has a simple basis. By Proposition 1.9.3, it does. \square

The duality theory for both abstract and plane graphs can be extended to infinite graphs. As these can have infinite bonds, their duals must then have ‘infinite cycles’. Such things do indeed exist, and are quite fascinating: they arise as topological circles in a space formed by the graph and its *ends*; see Chapter 8.5.

Exercises

1. Show that every graph can be embedded in \mathbb{R}^3 with all edges straight.
- 2.− Show directly by Lemma 4.1.2 that $K_{3,3}$ is not planar.
- 3.− Find an Euler formula for disconnected graphs.
4. Show that every connected planar graph with n vertices, m edges and finite girth g satisfies $m \leq \frac{g}{g-2}(n-2)$.
5. Show that every planar graph is a union of three forests.
6. Let G_1, G_2, \dots be an infinite sequence of pairwise non-isomorphic graphs. Show that if $\limsup \varepsilon(G_i) > 3$ then the graphs G_i have unbounded genus—that is to say, there is no (closed) surface S in which all the G_i can be embedded.
(Hint. You may use the fact that for every surface S there is a constant $\chi(S) \leq 2$ such that every graph embedded in S satisfies the generalized Euler formula of $n - m + \ell \geq \chi(S)$.)
7. Find a direct proof for planar graphs of Tutte’s theorem on the cycle space of 3-connected graphs (Theorem 3.2.3).
- 8.− Show that the two plane graphs in Figure 4.3.1 are not combinatorially (and hence not topologically) isomorphic.
9. Show that the two graphs in Figure 4.3.2 are combinatorially but not topologically isomorphic.
- 10.− Show that our definition of equivalence for planar embeddings does indeed define an equivalence relation.

⁶ More elegantly but less straightforwardly, use blocks instead of components and apply Lemma 3.1.1.

11. Find a 2-connected planar graph whose drawings are all topologically isomorphic but whose planar embeddings are not all equivalent.
- 12.⁺ Show that every plane graph is combinatorially isomorphic to a plane graph whose edges are all straight.
(Hint. Given a plane triangulation, construct inductively a graph-theoretically isomorphic plane graph whose edges are straight. Which additional property of the inner faces could help with the induction?)

Do not use Kuratowski's theorem in the following two exercises.

13. Show that any minor of a planar graph is planar. Deduce that a graph is planar if and only if it is the minor of a grid. (*Grids* are defined in Chapter 12.3.)
14. (i) Show that the planar graphs can in principle be characterized as in Kuratowski's theorem, i.e., that there exists a set \mathcal{X} of graphs such that a graph G is planar if and only if G has no topological minor in \mathcal{X} .
(ii) More generally, which graph properties can be characterized in this way?
- 15.⁻ Does every planar graph have a drawing with all inner faces convex?
16. Modify the proof of Lemma 4.4.3 so that all inner faces become convex.
17. Does every minimal non-planar graph G (i.e., every non-planar graph G whose proper subgraphs are all planar) contain an edge e such that $G - e$ is maximally planar? Does the answer change if we define 'minimal' with respect to minors rather than subgraphs?
18. Show that adding a new edge to a maximal planar graph of order at least 6 always produces both a TK^5 and a $TK_{3,3}$ subgraph.
19. Prove the general Kuratowski theorem from its 3-connected case by manipulating plane graphs, i.e. avoiding Lemma 4.4.5.
(This is not intended as an exercise in elementary topology; for the topological parts of the proof, a rough sketch will do.)
20. A graph is called *outerplanar* if it has a drawing in which every vertex lies on the boundary of the outer face. Show that a graph is outerplanar if and only if it contains neither K^4 nor $K_{2,3}$ as a minor.
21. Let $G = G_1 \cup G_2$, where $|G_1 \cap G_2| \leq 1$. Show that $\mathcal{C}(G)$ has a simple basis if both $\mathcal{C}(G_1)$ and $\mathcal{C}(G_2)$ have one.
- 22.⁺ Find a cycle space basis among the face boundaries of a 2-connected plane graph.
23. Show that a 2-connected plane graph is bipartite if and only if every face is bounded by an even cycle.

- 24.⁺ Let C be a closed curve in the plane that intersects itself at most once in any given point of the plane, and where every such self-intersection is a proper crossing. Call C *alternating* if we can turn these crossings into over- and underpasses in such a way that when we run along the curve the overpasses alternate with the underpasses.
- (i) Prove that every such curve is alternating, or find a counterexample.
 - (ii) Does the solution to (i) change if the curves considered are not closed?
- 25.⁻ What does the plane dual of a plane tree look like?
- 26.⁻ Show that the plane dual of a plane multigraph is connected.
- 27.⁺ Show that a connected plane multigraph has a plane dual.
28. Let G, G^* be dual plane multigraphs, and let $e \in E(G)$. Prove the following statements (with a suitable definition of G/e):
- (i) If e is not a bridge, then G^*/e^* is a plane dual of $G - e$.
 - (ii) If e is not a loop, then $G^* - e^*$ is a plane dual of G/e .
29. Show that any two plane duals of a plane multigraph are combinatorially isomorphic.
30. Let G, G^* be dual plane graphs. Prove the following statements:
- (i) If G is 2-connected, then G^* is 2-connected.
 - (ii) If G is 3-connected, then G^* is 3-connected.
 - (iii) If G is 4-connected, then G^* need not be 4-connected.
31. Let G, G^* be dual plane graphs. Let B_1, \dots, B_n be the blocks of G . Show that B_1^*, \dots, B_n^* are the blocks of G^* .
32. Show that if G^* is an abstract dual of a multigraph G , then G is an abstract dual of G^* .
33. Show that the following statements are equivalent for connected multigraphs $G = (V, E)$ and $G' = (V', E)$ with the same edge set:
- (i) G and G' are abstract duals of each other;
 - (ii) given any set $F \subseteq E$, the multigraph (V, F) is a tree if and only if $(V', E \setminus F)$ is a tree.

Notes

There is a very thorough monograph on the embedding of graphs in surfaces, including the plane: B. Mohar & C. Thomassen, *Graphs on Surfaces*, Johns Hopkins University Press 2001. Proofs of the results cited in Section 4.1, as well as all references for this chapter, can be found there. A good account of the Jordan curve theorem, both polygonal and general, is given also in J. Stillwell, *Classical topology and combinatorial group theory*, Springer 1980.

The short proof of Corollary 4.2.10 uses a trick that deserves special mention: the so-called *double counting* of pairs, illustrated in the text by a bipartite graph whose edges can be counted alternatively by summing its degrees on the left or on the right. Double counting is a technique widely used in combinatorics, and there will be more examples later in the book.

The material of Section 4.3 is not normally standard for an introductory graph theory course, and the rest of the chapter can be read independently of this section. However, the results of Section 4.3 are by no means unimportant. In a way, they have fallen victim to their own success: the shift from a topological to a combinatorial setting for planarity problems which they achieve has made the topological techniques developed there dispensable for most of planarity theory.

In its original version, Kuratowski's theorem was stated only for topological minors; the version for general minors was added by Wagner in 1937. Our proof of the 3-connected case (Lemma 4.4.3) is a weakening of a proof due to C. Thomassen, Planarity and duality of finite and infinite graphs, *J. Combin. Theory B* **29** (1980), 244–271, which yields a drawing in which all the inner faces are convex (Exercise 16). The existence of such ‘convex’ drawings for 3-connected planar graphs follows already from the theorem of Steinitz (1922) that these graphs are precisely the 1-skeletons of 3-dimensional convex polyhedra. Compare also W.T. Tutte, How to draw a graph, *Proc. London Math. Soc.* **13** (1963), 743–767.

As one readily observes, adding an edge to a maximal planar graph (of order at least 6) produces not only a topological K^5 or $K_{3,3}$, but both. In Chapter 7.3 we shall see that, more generally, every graph with n vertices and more than $3n - 6$ edges contains a TK^5 and, with one easily described class of exceptions, also a $TK_{3,3}$ (Ex. 26, Ch. 7).

The simple cycle space basis constructed in the proof of MacLane's theorem, which consists of the inner face boundaries, is canonical in the following sense: for every simple basis \mathcal{B} of the cycle space of a 2-connected planar graph there exists a drawing of that graph in which \mathcal{B} is precisely the set of inner face boundaries. (This is proved in Mohar & Thomassen, who also mention some further planarity criteria.) Our proof of the backward direction of MacLane's theorem is based on Kuratowski's theorem. A more direct approach, in which a planar embedding is actually constructed from a simple basis, is adopted in K. Wagner, *Graphentheorie*, BI Hochschultaschenbücher 1972.

Theorem 4.5.2 is widely known as ‘Tutte's planarity criterion’, because it follows at once from Tutte's 1963 Theorem 3.2.3 and the even earlier planarity criterion of MacLane, Theorem 4.5.1. However, Tutte appears to have been unaware of this. Theorem 4.5.2 was first noticed in the late 1970s, and proved independently of both Theorems 3.2.3 and 4.5.1, by A.K. Kelmans, The

concept of a vertex in a matroid, the non-separating cycles in a graph and a new criterion for graph planarity, in *Algebraic Methods in Graph Theory*, Vol. 1, Conf. Szeged 1978, *Colloq. Math. Soc. János Bolyai* **25** (1981) 345–388. Kelmans also reproved Theorem 3.2.3 (being unaware of Tutte’s proof), and noted that it can be combined with MacLane’s criterion to a proof of Theorem 4.5.2.

The proper setting for cycle-bond duality in abstract finite graphs (and beyond) is the theory of *matroids*; see J.G. Oxley, *Matroid Theory*, Oxford University Press 1992. Duality in infinite graphs is treated in H. Bruhn & R. Diestel, Duality in infinite graphs, *Combinatorics, Probability and Computing* (to appear).

How many colours do we need to colour the countries of a map in such a way that adjacent countries are coloured differently? How many days have to be scheduled for committee meetings of a parliament if every committee intends to meet for one day and some members of parliament serve on several committees? How can we find a school timetable of minimum total length, based on the information of how often each teacher has to teach each class?

A *vertex colouring* of a graph $G = (V, E)$ is a map $c: V \rightarrow S$ such that $c(v) \neq c(w)$ whenever v and w are adjacent. The elements of the set S are called the available *colours*. All that interests us about S is its size: typically, we shall be asking for the smallest integer k such that G has a k -colouring, a vertex colouring $c: V \rightarrow \{1, \dots, k\}$. This k is the (*vertex*-) *chromatic number* of G ; it is denoted by $\chi(G)$. A graph G with $\chi(G) = k$ is called k -chromatic; if $\chi(G) \leq k$, we call G k -colourable.

vertex
colouring

chromatic
number
 $\chi(G)$

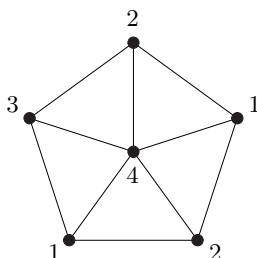


Fig. 5.0.1. A vertex colouring $V \rightarrow \{1, \dots, 4\}$

Note that a k -colouring is nothing but a vertex partition into k independent sets, now called *colour classes*; the non-trivial 2-colourable graphs, for example, are precisely the bipartite graphs. Historically, the colouring terminology comes from the map colouring problem stated

colour
classes

above, which leads to the problem of determining the maximum chromatic number of planar graphs. The committee scheduling problem, too, can be phrased as a vertex colouring problem—how?

edge
colouring

An *edge colouring* of $G = (V, E)$ is a map $c: E \rightarrow S$ with $c(e) \neq c(f)$ for any adjacent edges e, f . The smallest integer k for which a k -*edge-colouring* exists, i.e. an edge colouring $c: E \rightarrow \{1, \dots, k\}$, is the *edge-chromatic number*, or *chromatic index*, of G ; it is denoted by $\chi'(G)$. The third of our introductory questions can be modelled as an edge colouring problem in a bipartite multigraph (how?).

chromatic
index
 $\chi'(G)$

Clearly, every edge colouring of G is a vertex colouring of its line graph $L(G)$, and vice versa; in particular, $\chi'(G) = \chi(L(G))$. The problem of finding good edge colourings may thus be viewed as a restriction of the more general vertex colouring problem to this special class of graphs. As we shall see, this relationship between the two types of colouring problem is reflected by a marked difference in our knowledge about their solutions: while there are only very rough estimates for χ , its sister χ' always takes one of two values, either Δ or $\Delta + 1$.

5.1 Colouring maps and planar graphs

If any result in graph theory has a claim to be known to the world outside, it is the following *four colour theorem* (which implies that every map can be coloured with at most four colours):

Theorem 5.1.1. (Four Colour Theorem)

Every planar graph is 4-colourable.

Some remarks about the proof of the four colour theorem and its history can be found in the notes at the end of this chapter. Here, we prove the following weakening:

Proposition 5.1.2. (Five Colour Theorem)

Every planar graph is 5-colourable.

(4.1.1)
(4.2.10)

Proof. Let G be a plane graph with $n \geq 6$ vertices and m edges. We assume inductively that every plane graph with fewer than n vertices can be 5-coloured. By Corollary 4.2.10,

n, m

$$d(G) = 2m/n \leq 2(3n-6)/n < 6;$$

v
 H
 c

let $v \in G$ be a vertex of degree at most 5. By the induction hypothesis, the graph $H := G - v$ has a vertex colouring $c: V(H) \rightarrow \{1, \dots, 5\}$. If c uses at most 4 colours for the neighbours of v , we can extend it to a 5-colouring of G . Let us assume, therefore, that v has exactly 5 neighbours, and that these have distinct colours.

Let D be an open disc around v , so small that it meets only those five straight edge segments of G that contain v . Let us enumerate these segments according to their cyclic position in D as s_1, \dots, s_5 , and let vv_i be the edge containing s_i ($i = 1, \dots, 5$; Fig. 5.1.1). Without loss of generality we may assume that $c(v_i) = i$ for each i .

D
 s_1, \dots, s_5
 v_1, \dots, v_5

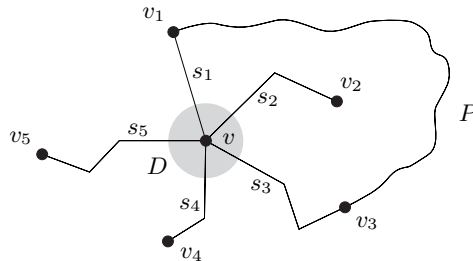


Fig. 5.1.1. The proof of the five colour theorem

Let us show first that every v_1 – v_3 path $P \subseteq H$ separates v_2 from v_4 in H . Clearly, this is the case if and only if the cycle $C := vv_1Pv_3v$ separates v_2 from v_4 in G . We prove this by showing that v_2 and v_4 lie in different faces of C .

P
 C

Let us pick an inner point x_2 of s_2 in D and an inner point x_4 of s_4 in D . Then in $D \setminus (s_1 \cup s_3) \subseteq \mathbb{R}^2 \setminus C$ every point can be linked by a polygonal arc to x_2 or to x_4 . This implies that x_2 and x_4 (and hence also v_2 and v_4) lie in different faces of C : otherwise D would meet only one of the two faces of C , which would contradict the fact that v lies on the frontier of both these faces (Theorem 4.1.1).

Given $i, j \in \{1, \dots, 5\}$, let $H_{i,j}$ be the subgraph of H induced by the vertices coloured i or j . We may assume that the component C_1 of $H_{1,3}$ containing v_1 also contains v_3 . Indeed, if we interchange the colours 1 and 3 at all the vertices of C_1 , we obtain another 5-colouring of H ; if $v_3 \notin C_1$, then v_1 and v_3 are both coloured 3 in this new colouring, and we may assign colour 1 to v . Thus, $H_{1,3}$ contains a v_1 – v_3 path P . As shown above, P separates v_2 from v_4 in H . Since $P \cap H_{2,4} = \emptyset$, this means that v_2 and v_4 lie in different components of $H_{2,4}$. In the component containing v_2 , we now interchange the colours 2 and 4, thus recolouring v_2 with colour 4. Now v no longer has a neighbour coloured 2, and we may give it this colour. \square

$H_{i,j}$

As a backdrop to the two famous theorems above, let us cite another well-known result:

Theorem 5.1.3. (Grötzsch 1959)

Every planar graph not containing a triangle is 3-colourable.

5.2 Colouring vertices

How do we determine the chromatic number of a given graph? How can we *find* a vertex-colouring with as few colours as possible? How does the chromatic number relate to other graph invariants, such as average degree, connectivity or girth?

Straight from the definition of the chromatic number we may derive the following upper bound:

Proposition 5.2.1. *Every graph G with m edges satisfies*

$$\chi(G) \leq \frac{1}{2} + \sqrt{2m + \frac{1}{4}}.$$

Proof. Let c be a vertex colouring of G with $k = \chi(G)$ colours. Then G has at least one edge between any two colour classes: if not, we could have used the same colour for both classes. Thus, $m \geq \frac{1}{2}k(k-1)$. Solving this inequality for k , we obtain the assertion claimed. \square

greedy
algorithm

One obvious way to colour a graph G with not too many colours is the following *greedy algorithm*: starting from a fixed vertex enumeration v_1, \dots, v_n of G , we consider the vertices in turn and colour each v_i with the first available colour—e.g., with the smallest positive integer not already used to colour any neighbour of v_i among v_1, \dots, v_{i-1} . In this way, we never use more than $\Delta(G) + 1$ colours, even for unfavourable choices of the enumeration v_1, \dots, v_n . If G is complete or an odd cycle, then this is even best possible.

In general, though, this upper bound of $\Delta + 1$ is rather generous, even for greedy colourings. Indeed, when we come to colour the vertex v_i in the above algorithm, we only need a supply of $d_{G[v_1, \dots, v_i]}(v_i) + 1$ rather than $d_G(v_i) + 1$ colours to proceed; recall that, at this stage, the algorithm ignores any neighbours v_j of v_i with $j > i$. Hence in most graphs, there will be scope for an improvement of the $\Delta + 1$ bound by choosing a particularly suitable vertex ordering to start with: one that picks vertices of large degree early (when most neighbours are ignored) and vertices of small degree last. Locally, the number $d_{G[v_1, \dots, v_i]}(v_i) + 1$ of colours required will be smallest if v_i has minimum degree in $G[v_1, \dots, v_i]$. But this is easily achieved: we just choose v_n first, with $d(v_n) = \delta(G)$, then choose as v_{n-1} a vertex of minimum degree in $G - v_n$, and so on.

colouring
number
 $\text{col}(G)$

The least number k such that G has a vertex enumeration in which each vertex is preceded by fewer than k of its neighbours is called the *colouring number* $\text{col}(G)$ of G . The enumeration we just discussed shows that $\text{col}(G) \leq \max_{H \subseteq G} \delta(H) + 1$. But for $H \subseteq G$ clearly also $\text{col}(G) \geq \text{col}(H)$ and $\text{col}(H) \geq \delta(H) + 1$, since the ‘back-degree’ of the last vertex in any enumeration of H is just its ordinary degree in H , which is at least $\delta(H)$. So we have proved the following:

Proposition 5.2.2. *Every graph G satisfies*

$$\chi(G) \leq \text{col}(G) = \max \{ \delta(H) \mid H \subseteq G \} + 1.$$

□

Corollary 5.2.3. *Every graph G has a subgraph of minimum degree at least $\chi(G) - 1$.*

□

[9.2.1]
[7.3.9]
[9.2.3]
[11.2.3]

The colouring number of a graph is closely related to its arboricity; see the remark following Theorem 2.4.4.

As we have seen, every graph G satisfies $\chi(G) \leq \Delta(G) + 1$, with equality for complete graphs and odd cycles. In all other cases, this general bound can be improved a little:

Theorem 5.2.4. (Brooks 1941)

Let G be a connected graph. If G is neither complete nor an odd cycle, then

$$\chi(G) \leq \Delta(G).$$

Proof. We apply induction on $|G|$. If $\Delta(G) \leq 2$, then G is a path or a cycle, and the assertion is trivial. We therefore assume that $\Delta := \Delta(G) \geq 3$, and that the assertion holds for graphs of smaller order. Suppose that $\chi(G) > \Delta$.

Let $v \in G$ be a vertex and $H := G - v$. Then $\chi(H) \leq \Delta$: by induction, every component H' of H satisfies $\chi(H') \leq \Delta(H') \leq \Delta$ unless H' is complete or an odd cycle, in which case $\chi(H') = \Delta(H') + 1 \leq \Delta$ as every vertex of H' has maximum degree in H' and one such vertex is also adjacent to v in G .

Since H can be Δ -coloured but G cannot, we have the following:

Every Δ -colouring of H uses all the colours $1, \dots, \Delta$ on the neighbours of v ; in particular, $d(v) = \Delta$. (1)

Given any Δ -colouring of H , let us denote the neighbour of v coloured i by v_i , $i = 1, \dots, \Delta$. For all $i \neq j$, let $H_{i,j}$ denote the subgraph of H spanned by all the vertices coloured i or j .

For all $i \neq j$, the vertices v_i and v_j lie in a common component $C_{i,j}$ of $H_{i,j}$. (2)

Otherwise we could interchange the colours i and j in one of those components; then v_i and v_j would be coloured the same, contrary to (1).

$C_{i,j}$ is always a v_i - v_j path. (3)

Indeed, let P be a v_i - v_j path in $C_{i,j}$. As $d_H(v_i) \leq \Delta - 1$, the neighbours of v_i have pairwise different colours: otherwise we could recolour v_i ,

Δ

v, H

v_1, \dots, v_Δ
 $H_{i,j}$

 $C_{i,j}$

contrary to (1). Hence the neighbour of v_i on P is its only neighbour in $C_{i,j}$, and similarly for v_j . Thus if $C_{i,j} \neq P$, then P has an inner vertex with three identically coloured neighbours in H ; let u be the first such vertex on P (Fig. 5.2.1). Since at most $\Delta - 2$ colours are used on the neighbours of u , we may recolour u . But this makes $P\hat{u}$ into a component of $H_{i,j}$, contradicting (2).

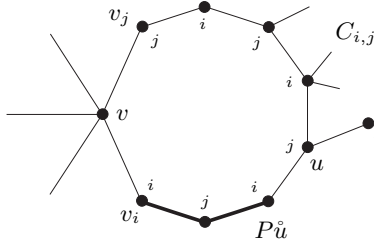


Fig. 5.2.1. The proof of (3) in Brooks's theorem

For distinct i, j, k , the paths $C_{i,j}$ and $C_{i,k}$ meet only in v_i . (4)

For if $v_i \neq u \in C_{i,j} \cap C_{i,k}$, then u has two neighbours coloured j and two coloured k , so we may recolour u . In the new colouring, v_i and v_j lie in different components of $H_{i,j}$, contrary to (2).

The proof of the theorem now follows easily. If the neighbours of v are pairwise adjacent, then each has Δ neighbours in $N(v) \cup \{v\}$ already, so $G = G[N(v) \cup \{v\}] = K^{\Delta+1}$. As G is complete, there is nothing to show. We may thus assume that $v_1 v_2 \notin G$, where v_1, \dots, v_Δ derive their names from some fixed Δ -colouring c of H . Let $u \neq v_2$ be the neighbour of v_1 on the path $C_{1,2}$; then $c(u) = 2$. Interchanging the colours 1 and 3 in $C_{1,3}$, we obtain a new colouring c' of H ; let $v'_i, H'_{i,j}, C'_{i,j}$ etc. be defined with respect to c' in the obvious way. As a neighbour of $v_1 = v'_3$, our vertex u now lies in $C'_{2,3}$, since $c'(u) = c(u) = 2$. By (4) for c , however, the path $\hat{v}_1 C_{1,2}$ retained its original colouring, so $u \in \hat{v}_1 C_{1,2} \subseteq C'_{1,2}$. Hence $u \in C'_{2,3} \cap C'_{1,2}$, contradicting (4) for c' . \square

As we have seen, a graph G of large chromatic number must have large maximum degree: trivially at least $\chi(G) - 1$, and less trivially at least $\chi(G)$ (in most cases). What more can we say about the structure of graphs with large chromatic number?

One obvious possible cause for $\chi(G) \geq k$ is the presence of a K^k subgraph. This is a local property of G , compatible with arbitrary values of global invariants such as ε and κ . Hence, the assumption of $\chi(G) \geq k$ does not tell us anything about those invariants for G itself. It does, however, imply the existence of a subgraph where those invariants are large: by Corollary 5.2.3, G has a subgraph H with $\delta(H) \geq k - 1$, and hence by Theorem 1.4.3 a subgraph H' with $\kappa(H') \geq \lfloor \frac{1}{4}(k - 1) \rfloor$.

But is, conversely, the somewhat higher density of those subgraphs in any sense the ‘cause’ for χ to be large? That is to say, do arbitrary graphs with such values of δ and κ in turn have large chromatic number, say at least $f(k)$ for some function $f: \mathbb{N} \rightarrow \mathbb{N}$ tending to infinity (however slowly)? No, not at all: the graphs $K_{n,n}$, for example, have a minimum degree and connectivity that exceeds any bound in terms of k as $n \rightarrow \infty$, but are only 2-chromatic. Thus, the sort of large (constant¹) average or minimum degree that a high chromatic number can force in a suitable subgraph is itself not nearly large enough to force even $\chi > 2$.

Yet even if local edge density is not by itself responsible for χ to be large, it might still be the case that, somehow, a chromatic number of at least k forces the existence of one of finitely many ‘canonical’ subgraphs of chromatic number at least, say, $f(k)$ (with f as above). However, this is radically not the case: as soon as a graph H contains a cycle (which highly chromatic graphs clearly do), we cannot force an arbitrary graph G to contain a copy of H just by making $\chi(G)$ large enough:

Theorem 5.2.5. (Erdős 1959)

For every integer k there exists a graph G with girth $g(G) > k$ and chromatic number $\chi(G) > k$.

Theorem 5.2.5 was first proved non-constructively using random graphs, and we shall give this proof in Chapter 11.2. Constructing graphs of large chromatic number and girth directly is not easy; cf. Exercise 23 for the simplest case.

The message of Erdős’s theorem is that, contrary to our initial guess, large chromatic number can occur as a purely global phenomenon: note that locally, around each vertex, a graph of large girth looks just like a tree, and in particular is 2-colourable there. But what exactly can cause high chromaticity as a global phenomenon remains a mystery.

Nevertheless, there exists a simple—though not always short—procedure to construct all the graphs of chromatic number at least k . For each $k \in \mathbb{N}$, let us define the class of *k-constructible* graphs recursively as follows:

k-constructible

- (i) K^k is *k-constructible*.
- (ii) If G is *k-constructible* and $x, y \in V(G)$ are non-adjacent, then also $(G + xy)/xy$ is *k-constructible*.
- (iii) If G_1, G_2 are *k-constructible* and there are vertices x, y_1, y_2 such that $G_1 \cap G_2 = \{x\}$ and $xy_1 \in E(G_1)$ and $xy_2 \in E(G_2)$, then also $(G_1 \cup G_2) - xy_1 - xy_2 + y_1y_2$ is *k-constructible* (Fig. 5.2.2).

¹ Which non-constant average degree will force the existence of a given subgraph will be a topic in Chapter 7.

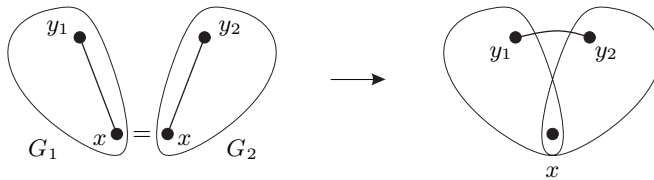


Fig. 5.2.2. The Hajós construction (iii)

One easily checks inductively that all k -constructible graphs—and hence their supergraphs—are at least k -chromatic. Indeed, if $(G + xy)/xy$ as in (ii) has a colouring with fewer than k colours, then this defines such a colouring also for G , a contradiction. Similarly, in any colouring of the graph constructed in (iii), the vertices y_1 and y_2 do not both have the same colour as x , so this colouring induces a colouring of either G_1 or G_2 and hence uses at least k colours.

It is remarkable, though, that the converse holds too:

Theorem 5.2.6. (Hajós 1961)

Let G be a graph and $k \in \mathbb{N}$. Then $\chi(G) \geq k$ if and only if G has a k -constructible subgraph.

Proof. Let G be a graph with $\chi(G) \geq k$; we show that G has a k -constructible subgraph. Suppose not; then $k \geq 3$. Adding some edges if necessary, let us make G edge-maximal with the property that none of its subgraphs is k -constructible. Now G is not a complete r -partite graph for any r : for then $\chi(G) \geq k$ would imply $r \geq k$, and G would contain the k -constructible graph K^k .

Since G is not a complete multipartite graph, non-adjacency is not an equivalence relation on $V(G)$. So there are vertices y_1, x, y_2 such that $y_1x, xy_2 \notin E(G)$ but $y_1y_2 \in E(G)$. Since G is edge-maximal without a k -constructible subgraph, each edge xy_i lies in some k -constructible subgraph H_i of $G + xy_i$ ($i = 1, 2$).

Let H'_2 be an isomorphic copy of H_2 that contains x and $H_2 - H_1$ but is otherwise disjoint from G , together with an isomorphism $v \mapsto v'$ from H_2 to H'_2 that fixes $H_2 \cap H'_2$ pointwise. Then $H_1 \cap H'_2 = \{x\}$, so

$$H := (H_1 \cup H'_2) - xy_1 - xy'_2 + y_1y'_2$$

is k -constructible by (iii). One vertex at a time, let us identify in H each vertex $v' \in H'_2 - G$ with its partner v ; since vv' is never an edge of H , each of these identifications amounts to a construction step of type (ii). Eventually, we obtain the graph

$$(H_1 \cup H_2) - xy_1 - xy_2 + y_1y_2 \subseteq G;$$

this is the desired k -constructible subgraph of G . □

5.3 Colouring edges

Clearly, every graph G satisfies $\chi'(G) \geq \Delta(G)$. For bipartite graphs, we have equality here:

Proposition 5.3.1. (König 1916)

[5.4.5]

Every bipartite graph G satisfies $\chi'(G) = \Delta(G)$.

Proof. We apply induction on $\|G\|$. For $\|G\| = 0$ the assertion holds. Now assume that $\|G\| \geq 1$, and that the assertion holds for graphs with fewer edges. Let $\Delta := \Delta(G)$, pick an edge $xy \in G$, and choose a Δ -edge-colouring of $G - xy$ by the induction hypothesis. Let us refer to the edges coloured α as α -edges, etc.

(1.6.1)

 Δ, xy α -edge

In $G - xy$, each of x and y is incident with at most $\Delta - 1$ edges. Hence there are $\alpha, \beta \in \{1, \dots, \Delta\}$ such that x is not incident with an α -edge and y is not incident with a β -edge. If $\alpha = \beta$, we can colour the edge xy with this colour and are done; so we may assume that $\alpha \neq \beta$, and that x is incident with a β -edge.

 α, β

Let us extend this edge to a maximal walk W from x whose edges are coloured β and α alternately. Since no such walk contains a vertex twice (why not?), W exists and is a path. Moreover, W does not contain y : if it did, it would end in y on an α -edge (by the choice of β) and thus have even length, so $W + xy$ would be an odd cycle in G (cf. Proposition 1.6.1). We now recolour all the edges on W , swapping α with β . By the choice of α and the maximality of W , adjacent edges of $G - xy$ are still coloured differently. We have thus found a Δ -edge-colouring of $G - xy$ in which neither x nor y is incident with a β -edge. Colouring xy with β , we extend this colouring to a Δ -edge-colouring of G . \square

Theorem 5.3.2. (Vizing 1964)

Every graph G satisfies

$$\Delta(G) \leq \chi'(G) \leq \Delta(G) + 1.$$

Proof. We prove the second inequality by induction on $\|G\|$. For $\|G\| = 0$ it is trivial. For the induction step let $G = (V, E)$ with $\Delta := \Delta(G) > 0$ be given, and assume that the assertion holds for graphs with fewer edges. Instead of ‘ $(\Delta + 1)$ -edge-colouring’ let us just say ‘colouring’. An edge coloured α will again be called an α -edge.

 V, E Δ

colouring

 α -edge

For every edge $e \in G$ there exists a colouring of $G - e$, by the induction hypothesis. In such a colouring, the edges at a given vertex v use at most $d(v) \leq \Delta$ colours, so some colour $\beta \in \{1, \dots, \Delta + 1\}$ is missing at v . For any other colour α , there is a unique maximal walk (possibly trivial) starting at v , whose edges are coloured alternately α and β . This walk is a path; we call it the α/β -path from v .

missing

 α/β -path

Suppose that G has no colouring. Then the following holds:

Given $xy \in E$, and any colouring of $G - xy$ in which the colour α is missing at x and the colour β is missing at y , the α/β -path from y ends in x . (1)

Otherwise we could interchange the colours α and β along this path and colour xy with α , obtaining a colouring of G (contradiction).

Let $xy_0 \in G$ be an edge. By induction, $G_0 := G - xy_0$ has a colouring c_0 . Let α be a colour missing at x in this colouring. Further, let y_0, y_1, \dots, y_k be a maximal sequence of distinct neighbours of x in G , such that $c_0(xy_i)$ is missing in c_0 at y_{i-1} for each $i = 1, \dots, k$. For each of the graphs $G_i := G - xy_i$ we define a colouring c_i , setting

$$c_i(e) := \begin{cases} c_0(xy_{j+1}) & \text{for } e = xy_j \text{ with } j \in \{0, \dots, i-1\} \\ c_0(e) & \text{otherwise;} \end{cases}$$

note that in each of these colourings the same colours are missing at x as in c_0 .

Now let β be a colour missing at y_k in c_0 . Clearly, β is still missing at y_k in c_k . If β were also missing at x , we could colour xy_k with β and thus extend c_k to a colouring of G . Hence, x is incident with a β -edge (in every colouring). By the maximality of k , therefore, there is an $i \in \{1, \dots, k-1\}$ such that

$$c_0(xy_i) = \beta. \quad (2)$$

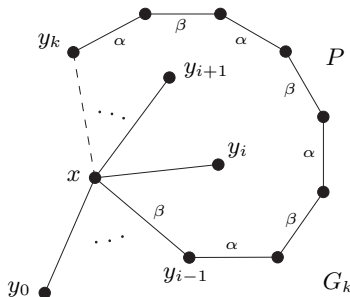


Fig. 5.3.1. The α/β -path P in G_k

Let P be the α/β -path from y_k in G_k (with respect to c_k ; Fig. 5.3.1). By (1), P ends in x , and it does so on a β -edge, since α is missing at x . As $\beta = c_0(xy_i) = c_k(xy_{i-1})$, this is the edge xy_{i-1} . In c_0 , however, and hence also in c_{i-1} , β is missing at y_{i-1} (by (2) and the choice of y_i); let P' be the α/β -path from y_{i-1} in G_{i-1} (with respect to c_{i-1}). Since P' is uniquely determined, it starts with $y_{i-1}Py_k$; note that the edges of $P\hat{x}$ are coloured the same in c_{i-1} as in c_k . But in c_0 , and hence in c_{i-1} , there is no β -edge at y_k (by the choice of β). Therefore P' ends in y_k , contradicting (1). \square

Vizing's theorem divides the finite graphs into two classes according to their chromatic index; graphs satisfying $\chi' = \Delta$ are called (imaginatively) *class 1*, those with $\chi' = \Delta + 1$ are *class 2*.

5.4 List colouring

In this section, we take a look at a relatively recent generalization of the concepts of colouring studied so far. This generalization may seem a little far-fetched at first glance, but it turns out to supply a fundamental link between the classical (vertex and edge) chromatic numbers of a graph and its other invariants.

Suppose we are given a graph $G = (V, E)$, and for each vertex of G a list of colours permitted at that particular vertex: when can we colour G (in the usual sense) so that each vertex receives a colour from its list? More formally, let $(S_v)_{v \in V}$ be a family of sets. We call a vertex colouring c of G with $c(v) \in S_v$ for all $v \in V$ a colouring *from the lists* S_v . The graph G is called *k-list-colourable*, or *k-choosable*, if, for every family $(S_v)_{v \in V}$ with $|S_v| = k$ for all v , there is a vertex colouring of G from the lists S_v . The least integer k for which G is *k-choosable* is the *list-chromatic number*, or *choice number* $\text{ch}(G)$ of G .

k-choosable

*choice
number
 $\text{ch}(G)$*

List-colourings of edges are defined analogously. The least integer k such that G has an edge colouring from any family of lists of size k is the *list-chromatic index* $\text{ch}'(G)$ of G ; formally, we just set $\text{ch}'(G) := \text{ch}(L(G))$, where $L(G)$ is the line graph of G .

$\text{ch}'(G)$

In principle, showing that a given graph is *k-choosable* is more difficult than proving it to be *k-colourable*: the latter is just the special case of the former where all lists are equal to $\{1, \dots, k\}$. Thus,

$$\text{ch}(G) \geq \chi(G) \quad \text{and} \quad \text{ch}'(G) \geq \chi'(G)$$

for all graphs G .

In spite of these inequalities, many of the known upper bounds for the chromatic number have turned out to be valid for the choice number, too. Examples for this phenomenon include Brooks's theorem and Proposition 5.2.2; in particular, graphs of large choice number still have subgraphs of large minimum degree. On the other hand, it is easy to construct graphs for which the two invariants are wide apart (Exercise 25). Taken together, these two facts indicate a little how far those general upper bounds on the chromatic number may be from the truth.

The following theorem shows that, in terms of its relationship to other graph invariants, the choice number differs fundamentally from the chromatic number. As mentioned before, there are 2-chromatic graphs of arbitrarily large minimum degree, e.g. the graphs $K_{n,n}$. The choice number, however, will be forced up by large values of invariants like δ , ε or κ :

Theorem 5.4.1. (Alon 1993)

There exists a function $f: \mathbb{N} \rightarrow \mathbb{N}$ such that, given any integer k , all graphs G with average degree $d(G) \geq f(k)$ satisfy $\text{ch}(G) \geq k$.

The proof of Theorem 5.4.1 uses probabilistic methods as introduced in Chapter 11.

Although statements of the form $\text{ch}(G) \leq k$ are formally stronger than the corresponding statement of $\chi(G) \leq k$, they can be easier to prove. A pretty example is the list version of the five colour theorem: every planar graph is 5-choosable. The proof of this does not use the five colour theorem (or even Euler's formula, on which the proof of the five colour theorem is based). We thus reobtain the five colour theorem as a corollary, with a very different proof.

Theorem 5.4.2. (Thomassen 1994)

Every planar graph is 5-choosable.

(4.2.8) *Proof.* We shall prove the following assertion for all plane graphs G with at least 3 vertices:

Suppose that every inner face of G is bounded by a triangle and its outer face by a cycle $C = v_1 \dots v_k v_1$. Suppose further that v_1 has already been coloured with the colour 1, and v_2 has been coloured 2. Suppose finally that with every other vertex of C a list of at least 3 colours is associated, and with every vertex of $G - C$ a list of at least 5 colours. Then the colouring of v_1 and v_2 can be extended to a colouring of G from the given lists. (*)

Let us check first that (*) implies the assertion of the theorem. Let any plane graph be given, together with a list of 5 colours for each vertex. Add edges to this graph until it is a maximal plane graph G . By Proposition 4.2.8, G is a plane triangulation; let $v_1 v_2 v_3 v_1$ be the boundary of its outer face. We now colour v_1 and v_2 (differently) from their lists, and extend this colouring by (*) to a colouring of G from the lists given.

Let us now prove (*), by induction on $|G|$. If $|G| = 3$, then $G = C$ and the assertion is trivial. Now let $|G| \geq 4$, and assume (*) for smaller graphs. If C has a chord vw , then vw lies on two unique cycles $C_1, C_2 \subseteq C + vw$ with $v_1 v_2 \in C_1$ and $v_1 v_2 \notin C_2$. For $i = 1, 2$, let G_i denote the subgraph of G induced by the vertices lying on C_i or in its inner face (Fig. 5.4.1). Applying the induction hypothesis first to G_1 and then—with the colours now assigned to v and w —to G_2 yields the desired colouring of G .

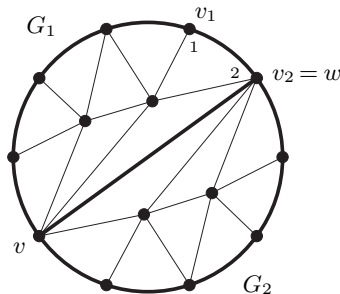


Fig. 5.4.1. The induction step with a chord vw ; here the case of $w = v_2$

If C has no chord, let $v_1, u_1, \dots, u_m, v_{k-1}$ be the neighbours of v_k in their natural cyclic order around v_k ; ² by definition of C , all those neighbours u_i lie in the inner face of C (Fig. 5.4.2). As the inner faces of C are bounded by triangles, $P := v_1 u_1 \dots u_m v_{k-1}$ is a path in G , and $C' := P \cup (C - v_k)$ a cycle.

u_1, \dots, u_m

C'

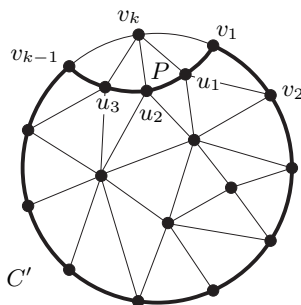


Fig. 5.4.2. The induction step without a chord

We now choose two different colours $j, \ell \neq 1$ from the list of v_k and delete these colours from the lists of all the vertices u_i . Then every list of a vertex on C' still has at least 3 colours, so by induction we may colour C' and its interior, i.e. the graph $G - v_k$. At least one of the two colours j, ℓ is not used for v_{k-1} , and we may assign that colour to v_k . \square

As is often the case with induction proofs, the key to the proof above lies in its delicately balanced strengthening of the assertion proved. Compared with ordinary colouring, the task of finding a suitable strengthening is helped greatly by the possibility to give different vertices lists of different lengths, and thus to tailor the colouring problem more fittingly to the structure of the graph. This suggests that maybe in other unsolved

² as in the first proof of the five colour theorem

colouring problems too it might be of advantage to aim straight for their list version, i.e. to prove an assertion of the form $\text{ch}(G) \leq k$ instead of the formally weaker $\chi(G) \leq k$. Unfortunately, this approach fails for the four colour theorem: planar graphs are *not* in general 4-choosable.

As mentioned before, the chromatic number of a graph and its choice number may differ a lot. Surprisingly, however, no such examples are known for edge colourings. Indeed it has been conjectured that none exist:

List Colouring Conjecture. *Every graph G satisfies $\text{ch}'(G) = \chi'(G)$.*

We shall prove the list colouring conjecture for bipartite graphs. As a tool we shall use orientations of graphs, defined in Chapter 1.10. If D is a directed graph and $v \in V(D)$, we denote by $N^+(v)$ the set, and by $d^+(v)$ the number, of vertices w such that D contains an edge directed from v to w .

To see how orientations come into play in the context of colouring, recall the greedy algorithm from Section 5.2. This colours the vertices of a graph G in turn, following a previously fixed ordering (v_1, \dots, v_n) . This ordering defines an orientation of G if we orient every edge $v_i v_j$ ‘backwards’, that is, from v_i to v_j if $i > j$. Then to determine a colour for v_i the algorithm only looks at previously coloured neighbours of v_i , those to which v_i sends a directed edge. In particular, if $d^+(v) < k$ for all vertices v , the algorithm will use at most k colours.

If we rewrite the proof of this fact (rather awkwardly) as a formal induction on k , we notice that the essential property of the set U of vertices coloured 1 is that every vertex in $G - U$ sends an edge to U : this ensures that $d_{G-U}^+(v) < d_G^+(v)$ for all $v \in G - U$, so we can colour $G - U$ with the remaining $k - 1$ colours by the induction hypothesis.

The following lemma generalizes these observations to list colouring, and to orientations D of G that do not necessarily come from a vertex enumeration but may contain some directed cycles. Let us call an independent set $U \subseteq V(D)$ a *kernel* of D if, for every vertex $v \in D - U$, there is an edge in D directed from v to a vertex in U . Note that kernels of non-empty directed graphs are themselves non-empty.

Lemma 5.4.3. *Let H be a graph and $(S_v)_{v \in V(H)}$ a family of lists. If H has an orientation D with $d^+(v) < |S_v|$ for every v , and such that every induced subgraph of D has a kernel, then H can be coloured from the lists S_v .*

Proof. We apply induction on $|H|$. For $|H| = 0$ we take the empty colouring. For the induction step, let $|H| > 0$. Let α be a colour occurring in one of the lists S_v , and let D be an orientation of H as stated.

The vertices v with $\alpha \in S_v$ span a non-empty subgraph D' in D ; by assumption, D' has a kernel $U \neq \emptyset$.

Let us colour the vertices in U with α , and remove α from the lists of all the other vertices of D' . Since each of those vertices sends an edge to U , the modified lists S'_v for $v \in D - U$ again satisfy the condition $d^+(v) < |S'_v|$ in $D - U$. Since $D - U$ is an orientation of $H - U$, we can thus colour $H - U$ from those lists by the induction hypothesis. As none of these lists contains α , this extends our colouring $U \rightarrow \{\alpha\}$ to the desired list colouring of H . \square

In our proof of the list colouring conjecture for bipartite graphs we shall apply Lemma 5.4.3 only to colourings from lists of uniform length k . However, note that keeping list lengths variable is essential for the proof of the lemma itself: its simple induction could not be performed with uniform list lengths.

Theorem 5.4.4. (Galvin 1995)

Every bipartite graph G satisfies $\text{ch}'(G) = \chi'(G)$.

Proof. Let $G = (X \cup Y, E)$, where $\{X, Y\}$ is a vertex bipartition of G . Let us say that two edges of G meet in X if they share an end in X , and correspondingly for Y . Let $\chi'(G) =: k$, and let c be a k -edge-colouring of G .

Clearly, $\text{ch}'(G) \geq k$; we prove that $\text{ch}'(G) \leq k$. Our plan is to use Lemma 5.4.3 to show that the line graph H of G is k -choosable. To apply the lemma, it suffices to find an orientation D of H with $d^+(e) < k$ for every vertex e of H , and such that every induced subgraph of D has a kernel. To define D , consider adjacent $e, e' \in E$, say with $c(e) < c(e')$. If e and e' meet in X , we orient the edge $ee' \in H$ from e' towards e ; if e and e' meet in Y , we orient it from e to e' (Fig 5.4.3).

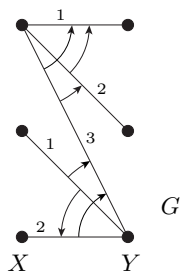


Fig. 5.4.3. Orienting the line graph of G

Let us compute $d^+(e)$ for given $e \in E = V(D)$. If $c(e) = i$, say, then every $e' \in N^+(e)$ meeting e in X has its colour in $\{1, \dots, i-1\}$, and every $e' \in N^+(e)$ meeting e in Y has its colour in $\{i+1, \dots, k\}$.

As any two neighbours e' of e meeting e either both in X or both in Y are themselves adjacent and hence coloured differently, this implies $d^+(e) < k$ as desired.

D'

It remains to show that every induced subgraph D' of D has a kernel. This, however, is immediate by the stable marriage theorem (2.1.4) for G , if we interpret the directions in D as expressing preference. Indeed, given a vertex $v \in X \cup Y$ and edges $e, e' \in V(D')$ at v , write $e <_v e'$ if the edge ee' of H is directed from e to e' in D . Then any stable matching in the graph $(X \cup Y, V(D'))$ for this set of preferences is a kernel in D' . \square

(5.3.1)

By Proposition 5.3.1, we now know the exact list-chromatic index of bipartite graphs:

Corollary 5.4.5. *Every bipartite graph G satisfies $\text{ch}'(G) = \Delta(G)$.*

\square

5.5 Perfect graphs

As discussed in Section 5.2, a high chromatic number may occur as a purely global phenomenon: even when a graph has large girth, and thus locally looks like a tree, its chromatic number may be arbitrarily high. Since such ‘global dependence’ is obviously difficult to deal with, one may become interested in graphs where this phenomenon does not occur, i.e. whose chromatic number is high only when there is a local reason for it.

$\omega(G)$

Before we make this precise, let us note two definitions for a graph G . The greatest integer r such that $K^r \subseteq G$ is the *clique number* $\omega(G)$ of G , and the greatest integer r such that $\overline{K}^r \subseteq G$ (induced) is the *independence number* $\alpha(G)$ of G . Clearly, $\alpha(G) = \omega(\overline{G})$ and $\omega(G) = \alpha(\overline{G})$.

$\alpha(G)$

perfect

A graph is called *perfect* if every induced subgraph $H \subseteq G$ has chromatic number $\chi(H) = \omega(H)$, i.e. if the trivial lower bound of $\omega(H)$ colours always suffices to colour the vertices of H . Thus, while proving an assertion of the form $\chi(G) > k$ may in general be difficult, even in principle, for a given graph G , it can always be done for a perfect graph simply by exhibiting some K^{k+1} subgraph as a ‘certificate’ for non-colourability with k colours.

At first glance, the structure of the class of perfect graphs appears somewhat contrived: although it is closed under induced subgraphs (if only by explicit definition), it is not closed under taking general subgraphs or supergraphs, let alone minors (examples?). However, perfection is an important notion in graph theory: the fact that several

fundamental classes of graphs are perfect (as if by fluke) may serve as a superficial indication of this.³

What graphs, then, are perfect? Bipartite graphs are, for instance. Less trivially, the complements of bipartite graphs are perfect, too—a fact equivalent to König’s duality theorem 2.1.1 (Exercise 36). The so-called *comparability graphs* are perfect, and so are the *interval graphs* (see the exercises); both these turn up in numerous applications.

In order to study at least one such example in some detail, we prove here that the chordal graphs are perfect: a graph is *chordal* (or *triangulated*) if each of its cycles of length at least 4 has a chord, i.e. if it contains no induced cycles other than triangles.

chordal

To show that chordal graphs are perfect, we shall first characterize their structure. If G is a graph with induced subgraphs G_1 , G_2 and S , such that $G = G_1 \cup G_2$ and $S = G_1 \cap G_2$, we say that G arises from G_1 and G_2 by *pasting* these graphs together along S .

pasting

Proposition 5.5.1. *A graph is chordal if and only if it can be constructed recursively by pasting along complete subgraphs, starting from complete graphs.*

[12.3.11]

Proof. If G is obtained from two chordal graphs G_1, G_2 by pasting them together along a complete subgraph, then G is clearly again chordal: any induced cycle in G lies in either G_1 or G_2 , and is hence a triangle by assumption. Since complete graphs are chordal, this proves that all graphs constructible as stated are chordal.

Conversely, let G be a chordal graph. We show by induction on $|G|$ that G can be constructed as described. This is trivial if G is complete. We therefore assume that G is not complete, in particular that $|G| > 1$, and that all smaller chordal graphs are constructible as stated. Let $a, b \in G$ be two non-adjacent vertices, and let $X \subseteq V(G) \setminus \{a, b\}$ be a minimal a - b separator. Let C denote the component of $G - X$ containing a , and put $G_1 := G[V(C) \cup X]$ and $G_2 := G - C$. Then G arises from G_1 and G_2 by pasting these graphs together along $S := G[X]$.

 a, b X C G_1, G_2 S

Since G_1 and G_2 are both chordal (being induced subgraphs of G) and hence constructible by induction, it suffices to show that S is complete. Suppose, then, that $s, t \in S$ are non-adjacent. By the minimality of $X = V(S)$ as an a - b separator, both s and t have a neighbour in C . Hence, there is an X -path from s to t in G_1 ; we let P_1 be a shortest such path. Analogously, G_2 contains a shortest X -path P_2 from s to t . But then $P_1 \cup P_2$ is a chordless cycle of length ≥ 4 (Fig. 5.5.1), contradicting our assumption that G is chordal. \square

 s, t

³ The class of perfect graphs has duality properties with deep connections to optimization and complexity theory, which are far from understood. Theorem 5.5.6 shows the tip of an iceberg here; for more, the reader is referred to Lovász’s survey cited in the notes.

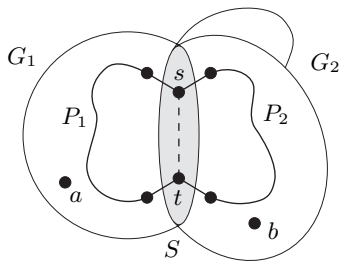


Fig. 5.5.1. If G_1 and G_2 are chordal, then so is G

Proposition 5.5.2. *Every chordal graph is perfect.*

Proof. Since complete graphs are perfect, it suffices by Proposition 5.5.1 to show that any graph G obtained from perfect graphs G_1, G_2 by pasting them together along a complete subgraph S is again perfect. So let $H \subseteq G$ be an induced subgraph; we show that $\chi(H) \leq \omega(H)$.

Let $H_i := H \cap G_i$ for $i = 1, 2$, and let $T := H \cap S$. Then T is again complete, and H arises from H_1 and H_2 by pasting along T . As an induced subgraph of G_i , each H_i can be coloured with $\omega(H_i)$ colours. Since T is complete and hence coloured injectively, two such colourings, one of H_1 and one of H_2 , may be combined into a colouring of H with $\max \{ \omega(H_1), \omega(H_2) \} \leq \omega(H)$ colours—if necessary by permuting the colours in one of the H_i . \square

By definition, every induced subgraph of a perfect graph is again perfect. The property of perfection can therefore be characterized by forbidden induced subgraphs: there exists a set \mathcal{H} of imperfect graphs such that any graph is perfect if and only if it has no induced subgraph isomorphic to an element of \mathcal{H} . (For example, we may choose as \mathcal{H} the set of all imperfect graphs with vertices in \mathbb{N} .)

Naturally, one would like to keep \mathcal{H} as small as possible. It is one of the deepest results in graph theory that \mathcal{H} need only contain two types of graph: the odd cycles of length ≥ 5 and their complements. (Neither of these are perfect; cf. Theorem 5.5.4 below.) This fact, the famous *strong perfect graph conjecture* of Berge (1963), was proved only very recently:

Theorem 5.5.3. (Chudnovsky, Robertson, Seymour & Thomas 2002)
A graph G is perfect if and only if neither G nor \overline{G} contains an odd cycle of length at least 5 as an induced subgraph.

The proof of the strong perfect graph theorem is long and technical, and it would not be too illuminating to attempt to sketch it. To shed more light on the notion of perfection, we instead give two direct proofs of its most important consequence: the *perfect graph theorem*, formerly Berge's *weak perfect graph conjecture*:

strong
perfect
graph
theorem

Theorem 5.5.4. (Lovász 1972)

A graph is perfect if and only if its complement is perfect.

perfect
graph
theorem

The first proof we give for Theorem 5.5.4 is Lovász's original proof, which is still unsurpassed in its clarity and the amount of 'feel' for the problem it conveys. Our second proof, due to Gasparian (1996), is an elegant linear algebra proof of another theorem of Lovász's (Theorem 5.5.6), which easily implies Theorem 5.5.4.

Let us prepare our first proof of Theorem 5.5.4 by a lemma. Let G be a graph and $x \in G$ a vertex, and let G' be obtained from G by adding a vertex x' and joining it to x and all the neighbours of x . We say that G' is obtained from G by *expanding* the vertex x to an edge xx' (Fig. 5.5.2).

expanding
a vertex

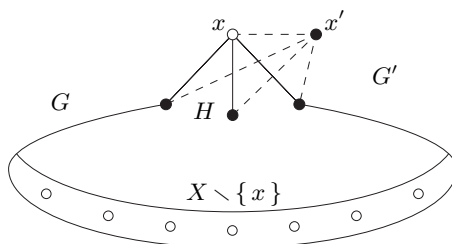


Fig. 5.5.2. Expanding the vertex x in the proof of Lemma 5.5.5

Lemma 5.5.5. Any graph obtained from a perfect graph by expanding a vertex is again perfect.

Proof. We use induction on the order of the perfect graph considered. Expanding the vertex of K^1 yields K^2 , which is perfect. For the induction step, let G be a non-trivial perfect graph, and let G' be obtained from G by expanding a vertex $x \in G$ to an edge xx' . For our proof that G' is perfect it suffices to show $\chi(G') \leq \omega(G')$: every proper induced subgraph H of G' is either isomorphic to an induced subgraph of G or obtained from a proper induced subgraph of G by expanding x ; in either case, H is perfect by assumption and the induction hypothesis, and can hence be coloured with $\omega(H)$ colours.

x, x'

Let $\omega(G) =: \omega$; then $\omega(G') \in \{\omega, \omega + 1\}$. If $\omega(G') = \omega + 1$, then

ω

$$\chi(G') \leq \chi(G) + 1 = \omega + 1 = \omega(G')$$

and we are done. So let us assume that $\omega(G') = \omega$. Then x lies in no $K^\omega \subseteq G$: together with x' , this would yield a $K^{\omega+1}$ in G' . Let us colour G with ω colours. Since every $K^\omega \subseteq G$ meets the colour class X of x but not x itself, the graph $H := G - (X \setminus \{x\})$ has clique number $\omega(H) < \omega$ (Fig. 5.5.2). Since G is perfect, we may thus colour H with $\omega - 1$ colours. Now X is independent, so the set $(X \setminus \{x\}) \cup \{x'\} = V(G' - H)$ is also

X
 H

independent. We can therefore extend our $(\omega - 1)$ -colouring of H to an ω -colouring of G' , showing that $\chi(G') \leq \omega = \omega(G')$ as desired. \square

Proof of Theorem 5.5.4. Applying induction on $|G|$, we show that the complement \overline{G} of any perfect graph $G = (V, E)$ is again perfect. For $|G| = 1$ this is trivial, so let $|G| \geq 2$ for the induction step. Let \mathcal{K} denote the set of all vertex sets of complete subgraphs of G . Put $\alpha(G) =: \alpha$, and let \mathcal{A} be the set of all independent vertex sets A in G with $|A| = \alpha$.

Every proper induced subgraph of \overline{G} is the complement of a proper induced subgraph of G , and is hence perfect by induction. For the perfection of \overline{G} it thus suffices to prove $\chi(\overline{G}) \leq \omega(\overline{G}) (= \alpha)$. To this end, we shall find a set $K \in \mathcal{K}$ such that $K \cap A \neq \emptyset$ for all $A \in \mathcal{A}$; then

$$\omega(\overline{G} - K) = \alpha(G - K) < \alpha = \omega(\overline{G}),$$

so by the induction hypothesis

$$\chi(\overline{G}) \leq \chi(\overline{G} - K) + 1 = \omega(\overline{G} - K) + 1 \leq \omega(\overline{G})$$

as desired.

Suppose there is no such K ; thus, for every $K \in \mathcal{K}$ there exists a set $A_K \in \mathcal{A}$ with $K \cap A_K = \emptyset$. Let us replace in G every vertex x by a complete graph G_x of order

$$k(x) := |\{K \in \mathcal{K} \mid x \in A_K\}|,$$

joining all the vertices of G_x to all the vertices of G_y whenever x and y are adjacent in G . The graph G' thus obtained has vertex set $\bigcup_{x \in V} V(G_x)$, and two vertices $v \in G_x$ and $w \in G_y$ are adjacent in G' if and only if $x = y$ or $xy \in E$. Moreover, G' can be obtained by repeated vertex expansion from the graph $G[\{x \in V \mid k(x) > 0\}]$. Being an induced subgraph of G , this latter graph is perfect by assumption, so G' is perfect by Lemma 5.5.5. In particular,

$$\chi(G') \leq \omega(G'). \quad (1)$$

In order to obtain a contradiction to (1), we now compute in turn the actual values of $\omega(G')$ and $\chi(G')$. By construction of G' , every maximal complete subgraph of G' has the form $G'[\bigcup_{x \in X} G_x]$ for some $X \in \mathcal{K}$. So there exists a set $X \in \mathcal{K}$ such that

$$\begin{aligned} \omega(G') &= \sum_{x \in X} k(x) \\ &= |\{(x, K) : x \in X, K \in \mathcal{K}, x \in A_K\}| \\ &= \sum_{K \in \mathcal{K}} |X \cap A_K| \\ &\leq |\mathcal{K}| - 1; \end{aligned} \quad (2)$$

the last inequality follows from the fact that $|X \cap A_K| \leq 1$ for all K (since A_K is independent but $G[X]$ is complete), and $|X \cap A_X| = 0$ (by the choice of A_X). On the other hand,

$$\begin{aligned} |G'| &= \sum_{x \in V} k(x) \\ &= |\{(x, K) : x \in V, K \in \mathcal{K}, x \in A_K\}| \\ &= \sum_{K \in \mathcal{K}} |A_K| \\ &= |\mathcal{K}| \cdot \alpha. \end{aligned}$$

As $\alpha(G') \leq \alpha$ by construction of G' , this implies

$$\chi(G') \geq \frac{|G'|}{\alpha(G')} \geq \frac{|G'|}{\alpha} = |\mathcal{K}|. \quad (3)$$

Putting (2) and (3) together we obtain

$$\chi(G') \geq |\mathcal{K}| > |\mathcal{K}| - 1 \geq \omega(G'),$$

a contradiction to (1). □

At first reading, the proof of Theorem 5.5.4 appears magical: it starts with an unmotivated lemma about expanding a vertex, shifts the problem to a strange graph G' obtained in this way, performs some double counting—and finished. With hindsight, however, we can understand it a little better. The proof is completely natural up to the point where we assume that for every $K \in \mathcal{K}$ there is an $A_K \in \mathcal{A}$ such that $K \cap A_K = \emptyset$. To show that this contradicts our assumption that G is perfect, we would like to show next that its subgraph \tilde{G} induced by all the A_K has a chromatic number that is too large, larger than its clique number. And, as always when we try to bound the chromatic number from below, our only hope is to bound $|\tilde{G}|/\alpha$ instead, i.e. to show that this is larger than $\omega(\tilde{G})$.

But is the bound of $|\tilde{G}|/\alpha$ likely to reflect the true value of $\chi(\tilde{G})$? In one special case it is: if the sets A_K happen to be disjoint, we have $|\tilde{G}| = |\mathcal{K}| \cdot \alpha$ and $\chi(\tilde{G}) = |\mathcal{K}|$, with the A_K as colour classes. Of course, the sets A_K will not in general be disjoint. But we can make them so: by replacing every vertex x with $k(x)$ vertices, where $k(x)$ is the number of sets A_K it lives in! This is the idea behind G' . What remains is to endow G' with the right set of edges to make it perfect (assuming that G is perfect)—which leads straight to the definition of vertex expansion and Lemma 5.5.5.

Since the following characterization of perfection is symmetrical in G and \bar{G} , it clearly implies Theorem 5.5.4. As our proof of Theorem 5.5.6 will again be from first principles, we thus obtain a second and independent proof of Theorem 5.5.4.

Theorem 5.5.6. (Lovász 1972)

A graph G is perfect if and only if

$$|H| \leq \alpha(H) \cdot \omega(H) \quad (*)$$

for all induced subgraphs $H \subseteq G$.

V, v_i, n
 α, ω

Proof. Let us write $V(G) =: V =: \{v_1, \dots, v_n\}$, and put $\alpha := \alpha(G)$ and $\omega := \omega(G)$. The necessity of $(*)$ is immediate: if G is perfect, then every induced subgraph H of G can be partitioned into at most $\omega(H)$ colour classes each containing at most $\alpha(H)$ vertices, and $(*)$ follows.

To prove sufficiency, we apply induction on $n = |G|$. Assume that every induced subgraph H of G satisfies $(*)$, and suppose that G is not perfect. By the induction hypothesis, every proper induced subgraph of G is perfect. Hence, every non-empty independent set $U \subseteq V$ satisfies

$$\chi(G - U) = \omega(G - U) = \omega. \quad (1)$$

Indeed, while the first equality is immediate from the perfection of $G - U$, the second is easy: ‘ \leq ’ is obvious, while $\chi(G - U) < \omega$ would imply $\chi(G) \leq \omega$, so G would be perfect contrary to our assumption.

Let us apply (1) to a singleton $U = \{u\}$ and consider an ω -colouring of $G - u$. Let K be the vertex set of any K^ω in G . Clearly,

$$\text{if } u \notin K \text{ then } K \text{ meets every colour class of } G - u; \quad (2)$$

$$\text{if } u \in K \text{ then } K \text{ meets all but exactly one colour class of } G - u. \quad (3)$$

A_0

Let $A_0 = \{u_1, \dots, u_\alpha\}$ be an independent set in G of size α . Let A_1, \dots, A_ω be the colour classes of an ω -colouring of $G - u_1$, let $A_{\omega+1}, \dots, A_{2\omega}$ be the colour classes of an ω -colouring of $G - u_2$, and so on; altogether, this gives us $\alpha\omega + 1$ independent sets $A_0, A_1, \dots, A_{\alpha\omega}$ in G . For each $i = 0, \dots, \alpha\omega$, there exists by (1) a $K^\omega \subseteq G - A_i$; we denote its vertex set by K_i .

A_i

K_i

Note that if K is the vertex set of any K^ω in G , then

$$K \cap A_i = \emptyset \text{ for exactly one } i \in \{0, \dots, \alpha\omega\}. \quad (4)$$

Indeed, if $K \cap A_0 = \emptyset$ then $K \cap A_i \neq \emptyset$ for all $i \neq 0$, by definition of A_i and (2). Similarly if $K \cap A_0 \neq \emptyset$, then $|K \cap A_0| = 1$, so $K \cap A_i = \emptyset$ for

exactly one $i \neq 0$: apply (3) to the unique vertex $u \in K \cap A_0$, and (2) to all the other vertices $u \in A_0$.

Let J be the real $(\alpha\omega + 1) \times (\alpha\omega + 1)$ matrix with zero entries in the main diagonal and all other entries 1. Let A be the real $(\alpha\omega + 1) \times n$ matrix whose rows are the incidence vectors of the subsets $A_i \subseteq V$: if a_{i1}, \dots, a_{in} denote the entries of the i th row of A , then $a_{ij} = 1$ if $v_j \in A_i$, and $a_{ij} = 0$ otherwise. Similarly, let B denote the real $n \times (\alpha\omega + 1)$ matrix whose columns are the incidence vectors of the subsets $K_i \subseteq V$. Now while $|K_i \cap A_i| = 0$ for all i by the choice of K_i , we have $K_i \cap A_j \neq \emptyset$ and hence $|K_i \cap A_j| = 1$ whenever $i \neq j$, by (4). Thus,

$$AB = J.$$

Since J is non-singular, this implies that A has rank $\alpha\omega + 1$. In particular, $n \geq \alpha\omega + 1$, which contradicts (*) for $H := G$. \square

Exercises

1. Show that the four colour theorem does indeed solve the map colouring problem stated in the first sentence of the chapter. Conversely, does the 4-colourability of every map imply the four colour theorem?
2. Show that, for the map colouring problem above, it suffices to consider maps such that no point lies on the boundary of more than three countries. How does this affect the proof of the four colour theorem?
3. Try to turn the proof of the five colour theorem into one of the four colour theorem, as follows. Defining v and H as before, assume inductively that H has a 4-colouring; then proceed as before. Where does the proof fail?
4. Calculate the chromatic number of a graph in terms of the chromatic numbers of its blocks.
5. Show that every graph G has a vertex ordering for which the greedy algorithm uses only $\chi(G)$ colours.
6. For every $n > 1$, find a bipartite graph on $2n$ vertices, ordered in such a way that the greedy algorithm uses n rather than 2 colours.
7. Consider the following approach to vertex colouring. First, find a maximal independent set of vertices and colour these with colour 1; then find a maximal independent set of vertices in the remaining graph and colour those 2, and so on. Compare this algorithm with the greedy algorithm: which is better?
8. Show that the bound of Proposition 5.2.2 is always at least as sharp as that of Proposition 5.2.1.

9. Find a lower bound for the colouring number in terms of average degree.
- 10.⁻ A k -chromatic graph is called *critically k -chromatic*, or just *critical*, if $\chi(G - v) < k$ for every $v \in V(G)$. Show that every k -chromatic graph has a critical k -chromatic induced subgraph, and that any such subgraph has minimum degree at least $k - 1$.
11. Determine the critical 3-chromatic graphs.
- 12.⁺ Show that every critical k -chromatic graph is $(k - 1)$ -edge-connected.
13. Given $k \in \mathbb{N}$, find a constant $c_k > 0$ such that every large enough graph G with $\alpha(G) \leq k$ contains a cycle of length at least $c_k |G|$.
- 14.⁻ Find a graph G for which Brooks's theorem yields a significantly weaker bound on $\chi(G)$ than Proposition 5.2.2.
- 15.⁺ Show that, in order to prove Brooks's theorem for a graph $G = (V, E)$, we may assume that $\kappa(G) \geq 2$ and $\Delta(G) \geq 3$. Prove the theorem under these assumptions, showing first the following two lemmas.
 - (i) Let v_1, \dots, v_n be an enumeration of V . If every v_i ($i < n$) has a neighbour v_j with $j > i$, and if $v_1 v_n, v_2 v_n \in E$ but $v_1 v_2 \notin E$, then the greedy algorithm uses at most $\Delta(G)$ colours.
 - (ii) If G is not complete and v_n has maximum degree in G , then v_n has neighbours v_1, v_2 as in (i).
- 16.⁺ Show that the following statements are equivalent for a graph G :
 - (i) $\chi(G) \leq k$;
 - (ii) G has an orientation without directed paths of length $k - 1$;
 - (iii) G has an acyclic such orientation (one without directed cycles).
17. Given a graph G and $k \in \mathbb{N}$, let $P_G(k)$ denote the number of vertex colourings $V(G) \rightarrow \{1, \dots, k\}$. Show that P_G is a polynomial in k of degree $n := |G|$, in which the coefficient of k^n is 1 and the coefficient of k^{n-1} is $-||G||$. (P_G is called the *chromatic polynomial* of G .)
(Hint. Apply induction on $||G||$.)
- 18.⁺ Determine the class of all graphs G for which $P_G(k) = k(k - 1)^{n-1}$. (As in the previous exercise, let $n := |G|$, and let P_G denote the chromatic polynomial of G .)
19. In the definition of k -constructible graphs, replace the axiom (ii) by
 - (ii)' Every supergraph of a k -constructible graph is k -constructible;
 and the axiom (iii) by
 - (iii)' If G is a graph with vertices x, y_1, y_2 such that $y_1 y_2 \in E(G)$ but $xy_1, xy_2 \notin E(G)$, and if both $G + xy_1$ and $G + xy_2$ are k -constructible, then G is k -constructible.

Show that a graph is k -constructible with respect to this new definition if and only if its chromatic number is at least k .

- 20.⁻ An $n \times n$ -matrix with entries from $\{1, \dots, n\}$ is called a *Latin square* if every element of $\{1, \dots, n\}$ appears exactly once in each column and exactly once in each row. Recast the problem of constructing Latin squares as a colouring problem.
21. Without using Proposition 5.3.1, show that $\chi'(G) = k$ for every k -regular bipartite graph G .
22. Prove Proposition 5.3.1 from the statement of the previous exercise.
- 23.⁺ For every $k \in \mathbb{N}$, construct a triangle-free k -chromatic graph.
- 24.⁻ Without using Theorem 5.4.2, show that every plane graph is 6-list-colourable.
25. For every integer k , find a 2-chromatic graph whose choice number is at least k .
- 26.⁻ Find a general upper bound for $\text{ch}'(G)$ in terms of $\chi'(G)$.
27. Compare the choice number of a graph with its colouring number: which is greater? Can you prove the analogue of Theorem 5.4.1 for the colouring number?
- 28.⁺ Prove that the choice number of K_2^r is r .
29. The *total chromatic number* $\chi''(G)$ of a graph $G = (V, E)$ is the least number of colours needed to colour the vertices and edges of G simultaneously so that any adjacent or incident elements of $V \cup E$ are coloured differently. The *total colouring conjecture* says that $\chi''(G) \leq \Delta(G) + 2$. Bound the total chromatic number from above in terms of the list-chromatic index, and use this bound to deduce a weakening of the total colouring conjecture from the list colouring conjecture.
- 30.⁻ Does every oriented graph have a kernel? If not, does every graph admit an orientation in which every induced subgraph has a kernel? If not, does every graph admit an orientation that has a kernel?
- 31.⁺ Prove *Richardson's theorem*: every directed graph without odd directed cycles has a kernel.
32. Show that every bipartite planar graph is 3-list-colourable.
(Hint. Apply the previous exercise and Lemma 5.4.3.)
- 33.⁻ Show that perfection is closed neither under edge deletion nor under edge contraction.
- 34.⁻ Deduce Theorem 5.5.6 from the strong perfect graph theorem.
35. Let \mathcal{H}_1 and \mathcal{H}_2 be two sets of imperfect graphs, each minimal with the property that a graph is perfect if and only if it has no induced subgraph in \mathcal{H}_i ($i = 1, 2$). Do \mathcal{H}_1 and \mathcal{H}_2 contain the same graphs, up to isomorphism?
36. Use König's Theorem 2.1.1 to show that the complement of any bipartite graph is perfect.

37. Using the results of this chapter, find a one-line proof of the following theorem of König, the dual of Theorem 2.1.1: in any bipartite graph without isolated vertices, the minimum number of edges meeting all vertices equals the maximum number of independent vertices.
38. A graph is called a *comparability graph* if there exists a partial ordering of its vertex set such that two vertices are adjacent if and only if they are comparable. Show that every comparability graph is perfect.
39. A graph G is called an *interval graph* if there exists a set $\{I_v \mid v \in V(G)\}$ of real intervals such that $I_u \cap I_v \neq \emptyset$ if and only if $uv \in E(G)$.
 - (i) Show that every interval graph is chordal.
 - (ii) Show that the complement of any interval graph is a comparability graph.

(Conversely, a chordal graph is an interval graph if its complement is a comparability graph; this is a theorem of Gilmore and Hoffman (1964).)
40. Show that $\chi(H) \in \{\omega(H), \omega(H) + 1\}$ for every line graph H .
- 41.⁺ Characterize the graphs whose line graphs are perfect.
42. Show that a graph G is perfect if and only if every non-empty induced subgraph H of G contains an independent set $A \subseteq V(H)$ such that $\omega(H - A) < \omega(H)$.
- 43.⁺ Consider the graphs G for which every induced subgraph H has the property that every maximal complete subgraph of H meets every maximal independent vertex set in H .
 - (i) Show that these graphs G are perfect.
 - (ii) Show that these graphs G are precisely the graphs not containing an induced copy of P^3 .
- 44.⁺ Show that in every perfect graph G one can find a set \mathcal{A} of independent vertex sets and a set \mathcal{O} of vertex sets of complete subgraphs such that $\bigcup \mathcal{A} = V(G) = \bigcup \mathcal{O}$ and every set in \mathcal{A} meets every set in \mathcal{O} .
(Hint. Lemma 5.5.5.)
- 45.⁺ Let G be a perfect graph. As in the proof of Theorem 5.5.4, replace every vertex x of G with a perfect graph G_x (not necessarily complete). Show that the resulting graph G' is again perfect.

Notes

The authoritative reference work on all questions of graph colouring is T.R. Jensen & B. Toft, *Graph Coloring Problems*, Wiley 1995. Starting with a brief survey of the most important results and areas of research in the field, this monograph gives a detailed account of over 200 open colouring problems, complete with extensive background surveys and references. Most of the remarks below are discussed comprehensively in this book, and all the references for this chapter can be found there.

The *four colour problem*, whether every map can be coloured with four colours so that adjacent countries are shown in different colours, was raised by a certain Francis Guthrie in 1852. He put the question to his brother Frederick, who was then a mathematics undergraduate in Cambridge. The problem was first brought to the attention of a wider public when Cayley presented it to the London Mathematical Society in 1878. A year later, Kempe published an incorrect proof, which was in 1890 modified by Heawood into a proof of the five colour theorem. In 1880, Tait announced ‘further proofs’ of the four colour conjecture, which never materialized; see the notes for Chapter 10.

The first generally accepted proof of the four colour theorem was published by Appel and Haken in 1977. The proof builds on ideas that can be traced back as far as Kempe’s paper, and were developed largely by Birkhoff and Heesch. Very roughly, the proof sets out first to show that every plane triangulation must contain at least one of 1482 certain ‘unavoidable configurations’. In a second step, a computer is used to show that each of those configurations is ‘reducible’, i.e., that any plane triangulation containing such a configuration can be 4-coloured by piecing together 4-colourings of smaller plane triangulations. Taken together, these two steps amount to an inductive proof that all plane triangulations, and hence all planar graphs, can be 4-coloured.

Appel & Haken’s proof has not been immune to criticism, not only because of their use of a computer. The authors responded with a 741 page long algorithmic version of their proof, which addresses the various criticisms and corrects a number of errors (e.g. by adding more configurations to the ‘unavoidable’ list): K. Appel & W. Haken, *Every Planar Map is Four Colorable*, American Mathematical Society 1989. A much shorter proof, which is based on the same ideas (and, in particular, uses a computer in the same way) but can be more readily verified both in its verbal and its computer part, has been given by N. Robertson, D. Sanders, P.D. Seymour & R. Thomas, The four-colour theorem, *J. Combin. Theory B* **70** (1997), 2–44.

A relatively short proof of Grötzsch’s theorem was found by C. Thomassen, A short list color proof of Grötzsch’s theorem, *J. Combin. Theory B* **88** (2003), 189–192. Although not touched upon in this chapter, colouring problems for graphs embedded in surfaces other than the plane form a substantial and interesting part of colouring theory; see B. Mohar & C. Thomassen, *Graphs on Surfaces*, Johns Hopkins University Press 2001.

The proof of Brooks’s theorem indicated in Exercise 15, where the greedy algorithm is applied to a carefully chosen vertex ordering, is due to Lovász (1973). Lovász (1968) was also the first to *construct* graphs of arbitrarily large girth and chromatic number, graphs whose existence Erdős had proved by probabilistic methods ten years earlier.

A. Urquhart, The graph constructions of Hajós and Ore, *J. Graph Theory* **26** (1997), 211–215, showed that not only do the graphs of chromatic number at least k each *contain* a k -constructible graph (as by Hajós’s theorem); they are in fact all themselves k -constructible. Algebraic tools for showing that the chromatic number of a graph is large have been developed by Kleitman & Lovász (1982), and by Alon & Tarsi (1992); see Alon’s paper cited below.

List colourings were first introduced in 1976 by Vizing. Among other things, Vizing proved the list-colouring equivalent of Brooks’s theorem. Voigt

(1993) constructed a plane graph of order 238 that is not 4-choosable; thus, Thomassen's list version of the five colour theorem is best possible. A stimulating survey on the list-chromatic number and how it relates to the more classical graph invariants (including a proof of Theorem 5.4.1) is given by N. Alon, Restricted colorings of graphs, in (K. Walker, ed.) *Surveys in Combinatorics*, LMS Lecture Notes **187**, Cambridge University Press 1993. Both the list colouring conjecture and Galvin's proof of the bipartite case are originally stated for multigraphs. Kahn (1994) proved that the conjecture is asymptotically correct, as follows: given any $\epsilon > 0$, every graph G with large enough maximum degree satisfies $\text{ch}'(G) \leq (1 + \epsilon)\Delta(G)$.

The total colouring conjecture was proposed around 1965 by Vizing and by Behzad; see Jensen & Toft for details.

A gentle introduction to the basic facts about perfect graphs and their applications is given by M.C. Golumbic, *Algorithmic Graph Theory and Perfect Graphs*, Academic Press 1980. A more comprehensive treatment is given in A. Schrijver, *Combinatorial optimization*, Springer 2003. Surveys on various aspects of perfect graphs are included in *Perfect Graphs* by J. Ramirez-Alfonsin & B. Reed (eds.), Wiley 2001. Our first proof of the perfect graph theorem, Theorem 5.5.4, follows L. Lovász's survey on perfect graphs in (L.W. Beineke and R.J. Wilson, eds.) *Selected Topics in Graph Theory 2*, Academic Press 1983. Our second proof, the proof of Theorem 5.5.6, is due to G.S. Gasparian, Minimal imperfect graphs: a simple approach, *Combinatorica* **16** (1996), 209–212. Theorem 5.5.3 was proved by Chudnovsky, Robertson, Seymour and Thomas, The strong perfect graph theorem, *Ann. of Math.* (to appear). Chudnovsky, Cornuejols, Liu, Seymour and Vušković, Recognizing Berge graphs, *Combinatorica* **25** (2005), 143–186, constructed an $O(n^9)$ algorithm testing for 'holes' (induced odd cycles of length at least 5) and 'antiholes' (their induced complements), and thus by the theorem for perfection.

Let us view a graph as a network: its edges carry some kind of flow—of water, electricity, data or similar. How could we model this precisely?

For a start, we ought to know how much flow passes through each edge $e = xy$, and in which direction. In our model, we could assign a positive integer k to the pair (x, y) to express that a flow of k units passes through e from x to y , or assign $-k$ to (x, y) to express that k units of flow pass through e the other way, from y to x . For such an assignment $f: V^2 \rightarrow \mathbb{Z}$ we would thus have $f(x, y) = -f(y, x)$ whenever x and y are adjacent vertices of G .

Typically, a network will have only a few nodes where flow enters or leaves the network; at all other nodes, the total amount of flow into that node will equal the total amount of flow out of it. For our model this means that, at most nodes x , the function f will satisfy *Kirchhoff's law*

$$\sum_{y \in N(x)} f(x, y) = 0.$$

*Kirchhoff's
law*

In this chapter, we call any map $f: V^2 \rightarrow \mathbb{Z}$ with the above two properties a ‘flow’ on G . Sometimes, we shall replace \mathbb{Z} with another group, and as a rule we consider multigraphs rather than graphs.¹ As it turns out, the theory of those ‘flows’ is not only useful as a model for real flows: it blends so well with other parts of graph theory that some deep and surprising connections become visible, connections particularly with connectivity and colouring problems.

¹ For consistency, we shall phrase some of our proposition for graphs only: those whose proofs rely on assertions proved (for graphs) earlier in the book. However, all those results remain true for multigraphs.

6.1 Circulations

In the context of flows, we have to be able to speak about the ‘directions’ of an edge. Since, in a multigraph $G = (V, E)$, an edge $e = xy$ is not identified uniquely by the pair (x, y) or (y, x) , we define directed edges as triples:

$$\vec{E} := \{ (e, x, y) \mid e \in E; x, y \in V; e = xy \}.$$

direction
(e, x, y)

Thus, an edge $e = xy$ with $x \neq y$ has the two *directions* (e, x, y) and (e, y, x) ; a loop $e = xx$ has only one direction, the triple (e, x, x) . For given $\vec{e} = (e, x, y) \in \vec{E}$, we set $\bar{\vec{e}} := (e, y, x)$, and for an arbitrary set $\vec{F} \subseteq \vec{E}$ of edge directions we put

$$\vec{F} := \{ \vec{e} \mid \bar{\vec{e}} \in \vec{F} \}.$$

Note that \vec{E} itself is symmetrical: $\vec{E} = \bar{\vec{E}}$. For $X, Y \subseteq V$ and $\vec{F} \subseteq \vec{E}$, define

$$\vec{F}(X, Y) := \{ (e, x, y) \in \vec{F} \mid x \in X; y \in Y; x \neq y \},$$

$\vec{F}(x, Y)$ abbreviate $\vec{F}(\{x\}, Y)$ to $\vec{F}(x, Y)$ etc., and write

$$\vec{F}(x) := \vec{F}(x, V) = \vec{F}(\{x\}, \overline{\{x\}}).$$

\overline{X} Here, as below, \overline{X} denotes the complement $V \setminus X$ of a vertex set $X \subseteq V$. Note that any loops at vertices $x \in X \cap Y$ are disregarded in the definitions of $\vec{F}(X, Y)$ and $\vec{F}(x)$.

0 Let H be an abelian semigroup,² written additively with zero 0.
f Given vertex sets $X, Y \subseteq V$ and a function $f: \vec{E} \rightarrow H$, let

$$f(X, Y) := \sum_{\vec{e} \in \vec{E}(X, Y)} f(\vec{e}).$$

$f(x, Y)$ Instead of $f(\{x\}, Y)$ we again write $f(x, Y)$, etc.

circulation From now on, we assume that H is a group. We call f a *circulation* on G (with values in H), or an H -*circulation*, if f satisfies the following two conditions:

(F1) $f(e, x, y) = -f(e, y, x)$ for all $(e, x, y) \in \vec{E}$ with $x \neq y$;

(F2) $f(v, V) = 0$ for all $v \in V$.

² This chapter contains no group theory. The only semigroups we ever consider for H are the natural numbers, the integers, the reals, the cyclic groups \mathbb{Z}_k , and (once) the Klein four-group.

If f satisfies (F1), then

$$f(X, X) = 0$$

for all $X \subseteq V$. If f satisfies (F2), then

$$f(X, V) = \sum_{x \in X} f(x, V) = 0.$$

Together, these two basic observations imply that, in a circulation, the net flow across any cut is zero:

Proposition 6.1.1. *If f is a circulation, then $f(X, \overline{X}) = 0$ for every set $X \subseteq V$.*

[6.3.1]
[6.5.2]
[6.6.1]

Proof. $f(X, \overline{X}) = f(X, V) - f(X, X) = 0 - 0 = 0.$ \square

Since bridges form cuts by themselves, Proposition 6.1.1 implies that circulations are always zero on bridges:

Corollary 6.1.2. *If f is a circulation and $e = xy$ is a bridge in G , then $f(e, x, y) = 0$.* \square

6.2 Flows in networks

In this section we give a brief introduction to the kind of network flow theory that is now a standard proof technique in areas such as matching and connectivity. By way of example, we shall prove a classic result of this theory, the so-called *max-flow min-cut* theorem of Ford and Fulkerson. This theorem alone implies Menger's theorem without much difficulty (Exercise 3), which indicates some of the natural power lying in this approach.

Consider the task of modelling a network with one source s and one sink t , in which the amount of flow through a given link between two nodes is subject to a certain capacity of that link. Our aim is to determine the maximum net amount of flow through the network from s to t . Somehow, this will depend both on the structure of the network and on the various capacities of its connections—how exactly, is what we wish to find out.

Let $G = (V, E)$ be a multigraph, $s, t \in V$ two fixed vertices, and $c: \vec{E} \rightarrow \mathbb{N}$ a map; we call c a *capacity function* on G , and the tuple $N := (G, s, t, c)$ a *network*. Note that c is defined independently for the two directions of an edge. A function $f: \vec{E} \rightarrow \mathbb{R}$ is a *flow* in N if it satisfies the following three conditions (Fig. 6.2.1):

$G = (V, E)$
 s, t, c, N
network
flow

- (F1) $f(e, x, y) = -f(e, y, x)$ for all $(e, x, y) \in \vec{E}$ with $x \neq y$;
(F2') $f(v, V) = 0$ for all $v \in V \setminus \{s, t\}$;
(F3) $f(\vec{e}) \leq c(\vec{e})$ for all $\vec{e} \in \vec{E}$.

integral

We call f *integral* if all its values are integers.

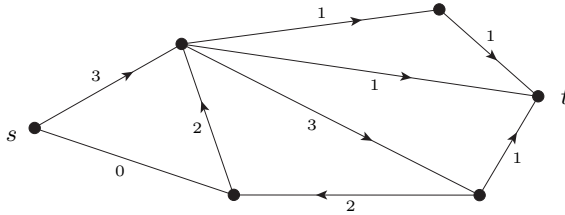


Fig. 6.2.1. A network flow in short notation: all values refer to the direction indicated (capacities are not shown)

f
cut in N
capacity

Let f be a flow in N . If $S \subseteq V$ is such that $s \in S$ and $t \in \bar{S}$, we call the pair (S, \bar{S}) a *cut in N* , and $c(S, \bar{S})$ the *capacity* of this cut.

Since f now has to satisfy only (F2') rather than (F2), we no longer have $f(X, \bar{X}) = 0$ for all $X \subseteq V$ (as in Proposition 6.1.1). However, the value is the same for all cuts:

Proposition 6.2.1. *Every cut (S, \bar{S}) in N satisfies $f(S, \bar{S}) = f(s, V)$.*

Proof. As in the proof of Proposition 6.1.1, we have

$$\begin{aligned}
 f(S, \bar{S}) &= f(S, V) - f(S, S) \\
 &\stackrel{(F1)}{=} f(s, V) + \sum_{v \in S \setminus \{s\}} f(v, V) - 0 \\
 &\stackrel{(F2')}{=} f(s, V).
 \end{aligned}$$

□

f
total value
 $|f|$

The common value of $f(S, \bar{S})$ in Proposition 6.2.1 will be called the *total value* of f and denoted by $|f|$;³ the flow shown in Figure 6.2.1 has total value 3.

By (F3), we have

$$|f| = f(S, \bar{S}) \leq c(S, \bar{S})$$

for every cut (S, \bar{S}) in N . Hence the total value of a flow in N is never larger than the smallest capacity of a cut. The following *max-flow min-cut* theorem states that this upper bound is always attained by some flow:

³ Thus, formally, $|f|$ may be negative. In practice, however, we can change the sign of $|f|$ simply by swapping the roles of s and t .

Theorem 6.2.2. (Ford & Fulkerson 1956)

In every network, the maximum total value of a flow equals the minimum capacity of a cut.

*max-flow
min-cut
theorem*

Proof. Let $N = (G, s, t, c)$ be a network, and $G = (V, E)$. We shall define a sequence f_0, f_1, f_2, \dots of integral flows in N of strictly increasing total value, i.e. with

$$|f_0| < |f_1| < |f_2| < \dots$$

Clearly, the total value of an integral flow is again an integer, so in fact $|f_{n+1}| \geq |f_n| + 1$ for all n . Since all these numbers are bounded above by the capacity of any cut in N , our sequence will terminate with some flow f_n . Corresponding to this flow, we shall find a cut of capacity $c_n = |f_n|$. Since no flow can have a total value greater than c_n , and no cut can have a capacity less than $|f_n|$, this number is simultaneously the maximum and the minimum referred to in the theorem.

For f_0 , we set $f_0(\vec{e}) := 0$ for all $\vec{e} \in \vec{E}$. Having defined an integral flow f_n in N for some $n \in \mathbb{N}$, we denote by S_n the set of all vertices v such that G contains an s - v walk $x_0 e_0 \dots e_{\ell-1} x_\ell$ with

$$f_n(\vec{e}_i) < c(\vec{e}_i)$$

for all $i < \ell$; here, $\vec{e}_i := (e_i, x_i, x_{i+1})$ (and, of course, $x_0 = s$ and $x_\ell = v$).

If $t \in S_n$, let $W = x_0 e_0 \dots e_{\ell-1} x_\ell$ be the corresponding s - t walk; without loss of generality we may assume that W does not repeat any vertices. Let

$$\epsilon := \min \{ c(\vec{e}_i) - f_n(\vec{e}_i) \mid i < \ell \}.$$

Then $\epsilon > 0$, and since f_n (like c) is integral by assumption, ϵ is an integer. Let

$$f_{n+1}(\vec{e}) \mapsto \begin{cases} f_n(\vec{e}) + \epsilon & \text{for } \vec{e} = \vec{e}_i, \ i = 0, \dots, \ell-1; \\ f_n(\vec{e}) - \epsilon & \text{for } \vec{e} = \vec{e}_i, \ i = 0, \dots, \ell-1; \\ f_n(\vec{e}) & \text{for } e \notin W. \end{cases}$$

Intuitively, f_{n+1} is obtained from f_n by sending additional flow of value ϵ along W from s to t (Fig. 6.2.2).

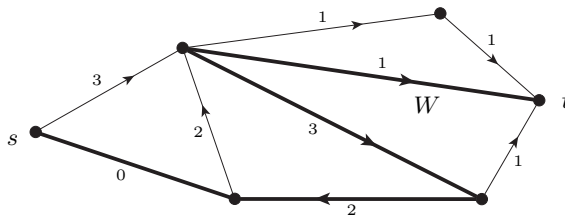


Fig. 6.2.2. An ‘augmenting path’ W with increment $\epsilon = 2$, for constant flow $f_n = 0$ and capacities $c = 3$

Clearly, f_{n+1} is again an integral flow in N . Let us compute its total value $|f_{n+1}| = f_{n+1}(s, V)$. Since W contains the vertex s only once, \vec{e}_0 is the only triple (e, x, y) with $x = s$ and $y \in V$ whose f -value was changed. This value, and hence that of $f_{n+1}(s, V)$ was raised. Therefore $|f_{n+1}| > |f_n|$ as desired.

If $t \notin S_n$, then $(S_n, \overline{S_n})$ is a cut in N . By (F3) for f_n , and the definition of S_n , we have

$$f_n(\vec{e}) = c(\vec{e})$$

for all $\vec{e} \in \vec{E}(S_n, \overline{S_n})$, so

$$|f_n| = f_n(S_n, \overline{S_n}) = c(S_n, \overline{S_n})$$

as desired. \square

Since the flow constructed in the proof of Theorem 6.2.2 is integral, we have also proved the following:

Corollary 6.2.3. *In every network (with integral capacity function) there exists an integral flow of maximum total value.* \square

6.3 Group-valued flows

Let $G = (V, E)$ be a multigraph and H an abelian group. If f and g are two H -circulations then, clearly, $(f + g): \vec{e} \mapsto f(\vec{e}) + g(\vec{e})$ and $-f: \vec{e} \mapsto -f(\vec{e})$ are again H -circulations. The H -circulations on G thus form a group in a natural way.

A function $f: \vec{E} \rightarrow H$ is *nowhere zero* if $f(\vec{e}) \neq 0$ for all $\vec{e} \in \vec{E}$. An H -circulation that is nowhere zero is called an H -flow.⁴ Note that the set of H -flows on G is not closed under addition: if two H -flows add up to zero on some edge \vec{e} , then their sum is no longer an H -flow. By Corollary 6.1.2, a graph with an H -flow cannot have a bridge.

For finite groups H , the number of H -flows on G —and, in particular, their existence—surprisingly depends only on the order of H , not on H itself:

Theorem 6.3.1. (Tutte 1954)

For every multigraph G there exists a polynomial P such that, for any finite abelian group H , the number of H -flows on G is $P(|H| - 1)$.

⁴ This terminology seems simplest for our purposes but is not standard; see the footnote in the notes.

Proof. Let $G = (V, E)$; we use induction on $m := |E|$. Let us assume first that all the edges of G are loops. Then, given any finite abelian group H , every map $\vec{E} \rightarrow H \setminus \{0\}$ is an H -flow on G . Since $|\vec{E}| = |E|$ when all edges are loops, there are $(|H| - 1)^m$ such maps, and $P := x^m$ is the polynomial sought. (6.1.1)

Now assume there is an edge $e_0 = xy \in E$ that is not a loop; let $\vec{e}_0 := (e_0, x, y)$ and $E' := E \setminus \{e_0\}$. We consider the multigraphs $e_0 = xy$
 E'

$$G_1 := G - e_0 \quad \text{and} \quad G_2 := G / e_0.$$

By the induction hypothesis, there are polynomials P_i for $i = 1, 2$ such that, for any finite abelian group H and $k := |H| - 1$, the number of H -flows on G_i is $P_i(k)$. We shall prove that the number of H -flows on G equals $P_2(k) - P_1(k)$; then $P := P_2 - P_1$ is the desired polynomial. P_1, P_2
 k

Let H be given, and denote the set of all H -flows on G by F . We are trying to show that H
 F

$$|F| = P_2(k) - P_1(k). \quad (1)$$

The H -flows on G_1 are precisely the restrictions to \vec{E}' of those H -circulations on G that are zero on e_0 but nowhere else. Let us denote the set of these circulations on G by F_1 ; then F_1

$$P_1(k) = |F_1|.$$

Our aim is to show that, likewise, the H -flows on G_2 correspond bijectively to those H -circulations on G that are nowhere zero except possibly on e_0 . The set F_2 of those circulations on G then satisfies F_2

$$P_2(k) = |F_2|,$$

and F_2 is the disjoint union of F_1 and F . This will prove (1), and hence the theorem.

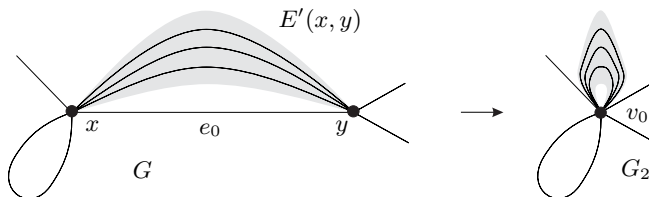


Fig. 6.3.1. Contracting the edge e_0

In G_2 , let $v_0 := v_{e_0}$ be the vertex contracted from e_0 (Fig. 6.3.1; see Chapter 1.10). We are looking for a bijection $f \mapsto g$ between F_2 v_0

and the set of H -flows on G_2 . Given f , let g be the restriction of f to $\vec{E}' \setminus \vec{E}'(y, x)$. (As the x - y edges $e \in E'$ become loops in G_2 , they have only the one direction (e, v_0, v_0) there; as its g -value, we choose $f(e, x, y)$.) Then g is indeed an H -flow on G_2 ; note that (F2) holds at v_0 by Proposition 6.1.1 for G , with $X := \{x, y\}$.

It remains to show that the map $f \mapsto g$ is a bijection. If we are given an H -flow g on G_2 and try to find an $f \in F_2$ with $f \mapsto g$, then $f(\vec{e})$ is already determined as $f(\vec{e}) = g(\vec{e})$ for all $\vec{e} \in \vec{E}' \setminus \vec{E}'(y, x)$; by (F1), we further have $f(\vec{e}) = -f(\bar{\vec{e}})$ for all $\vec{e} \in \vec{E}'(y, x)$. Thus our map $f \mapsto g$ is bijective if and only if for given g there is always a unique way to define the remaining values of $f(\vec{e}_0)$ and $f(\bar{\vec{e}}_0)$ so that f satisfies (F1) in e_0 and (F2) in x and y .

Now $f(\vec{e}_0)$ is already determined by (F2) for x and the known values of $f(\vec{e})$ for edges e at x , while $f(\bar{\vec{e}}_0)$ is already determined by (F2) for y and the known values of $f(\vec{e})$ for edges e at y . Indeed, with

$$h := \sum_{\vec{e} \in \vec{E}'(x, y)} f(\vec{e}) \quad \left(= \sum_{e \in E'(x, y)} g(e, v_0, v_0) \right)$$

and $V' := V \setminus \{x, y\}$, (F2) will hold for f if and only if

$$0 = f(x, V) = f(\vec{e}_0) + h + f(x, V')$$

and

$$0 = f(y, V) = f(\bar{\vec{e}}_0) - h + f(y, V'),$$

that is, if and only if we set

$$f(\vec{e}_0) := -f(x, V') - h \quad \text{and} \quad f(\bar{\vec{e}}_0) := -f(y, V') + h.$$

Fortunately, defining $f(\vec{e}_0)$ and $f(\bar{\vec{e}}_0)$ in this way also satisfies (F1) for f , as

$$f(\vec{e}_0) + f(\bar{\vec{e}}_0) = -f(x, V') - f(y, V') = -g(v_0, V') = 0$$

by (F2) for g at v_0 . □

*flow
polynomial*

The polynomial P of Theorem 6.3.1 is known as the *flow polynomial* of G .

[6.4.5]

Corollary 6.3.2. *If H and H' are two finite abelian groups of equal order, then G has an H -flow if and only if G has an H' -flow.* □

Corollary 6.3.2 has fundamental implications for the theory of algebraic flows: it indicates that crucial difficulties in existence proofs of H -flows are unlikely to be of a group-theoretic nature. On the other hand, being able to choose a convenient group can be quite helpful; we shall see a pretty example for this in Proposition 6.4.5.

Let $k \geq 1$ be an integer and $G = (V, E)$ a multigraph. A \mathbb{Z} -flow f on G such that $0 < |f(\vec{e})| < k$ for all $\vec{e} \in \vec{E}$ is called a k -flow. Clearly, any k -flow is also an ℓ -flow for all $\ell > k$. Thus, we may ask which is the least integer k such that G admits a k -flow—assuming that such a k exists. We call this least k the *flow number* of G and denote it by $\varphi(G)$; if G has no k -flow for any k , we put $\varphi(G) := \infty$.

The task of determining flow numbers quickly leads to some of the deepest open problems in graph theory. We shall consider these later in the chapter. First, however, let us see how k -flows are related to the more general concept of H -flows.

There is an intimate connection between k -flows and \mathbb{Z}_k -flows. Let σ_k denote the natural homomorphism $i \mapsto \bar{i}$ from \mathbb{Z} to \mathbb{Z}_k . By composition with σ_k , every k -flow defines a \mathbb{Z}_k -flow. As the following theorem shows, the converse holds too: from every \mathbb{Z}_k -flow on G we can construct a k -flow on G . In view of Corollary 6.3.2, this means that the general question about the existence of H -flows for arbitrary groups H reduces to the corresponding question for k -flows.

Theorem 6.3.3. (Tutte 1950)

A multigraph admits a k -flow if and only if it admits a \mathbb{Z}_k -flow.

Proof. Let g be a \mathbb{Z}_k -flow on a multigraph $G = (V, E)$; we construct a k -flow f on G . We may assume without loss of generality that G has no loops. Let F be the set of all functions $f: \vec{E} \rightarrow \mathbb{Z}$ that satisfy (F1), $|f(\vec{e})| < k$ for all $\vec{e} \in \vec{E}$, and $\sigma_k \circ f = g$; note that, like g , any $f \in F$ is nowhere zero.

Let us show first that $F \neq \emptyset$. Since we can express every value $g(\vec{e}) \in \mathbb{Z}_k$ as \bar{i} with $|i| < k$ and then put $f(\vec{e}) := i$, there is clearly a map $f: \vec{E} \rightarrow \mathbb{Z}$ such that $|f(\vec{e})| < k$ for all $\vec{e} \in \vec{E}$ and $\sigma_k \circ f = g$. For each edge $e \in E$, let us choose one of its two directions and denote this by \vec{e} . We may then define $f': \vec{E} \rightarrow \mathbb{Z}$ by setting $f'(\vec{e}) := f(\vec{e})$ and $f'(\bar{\vec{e}}) := -f(\vec{e})$ for every $e \in E$. Then f' is a function satisfying (F1) and with values in the desired range; it remains to show that $\sigma_k \circ f'$ and g agree not only on the chosen directions \vec{e} but also on their inverses $\bar{\vec{e}}$. Since σ_k is a homomorphism, this is indeed so:

$$(\sigma_k \circ f')(\bar{\vec{e}}) = \sigma_k(-f(\vec{e})) = -(\sigma_k \circ f)(\vec{e}) = -g(\vec{e}) = g(\bar{\vec{e}}).$$

Hence $f' \in F$, so F is indeed non-empty.

k
 k -flow

flow
number
 $\varphi(G)$

σ_k

[6.4.1]
[6.4.2]
[6.4.3]
[6.4.5]

g
 F

Our aim is to find an $f \in F$ that satisfies Kirchhoff's law (F2), and is thus a k -flow. As a candidate, let us consider an $f \in F$ for which the sum

$$K(f) := \sum_{x \in V} |f(x, V)|$$

of all deviations from Kirchhoff's law is least possible. We shall prove that $K(f) = 0$; then, clearly, $f(x, V) = 0$ for every x , as desired.

Suppose $K(f) \neq 0$. Since f satisfies (F1), and hence $\sum_{x \in V} f(x, V) = f(V, V) = 0$, there exists a vertex x with

$$f(x, V) > 0. \quad (1)$$

Let $X \subseteq V$ be the set of all vertices x' for which G contains a walk $x_0 e_0 \dots e_{\ell-1} x_\ell$ from x to x' such that $f(e_i, x_i, x_{i+1}) > 0$ for all $i < \ell$; furthermore, let $X' := X \setminus \{x\}$.

We first show that X' contains a vertex x' with $f(x', V) < 0$. By definition of X , we have $f(e, x', y) \leq 0$ for all edges $e = x'y$ such that $x' \in X$ and $y \in \bar{X}$. In particular, this holds for $x' = x$. Thus, (1) implies $f(x, X') > 0$. Then $f(X', x) < 0$ by (F1), as well as $f(X', X') = 0$. Therefore

$$\sum_{x' \in X'} f(x', V) = f(X', V) = f(X', \bar{X}) + f(X', x) + f(X', X') < 0,$$

so some $x' \in X'$ must indeed satisfy

$$f(x', V) < 0. \quad (2)$$

As $x' \in X$, there is an x - x' walk $W = x_0 e_0 \dots e_{\ell-1} x_\ell$ such that $f(e_i, x_i, x_{i+1}) > 0$ for all $i < \ell$. We now modify f by sending some flow back along W , letting $f': \bar{E} \rightarrow \mathbb{Z}$ be given by

$$f': \bar{e} \mapsto \begin{cases} f(\bar{e}) - k & \text{for } \bar{e} = (e_i, x_i, x_{i+1}), \ i = 0, \dots, \ell-1; \\ f(\bar{e}) + k & \text{for } \bar{e} = (e_i, x_{i+1}, x_i), \ i = 0, \dots, \ell-1; \\ f(\bar{e}) & \text{for } e \notin W. \end{cases}$$

By definition of W , we have $|f'(\bar{e})| < k$ for all $\bar{e} \in \bar{E}$. Hence f' , like f , lies in F .

How does the modification of f affect K ? At all inner vertices v of W , as well as outside W , the deviation from Kirchhoff's law remains unchanged:

$$f'(v, V) = f(v, V) \quad \text{for all } v \in V \setminus \{x, x'\}. \quad (3)$$

For x and x' , on the other hand, we have

$$f'(x, V) = f(x, V) - k \quad \text{and} \quad f'(x', V) = f(x', V) + k. \quad (4)$$

Since g is a \mathbb{Z}_k -flow and hence

$$\sigma_k(f(x, V)) = g(x, V) = \bar{0} \in \mathbb{Z}_k$$

and

$$\sigma_k(f(x', V)) = g(x', V) = \bar{0} \in \mathbb{Z}_k,$$

$f(x, V)$ and $f(x', V)$ are both multiples of k . Thus $f(x, V) \geq k$ and $f(x', V) \leq -k$, by (1) and (2). But then (4) implies that

$$|f'(x, V)| < |f(x, V)| \quad \text{and} \quad |f'(x', V)| < |f(x', V)|.$$

Together with (3), this gives $K(f') < K(f)$, a contradiction to the choice of f .

Therefore $K(f) = 0$ as claimed, and f is indeed a k -flow. \square

Since the sum of two \mathbb{Z}_k -circulations is always another \mathbb{Z}_k -circulation, \mathbb{Z}_k -flows are often easier to construct (by summing over suitable partial flows) than k -flows. In this way, Theorem 6.3.3 may be of considerable help in determining whether or not some given graph has a k -flow. In the following sections we shall meet a number of examples for this.

Although Theorem 6.3.3 tells us whether a given multigraph admits a k -flow (assuming we know the value of its flow-polynomial for $k-1$), it does not say anything about the number of such flows. By a recent result of Kochol, this number is also a polynomial in k , whose values can be bounded above and below by the corresponding values of the flow polynomial. See the notes for details.

6.4 k -Flows for small k

Trivially, a graph has a 1-flow (the empty set) if and only if it has no edges. In this section we collect a few simple examples of sufficient conditions under which a graph has a 2-, 3- or 4-flow. More examples can be found in the exercises.

Proposition 6.4.1. *A graph has a 2-flow if and only if all its degrees are even.* [6.6.1]

Proof. By Theorem 6.3.3, a graph $G = (V, E)$ has a 2-flow if and only if it has a \mathbb{Z}_2 -flow, i.e. if and only if the constant map $\bar{E} \rightarrow \mathbb{Z}_2$ with value $\bar{1}$ satisfies (F2). This is the case if and only if all degrees are even. \square (6.3.3)

even
graph

For the remainder of this chapter, let us call a graph *even* if all its vertex degrees are even.

Proposition 6.4.2. *A cubic graph has a 3-flow if and only if it is bipartite.*

(1.6.1)
(6.3.3) *Proof.* Let $G = (V, E)$ be a cubic graph. Let us assume first that G has a 3-flow, and hence also a \mathbb{Z}_3 -flow f . We show that any cycle $C = x_0 \dots x_\ell x_0$ in G has even length (cf. Proposition 1.6.1). Consider two consecutive edges on C , say $e_{i-1} := x_{i-1}x_i$ and $e_i := x_i x_{i+1}$. If f assigned the same value to these edges in the direction of the forward orientation of C , i.e. if $f(e_{i-1}, x_{i-1}, x_i) = f(e_i, x_i, x_{i+1})$, then f could not satisfy (F2) at x_i for any non-zero value of the third edge at x_i . Therefore f assigns the values $\bar{1}$ and $\bar{2}$ to the edges of C alternately, and in particular C has even length.

Conversely, let G be bipartite, with vertex bipartition $\{X, Y\}$. Since G is cubic, the map $\bar{E} \rightarrow \mathbb{Z}_3$ defined by $f(e, x, y) := \bar{1}$ and $f(e, y, x) := \bar{2}$ for all edges $e = xy$ with $x \in X$ and $y \in Y$ is a \mathbb{Z}_3 -flow on G . By Theorem 6.3.3, then, G has a 3-flow. \square

What are the flow numbers of the complete graphs K^n ? For odd $n > 1$, we have $\varphi(K^n) = 2$ by Proposition 6.4.1. Moreover, $\varphi(K^2) = \infty$, and $\varphi(K^4) = 4$; this is easy to see directly (and it follows from Propositions 6.4.2 and 6.4.5). Interestingly, K^4 is the only complete graph with flow number 4:

Proposition 6.4.3. *For all even $n > 4$, $\varphi(K^n) = 3$.*

(6.3.3) *Proof.* Proposition 6.4.1 implies that $\varphi(K^n) \geq 3$ for even n . We show, by induction on n , that every $G = K^n$ with even $n > 4$ has a 3-flow.

For the induction start, let $n = 6$. Then G is the edge-disjoint union of three graphs G_1, G_2, G_3 , with $G_1, G_2 = K^3$ and $G_3 = K_{3,3}$. Clearly G_1 and G_2 each have a 2-flow, while G_3 has a 3-flow by Proposition 6.4.2. The union of all these flows is a 3-flow on G .

Now let $n > 6$, and assume the assertion holds for $n - 2$. Clearly, G is the edge-disjoint union of a K^{n-2} and a graph $G' = (V', E')$ with $G' = \overline{K^{n-2}} * K^2$. The K^{n-2} has a 3-flow by induction. By Theorem 6.3.3, it thus suffices to find a \mathbb{Z}_3 -flow on G' . For every vertex z of the $\overline{K^{n-2}} \subseteq G'$, let f_z be a \mathbb{Z}_3 -flow on the triangle $zxyz \subseteq G'$, where $e = xy$ is the edge of the K^2 in G' . Let $f: \bar{E}' \rightarrow \mathbb{Z}_3$ be the sum of these flows. Clearly, f is nowhere zero, except possibly in (e, x, y) and (e, y, x) . If $f(e, x, y) \neq \bar{0}$, then f is the desired \mathbb{Z}_3 -flow on G' . If $f(e, x, y) = \bar{0}$, then $f + f_z$ (for any z) is a \mathbb{Z}_3 -flow on G' . \square

Proposition 6.4.4. *Every 4-edge-connected graph has a 4-flow.*

Proof. Let G be a 4-edge-connected graph. By Corollary 2.4.2, G has two edge-disjoint spanning trees T_i , $i = 1, 2$. For each edge $e \notin T_i$, let $C_{i,e}$ be the unique cycle in $T_i + e$, and let $f_{i,e}$ be a \mathbb{Z}_4 -flow of value \bar{i} around $C_{i,e}$ —more precisely: a \mathbb{Z}_4 -circulation on G with values \bar{i} and $-\bar{i}$ on the edges of $C_{i,e}$ and zero otherwise. (2.4.2)

Let $f_1 := \sum_{e \notin T_1} f_{1,e}$. Since each $e \notin T_1$ lies on only one cycle $C_{1,e'}$ (namely, for $e = e'$), f_1 takes only the values $\bar{1}$ and $-\bar{1}$ ($= \bar{3}$) outside T_1 . Let f_1

$$F := \{e \in E(T_1) \mid f_1(e) = \bar{0}\}$$

and $f_2 := \sum_{e \in F} f_{2,e}$. As above, $f_2(e) = \bar{2} = -\bar{2}$ for all $e \in F$. Now $f := f_1 + f_2$ is the sum of \mathbb{Z}_4 -circulations, and hence itself a \mathbb{Z}_4 -circulation. Moreover, f is nowhere zero: on edges in F it takes the value $\bar{2}$, on edges of $T_1 - F$ it agrees with f_1 (and is hence non-zero by the choice of F), and on all edges outside T_1 it takes one of the values $\bar{1}$ or $\bar{3}$. Hence, f is a \mathbb{Z}_4 -flow on G , and the assertion follows by Theorem 6.3.3. f_2
 f \square

The following proposition describes the graphs with a 4-flow in terms of those with a 2-flow:

Proposition 6.4.5.

- (i) *A graph has a 4-flow if and only if it is the union of two even subgraphs.*
- (ii) *A cubic graph has a 4-flow if and only if it is 3-edge-colourable.*

Proof. Let $\mathbb{Z}_2^2 = \mathbb{Z}_2 \times \mathbb{Z}_2$ be the Klein four-group. (Thus, the elements of \mathbb{Z}_2^2 are the pairs (a, b) with $a, b \in \mathbb{Z}_2$, and $(a, b) + (a', b') = (a + a', b + b')$.) By Corollary 6.3.2 and Theorem 6.3.3, a graph has a 4-flow if and only if it has a \mathbb{Z}_2^2 -flow. (6.3.2)
(6.3.3)

(i) now follows directly from Proposition 6.4.1.

(ii) Let $G = (V, E)$ be a cubic graph. We assume first that G has a \mathbb{Z}_2^2 -flow f , and define an edge colouring $E \rightarrow \mathbb{Z}_2^2 \setminus \{0\}$. As $a = -a$ for all $a \in \mathbb{Z}_2^2$, we have $f(\bar{e}) = f(\bar{e})$ for every $\bar{e} \in \bar{E}$; let us colour the edge e with this colour $f(\bar{e})$. Now if two edges with a common end v had the same colour, then these two values of f would sum to zero; by (F2), f would then assign zero to the third edge at v . As this contradicts the definition of f , our edge colouring is correct.

Conversely, since the three non-zero elements of \mathbb{Z}_2^2 sum to zero, every 3-edge-colouring $c: E \rightarrow \mathbb{Z}_2^2 \setminus \{0\}$ defines a \mathbb{Z}_2^2 -flow on G by letting $f(\bar{e}) = f(\bar{e}) = c(e)$ for all $\bar{e} \in \bar{E}$. \square

Corollary 6.4.6. *Every cubic 3-edge-colourable graph is bridgeless.* \square

6.5 Flow-colouring duality

In this section we shall see a surprising connection between flows and colouring: every k -flow on a plane multigraph gives rise to a k -vertex-colouring of its dual, and vice versa. In this way, the investigation of k -flows appears as a natural generalization of the familiar map colouring problems in the plane.

Let $G = (V, E)$ and $G^* = (V^*, E^*)$ be dual plane multigraphs. For simplicity, let us assume that G and G^* have neither bridges nor loops and are non-trivial. For edge sets $F \subseteq E$, let us write

$$F^* := \{e^* \in E^* \mid e \in F\}.$$

Conversely, if a subset of E^* is given, we shall usually write it immediately in the form F^* , and thus let $F \subseteq E$ be defined implicitly via the bijection $e \mapsto e^*$.

Suppose we are given a circulation g on G^* : how can we employ the duality between G and G^* to derive from g some information about G ? The most general property of all circulations is Proposition 6.1.1, which says that $g(X, \overline{X}) = 0$ for all $X \subseteq V^*$. By Proposition 4.6.1, the minimal cuts $E^*(X, \overline{X})$ in G^* correspond precisely to the cycles in G . Thus if we take the composition f of the maps $e \mapsto e^*$ and g , and sum its values over the edges of a cycle in G , then this sum should again be zero.

Of course, there is still a technical hitch: since g takes its arguments not in E^* but in \vec{E}^* , we cannot simply define f as above: we first have to refine the bijection $e \mapsto e^*$ into one from \vec{E} to \vec{E}^* , i.e. assign to every $\vec{e} \in \vec{E}$ canonically one of the two directions of e^* . This will be the purpose of our first lemma. After that, we shall show that f does indeed sum to zero along any cycle in G .

If $C = v_0 \dots v_{\ell-1} v_0$ is a cycle with edges $e_i = v_i v_{i+1}$ (and $v_\ell := v_0$), we shall call

$$\vec{C} := \{(e_i, v_i, v_{i+1}) \mid i < \ell\}$$

\vec{C}
cycle with
orientation

a *cycle with orientation*. Note that this definition of \vec{C} depends on the vertex enumeration chosen to denote C : every cycle has two orientations. Conversely, of course, C can be reconstructed from the set \vec{C} . In practice, we shall therefore speak about C freely even when, formally, only \vec{C} has been defined.

Lemma 6.5.1. *There exists a bijection $*$: $\vec{e} \mapsto \vec{e}^*$ from \vec{E} to \vec{E}^* with the following properties:*

- (i) *The underlying edge of \vec{e}^* is always e^* , i.e. \vec{e}^* is one of the two directions $\vec{e}^*, \overleftarrow{e}^*$ of e^* ;*
- (ii) *If $C \subseteq G$ is a cycle, $F := E(C)$, and if $X \subseteq V^*$ is such that $F^* = E^*(X, \overline{X})$, then there exists an orientation \vec{C} of C with $\{\vec{e}^* \mid \vec{e} \in \vec{C}\} = E^*(X, \overline{X})$.*

The proof of Lemma 6.5.1 is not entirely trivial: it is based on the so-called *orientability* of the plane, and we cannot give it here. Still, the assertion of the lemma is intuitively plausible. Indeed if we define for $e = vw$ and $e^* = xy$ the assignment $(e, v, w) \mapsto (e, v, w)^* \in \{(e^*, x, y), (e^*, y, x)\}$ simply by turning e and its ends clockwise onto e^* (Fig. 6.5.1), then the resulting map $\vec{e} \mapsto \vec{e}^*$ satisfies the two assertions of the lemma.

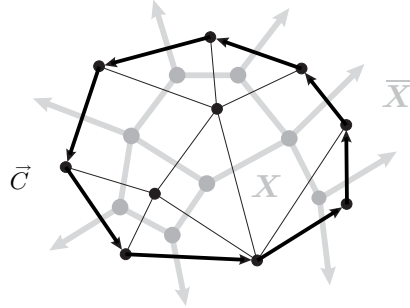


Fig. 6.5.1. Oriented cycle-cut duality

Given an abelian group H , let $f: \vec{E} \rightarrow H$ and $g: \vec{E}^* \rightarrow H$ be two maps such that

$$f(\vec{e}) = g(\vec{e}^*)$$

for all $\vec{e} \in \vec{E}$. For $\vec{F} \subseteq \vec{E}$, we set

$$f(\vec{F}) := \sum_{\vec{e} \in \vec{F}} f(\vec{e}). \quad f(\vec{C}) \text{ etc.}$$

Lemma 6.5.2.

- (i) The map g satisfies (F1) if and only if f does.
- (ii) The map g is a circulation on G^* if and only if f satisfies (F1) and $f(\vec{C}) = 0$ for every cycle \vec{C} with orientation.

Proof. (See also Exercise 17.) Assertion (i) follows from Lemma 6.5.1 (i) and the fact that $\vec{e} \mapsto \vec{e}^*$ is bijective. (4.6.1)
(6.1.1)

For the forward implication of (ii), let us assume that g is a circulation on G^* , and consider a cycle $C \subseteq G$ with some given orientation. Let $F := E(C)$. By Proposition 4.6.1, F^* is a minimal cut in G^* , i.e. $F^* = E^*(X, \bar{X})$ for some suitable $X \subseteq V^*$. By definition of f and g , Lemma 6.5.1 (ii) and Proposition 6.1.1 give

$$f(\vec{C}) = \sum_{\vec{e} \in \vec{C}} f(\vec{e}) = \sum_{\vec{d} \in \vec{E}^*(X, \bar{X})} g(\vec{d}) = g(X, \bar{X}) = 0$$

for one of the two orientations \vec{C} of C . Then, by $f(\vec{C}) = -f(\vec{C})$, also

the corresponding value for our given orientation of C must be zero.

For the backward implication it suffices by (i) to show that g satisfies (F2), i.e. that $g(x, V^*) = 0$ for every $x \in V^*$. We shall prove that $g(x, V(B)) = 0$ for every block B of G^* containing x ; since every edge of G^* at x lies in exactly one such block, this will imply $g(x, V^*) = 0$.

So let $x \in V^*$ be given, and let B be any block of G^* containing x . Since G^* is a non-trivial plane dual, and hence connected, we have $B - x \neq \emptyset$. Let F^* be the set of all edges of B at x (Fig. 6.5.2),

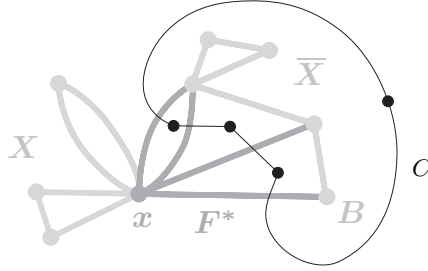


Fig. 6.5.2. The cut F^* in G^*

and let X be the vertex set of the component of $G^* - F^*$ containing x . Then $\emptyset \neq V(B - x) \subseteq \bar{X}$, by the maximality of B as a cutvertex-free subgraph. Hence

$$F^* = E^*(X, \bar{X}) \quad (1)$$

by definition of X , i.e. F^* is a cut in G^* . As a dual, G^* is connected, so $G^*[\bar{X}]$ too is connected. Indeed, every vertex of \bar{X} is linked to x by a path $P \subseteq G^*$ whose last edge lies in F^* . Then $P - x$ is a path in $G^*[\bar{X}]$ meeting B . Since x does not separate B , this shows that $G^*[\bar{X}]$ is connected.

Thus, X and \bar{X} are both connected in G^* , so F^* is even a minimal cut in G^* . Let $C \subseteq G$ be the cycle with $E(C) = F$ that exists by Proposition 4.6.1. By Lemma 6.5.1 (ii), C has an orientation \vec{C} such that $\{\vec{e}^* \mid \vec{e} \in \vec{C}\} = E^*(X, \bar{X})$. By (1), however, $E^*(X, \bar{X}) = E^*(x, V(B))$, so

$$g(x, V(B)) = g(X, \bar{X}) = f(\vec{C}) = 0$$

by definition of f and g . □

With the help of Lemma 6.5.2, we can now prove our colouring-flow duality theorem for plane multigraphs. If $P = v_0 \dots v_\ell$ is a path with edges $e_i = v_i v_{i+1}$ ($i < \ell$), we set (depending on our vertex enumeration of P)

$$\vec{P} := \{(e_i, v_i, v_{i+1}) \mid i < \ell\}$$

and call \vec{P} a $v_0 \rightarrow v_\ell$ path. Again, P may be given implicitly by \vec{P} .

Theorem 6.5.3. (Tutte 1954)

For every dual pair G, G^* of plane multigraphs,

$$\chi(G) = \varphi(G^*).$$

Proof. Let $G =: (V, E)$ and $G^* =: (V^*, E^*)$. For $|G| \in \{1, 2\}$ the assertion is easily checked; we shall assume that $|G| \geq 3$, and apply induction on the number of bridges in G . If $e \in G$ is a bridge then e^* is a loop, and $G^* - e^*$ is a plane dual of G/e (why?). Hence, by the induction hypothesis, (1.5.6)

$$\chi(G) = \chi(G/e) = \varphi(G^* - e^*) = \varphi(G^*);$$

for the first and the last equality we use that, by $|G| \geq 3$, e is not the only edge of G .

So all that remains to be checked is the induction start: let us assume that G has no bridge. If G has a loop, then G^* has a bridge, and $\chi(G) = \infty = \varphi(G^*)$ by convention. So we may also assume that G has no loop. Then $\chi(G)$ is finite; we shall prove for given $k \geq 2$ that G is k -colourable if and only if G^* has a k -flow. As G —and hence G^* —has neither loops nor bridges, we may apply Lemmas 6.5.1 and 6.5.2 to G and G^* . Let $\bar{e} \mapsto \bar{e}^*$ be the bijection between \bar{E} and \bar{E}^* from Lemma 6.5.1. k

We first assume that G^* has a k -flow. Then G^* also has a \mathbb{Z}_k -flow g . As before, let $f: \bar{E} \rightarrow \mathbb{Z}_k$ be defined by $f(\bar{e}) := g(\bar{e}^*)$. We shall use f to define a vertex colouring $c: V \rightarrow \mathbb{Z}_k$ of G . g
f

Let T be a normal spanning tree of G , with root r , say. Put $c(r) := \bar{0}$. For every other vertex $v \in V$ let $c(v) := f(\bar{P})$, where \bar{P} is the $r \rightarrow v$ path in T . To check that this is a proper colouring, consider an edge $e = vw \in E$. As T is normal, we may assume that $v < w$ in the tree-order of T . If e is an edge of T then $c(w) - c(v) = f(e, v, w)$ by definition of c , so $c(v) \neq c(w)$ since g (and hence f) is nowhere zero. If $e \notin T$, let \bar{P} denote the $v \rightarrow w$ path in T . Then

$$c(w) - c(v) = f(\bar{P}) = -f(e, w, v) \neq \bar{0}$$

by Lemma 6.5.2 (ii).

Conversely, we now assume that G has a k -colouring c . Let us define $f: \bar{E} \rightarrow \mathbb{Z}$ by c

$$f(e, v, w) := c(w) - c(v),$$
f

and $g: \bar{E}^* \rightarrow \mathbb{Z}$ by $g(\bar{e}^*) := f(\bar{e})$. Clearly, f satisfies (F1) and takes values in $\{\pm 1, \dots, \pm(k-1)\}$, so by Lemma 6.5.2 (i) the same holds for g . By definition of f , we further have $f(\bar{C}) = 0$ for every cycle \bar{C} with orientation. By Lemma 6.5.2 (ii), therefore, g is a k -flow. g □

6.6 Tutte's flow conjectures

How can we determine the flow number of a graph? Indeed, does every (bridgeless) graph have a flow number, a k -flow for some k ? Can flow numbers, like chromatic numbers, become arbitrarily large? Can we characterize the graphs admitting a k -flow, for given k ?

Of these four questions, we shall answer the second and third in this section: we prove that every bridgeless graph has a 6-flow. In particular, a graph has a flow number if and only if it has no bridge. The question asking for a characterization of the graphs with a k -flow remains interesting for $k = 3, 4, 5$. Partial answers are suggested by the following three conjectures of Tutte, who initiated algebraic flow theory.

The oldest and best known of the Tutte conjectures is his *5-flow conjecture*:

Five-Flow Conjecture. (Tutte 1954)
Every bridgeless multigraph has a 5-flow.

Which graphs have a 4-flow? By Proposition 6.4.4, the 4-edge-connected graphs are among them. The Petersen graph (Fig. 6.6.1), on the other hand, is an example of a bridgeless graph without a 4-flow: since it is cubic but not 3-edge-colourable, it cannot have a 4-flow by Proposition 6.4.5 (ii).

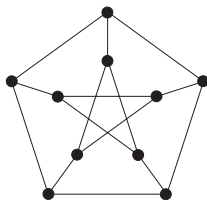


Fig. 6.6.1. The Petersen graph

Tutte's *4-flow conjecture* states that the Petersen graph must be present in every graph without a 4-flow:

Four-Flow Conjecture. (Tutte 1966)
Every bridgeless multigraph not containing the Petersen graph as a minor has a 4-flow.

By Proposition 1.7.2, we may replace the word ‘minor’ in the 4-flow conjecture by ‘topological minor’.

Even if true, the 4-flow conjecture will not be best possible: a K^{11} , for example, contains the Petersen graph as a minor but has a 4-flow, even a 2-flow. The conjecture appears more natural for sparser graphs; a proof for cubic graphs was announced in 1998 by Robertson, Sanders, Seymour and Thomas.

A cubic bridgeless graph or multigraph without a 4-flow (equivalently, without a 3-edge-colouring) is called a *snark*. The 4-flow conjecture for cubic graphs says that every snark contains the Petersen graph as a minor; in this sense, the Petersen graph has thus been shown to be the smallest snark. Snarks form the hard core both of the four colour theorem and of the 5-flow conjecture: the four colour theorem is equivalent to the assertion that no snark is planar (exercise), and it is not difficult to reduce the 5-flow conjecture to the case of snarks.⁵ However, although the snarks form a very special class of graphs, none of the problems mentioned seems to become much easier by this reduction.⁶

snark

Three-Flow Conjecture. (Tutte 1972)

Every multigraph without a cut consisting of exactly one or exactly three edges has a 3-flow.

Again, the 3-flow conjecture will not be best possible: it is easy to construct graphs with three-edge cuts that have a 3-flow (exercise).

By our duality theorem (6.5.3), all three flow conjectures are true for planar graphs and thus motivated: the 3-flow conjecture translates to Grötzsch's theorem (5.1.3), the 4-flow conjecture to the four colour theorem (since the Petersen graph is not planar, it is not a minor of a planar graph), the 5-flow conjecture to the five colour theorem.

We finish this section with the main result of the chapter:

Theorem 6.6.1. (Seymour 1981)

Every bridgeless graph has a 6-flow.

Proof. Let $G = (V, E)$ be a bridgeless graph. Since 6-flows on the components of G will add up to a 6-flow on G , we may assume that G is connected; as G is bridgeless, it is then 2-edge-connected. Note that any two vertices in a 2-edge-connected graph lie in some common even connected subgraph—for example, in the union of two edge-disjoint paths linking these vertices by Menger's theorem (3.3.6 (ii)). We shall use this fact repeatedly.

(3.3.6)
(6.1.1)
(6.4.1)

⁵ The same applies to another well-known conjecture, the *cycle double cover conjecture*; see Exercise 13.

⁶ That snarks are elusive has been known to mathematicians for some time; cf. Lewis Carroll, *The Hunting of the Snark*, Macmillan 1876.

H_0, \dots, H_n We shall construct a sequence H_0, \dots, H_n of disjoint connected and
 F_1, \dots, F_n even subgraphs of G , together with a sequence F_1, \dots, F_n of non-empty
 V_i, E_i sets of edges between them. The sets F_i will each contain only one or
two edges, between H_i and $H_0 \cup \dots \cup H_{i-1}$. We write $H_i =: (V_i, E_i)$,

$$H^i := (H_0 \cup \dots \cup H_i) + (F_1 \cup \dots \cup F_i)$$

V^i, E^i and $H^i =: (V^i, E^i)$. Note that each $H^i = (H^{i-1} \cup H_i) + F_i$ is connected
(induction on i). Our assumption that H_i is even implies by Proposition
6.4.1 (or directly by Proposition 1.2.1) that H_i has no bridge.

As H_0 we choose any K^1 in G . Now assume that H_0, \dots, H_{i-1} and
 F_1, \dots, F_{i-1} have been defined for some $i > 0$. If $V^{i-1} = V$, we terminate
the construction and set $i - 1 =: n$. Otherwise, we let $X_i \subseteq \overline{V^{i-1}}$ be
 n minimal such that $X_i \neq \emptyset$ and
 X_i

$$|E(X_i, \overline{V^{i-1}} \setminus X_i)| \leq 1 \quad (1)$$

(Fig. 6.6.2); such an X_i exists, because $\overline{V^{i-1}}$ is a candidate. Since G
is 2-edge-connected, (1) implies that $E(X_i, V^{i-1}) \neq \emptyset$. By the mini-
 F_i mality of X_i , the graph $G[X_i]$ is connected and bridgeless, i.e. 2-edge-
connected or a K^1 . As the elements of F_i we pick one or two edges
from $E(X_i, V^{i-1})$, if possible two. As H_i we choose any connected even
subgraph of $G[X_i]$ containing the ends in X_i of the edges in F_i .

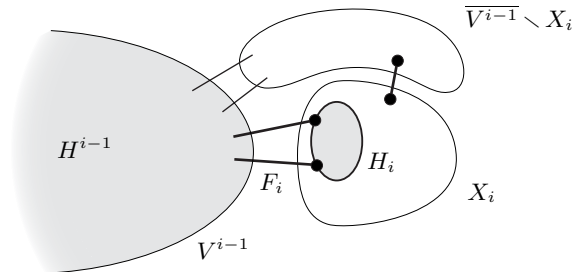


Fig. 6.6.2. Constructing the H_i and F_i

H When our construction is complete, we set $H^n =: H$ and $E' :=$
 E' $E \setminus E(H)$. By definition of n , H is a spanning connected subgraph
of G .

f_n, \dots, f_0 We now define, by ‘reverse’ induction, a sequence f_n, \dots, f_0 of \mathbb{Z}_3 -
 \vec{C}_e circulations on G . For every edge $e \in E'$, let \vec{C}_e be a cycle (with orienta-
tion) in $H + e$ containing e , and f_e a positive flow around \vec{C}_e ; formally,
 f_e we let f_e be a \mathbb{Z}_3 -circulation on G such that $f_e^{-1}(\vec{0}) = \vec{E} \setminus (\vec{C}_e \cup \vec{C}_e)$.
Let f_n be the sum of all these f_e . Since each $e' \in E'$ lies on just one of
the cycles C_e (namely, on $C_{e'}$), we have $f_n(\vec{e}) \neq \vec{0}$ for all $\vec{e} \in E'$.

Assume now that \mathbb{Z}_3 -circulations f_n, \dots, f_i on G have been defined for some $i \leq n$, and that

$$f_i(\vec{e}) \neq \bar{0} \text{ for all } \vec{e} \in \vec{E}' \cup \bigcup_{j>i} \vec{F}_j, \quad (2)$$

where $\vec{F}_j := \{ \vec{e} \in \vec{E} \mid e \in F_j \}$. Our aim is to define f_{i-1} in such a way that (2) also holds for $i-1$.

We first consider the case that $|F_i| = 1$, say $F_i = \{e\}$. We then let $f_{i-1} := f_i$, and thus have to show that f_i is non-zero on (the two directions of) e . Our assumption of $|F_i| = 1$ implies by the choice of F_i that G contains no X_i - V^{i-1} edge other than e . Since G is 2-edge-connected, it therefore has at least—and thus, by (1), exactly—one edge e' between X_i and $\overline{V^{i-1}} \setminus X_i$. We show that f_i is non-zero on e' ; as $\{e, e'\}$ is a cut in G , this implies by Proposition 6.1.1 that f_i is also non-zero on e .

To show that f_i is non-zero on e' , we use (2): we show that $e' \in E' \cup \bigcup_{j>i} F_j$, i.e. that e' lies in no H_k and in no F_j with $j \leq i$. Since e' has both ends in $\overline{V^{i-1}}$, it clearly lies in no F_j with $j \leq i$ and in no H_k with $k < i$. But every H_k with $k \geq i$ is a subgraph of $G[\overline{V^{i-1}}]$. Since e' is a bridge of $G[\overline{V^{i-1}}]$ but H_k has no bridge, this means that $e' \notin H_k$. Hence, f_{i-1} does indeed satisfy (2) for $i-1$ in the case considered.

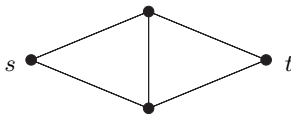
It remains to consider the case that $|F_i| = 2$, say $F_i = \{e_1, e_2\}$. Since H_i and H^{i-1} are both connected, we can find a cycle C in $H^i = (H_i \cup H^{i-1}) + F_i$ that contains e_1 and e_2 . If f_i is non-zero on both these edges, we again let $f_{i-1} := f_i$. Otherwise, there are directions \vec{e}_1 and \vec{e}_2 of e_1 and e_2 such that, without loss of generality, $f_i(\vec{e}_1) = \bar{0}$ and $f_i(\vec{e}_2) \in \{\bar{0}, \bar{1}\}$. Let \vec{C} be the orientation of C with $\vec{e}_2 \in \vec{C}$, and let g be a flow of value $\bar{1}$ around \vec{C} (formally: let g be a \mathbb{Z}_3 -circulation on G such that $g(\vec{e}_2) = \bar{1}$ and $g^{-1}(\bar{0}) = \vec{E} \setminus (\vec{C} \cup \vec{C}')$). We then let $f_{i-1} := f_i + g$. By choice of the directions \vec{e}_1 and \vec{e}_2 , f_{i-1} is non-zero on both edges. Since f_{i-1} agrees with f_i on all of $\vec{E}' \cup \bigcup_{j>i} \vec{F}_j$ and (2) holds for i , we again have (2) also for $i-1$.

Eventually, f_0 will be a \mathbb{Z}_3 -circulation on G that is nowhere zero except possibly on edges of $H_0 \cup \dots \cup H_n$. Composing f_0 with the map $\bar{h} \mapsto 2\bar{h}$ from \mathbb{Z}_3 to \mathbb{Z}_6 ($h \in \{1, 2\}$), we obtain a \mathbb{Z}_6 -circulation f on G with values in $\{\bar{0}, \bar{2}, \bar{4}\}$ for all edges lying in some H_i , and with values in $\{\bar{2}, \bar{4}\}$ for all other edges. Adding to f a 2-flow on each H_i (formally: a \mathbb{Z}_6 -circulation on G with values in $\{\bar{1}, -\bar{1}\}$ on the edges of H_i and $\bar{0}$ otherwise; this exists by Proposition 6.4.1), we obtain a \mathbb{Z}_6 -circulation on G that is nowhere zero. Hence, G has a 6-flow by Theorem 6.3.3.

□

Exercises

1. ⁻ Prove Proposition 6.2.1 by induction on $|S|$.
2. (i) ⁻ Given $n \in \mathbb{N}$, find a capacity function for the network below such that the algorithm from the proof of the max-flow min-cut theorem will need more than n augmenting paths W if these are badly chosen.



- (ii) ⁺ Show that, if all augmenting paths are chosen as short as possible, their number is bounded by a function of the size of the network.
3. ⁺ Derive Menger's Theorem 3.3.5 from the max-flow min-cut theorem. (Hint. The edge version is easy. For the vertex version, apply the edge version to a suitable auxiliary graph.)
4. ⁻ Let f be an H -circulation on G and $g: H \rightarrow H'$ a group homomorphism. Show that $g \circ f$ is an H' -circulation on G . Is $g \circ f$ an H' -flow if f is an H -flow?
5. ⁻ Given $k \geq 1$, show that a graph has a k -flow if and only if each of its blocks has a k -flow.
6. ⁻ Show that $\varphi(G/e) \leq \varphi(G)$ whenever G is a multigraph and e an edge of G . Does this imply that, for every k , the class of all multigraphs admitting a k -flow is closed under taking minors?
7. ⁻ Work out the flow number of K^4 directly, without using any results from the text.
8. Let H be a finite abelian group, G a graph, and T a spanning tree of G . Show that every mapping from the directions of $E(G) \setminus E(T)$ to H that satisfies (F1) extends uniquely to an H -circulation on G .

Do not use the 6-flow Theorem 6.6.1 for the following three exercises.

9. Show that $\varphi(G) < \infty$ for every bridgeless multigraph G .
10. Assume that a graph G has m spanning trees such that no edge of G lies in all of these trees. Show that $\varphi(G) \leq 2^m$.
11. Let G be a bridgeless connected graph with n vertices and m edges. By considering a normal spanning tree of G , show that $\varphi(G) \leq m - n + 2$.
12. Show that every graph with a Hamilton cycle has a 4-flow. (A *Hamilton cycle* of G is a cycle in G that contains all the vertices of G .)
13. A family of (not necessarily distinct) cycles in a graph G is called a *cycle double cover* of G if every edge of G lies on exactly two of these cycles. The *cycle double cover conjecture* asserts that every bridgeless multigraph has a cycle double cover. Prove the conjecture for graphs with a 4-flow.

- 14.⁻ Determine the flow number of $C^5 * K^1$, the wheel with 5 spokes.
15. Find bridgeless graphs G and $H = G - e$ such that $2 < \varphi(G) < \varphi(H)$.
16. Prove Proposition 6.4.1 without using Theorem 6.3.3.
17. The proof of the backward implication of Lemma 6.5.2 (ii) is a bit pedestrian. Use Lemmas 1.9.4 and 3.1.1, Proposition 4.6.1, and Exercise 31 of Chapter 4 for a shorter higher-level proof.
- 18.⁺ Prove *Heawood's theorem* that a plane triangulation is 3-colourable if and only if all its vertices have even degree.
19. Show that the 3-flow conjecture for planar multigraphs is equivalent to Grötzsch's Theorem 5.1.3.
20. (i)⁻ Show that the four colour theorem is equivalent to the non-existence of a planar snark, i.e. to the statement that every cubic bridgeless planar multigraph has a 4-flow.
(ii) Can 'bridgeless' in (i) be replaced by '3-connected'?
- 21.⁺ Show that a graph $G = (V, E)$ has a k -flow if and only if it admits an orientation D that directs, for every $X \subseteq V$, at least $1/k$ of the edges in $E(X, \overline{X})$ from X towards \overline{X} .
- 22.⁻ Generalize the 6-flow Theorem 6.6.1 to multigraphs.

Notes

Network flow theory is an application of graph theory that has had a major and lasting impact on its development over decades. As is illustrated already by the fact that Menger's theorem can be deduced easily from the max-flow min-cut theorem (Exercise 3), the interaction between graphs and networks may go either way: while 'pure' results in areas such as connectivity, matching and random graphs have found applications in network flows, the intuitive power of the latter has boosted the development of proof techniques that have in turn brought about theoretic advances.

The classical reference for network flows is L.R. Ford & D.R. Fulkerson, *Flows in Networks*, Princeton University Press 1962. More recent and comprehensive accounts are given by R.K. Ahuja, T.L. Magnanti & J.B. Orlin, *Network flows*, Prentice-Hall 1993, by A. Frank in his chapter in the *Handbook of Combinatorics* (R.L. Graham, M. Grötschel & L. Lovász, eds.), North-Holland 1995, and by A. Schrijver, *Combinatorial optimization*, Springer 2003. An introduction to graph algorithms in general is given in A. Gibbons, *Algorithmic Graph Theory*, Cambridge University Press 1985.

If one recasts the maximum flow problem in linear programming terms, one can derive the max-flow min-cut theorem from the linear programming duality theorem; see A. Schrijver, *Theory of integer and linear programming*, Wiley 1986.

The more algebraic theory of group-valued flows and k -flows has been developed largely by Tutte; he gives a thorough account in his monograph

W.T. Tutte, *Graph Theory*, Addison-Wesley 1984. The fact that the number of k -flows of a multigraph is a polynomial in k , whose values can be bounded in terms of the corresponding values of the flow polynomial, was proved by M. Kochol, Polynomials associated with nowhere-zero⁷ flows, *J. Combin. Theory B* **84** (2002), 260–269.

Tutte's flow conjectures are covered also in F. Jaeger's survey, Nowhere-zero flow problems, in (L.W. Beineke & R.J. Wilson, eds.) *Selected Topics in Graph Theory 3*, Academic Press 1988. For the flow conjectures, see also T.R. Jensen & B. Toft, *Graph Coloring Problems*, Wiley 1995. Seymour's 6-flow theorem is proved in P.D. Seymour, Nowhere-zero 6-flows, *J. Combin. Theory B* **30** (1981), 130–135. This paper also indicates how Tutte's 5-flow conjecture reduces to snarks. In 1998, Robertson, Sanders, Seymour and Thomas announced a proof of the 4-flow conjecture for cubic graphs.

Finally, Tutte discovered a 2-variable polynomial associated with a graph, which generalizes both its chromatic polynomial and its flow polynomial. What little is known about this *Tutte polynomial* can hardly be more than the tip of the iceberg: it has far-reaching, and largely unexplored, connections to areas as diverse as knot theory and statistical physics. See D.J.A. Welsh, *Complexity: knots, colourings and counting* (LMS Lecture Notes **186**), Cambridge University Press 1993.

⁷ In the literature, the term 'flow' is often used to mean what we have called 'circulation', i.e. flows are not required to be nowhere zero unless this is stated explicitly.

In this chapter we study how global parameters of a graph, such as its edge density or chromatic number, can influence its local substructures. How many edges, for instance, do we have to give a graph on n vertices to be sure that, no matter how these edges are arranged, the graph will contain a K^r subgraph for some given r ? Or at least a K^r minor? Will some sufficiently high average degree or chromatic number ensure that one of these substructures occurs?

Questions of this type are among the most natural ones in graph theory, and there is a host of deep and interesting results. Collectively, these are known as *extremal graph theory*.

Extremal graph problems in this sense fall neatly into two categories, as follows. If we are looking for ways to ensure by global assumptions that a graph G contains some given graph H as a *minor* (or topological minor), it will suffice to raise $\|G\|$ above the value of some linear function of $|G|$, i.e., to make $\varepsilon(G)$ large enough. The precise value of ε needed to force a desired minor or topological minor will be our topic in Section 7.2. Graphs whose number of edges is about¹ linear in their number of vertices are called *sparse*, so Section 7.2 is devoted to ‘sparse extremal graph theory’.

sparse

A particularly interesting way to force an H minor is to assume that $\chi(G)$ is large. Recall that if $\chi(G) \geq k+1$, say, then G has a subgraph G' with $2\varepsilon(G') \geq \delta(G') \geq k$ (Corollary 5.2.3). The question here is whether the effect of large χ is limited to this indirect influence via ε , or whether an assumption of $\chi \geq k+1$ can force bigger minors than

¹ Formally, the notions of sparse and dense (below) make sense only for classes of graphs whose order tends to infinity, not for individual graphs.

the assumption of $2\varepsilon \geq k$ can. *Hadwiger's conjecture*, which we meet in Section 7.3, asserts that χ has this quality. The conjecture can be viewed as a generalization of the four colour theorem, and is regarded by many as the most challenging open problem in graph theory.

On the other hand, if we ask what global assumptions might imply the existence of some given graph H as a *subgraph*, it will not help to raise invariants such as ε or χ , let alone any of the other invariants discussed in Chapter 1. For as soon as H contains a cycle, there are graphs of arbitrarily large chromatic number not containing H as a subgraph (Theorem 5.2.5). In fact, unless H is bipartite, any function f such that $f(n)$ edges on n vertices force an H subgraph must grow quadratically with n : since complete bipartite graphs can have $\frac{1}{4}n^2$ edges, $f(n)$ must exceed $\frac{1}{4}n^2$.

dense

edge
density

Graphs with a number of edges about quadratic in their number of vertices are usually called *dense*; the number $\|G\|/\binom{|G|}{2}$, the proportion of its potential edges that G actually has, is the *edge density* of G . The question of exactly which edge density is needed to force a given subgraph is the archetypal extremal graph problem, and it is our first topic in this chapter (Section 7.1). Rather than attempting to survey the wide field of ‘dense extremal graph theory’, however, we shall concentrate on its two most important results: we first prove Turán’s classical extremal graph theorem for $H = K^r$ —a result that has served as a model for countless similar theorems for other graphs H —and then state the fundamental Erdős-Stone theorem, which gives precise asymptotic information for all H at once.

Although the Erdős-Stone theorem can be proved by elementary means, we shall use the opportunity of its proof to portray a powerful modern proof technique that has transformed much of extremal graph theory in recent years: Szemerédi *regularity lemma*. This lemma is presented and proved in Section 7.4. In Section 7.5, we outline a general method for applying it, and illustrate this in the proof of the Erdős-Stone theorem. Another application of the regularity lemma will be given in Chapter 9.2.

7.1 Subgraphs

Let H be a graph and $n \geq |H|$. How many edges will suffice to force an H subgraph in any graph on n vertices, no matter how these edges are arranged? Or, to rephrase the problem: which is the greatest possible number of edges that a graph on n vertices can have *without* containing a copy of H as a subgraph? What will such a graph look like? Will it be unique?

extremal

A graph $G \not\supseteq H$ on n vertices with the largest possible number of edges is called *extremal* for n and H ; its number of edges is denoted by

$\text{ex}(n, H)$. Clearly, any graph G that is extremal for some n and H will also be edge-maximal with $H \not\subseteq G$. Conversely, though, edge-maximality does not imply extremality: G may well be edge-maximal with $H \not\subseteq G$ while having fewer than $\text{ex}(n, H)$ edges (Fig. 7.1.1).

 $\text{ex}(n, H)$ 

Fig. 7.1.1. Two graphs that are edge-maximal with $P^3 \not\subseteq G$; is the right one extremal?

As a case in point, we consider our problem for $H = K^r$ (with $r > 1$). A moment's thought suggests some obvious candidates for extremality here: all complete $(r - 1)$ -partite graphs are edge-maximal without containing K^r . But which among these have the greatest number of edges? Clearly those whose partition sets are as equal as possible, i.e. differ in size by at most 1: if V_1, V_2 are two partition sets with $|V_1| - |V_2| \geq 2$, we may increase the number of edges in our complete $(r - 1)$ -partite graph by moving a vertex from V_1 to V_2 .

The unique complete $(r - 1)$ -partite graphs on $n \geq r - 1$ vertices whose partition sets differ in size by at most 1 are called *Turán graphs*; we denote them by $T^{r-1}(n)$ and their number of edges by $t_{r-1}(n)$ (Fig. 7.1.2). For $n < r - 1$ we shall formally continue to use these definitions, with the proviso that—contrary to our usual terminology—the partition sets may now be empty; then, clearly, $T^{r-1}(n) = K^n$ for all $n \leq r - 1$.

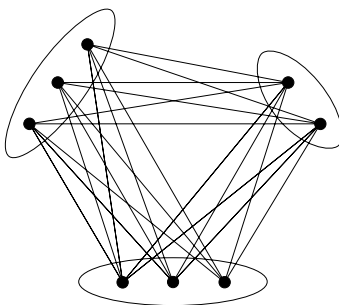
 $T^{r-1}(n)$
 $t_{r-1}(n)$


Fig. 7.1.2. The Turán graph $T^3(8)$

The following theorem tells us that $T^{r-1}(n)$ is indeed extremal for n and K^r , and as such unique; in particular, $\text{ex}(n, K^r) = t_{r-1}(n)$.

Theorem 7.1.1. (Turán 1941)

For all integers r, n with $r > 1$, every graph $G \not\supseteq K^r$ with n vertices and $\text{ex}(n, K^r)$ edges is a $T^{r-1}(n)$.

[9.2.2]

We give two proofs: one using induction, the other by a very short and direct local argument.

First proof. We apply induction on n . For $n \leq r-1$ we have $G = K^n = T^{r-1}(n)$ as claimed. For the induction step, let now $n \geq r$.

Since G is edge-maximal without a K^r subgraph, G has a subgraph $K = K^{r-1}$. By the induction hypothesis, $G - K$ has at most $t_{r-1}(n-r+1)$ edges, and each vertex of $G - K$ has at most $r-2$ neighbours in K . Hence,

$$\|G\| \leq t_{r-1}(n-r+1) + (n-r+1)(r-2) + \binom{r-1}{2} = t_{r-1}(n); \quad (1)$$

the equality on the right follows by inspection of the Turán graph $T^{r-1}(n)$ (Fig. 7.1.3).

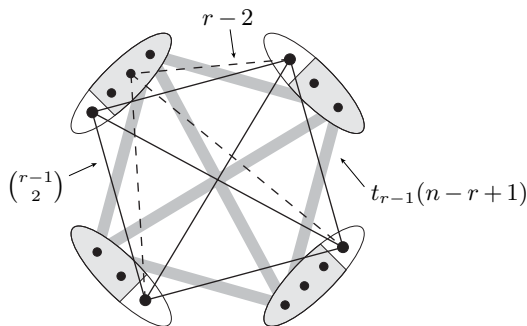


Fig. 7.1.3. The equation from (1) for $r = 5$ and $n = 14$

Since G is extremal for K^r (and $T^{r-1}(n) \not\supseteq K^r$), we have equality in (1). Thus, every vertex of $G - K$ has *exactly* $r-2$ neighbours in K — x_1, \dots, x_{r-1} just like the vertices x_1, \dots, x_{r-1} of K itself. For $i = 1, \dots, r-1$ let

$$V_i := \{v \in V(G) \mid vx_i \notin E(G)\}$$

be the set of all vertices of G whose $r-2$ neighbours in K are precisely the vertices other than x_i . Since $K^r \not\subseteq G$, each of the sets V_i is independent, and they partition $V(G)$. Hence, G is $(r-1)$ -partite. As $T^{r-1}(n)$ is the unique $(r-1)$ -partite graph with n vertices and the maximum number of edges, our claim that $G = T^{r-1}(n)$ follows from the assumed extremality of G . \square

In our second proof of Turán's theorem we shall use an operation called *vertex duplication*. By *duplicating* a vertex $v \in G$ we mean adding to G a new vertex v' and joining it to exactly the neighbours of v (but not to v itself).

Second proof. We have already seen that among the complete k -partite graphs on n vertices the Turán graphs $T^k(n)$ have the most edges, and their degrees show that $T^{r-1}(n)$ has more edges than any $T^k(n)$ with $k < r - 1$. So it suffices to show that G is complete multipartite.

If not, then non-adjacency is not an equivalence relation on $V(G)$, and so there are vertices y_1, x, y_2 such that $y_1x, xy_2 \notin E(G)$ but $y_1y_2 \in E(G)$. If $d(y_1) > d(x)$, then deleting x and duplicating y_1 yields another K^r -free graph with more edges than G , contradicting the choice of G . So $d(y_1) \leq d(x)$, and similarly $d(y_2) \leq d(x)$. But then deleting both y_1 and y_2 and duplicating x twice yields a K^r -free graph with more edges than G , again contradicting the choice of G . \square

The Turán graphs $T^{r-1}(n)$ are dense: in order of magnitude, they have about n^2 edges. More exactly, for every n and r we have

$$t_{r-1}(n) \leq \frac{1}{2}n^2 \frac{r-2}{r-1},$$

with equality whenever $r - 1$ divides n (Exercise 7). It is therefore remarkable that just ϵn^2 more edges (for any fixed $\epsilon > 0$ and n large) give us not only a K^r subgraph (as does Turán's theorem) but a K_s^r for any given integer s —a graph itself teeming with K^r subgraphs:

Theorem 7.1.2. (Erdős & Stone 1946)

For all integers $r \geq 2$ and $s \geq 1$, and every $\epsilon > 0$, there exists an integer n_0 such that every graph with $n \geq n_0$ vertices and at least

$$t_{r-1}(n) + \epsilon n^2$$

edges contains K_s^r as a subgraph.

A proof of the Erdős-Stone theorem will be given in Section 7.5, as an illustration of how the regularity lemma may be applied. But the theorem can also be proved directly; see the notes for references.

The Erdős-Stone theorem is interesting not only in its own right: it also has a most interesting corollary. In fact, it was this entirely unexpected corollary that established the theorem as a kind of meta-theorem for the extremal theory of dense graphs, and thus made it famous.

Given a graph H and an integer n , consider the number $h_n := \text{ex}(n, H) / \binom{n}{2}$: the maximum edge density that an n -vertex graph can have without containing a copy of H . Could it be that this critical density is essentially just a function of H , that h_n converges as $n \rightarrow \infty$? Theorem 7.1.2 implies this, and more: the limit of h_n is determined by a very simple function of a natural invariant of H —its chromatic number!

Corollary 7.1.3. *For every graph H with at least one edge,*

$$\lim_{n \rightarrow \infty} \text{ex}(n, H) \binom{n}{2}^{-1} = \frac{\chi(H) - 2}{\chi(H) - 1}.$$

For the proof of Corollary 7.1.3 we need as a lemma that $t_{r-1}(n)$ never deviates much from the value it takes when $r - 1$ divides n (see above), and that $t_{r-1}(n)/\binom{n}{2}$ converges accordingly. The proof of the lemma is left as an easy exercise with hint (Exercise 8).

[7.1.2]

Lemma 7.1.4.

$$\lim_{n \rightarrow \infty} t_{r-1}(n) \binom{n}{2}^{-1} = \frac{r-2}{r-1}.$$

□

r

Proof of Corollary 7.1.3. Let $r := \chi(H)$. Since H cannot be coloured with $r - 1$ colours, we have $H \not\subseteq T^{r-1}(n)$ for all $n \in \mathbb{N}$, and hence

$$t_{r-1}(n) \leq \text{ex}(n, H).$$

On the other hand, $H \subseteq K_s^r$ for all sufficiently large s , so

$$\text{ex}(n, H) \leq \text{ex}(n, K_s^r)$$

s

for all those s . Let us fix such an s . For every $\epsilon > 0$, Theorem 7.1.2 implies that eventually (i.e. for large enough n)

$$\text{ex}(n, K_s^r) < t_{r-1}(n) + \epsilon n^2.$$

Hence for n large,

$$\begin{aligned} t_{r-1}(n)/\binom{n}{2} &\leq \text{ex}(n, H)/\binom{n}{2} \\ &\leq \text{ex}(n, K_s^r)/\binom{n}{2} \\ &< t_{r-1}(n)/\binom{n}{2} + \epsilon n^2/\binom{n}{2} \\ &= t_{r-1}(n)/\binom{n}{2} + 2\epsilon/(1 - \frac{1}{n}) \\ &\leq t_{r-1}(n)/\binom{n}{2} + 4\epsilon \quad (\text{assume } n \geq 2). \end{aligned}$$

Therefore, since $t_{r-1}(n)/\binom{n}{2}$ converges to $\frac{r-2}{r-1}$ (Lemma 7.1.4), so does $\text{ex}(n, H)/\binom{n}{2}$. □

For bipartite graphs H , Corollary 7.1.3 says that substantially fewer than $\binom{n}{2}$ edges suffice to force an H subgraph. It turns out that

$$c_1 n^{2-\frac{2}{r+1}} \leq \text{ex}(n, K_{r,r}) \leq c_2 n^{2-\frac{1}{r}}$$

for suitable constants c_1, c_2 depending on r ; the lower bound is obtained by random graphs,² the upper bound is calculated in Exercise 11. If H is a forest, then $H \subseteq G$ as soon as $\varepsilon(G)$ is large enough, so $\text{ex}(n, H)$ is at most linear in n (Exercise 13). Erdős and Sós conjectured in 1963 that $\text{ex}(n, T) \leq \frac{1}{2}(k-1)n$ for all trees with $k \geq 2$ edges; as a general bound for all n , this is best possible for every T (Exercises 14–16).

A related but rather different question is whether large values of ε or χ can force a graph G to contain a given tree T as an *induced* subgraph. Of course, we need some additional assumption for this to make sense—for example, to prevent G from just being a large complete graph. The weakest sensible such assumption is that G has bounded clique number, i.e., that $G \not\supseteq K^r$ for some fixed integer r . Then large average degree still does not force an induced copy of T —consider complete bipartite graphs—but large chromatic number might: according to a remarkable conjecture of Gyárfás (1975), there exists for every $r \in \mathbb{N}$ and every tree T an integer $k = k(T, r)$ such that every graph G with $\chi(G) \geq k$ and $\omega(G) < r$ contains T as an induced subgraph.

7.2 Minors

In this section and the next, we ask how global assumptions about a graph—on its average degree, its chromatic number, or even its girth—can force it to contain a given graph as a minor or topological minor.

For example, consider the analogue of Turán’s theorem: how many edges on n vertices force a K^r minor or topological minor? We know already from Chapter 3.5 that topological K^r minors can be forced in sparse graphs, i.e., that some linear number $c_r n$ of edges is enough. But what can we say about c_r as a function of r ? The upper bound $h(r)$ on c_r that we found in the proof of Lemma 3.5.1 was $2^{\binom{r}{2}}$; an easy lower bound is $\frac{1}{8}r^2$ (Exercise 25).

It was only in 1996 that this lower bound was shown to be of the right order of magnitude. With the help of Theorem 3.5.3, the proof is now just a few lines:

Theorem 7.2.1. *There is a constant $c \in \mathbb{R}$ such that, for every $r \in \mathbb{N}$, every graph G of average degree $d(G) \geq cr^2$ contains K^r as a topological minor.*

² see Chapter 11

(1.4.3)
(3.5.3)

Proof. We prove the theorem with $c = 10$. Let G be a graph of average degree at least $10r^2$. By Theorem 1.4.3 with $k := r^2$, G has an r^2 -connected subgraph H with $\varepsilon(H) > \varepsilon(G) - r^2 \geq 4r^2$. To find a TK^r in H , we start by picking r vertices as branch vertices, and $r - 1$ neighbours of each of these as some initial subdividing vertices. These are r^2 vertices in total, so as $\delta(H) \geq \kappa(H) \geq r^2$ they can be chosen distinct. Now all that remains is to link up the subdividing vertices in pairs, by disjoint paths in H corresponding to the edges of the K^r of which we wish to find a subdivision. Such paths exist, because H is $\frac{1}{2}r^2$ -linked by Theorem 3.5.3. \square

For small r , one can try to determine the exact number of edges needed to force a TK^r subgraph on n vertices. For $r = 4$, this number is $2n - 2$; see Corollary 7.3.2. For $r = 5$, plane triangulations yield a lower bound of $3n - 5$ (Corollary 4.2.10). The converse, that $3n - 5$ edges do force a TK^5 —not just either a TK^5 or a $TK_{3,3}$, as they do by Corollary 4.2.10 and Kuratowski's theorem—is already a difficult theorem (Mader 1998).

Let us now turn from topological minors to general minors. The average degree needed to force a K^r minor is known almost precisely. Thomason (2001) determined, asymptotically, the smallest constant c that makes the following theorem true as $\alpha + o(1)$, where $o(1)$ stands for a function of r tending to zero as $r \rightarrow \infty$ and $\alpha = 0.53131\dots$ is an explicit constant.

Theorem 7.2.2. (Kostochka 1982)

There exists a constant $c \in \mathbb{R}$ such that, for every $r \in \mathbb{N}$, every graph G of average degree $d(G) \geq cr\sqrt{\log r}$ contains K^r as a minor. Up to the value of c , this bound is best possible as a function of r .

The easier implication of the theorem, the fact that in general an average degree of $cr\sqrt{\log r}$ is needed to force a K^r minor, follows from considering random graphs, to be introduced in Chapter 11. The converse implication, that this average degree suffices, is proved by methods not dissimilar to the proof of Theorem 3.5.3.

Rather than proving Theorem 7.2.2, therefore, we devote the remainder of this section to another striking aspect of forcing minors: that we can force a K^r minor in a graph simply by raising its girth (as long as we do not merely subdivide edges). At first glance, this may seem almost paradoxical. But it looks more plausible if, rather than trying to force a K^r minor directly, we instead try to force a minor just of large minimum or average degree—which suffices by Theorem 7.2.2. For if the girth g of a graph is large then the ball $\{v \mid d(x, v) < \lfloor g/2 \rfloor\}$ around a vertex x induces a tree with many leaves, each of which sends all but one of its incident edges away from the tree. Contracting enough disjoint

such trees we can thus hope to obtain a minor of large average degree, which in turn will have a large complete minor.

The following lemma realizes this idea.

Lemma 7.2.3. *Let $d, k \in \mathbb{N}$ with $d \geq 3$, and let G be a graph of minimum degree $\delta(G) \geq d$ and girth $g(G) \geq 8k + 3$. Then G has a minor H of minimum degree $\delta(H) \geq d(d-1)^k$.*

Proof. Let $X \subseteq V(G)$ be maximal with $d(x, y) > 2k$ for all $x, y \in X$. For each $x \in X$ put $T_x^0 := \{x\}$. Given $i < 2k$, assume that we have defined disjoint trees $T_x^i \subseteq G$ (one for each $x \in X$) whose vertices together are precisely the vertices at distance at most i from X in G . Joining each vertex at distance $i+1$ from X to a neighbour at distance i , we obtain a similar set of disjoint trees T_x^{i+1} . As every vertex of G has distance at most $2k$ from X (by the maximality of X), the trees $T_x := T_x^{2k}$ obtained in this way partition the entire vertex set of G . Let H be the minor of G obtained by contracting every T_x .

To prove that $\delta(H) \geq d(d-1)^k$, note first that the T_x are induced subgraphs of G , because $\text{diam } T_x \leq 4k$ and $g(G) > 4k + 1$. Similarly, there is at most one edge in G between any two trees T_x and T_y : two such edges, together with the paths joining their ends in T_x and T_y , would form a cycle of length at most $8k + 2 < g(G)$. So all the edges leaving T_x are preserved in the contraction.

How many such edges are there? Note that, for every vertex $u \in T_x^{k-1}$, all its $d_G(u) \geq d$ neighbours v also lie in T_x : since $d(v, x) \leq k$ and $d(x, y) > 2k$ for every other $y \in X$, we have $d(v, y) > k \geq d(v, x)$, so v was added to T_x rather than to T_y when those trees were defined. Therefore T_x^k , and hence also T_x , has at least $d(d-1)^{k-1}$ leaves. But every leaf of T_x sends at least $d-1$ edges away from T_x , so T_x sends at least $d(d-1)^k$ edges to (distinct) other trees T_y . \square

Lemma 7.2.3 provides Theorem 7.2.2 with the following corollary:

Theorem 7.2.4. (Thomassen 1983)

There exists a function $f: \mathbb{N} \rightarrow \mathbb{N}$ such that every graph of minimum degree at least 3 and girth at least $f(r)$ has a K^r minor, for all $r \in \mathbb{N}$.

Proof. We prove the theorem with $f(r) := 8 \log r + 4 \log \log r + c$, for some constant $c \in \mathbb{R}$. Let $k = k(r) \in \mathbb{N}$ be minimal with $3 \cdot 2^k \geq c' r \sqrt{\log r}$, where $c' \in \mathbb{R}$ is the constant from Theorem 7.2.2. Then for a suitable constant $c \in \mathbb{R}$ we have $8k + 3 \leq 8 \log r + 4 \log \log r + c$, and the result follows by Lemma 7.2.3 and Theorem 7.2.2. \square

Large girth can also be used to force a topological K^r minor. We now need some vertices of degree at least $r-1$ to serve as branch vertices, but if we assume a minimum degree of $r-1$ to secure these, we can even get by with a girth bound that is independent of r :

[7.3.9]

Theorem 7.2.5. (Kühn & Osthus 2002)

There exists a constant g such that $G \supseteq TK^r$ for every graph G satisfying $\delta(G) \geq r - 1$ and $g(G) \geq g$.

7.3 Hadwiger's conjecture

As we saw in Section 7.2, an average degree of $cr\sqrt{\log r}$ suffices to force an arbitrary graph to have a K^r minor, and an average degree of cr^2 forces it to have a topological K^r minor. If we replace ‘average degree’ above with ‘chromatic number’ then, with almost the same constants c , the two assertions remain true: this is because every graph with chromatic number k has a subgraph of average degree at least $k - 1$ (Corollary 5.2.3).

Although both functions above, $cr\sqrt{\log r}$ and cr^2 , are best possible (up to the constant c) for the said implications with ‘average degree’, the question arises whether they are still best possible with ‘chromatic number’—or whether some slower-growing function would do in that case. What lies hidden behind this problem about growth rates is a fundamental question about the nature of the invariant χ : can this invariant have some direct *structural* effect on a graph in terms of forcing concrete substructures, or is its effect no greater than that of the ‘unstructural’ property of having lots of edges somewhere, which it implies trivially?

Neither for general nor for topological minors is the answer to this question known. For general minors, however, the following conjecture of Hadwiger suggests a positive answer:

Conjecture. (Hadwiger 1943)

The following implication holds for every integer $r > 0$ and every graph G :

$$\chi(G) \geq r \Rightarrow G \succcurlyeq K^r.$$

Hadwiger's conjecture is trivial for $r \leq 2$, easy for $r = 3$ and $r = 4$ (exercises), and equivalent to the four colour theorem for $r = 5$ and $r = 6$. For $r \geq 7$ the conjecture is open, but it is true for line graphs (Exercise 35) and for graphs of large girth (Exercise 33; see also Corollary 7.3.9). Rephrased as $G \succcurlyeq K^{\chi(G)}$, it is true for almost all graphs.³ In general, the conjecture for $r + 1$ implies it for r (exercise).

³ See Chapter 11 for the notion of ‘almost all’.

The Hadwiger conjecture for any fixed r is equivalent to the assertion that every graph without a K^r minor has an $(r-1)$ -colouring. In this reformulation, the conjecture raises the question of what the graphs without a K^r minor look like: any sufficiently detailed structural description of those graphs should enable us to decide whether or not they can be $(r-1)$ -coloured.

For $r = 3$, for example, the graphs without a K^r minor are precisely the forests (why?), and these are indeed 2-colourable. For $r = 4$, there is also a simple structural characterization of the graphs without a K^r minor:

Proposition 7.3.1. *A graph with at least three vertices is edge-maximal without a K^4 minor if and only if it can be constructed recursively from triangles by pasting⁴ along K^2 s.* [12.4.2]

Proof. Recall first that every MK^4 contains a TK^4 , because $\Delta(K^4) = 3$ (Proposition 1.7.2); the graphs without a K^4 minor thus coincide with those without a topological K^4 minor. The proof that any graph constructible as described is edge-maximal without a K^4 minor is left as an easy exercise; in order to deduce Hadwiger's conjecture for $r = 4$, we only need the converse implication anyhow. We prove this by induction on $|G|$. (1.7.2)
(4.4.4)

Let G be given, edge-maximal without a K^4 minor. If $|G| = 3$ then G is itself a triangle, so let $|G| \geq 4$ for the induction step. Then G is not complete; let $S \subseteq V(G)$ be a separator of size $\kappa(G)$, and let C_1, C_2 be distinct components of $G - S$. Since S is a minimal separator, every vertex in S has a neighbour in C_1 and another in C_2 . If $|S| \geq 3$, this implies that G contains three independent paths P_1, P_2, P_3 between a vertex $v_1 \in C_1$ and a vertex $v_2 \in C_2$. Since $\kappa(G) = |S| \geq 3$, the graph $G - \{v_1, v_2\}$ is connected and contains a (shortest) path P between two different P_i . Then $P \cup P_1 \cup P_2 \cup P_3 = TK^4$, a contradiction.

Hence $\kappa(G) \leq 2$, and the assertion follows from Lemma 4.4.4⁵ and the induction hypothesis. \square

One of the interesting consequences of Proposition 7.3.1 is that all the edge-maximal graphs without a K^4 minor have the same number of edges, and are thus all 'extremal':

Corollary 7.3.2. *Every edge-maximal graph G without a K^4 minor has $2|G| - 3$ edges.*

Proof. Induction on $|G|$. \square

⁴ This was defined formally in Chapter 5.5.

⁵ The proof of this lemma is elementary and can be read independently of the rest of Chapter 4.

Corollary 7.3.3. *Hadwiger's conjecture holds for $r = 4$.*

Proof. If G arises from G_1 and G_2 by pasting along a complete graph, then $\chi(G) = \max\{\chi(G_1), \chi(G_2)\}$ (see the proof of Proposition 5.5.2). Hence, Proposition 7.3.1 implies by induction on $|G|$ that all edge-maximal (and hence all) graphs without a K^4 minor can be 3-coloured. \square

It is also possible to prove Corollary 7.3.3 by a simple direct argument (Exercise 34).

By the four colour theorem, Hadwiger's conjecture for $r = 5$ follows from the following structure theorem for the graphs without a K^5 minor, just as it follows from Proposition 7.3.1 for $r = 4$. The proof of Theorem 7.3.4 is similar to that of Proposition 7.3.1, but considerably longer. We therefore state the theorem without proof:

Theorem 7.3.4. (Wagner 1937)

Let G be an edge-maximal graph without a K^5 minor. If $|G| \geq 4$ then G can be constructed recursively, by pasting along triangles and K^2 s, from plane triangulations and copies of the graph W (Fig. 7.3.1).

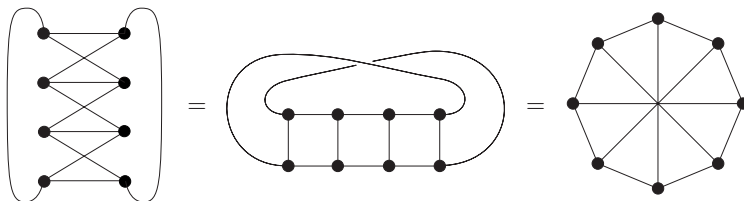


Fig. 7.3.1. Three representations of the Wagner graph W

(4.2.10)

Using Corollary 4.2.10, one can easily compute which of the graphs constructed as in Theorem 7.3.4 have the most edges. It turns out that these *extremal* graphs without a K^5 minor have no more edges than those that are extremal with respect to $\{MK^5, MK_{3,3}\}$, i.e. the maximal planar graphs:

Corollary 7.3.5. *A graph with n vertices and no K^5 minor has at most $3n - 6$ edges.* \square

Since $\chi(W) = 3$, Theorem 7.3.4 and the four colour theorem imply Hadwiger's conjecture for $r = 5$:

Corollary 7.3.6. *Hadwiger's conjecture holds for $r = 5$.* \square

The Hadwiger conjecture for $r = 6$ is again substantially more difficult than the case $r = 5$, and again it relies on the four colour theorem. The proof shows (without using the four colour theorem) that any minimal-order counterexample arises from a planar graph by adding one vertex—so by the four colour theorem it is not a counterexample after all.

Theorem 7.3.7. (Robertson, Seymour & Thomas 1993)

Hadwiger's conjecture holds for $r = 6$.

As mentioned earlier, the challenge posed by Hadwiger's conjecture is to devise a proof technique that makes better use of the assumption of $\chi \geq r$ than just using its consequence of $\delta \geq r - 1$ in a suitable subgraph, which we know cannot force a K^r minor (Theorem 7.2.2). So far, no such technique is known.

If we resign ourselves to using just $\delta \geq r - 1$, we can still ask what additional assumptions might help in making this force a K^r minor. Theorem 7.2.5 says that an assumption of large girth has this effect; see also Exercise 33. In fact, a much weaker assumption suffices: for any fixed $s \in \mathbb{N}$ and all large enough d depending only on s , the graphs $G \not\supseteq K_{s,s}$ of average degree at least d can be shown to have K^r minors for r considerably larger than d . For Hadwiger's conjecture, this implies the following:

Theorem 7.3.8. (Kühn & Osthus 2005)

For every integer s there is an integer r_s such that Hadwiger's conjecture holds for all graphs $G \not\supseteq K_{s,s}$ and $r \geq r_s$.

The strengthening of Hadwiger's conjecture that graphs of chromatic number at least r contain K^r as a *topological* minor has become known as *Hajós's conjecture*. It is false in general, but Theorem 7.2.5 implies it for graphs of large girth:

Corollary 7.3.9. *There is a constant g such that all graphs G of girth at least g satisfy the implication $\chi(G) \geq r \Rightarrow G \supseteq TK^r$ for all r .*

Proof. If $\chi(G) \geq r$ then, by Corollary 5.2.3, G has a subgraph H of minimum degree $\delta(H) \geq r - 1$. As $g(H) \geq g(G) \geq g$, Theorem 7.2.5 implies that $G \supseteq H \supseteq TK^r$. \square

(5.2.3)
(7.2.5)

7.4 Szemerédi's regularity lemma

Almost 30 years ago, in the course of the proof of a major result on the Ramsey properties of arithmetic progressions, Szemerédi developed a graph theoretical tool whose fundamental importance has been realized more and more in recent years: his so-called *regularity* or *uniformity lemma*. Very roughly, the lemma says that all graphs can be approximated by random graphs in the following sense: every graph can be partitioned, into a bounded number of equal parts, so that most of its edges run between different parts and the edges between any two parts

are distributed fairly uniformly—just as we would expect it if they had been generated at random.

In order to state the regularity lemma precisely, we need some definitions. Let $G = (V, E)$ be a graph, and let $X, Y \subseteq V$ be disjoint. Then we denote by $\|X, Y\|$ the number of X – Y edges of G , and call

$$d(X, Y) := \frac{\|X, Y\|}{|X||Y|}$$

density the *density* of the pair (X, Y) . (This is a real number between 0 and 1.)
 Given some $\epsilon > 0$, we call a pair (A, B) of disjoint sets $A, B \subseteq V$ *ϵ -regular* if all $X \subseteq A$ and $Y \subseteq B$ with

$$|X| \geq \epsilon |A| \quad \text{and} \quad |Y| \geq \epsilon |B|$$

satisfy

$$|d(X, Y) - d(A, B)| \leq \epsilon.$$

The edges in an ϵ -regular pair are thus distributed fairly uniformly, the more so the smaller the ϵ we started with.

exceptional set Consider a partition $\{V_0, V_1, \dots, V_k\}$ of V in which one set V_0 has been singled out as an *exceptional set*. (This exceptional set V_0 may be empty.⁶) We call such a partition an *ϵ -regular partition* of G if it satisfies the following three conditions:

- ϵ -regular partition*
- (i) $|V_0| \leq \epsilon |V|$;
 - (ii) $|V_1| = \dots = |V_k|$;
 - (iii) all but at most ϵk^2 of the pairs (V_i, V_j) with $1 \leq i < j \leq k$ are ϵ -regular.

The role of the exceptional set V_0 is one of pure convenience: it makes it possible to require that all the other partition sets have exactly the same size. Since condition (iii) affects only the sets V_1, \dots, V_k , we may think of V_0 as a kind of bin: its vertices are disregarded when the uniformity of the partition is assessed, but there are only few such vertices.

[9.2.2] **Lemma 7.4.1.** (Regularity Lemma)

For every $\epsilon > 0$ and every integer $m \geq 1$ there exists an integer M such that every graph of order at least m admits an ϵ -regular partition $\{V_0, V_1, \dots, V_k\}$ with $m \leq k \leq M$.

⁶ So V_0 may be an exception also to our terminological rule that partition sets are not normally empty.

The regularity lemma thus says that, given any $\epsilon > 0$, every graph has an ϵ -regular partition into a bounded number of sets. The upper bound M on the number of partition sets ensures that for large graphs the partition sets are large too; note that ϵ -regularity is trivial when the partition sets are singletons, and a powerful property when they are large. The lemma also allows us to specify a lower bound m for the number of partition sets. This can be used to increase the proportion of edges running between different partition sets (i.e., of edges governed by the regularity assertion) over edges inside partition sets (about which we know nothing). See Exercise 39 for more details.

Note that the regularity lemma is designed for use with dense graphs:⁷ for sparse graphs it becomes trivial, because all densities of pairs—and hence their differences—tend to zero (Exercise 40).

The remainder of this section is devoted to the proof of the regularity lemma. Although the proof is not difficult, a reader meeting the regularity lemma here for the first time is likely to draw more insight from seeing how the lemma is typically applied than from studying the technicalities of its proof. Any such reader is encouraged to skip to the start of Section 7.5 now and come back to the proof at his or her leisure.

We shall need the following inequality for reals $\mu_1, \dots, \mu_k > 0$ and $e_1, \dots, e_k \geq 0$:

$$\sum \frac{e_i^2}{\mu_i} \geq \frac{(\sum e_i)^2}{\sum \mu_i}. \quad (1)$$

This follows from the Cauchy-Schwarz inequality $\sum a_i^2 \sum b_i^2 \geq (\sum a_i b_i)^2$ by taking $a_i := \sqrt{\mu_i}$ and $b_i := e_i / \sqrt{\mu_i}$.

Let $G = (V, E)$ be a graph and $n := |V|$. For disjoint sets $A, B \subseteq V$ we define $G = (V, E)$
 n

$$q(A, B) := \frac{|A||B|}{n^2} d^2(A, B) = \frac{\|A, B\|^2}{|A||B|n^2}. \quad q(A, B)$$

For partitions \mathcal{A} of A and \mathcal{B} of B we set

$$q(\mathcal{A}, \mathcal{B}) := \sum_{A' \in \mathcal{A}; B' \in \mathcal{B}} q(A', B'), \quad q(\mathcal{A}, \mathcal{B})$$

and for a partition $\mathcal{P} = \{C_1, \dots, C_k\}$ of V we let

$$q(\mathcal{P}) := \sum_{i < j} q(C_i, C_j). \quad q(\mathcal{P})$$

⁷ Sparse versions do exist, though; see the notes.

However, if $\mathcal{P} = \{C_0, C_1, \dots, C_k\}$ is a partition of V with exceptional set C_0 , we treat C_0 as a set of singletons and define

$$q(\mathcal{P}) := q(\tilde{\mathcal{P}}),$$

where $\tilde{\mathcal{P}} := \{C_1, \dots, C_k\} \cup \{\{v\} : v \in C_0\}$.

The function $q(\mathcal{P})$ plays a pivotal role in the proof of the regularity lemma. On the one hand, it measures the uniformity of the partition \mathcal{P} : if \mathcal{P} has too many irregular pairs (A, B) , we may take the pairs (X, Y) of subsets violating the regularity of the pairs (A, B) and make those sets X and Y into partition sets of their own; as we shall prove, this refines \mathcal{P} into a partition for which q is substantially greater than for \mathcal{P} . Here, ‘substantial’ means that the increase of $q(\mathcal{P})$ is bounded below by some constant depending only on ϵ . On the other hand,

$$\begin{aligned} q(\mathcal{P}) &= \sum_{i < j} q(C_i, C_j) \\ &= \sum_{i < j} \frac{|C_i| |C_j|}{n^2} d^2(C_i, C_j) \\ &\leq \frac{1}{n^2} \sum_{i < j} |C_i| |C_j| \\ &\leq 1. \end{aligned}$$

The number of times that $q(\mathcal{P})$ can be increased by a constant is thus also bounded by a constant—in other words, after some bounded number of refinements our partition will be ϵ -regular! To complete the proof of the regularity lemma, all we have to do then is to note how many sets that last partition can possibly have if we start with a partition into m sets, and to choose this number as our desired bound M .

Let us make all this precise. We begin by showing that, when we refine a partition, the value of q will not decrease:

Lemma 7.4.2.

- (i) Let $C, D \subseteq V$ be disjoint. If \mathcal{C} is a partition of C and \mathcal{D} is a partition of D , then $q(\mathcal{C}, \mathcal{D}) \geq q(C, D)$.
- (ii) If $\mathcal{P}, \mathcal{P}'$ are partitions of V and \mathcal{P}' refines \mathcal{P} , then $q(\mathcal{P}') \geq q(\mathcal{P})$.

Proof. (i) Let $\mathcal{C} = \{C_1, \dots, C_k\}$ and $\mathcal{D} = \{D_1, \dots, D_\ell\}$. Then

$$\begin{aligned} q(\mathcal{C}, \mathcal{D}) &= \sum_{i,j} q(C_i, D_j) \\ &= \frac{1}{n^2} \sum_{i,j} \frac{\|C_i, D_j\|^2}{|C_i| |D_j|} \end{aligned}$$

$$\begin{aligned}
&\stackrel{(1)}{\geq} \frac{1}{n^2} \frac{(\sum_{i,j} \|C_i, D_j\|)^2}{\sum_{i,j} |C_i| |D_j|} \\
&= \frac{1}{n^2} \frac{\|C, D\|^2}{(\sum_i |C_i|)(\sum_j |D_j|)} \\
&= q(C, D).
\end{aligned}$$

(ii) Let $\mathcal{P} = \{C_1, \dots, C_k\}$, and for $i = 1, \dots, k$ let \mathcal{C}_i be the partition of C_i induced by \mathcal{P}' . Then

$$\begin{aligned}
q(\mathcal{P}) &= \sum_{i < j} q(C_i, C_j) \\
&\leq \sum_{(i)} \sum_{i < j} q(\mathcal{C}_i, \mathcal{C}_j) \\
&\leq q(\mathcal{P}'),
\end{aligned}$$

since $q(\mathcal{P}') = \sum_i q(\mathcal{C}_i) + \sum_{i < j} q(\mathcal{C}_i, \mathcal{C}_j)$. \square

Next, we show that refining a partition by subpartitioning an irregular pair of partition sets increases the value of q a little; since we are dealing here with a single pair only, the amount of this increase will still be less than any constant.

Lemma 7.4.3. *Let $\epsilon > 0$, and let $C, D \subseteq V$ be disjoint. If (C, D) is not ϵ -regular, then there are partitions $\mathcal{C} = \{C_1, C_2\}$ of C and $\mathcal{D} = \{D_1, D_2\}$ of D such that*

$$q(\mathcal{C}, \mathcal{D}) \geq q(C, D) + \epsilon^4 \frac{|C| |D|}{n^2}.$$

Proof. Suppose (C, D) is not ϵ -regular. Then there are sets $C_1 \subseteq C$ and $D_1 \subseteq D$ with $|C_1| > \epsilon |C|$ and $|D_1| > \epsilon |D|$ such that

$$|\eta| > \epsilon \tag{2}$$

for $\eta := d(C_1, D_1) - d(C, D)$. Let $\mathcal{C} := \{C_1, C_2\}$ and $\mathcal{D} := \{D_1, D_2\}$, where $C_2 := C \setminus C_1$ and $D_2 := D \setminus D_1$. η

Let us show that \mathcal{C} and \mathcal{D} satisfy the conclusion of the lemma. We shall write $c_i := |C_i|$, $d_i := |D_i|$, $e_{ij} := \|C_i, D_j\|$, $c := |C|$, $d := |D|$ and $e := \|C, D\|$. As in the proof of Lemma 7.4.2, c_i, d_i, e_{ij}
 c, d, e

$$\begin{aligned}
q(\mathcal{C}, \mathcal{D}) &= \frac{1}{n^2} \sum_{i,j} \frac{e_{ij}^2}{c_i d_j} \\
&= \frac{1}{n^2} \left(\frac{e_{11}^2}{c_1 d_1} + \sum_{i+j > 2} \frac{e_{ij}^2}{c_i d_j} \right)
\end{aligned}$$

$$\underset{(1)}{\geq} \frac{1}{n^2} \left(\frac{e_{11}^2}{c_1 d_1} + \frac{(e - e_{11})^2}{cd - c_1 d_1} \right).$$

By definition of η , we have $e_{11} = c_1 d_1 e / cd + \eta c_1 d_1$, so

$$\begin{aligned} n^2 q(\mathcal{C}, \mathcal{D}) &\geq \frac{1}{c_1 d_1} \left(\frac{c_1 d_1 e}{cd} + \eta c_1 d_1 \right)^2 \\ &\quad + \frac{1}{cd - c_1 d_1} \left(\frac{cd - c_1 d_1}{cd} e - \eta c_1 d_1 \right)^2 \\ &= \frac{c_1 d_1 e^2}{c^2 d^2} + \frac{2e\eta c_1 d_1}{cd} + \eta^2 c_1 d_1 \\ &\quad + \frac{cd - c_1 d_1}{c^2 d^2} e^2 - \frac{2e\eta c_1 d_1}{cd} + \frac{\eta^2 c_1^2 d_1^2}{cd - c_1 d_1} \\ &\geq \frac{e^2}{cd} + \eta^2 c_1 d_1 \\ &\underset{(2)}{\geq} \frac{e^2}{cd} + \epsilon^4 cd \end{aligned}$$

since $c_1 \geq \epsilon c$ and $d_1 \geq \epsilon d$ by the choice of C_1 and D_1 . \square

Finally, we show that if a partition has enough irregular pairs of partition sets to fall short of the definition of an ϵ -regular partition, then subpartitioning all those pairs at once results in an increase of q by a constant:

Lemma 7.4.4. *Let $0 < \epsilon \leq 1/4$, and let $\mathcal{P} = \{C_0, C_1, \dots, C_k\}$ be a partition of V , with exceptional set C_0 of size $|C_0| \leq \epsilon n$ and $|C_1| = \dots = |C_k| =: c$. If \mathcal{P} is not ϵ -regular, then there is a partition $\mathcal{P}' = \{C'_0, C'_1, \dots, C'_\ell\}$ of V with exceptional set C'_0 , where $k \leq \ell \leq k4^k$, such that $|C'_0| \leq |C_0| + n/2^k$, all other sets C'_i have equal size, and*

$$q(\mathcal{P}') \geq q(\mathcal{P}) + \epsilon^5/2.$$

Proof. For all $1 \leq i < j \leq k$, let us define a partition \mathcal{C}_{ij} of C_i and a partition \mathcal{C}_{ji} of C_j , as follows. If the pair (C_i, C_j) is ϵ -regular, we let $\mathcal{C}_{ij} := \{C_i\}$ and $\mathcal{C}_{ji} := \{C_j\}$. If not, then by Lemma 7.4.3 there are partitions \mathcal{C}_{ij} of C_i and \mathcal{C}_{ji} of C_j with $|\mathcal{C}_{ij}| = |\mathcal{C}_{ji}| = 2$ and

$$q(\mathcal{C}_{ij}, \mathcal{C}_{ji}) \geq q(C_i, C_j) + \epsilon^4 \frac{|C_i| |C_j|}{n^2} = q(C_i, C_j) + \frac{\epsilon^4 c^2}{n^2}. \quad (3)$$

For each $i = 1, \dots, k$, let \mathcal{C}_i be the unique minimal partition of C_i that refines every partition \mathcal{C}_{ij} with $j \neq i$. (In other words, if we consider two

elements of C_i as equivalent whenever they lie in the same partition set of \mathcal{C}_{ij} for every $j \neq i$, then \mathcal{C}_i is the set of equivalence classes.) Thus, $|\mathcal{C}_i| \leq 2^{k-1}$. Now consider the partition

$$\mathcal{C} := \{C_0\} \cup \bigcup_{i=1}^k \mathcal{C}_i \quad \mathcal{C}$$

of V , with C_0 as exceptional set. Then \mathcal{C} refines \mathcal{P} , and

$$k \leq |\mathcal{C}| \leq k2^k. \quad (4)$$

Let $\mathcal{C}_0 := \{\{v\} : v \in C_0\}$. Now if \mathcal{P} is not ϵ -regular, then for more than ϵk^2 of the pairs (C_i, C_j) with $1 \leq i < j \leq k$ the partition \mathcal{C}_{ij} is non-trivial. Hence, by our definition of q for partitions with exceptional set, and Lemma 7.4.2 (i),

$$\begin{aligned} q(\mathcal{C}) &= \sum_{1 \leq i < j} q(\mathcal{C}_i, \mathcal{C}_j) + \sum_{1 \leq i} q(\mathcal{C}_0, \mathcal{C}_i) + \sum_{0 \leq i} q(\mathcal{C}_i) \\ &\geq \sum_{1 \leq i < j} q(\mathcal{C}_{ij}, \mathcal{C}_{ji}) + \sum_{1 \leq i} q(\mathcal{C}_0, \{C_i\}) + q(\mathcal{C}_0) \\ &\stackrel{(3)}{\geq} \sum_{1 \leq i < j} q(C_i, C_j) + \epsilon k^2 \frac{\epsilon^4 c^2}{n^2} + \sum_{1 \leq i} q(\mathcal{C}_0, \{C_i\}) + q(\mathcal{C}_0) \\ &= q(\mathcal{P}) + \epsilon^5 \left(\frac{kc}{n} \right)^2 \\ &\geq q(\mathcal{P}) + \epsilon^5/2. \end{aligned}$$

(For the last inequality, recall that $|C_0| \leq \epsilon n \leq \frac{1}{4}n$, so $kc \geq \frac{3}{4}n$.)

In order to turn \mathcal{C} into our desired partition \mathcal{P}' , all that remains to do is to cut its sets up into pieces of some common size, small enough that all remaining vertices can be collected into the exceptional set without making this too large. Let C'_1, \dots, C'_ℓ be a maximal collection of disjoint sets of size $d := \lfloor c/4^k \rfloor$ such that each C'_i is contained in some $C \in \mathcal{C} \setminus \{C_0\}$, and put $C'_0 := V \setminus \bigcup C'_i$. Then $\mathcal{P}' = \{C'_0, C'_1, \dots, C'_\ell\}$ is indeed a partition of V . Moreover, $\tilde{\mathcal{P}}'$ refines $\tilde{\mathcal{C}}$, so

$$q(\mathcal{P}') \geq q(\mathcal{C}) \geq q(\mathcal{P}) + \epsilon^5/2$$

by Lemma 7.4.2 (ii). Since each set $C'_i \neq C'_0$ is also contained in one of the sets C_1, \dots, C_k , but no more than 4^k sets C'_i can lie inside the same C_j (by the choice of d), we also have $k \leq \ell \leq k4^k$ as required. Finally, the sets C'_1, \dots, C'_ℓ use all but at most d vertices from each set

$C \neq C_0$ of \mathcal{C} . Hence,

$$\begin{aligned} |C'_0| &\leq |C_0| + d|\mathcal{C}| \\ &\stackrel{(4)}{\leq} |C_0| + \frac{c}{4^k} k 2^k \\ &= |C_0| + ck/2^k \\ &\leq |C_0| + n/2^k. \end{aligned}$$

□

The proof of the regularity lemma now follows easily by repeated application of Lemma 7.4.4:

ϵ, m
 s

Proof of Lemma 7.4.1. Let $\epsilon > 0$ and $m \geq 1$ be given; without loss of generality, $\epsilon \leq 1/4$. Let $s := 2/\epsilon^5$. This number s is an upper bound on the number of iterations of Lemma 7.4.4 that can be applied to a partition of a graph before it becomes ϵ -regular; recall that $q(\mathcal{P}) \leq 1$ for all partitions \mathcal{P} .

There is one formal requirement which a partition $\{C_0, C_1, \dots, C_k\}$ with $|C_1| = \dots = |C_k|$ has to satisfy before Lemma 7.4.4 can be (re-) applied: the size $|C_0|$ of its exceptional set must not exceed ϵn . With each iteration of the lemma, however, the size of the exceptional set can grow by up to $n/2^k$. (More precisely, by up to $n/2^\ell$, where ℓ is the number of other sets in the current partition; but $\ell \geq k$ by the lemma, so $n/2^k$ is certainly an upper bound for the increase.) We thus want to choose k large enough that even s increments of $n/2^k$ add up to at most $\frac{1}{2}\epsilon n$, and n large enough that, for any initial value of $|C_0| < k$, we have $|C_0| \leq \frac{1}{2}\epsilon n$. (If we give our starting partition k non-exceptional sets C_1, \dots, C_k , we should allow an initial size of up to k for C_0 , to be able to achieve $|C_1| = \dots = |C_k|$.)

k

So let $k \geq m$ be large enough that $2^{k-1} \geq s/\epsilon$. Then $s/2^k \leq \epsilon/2$, and hence

$$k + \frac{s}{2^k} n \leq \epsilon n \tag{5}$$

whenever $k/n \leq \epsilon/2$, i.e. for all $n \geq 2k/\epsilon$.

M

Let us now choose M . This should be an upper bound on the number of (non-exceptional) sets in our partition after up to s iterations of Lemma 7.4.4, where in each iteration this number may grow from its current value r to at most $r4^r$. So let f be the function $x \mapsto x4^x$, and take $M := \max\{f^s(k), 2k/\epsilon\}$; the second term in the maximum ensures that any $n \geq M$ is large enough to satisfy (5).

n

We finally have to show that every graph $G = (V, E)$ of order at least m has an ϵ -regular partition $\{V_0, V_1, \dots, V_k\}$ with $m \leq k \leq M$. So let G be given, and let $n := |G|$. If $n \leq M$, we partition G into $k := n$ singletons, choosing $V_0 := \emptyset$ and $|V_1| = \dots = |V_k| = 1$. This partition of

G is clearly ϵ -regular. Suppose now that $n > M$. Let $C_0 \subseteq V$ be minimal such that k divides $|V \setminus C_0|$, and let $\{C_1, \dots, C_k\}$ be any partition of $V \setminus C_0$ into sets of equal size. Then $|C_0| < k$, and hence $|C_0| \leq \epsilon n$ by (5). Starting with $\{C_0, C_1, \dots, C_k\}$ we apply Lemma 7.4.4 again and again, until the partition of G obtained is ϵ -regular; this will happen after at most s iterations, since by (5) the size of the exceptional set in the partitions stays below ϵn , so the lemma could indeed be reapplied up to the theoretical maximum of s times. \square

7.5 Applying the regularity lemma

The purpose of this section is to illustrate how the regularity lemma is typically applied in the context of (dense) extremal graph theory. Suppose we are trying to prove that a certain edge density of a graph G suffices to force the occurrence of some given subgraph H , and that we have an ϵ -regular partition of G . For most of the pairs (V_i, V_j) of partition sets, the edges between V_i and V_j are distributed fairly uniformly; their density, however, may depend on the pair. But since G has many edges, this density cannot be zero for all the pairs: some sizeable proportion of the pairs will have positive density. Now if G is large, then so are the pairs: recall that the number of partition sets is bounded, and they have equal size. But any large enough bipartite graph with equal partition sets, fixed positive edge density (however small) and a uniform distribution of edges will contain any given bipartite subgraph⁸—this will be made precise below. Thus if enough pairs in our partition of G have positive density that H can be written as the union of bipartite graphs each arising in one of those pairs, we may hope that $H \subseteq G$ as desired.

These ideas will be formalized by Lemma 7.5.2 below. We shall then use this and the regularity lemma to prove the Erdős-Stone theorem from Section 7.1; another application will be given later, in the proof of Theorem 9.2.2. We wind up the section with an informal review of the application of the regularity lemma that we have seen, summarizing what it can teach us for similar applications. In particular, we look at how the various parameters involved depend on each other, and in which order they have to be chosen to make the lemma work.

Let us begin by noting a simple consequence of the ϵ -regularity of a pair (A, B) . For any subset $Y \subseteq B$ that is not too small, most vertices of A have about the expected number of neighbours in Y :

⁸ Readers already acquainted with random graphs may find it instructive to compare this statement with Proposition 11.3.1.

Lemma 7.5.1. *Let (A, B) be an ϵ -regular pair, of density d say, and let $Y \subseteq B$ have size $|Y| \geq \epsilon|B|$. Then all but fewer than $\epsilon|A|$ of the vertices in A have (each) at least $(d - \epsilon)|Y|$ neighbours in Y .*

Proof. Let $X \subseteq A$ be the set of vertices with fewer than $(d - \epsilon)|Y|$ neighbours in Y . Then $\|X, Y\| < |X|(d - \epsilon)|Y|$, so

$$d(X, Y) = \frac{\|X, Y\|}{|X||Y|} < d - \epsilon = d(A, B) - \epsilon.$$

As (A, B) is ϵ -regular and $|Y| \geq \epsilon|B|$, this implies that $|X| < \epsilon|A|$. \square

R Let G be a graph with an ϵ -regular partition $\{V_0, V_1, \dots, V_k\}$, with exceptional set V_0 and $|V_1| = \dots = |V_k| =: \ell$. Given $d \in [0, 1]$, let R be the graph on $\{V_1, \dots, V_k\}$ in which two vertices V_i, V_j are adjacent if and only if they form an ϵ -regular pair in G of density $\geq d$. We shall call R a *regularity graph* of G with parameters ϵ, ℓ and d . Given $s \in \mathbb{N}$, let us now replace every vertex V_i of R by a set V_i^s of s vertices, and every edge by a complete bipartite graph between the corresponding s -sets. The resulting graph will be denoted by R_s . (For $R = K^r$, for example, we have $R_s = K_s^r$.)

The following lemma says that subgraphs of R_s can also be found in G , provided that $d > 0$, that ϵ is small enough, and that the V_i are large enough. In fact, the values of ϵ and ℓ required depend only on (d) and the maximum degree of the subgraph:

[9.2.2] **Lemma 7.5.2.** *For all $d \in (0, 1]$ and $\Delta \geq 1$ there exists an $\epsilon_0 > 0$ with the following property: if G is any graph, H is a graph with $\Delta(H) \leq \Delta$, $s \in \mathbb{N}$, and R is any regularity graph of G with parameters $\epsilon \leq \epsilon_0$, $\ell \geq 2s/d^\Delta$ and d , then*

$$H \subseteq R_s \Rightarrow H \subseteq G.$$

d, Δ, ϵ_0 *Proof.* Given d and Δ , choose $\epsilon_0 > 0$ small enough that $\epsilon_0 < d$ and

$$(d - \epsilon_0)^\Delta - \Delta\epsilon_0 \geq \frac{1}{2}d^\Delta; \quad (1)$$

G, H, R, R_s such a choice is possible, since $(d - \epsilon)^\Delta - \Delta\epsilon \rightarrow d^\Delta$ as $\epsilon \rightarrow 0$. Now let V_i G, H, s and R be given as stated. Let $\{V_0, V_1, \dots, V_k\}$ be the ϵ -regular partition of G that gave rise to R ; thus, $\epsilon \leq \epsilon_0$, $V(R) = \{V_1, \dots, V_k\}$ and $|V_1| = \dots = |V_k| = \ell \geq 2s/d^\Delta$. Let us assume that H is actually a subgraph of R_s (not just isomorphic to one), with vertices u_1, \dots, u_h say. Each vertex u_i lies in one of the s -sets V_j^s of R_s , which defines a map $\sigma: i \mapsto j$. Our aim is to define an embedding $u_i \mapsto v_i \in V_{\sigma(i)}$ of H in G as a subgraph; thus, v_1, \dots, v_h will be distinct, and $v_i v_j$ will be an edge of G whenever $u_i u_j$ is an edge of H .

Our plan is to choose the vertices v_1, \dots, v_h inductively. Throughout the induction, we shall have a ‘target set’ $Y_i \subseteq V_{\sigma(i)}$ assigned to each u_i ; this contains the vertices that are still candidates for the choice of v_i . Initially, Y_i is the entire set $V_{\sigma(i)}$. As the embedding proceeds, Y_i will get smaller and smaller (until it collapses to $\{v_i\}$ when v_i is chosen): whenever we choose a vertex v_j with $j < i$ and $u_j u_i \in E(H)$, we delete all those vertices from Y_i that are not adjacent to v_j . The set Y_i thus evolves as

$$V_{\sigma(i)} = Y_i^0 \supseteq \dots \supseteq Y_i^i = \{v_i\},$$

where Y_i^j denotes the version of Y_i current after the definition of v_j and the resulting deletion of vertices from Y_i^{j-1} .

In order to make this approach work, we have to ensure that the target sets Y_i do not get too small. When we come to embed a vertex u_j , we consider all the indices $i > j$ with $u_j u_i \in E(H)$; there are at most Δ such i . For each of these i , we wish to select v_j so that

$$Y_i^j = N(v_j) \cap Y_i^{j-1} \quad (2)$$

is still relatively large: smaller than Y_i^{j-1} by no more than a constant factor such as $(d - \epsilon)$. Now this can be done by Lemma 7.5.1 (with $A = V_{\sigma(j)}$, $B = V_{\sigma(i)}$ and $Y = Y_i^{j-1}$): provided that Y_i^{j-1} still has size at least $\epsilon\ell$ (which induction will ensure), all but at most $\epsilon\ell$ choices of v_j will be such that the new set Y_i^j as in (2) satisfies

$$|Y_i^j| \geq (d - \epsilon)|Y_i^{j-1}|. \quad (3)$$

Excluding the bad choices for v_j for all the relevant values of i simultaneously, we find that all but at most $\Delta\epsilon\ell$ choices of v_j from $V_{\sigma(j)}$, and in particular from $Y_j^{j-1} \subseteq V_{\sigma(j)}$, satisfy (3) for all i .

It remains to show that the sets Y_i^{j-1} considered above as Y for Lemma 7.5.1 never fall below the size of $\epsilon\ell$, and that when we come to select $v_j \in Y_j^{j-1}$ we have a choice of at least s suitable candidates: since before u_j at most $s - 1$ vertices u were given an image in $V_{\sigma(j)}$, we can then choose v_j distinct from these.

But all this follows from our choice of ϵ_0 . Indeed, the initial target sets Y_i^0 have size ℓ , and each Y_i shrinks at most Δ times by a factor of $(d - \epsilon)$ when some v_j with $j < i$ and $u_j u_i \in E(H)$ is defined. Thus,

$$|Y_i^{j-1}| - \Delta\epsilon\ell \underset{(3)}{\geq} (d - \epsilon)^\Delta \ell - \Delta\epsilon\ell \geq (d - \epsilon_0)^\Delta \ell - \Delta\epsilon_0\ell \underset{(1)}{\geq} \frac{1}{2}d^\Delta \ell \geq s$$

for all $j \leq i$; in particular, we have $|Y_i^{j-1}| \geq \epsilon\ell$ and $|Y_j^{j-1}| - \Delta\epsilon\ell \geq s$ as desired. \square

We are now ready to prove the Erdős-Stone theorem.

(7.1.1)
(7.1.4)

r, s
 γ

Proof of Theorem 7.1.2. Let $r \geq 2$ and $s \geq 1$ be given as in the statement of the theorem. For $s = 1$ the assertion follows from Turán's theorem, so we assume that $s \geq 2$. Let $\gamma > 0$ be given; this γ will play the role of the ϵ of the theorem. If any graph G with $|G| =: n$ has

$$\|G\| \geq t_{r-1}(n) + \gamma n^2$$

edges, then $\gamma < 1$. We want to show that $K_s^r \subseteq G$ if n is large enough.

Our plan is to use the regularity lemma to show that G has a regularity graph R dense enough to contain a K^r by Turán's theorem. Then R_s contains a K_s^r , so we may hope to use Lemma 7.5.2 to deduce that $K_s^r \subseteq G$.

d, Δ, ϵ_0
 m, ϵ

On input $d := \gamma$ and $\Delta := \Delta(K_s^r)$ Lemma 7.5.2 returns an $\epsilon_0 > 0$. To apply the regularity lemma, let $m > 1/\gamma$ and choose $\epsilon > 0$ small enough that $\epsilon \leq \epsilon_0$,

$$\epsilon < \gamma/2 < 1, \quad (1)$$

and

δ

$$\delta := 2\gamma - \epsilon^2 - 4\epsilon - d - \frac{1}{m} > 0;$$

this is possible, since $2\gamma - d - \frac{1}{m} > 0$. On input ϵ and m , the regularity lemma returns an integer M . Let us assume that

M

n

$$n \geq \frac{2Ms}{d\Delta(1-\epsilon)}.$$

Since this number is at least m , the regularity lemma provides us with an ϵ -regular partition $\{V_0, V_1, \dots, V_k\}$ of G , where $m \leq k \leq M$; let $|V_1| = \dots = |V_k| =: \ell$. Then

k
 ℓ

$$n \geq k\ell, \quad (2)$$

and

$$\ell = \frac{n - |V_0|}{k} \geq \frac{n - \epsilon n}{M} = n \frac{1 - \epsilon}{M} \geq \frac{2s}{d\Delta}$$

R

by the choice of n . Let R be the regularity graph of G with parameters ϵ, ℓ, d corresponding to the above partition. Then Lemma 7.5.2 will imply $K_s^r \subseteq G$ as desired if $K^r \subseteq R$ (and hence $K_s^r \subseteq R_s$).

Our plan was to show $K^r \subseteq R$ by Turán's theorem. We thus have to check that R has enough edges, i.e. that enough ϵ -regular pairs (V_i, V_j) have density at least d . This should follow from our assumption that G has at least $t_{r-1}(n) + \gamma n^2$ edges, i.e. an edge density of about $\frac{r-2}{r-1} + 2\gamma$: this lies substantially above the approximate density of $\frac{r-2}{r-1}$ of the Turán graph $T^{r-1}(k)$, and hence substantially above any density that G could derive from $t_{r-1}(k)$ dense pairs alone, even if all these had density 1.

Let us then estimate $\|R\|$ more precisely. How many edges of G lie outside ϵ -regular pairs? At most $\binom{|V_0|}{2}$ edges lie inside V_0 , and by condition (i) in the definition of ϵ -regularity these are at most $\frac{1}{2}(\epsilon n)^2$ edges. At most $|V_0|k\ell \leq \epsilon nk\ell$ edges join V_0 to other partition sets. The at most ϵk^2 other pairs (V_i, V_j) that are not ϵ -regular contain at most ℓ^2 edges each, together at most $\epsilon k^2 \ell^2$. The ϵ -regular pairs of insufficient density ($< d$) each contain no more than $d\ell^2$ edges, altogether at most $\frac{1}{2}k^2 d\ell^2$ edges. Finally, there are at most $\binom{\ell}{2}$ edges inside each of the partition sets V_1, \dots, V_k , together at most $\frac{1}{2}\ell^2 k$ edges. All *other* edges of G lie in ϵ -regular pairs of density at least d , and thus contribute to edges of R . Since each edge of R corresponds to at most ℓ^2 edges of G , we thus have in total

$$\|G\| \leq \frac{1}{2}\epsilon^2 n^2 + \epsilon nk\ell + \epsilon k^2 \ell^2 + \frac{1}{2}k^2 d\ell^2 + \frac{1}{2}\ell^2 k + \|R\| \ell^2.$$

Hence, for all sufficiently large n ,

$$\begin{aligned} \|R\| &\geq \frac{1}{2}k^2 \frac{\|G\| - \frac{1}{2}\epsilon^2 n^2 - \epsilon nk\ell - \epsilon k^2 \ell^2 - \frac{1}{2}dk^2 \ell^2 - \frac{1}{2}k\ell^2}{\frac{1}{2}k^2 \ell^2} \\ &\stackrel{(1,2)}{\geq} \frac{1}{2}k^2 \left(\frac{t_{r-1}(n) + \gamma n^2 - \frac{1}{2}\epsilon^2 n^2 - \epsilon nk\ell}{n^2/2} - 2\epsilon - d - \frac{1}{k} \right) \\ &\stackrel{(2)}{\geq} \frac{1}{2}k^2 \left(\frac{t_{r-1}(n)}{n^2/2} + 2\gamma - \epsilon^2 - 4\epsilon - d - \frac{1}{m} \right) \\ &= \frac{1}{2}k^2 \left(t_{r-1}(n) \binom{n}{2}^{-1} \left(1 - \frac{1}{n} \right) + \delta \right) \\ &> \frac{1}{2}k^2 \frac{r-2}{r-1} \\ &\geq t_{r-1}(k). \end{aligned}$$

(The strict inequality follows from Lemma 7.1.4.) Therefore $K^r \subseteq R$ by Theorem 7.1.1, as desired. \square

Having seen a typical application of the regularity lemma in full detail, let us now step back and try to separate the wheat from the chaff: what were the main ideas, how do the various parameters depend on each other, and in which order were they chosen?

The task was to show that γn^2 more edges than can be accommodated on n vertices without creating a K^r force a K_s^r subgraph, provided that G is large enough. The plan was to do this using Lemma 7.5.2, which asks for the input of two parameters: d and Δ . As we wish to find a copy of $H = K_s^r$ in G , it is clear that we must choose $\Delta := \Delta(K_s^r)$. We shall return to the question of how to choose d in a moment.

Given d and Δ , Lemma 7.5.2 tells us how small we must choose ϵ to make the regularity lemma provide us with a suitable partition. The regularity lemma also requires the input of a lower bound m for the number of partition classes; we shall discuss this below, together with d .

All that remains now is to choose G large enough that the partition classes have size at least $2s/d^\Delta$, as required by Lemma 7.5.2. (The s here depends on the graph H we wish to embed, and $s := |H|$ would certainly be big enough. In our case, we can use the s from our $H = K_s^r$.) How large is ‘large enough’ for $|G|$ follows straight from the upper bound M on the number of partition classes returned by the regularity lemma: roughly, i.e. disregarding V_0 , an assumption of $|G| \geq 2Ms/d^\Delta$ suffices.

So far, everything was entirely straightforward, and standard for any application of the regularity lemma of this kind. But now comes the interesting bit, the part specific to this proof: the observation that, if only d is small enough, our γn^2 ‘additional edges’ force an ‘additional dense ϵ -regular pair’ of partition sets, giving us more than $t_{r-1}(k)$ dense ϵ -regular pairs in total (where ‘dense’ means ‘of density at least d ’), thus forcing R to contain a K^r and hence R_s to contain a K_s^r .

Let us examine why this is so. Suppose we have at most $t_{r-1}(k)$ dense ϵ -regular pairs. Inside these, G has at most

$$\frac{1}{2}k^2 \frac{r-2}{r-1} \ell^2 \leq \frac{1}{2}n^2 \frac{r-2}{r-1}$$

edges, even if we use those pairs to their full capacity of ℓ^2 edges each (where ℓ is again the common size of the partition sets other than V_0 , so that $k\ell$ is nearly n). Thus, we have almost exactly our γn^2 additional edges left to accommodate elsewhere in the graph: either in ϵ -regular pairs of density less than d , or in some exceptional way, i.e. in irregular pairs, inside a partition set, or with an end in V_0 . Now the number of edges in low-density ϵ -regular pairs is less than

$$\frac{1}{2}k^2 d \ell^2 \leq \frac{1}{2}dn^2,$$

and hence less than half of our extra edges if $d \leq \gamma$. The other half, the remaining $\frac{1}{2}\gamma n^2$ edges, are more than can be accommodated in exceptional ways, provided we choose m large enough and ϵ small enough (giving an additional upper bound for ϵ). It is now a routine matter to compute the values of m and ϵ that will work.

Exercises

- 1.⁻ Show that $K_{1,3}$ is extremal without a P^3 .
- 2.⁻ Given $k > 0$, determine the extremal graphs of chromatic number at most k .
3. Determine the value of $\text{ex}(n, K_{1,r})$ for all $r, n \in \mathbb{N}$.
4. Is there a graph that is edge-maximal without a K^3 minor but not extremal?
- 5.⁺ Given $k > 0$, determine the extremal graphs without a matching of size k .
(Hint. Theorem 2.2.3 and Ex. 15, Ch. 2.)

6. Without using Turán's theorem, show that the maximum number of edges in a triangle-free graph of order $n > 1$ is $\lfloor n^2/4 \rfloor$.
7. Show that

$$t_{r-1}(n) \leq \frac{1}{2}n^2 \frac{r-2}{r-1},$$

with equality whenever $r-1$ divides n .

8. Show that $t_{r-1}(n)/\binom{n}{2}$ converges to $(r-2)/(r-1)$ as $n \rightarrow \infty$.
(Hint. $t_{r-1}((r-1)\lfloor \frac{n}{r-1} \rfloor) \leq t_{r-1}(n) \leq t_{r-1}((r-1)\lceil \frac{n}{r-1} \rceil)$.)
9. Show that deleting at most $(m-s)(n-t)/s$ edges from a $K_{m,n}$ will never destroy all its $K_{s,t}$ subgraphs.
10. For $0 < s \leq t \leq n$ let $z(n, s, t)$ denote the maximum number of edges in a bipartite graph whose partition sets both have size n , and which does not contain a $K_{s,t}$. Show that $2 \text{ex}(n, K_{s,t}) \leq z(n, s, t) \leq \text{ex}(2n, K_{s,t})$.
- 11.⁺ Let $1 \leq r \leq n$ be integers. Let G be a bipartite graph with bipartition $\{A, B\}$, where $|A| = |B| = n$, and assume that $K_{r,r} \not\subseteq G$. Show that

$$\sum_{x \in A} \binom{d(x)}{r} \leq (r-1) \binom{n}{r}.$$

Using the previous exercise, deduce that $\text{ex}(n, K_{r,r}) \leq cn^{2-1/r}$ for some constant c depending only on r .

12. The *upper density* of an infinite graph G is the infimum of all reals α such that the finite graphs $H \subseteq G$ with $\|H\| \binom{|H|}{2}^{-1} > \alpha$ have bounded order. Use the Erdős-Stone theorem to show that this number always takes one of the countably many values $0, 1, \frac{1}{2}, \frac{2}{3}, \frac{3}{4}, \dots$
13. Given a tree T , find an upper bound for $\text{ex}(n, T)$ that is linear in n and independent of the structure of T , i.e. depends only on $|T|$.
14. Show that, as a general bound for arbitrary n , the bound on $\text{ex}(n, T)$ claimed by the Erdős-Sós conjecture is best possible for every tree T . Is it best possible even for every n and every T ?

- 15.[−] Prove the Erdős-Sós conjecture for the case when the tree considered is a star.
16. Prove the Erdős-Sós conjecture for the case when the tree considered is a path.
(Hint. Use Exercise 7 of Chapter 1.)
- 17.⁺ For which trees T is there a function $f: \mathbb{N} \rightarrow \mathbb{N}$ tending to infinity, such that every graph G with $\chi(G) < f(d(G))$ contains an induced copy of T ? (In other words: can we force the chromatic number up by raising the average degree, as long as T does not occur as an induced subgraph? Or, as in Gyárfás's conjecture: will a large average degree force an induced copy of T if the chromatic number is kept small?)
18. Given two graph invariants i_1 and i_2 , write $i_1 \leq i_2$ if we can force i_2 arbitrarily high on a subgraph of G by making $i_1(G)$ large enough. (Formally: write $i_1 \leq i_2$ if there exists a function $f: \mathbb{N} \rightarrow \mathbb{N}$ such that, given any $k \in \mathbb{N}$, every graph G with $i_1(G) \geq f(k)$ has a subgraph H with $i_2(H) \geq k$.) If $i_1 \leq i_2$ as well as $i_1 \geq i_2$, write $i_1 \sim i_2$. Show that this is an equivalence relation for graph invariants, and sort the following invariants into equivalence classes ordered by $<$: minimum degree; average degree; connectivity; arboricity; chromatic number; colouring number; choice number; $\max \{r \mid K^r \subseteq G\}$; $\max \{r \mid TK^r \subseteq G\}$; $\max \{r \mid K^r \preceq G\}$; $\min \max d^+(v)$, where the maximum is taken over all vertices v of the graph, and the minimum over all its orientations.
- 19.⁺ Prove, from first principles, the theorem of Wagner (1964) that every graph of chromatic number at least 2^r contains K^r as a minor.
(Hint. Use induction on r . For the induction step, contract a connected subgraph chosen so that the remaining graph still needs at least half as many colours as the given graph.)
20. Let G be a graph of average degree at least 2^{r-2} . By considering the neighbourhood of a vertex in a minimal minor $H \preceq G$ with $\varepsilon(H) \geq \varepsilon(G)$, prove Mader's (1967) theorem that $G \succcurlyeq K^r$.
- 21.[−] Derive Wagner's theorem (Ex. 19) from Mader's theorem (Ex. 20).
- 22.⁺ Given a graph G with $\varepsilon(G) \geq k \in \mathbb{N}$, find a minor $H \preceq G$ such that both $\delta(H) \geq k$ and $\delta(H) \geq |H|/2$.
- 23.⁺ Find a constant c such that every graph with n vertices and at least $n + 2k(\log k + \log \log k + c)$ edges contains k edge-disjoint cycles (for all $k \in \mathbb{N}$). Deduce an edge-analogue of the Erdős-Pósa theorem (2.3.2).
(Hint. Assuming $\delta \geq 3$, delete the edges of a short cycle and apply induction. The calculations are similar to the proof of Lemma 2.3.1.)
- 24.[−] Use Exercise 22 of Chapter 3 to reduce the constant c in Theorem 7.2.1 from 10 to 5.
- 25.⁺ Show that any function h as in Lemma 3.5.1 satisfies the inequality $h(r) > \frac{1}{8}r^2$ for all even r , and hence that Theorem 7.2.1 is best possible up to the value of the constant c .

26. Characterize the graphs with n vertices and more than $3n - 6$ edges that contain no $TK_{3,3}$. In particular, determine $\text{ex}(n, TK_{3,3})$.
(Hint. By a theorem of Wagner, every edge-maximal graph without a $K_{3,3}$ minor can be constructed recursively from maximal planar graphs and copies of K^5 by pasting along K^2 s.)
- 27.⁻ Derive the four colour theorem from Hadwiger's conjecture for $r = 5$.
- 28.⁻ Show that Hadwiger's conjecture for $r + 1$ implies the conjecture for r .
- 29.⁻ Prove the following weakening of Hadwiger's conjecture: given any $\epsilon > 0$, every graph of chromatic number at least $r^{1+\epsilon}$ has a K^r minor, provided that r is large enough.
30. Show that any graph constructed as in Proposition 7.3.1 is edge-maximal without a K^4 minor.
31. Prove the implication $\delta(G) \geq 3 \Rightarrow G \supseteq TK^4$.
(Hint. Proposition 7.3.1.)
32. A multigraph is called *series-parallel* if it can be constructed recursively from a K^2 by the operations of subdividing and of doubling edges. Show that a 2-connected multigraph is series-parallel if and only if it has no (topological) K^4 minor.
33. Without using Theorem 7.3.8, prove Hadwiger's conjecture for all graphs of girth at least 11 and r large enough. Without using Corollary 7.3.9, show that there is a constant $g \in \mathbb{N}$ such that all graphs of girth at least g satisfy Hadwiger's conjecture, irrespective of r .
- 34.⁺ Prove Hadwiger's conjecture for $r = 4$ from first principles.
- 35.⁺ Prove Hadwiger's conjecture for line graphs.
36. Prove Corollary 7.3.5.
- 37.⁻ In the definition of an ϵ -regular pair, what is the purpose of the requirement that $|X| > \epsilon|A|$ and $|Y| > \epsilon|B|$?
- 38.⁻ Show that any ϵ -regular pair in G is also ϵ -regular in \overline{G} .
39. Consider a partition $\{V_1 \dots V_k\}$ of a finite set V . Show that the complete graph on V has about $k - 1$ as many edges between different partition sets as edges inside partition sets. Explain how this leads to the choice of $m := 1/\gamma$ in the proof of the Erdős-Stone theorem.
40. (i) Deduce the regularity lemma from the assumption that it holds, given $\epsilon > 0$ and $m \geq 1$, for all graphs of order at least some $n = n(\epsilon, m)$.
(ii) Prove the regularity lemma for sparse graphs, that is, for every sequence $(G_n)_{n \in \mathbb{N}}$ of graphs G_n of order n such that $\|G_n\|/n^2 \rightarrow 0$ as $n \rightarrow \infty$.

Notes

The standard reference work for results and open problems in extremal graph theory (in a very broad sense) is still B. Bollobás, *Extremal Graph Theory*, Academic Press 1978. A kind of update on the book is given by its author in his chapter of the *Handbook of Combinatorics* (R.L. Graham, M. Grötschel & L. Lovász, eds.), North-Holland 1995. An instructive survey of extremal graph theory in the narrower sense of Section 7.1 is given by M. Simonovits in (L.W. Beineke & R.J. Wilson, eds.) *Selected Topics in Graph Theory 2*, Academic Press 1983. This paper focuses among other things on the particular role played by the Turán graphs. A more recent survey by the same author can be found in (R.L. Graham & J. Nešetřil, eds.) *The Mathematics of Paul Erdős*, Vol. 2, Springer 1996.

Turán's theorem is not merely one extremal result among others: it is the result that sparked off the entire line of research. Our first proof of Turán's theorem is essentially the original one; the second is a version of a proof of Zykov due to Brandt.

Our version of the Erdős-Stone theorem is a slight simplification of the original. A direct proof, not using the regularity lemma, is given in L. Lovász, *Combinatorial Problems and Exercises* (2nd edn.), North-Holland 1993. Its most fundamental application, Corollary 7.1.3, was only found 20 years after the theorem, by Erdős and Simonovits (1966).

Of our two bounds on $\text{ex}(n, K_{r,r})$ the upper one is thought to give the correct order of magnitude. For vastly off-diagonal complete bipartite graphs this was verified by J. Kollár, L. Rónyai & T. Szabó, Norm-graphs and bipartite Turán numbers, *Combinatorica* **16** (1996), 399–406, who proved that $\text{ex}(n, K_{r,s}) \geq c_r n^{2-\frac{1}{r}}$ when $s > r!$.

Details about the Erdős-Sós conjecture, including an approximate solution for large k , can be found in the survey by Komlós and Simonovits cited below. The case where the tree T is a path (Exercise 16) was proved by Erdős & Gallai in 1959. It was this result, together with the easy case of stars (Exercise 15) at the other extreme, that inspired the conjecture as a possible unifying result.

Theorem 7.2.1 was first proved by B. Bollobás & A.G. Thomason, Proof of a conjecture of Mader, Erdős and Hajnal on topological complete subgraphs, *Europ. J. Combinatorics* **19** (1998), 883–887, and independently by J. Komlós & E. Szemerédi, Topological cliques in graphs II, *Combinatorics, Probability and Computing* **5** (1996), 79–90. For large G , the latter authors show that the constant c in the theorem can be brought down to about $\frac{1}{2}$, which is not far from the lower bound of $\frac{1}{8}$ given in Exercise 25.

Theorem 7.2.2 was first proved in 1982 by Kostochka, and in 1984 with a better constant by Thomason. For references and more insight also in these early proofs, see A.G. Thomason, The extremal function for complete minors, *J. Combin. Theory B* **81** (2001), 318–338, where he determines the value of α . Surprisingly, the average degree needed to force an incomplete minor H remains at $cr\sqrt{\log r}$, with $c = \alpha\sqrt{\epsilon} + o(1)$ for almost all H with r vertices and $r^{1+\epsilon}$ edges, for every fixed $\epsilon \in (0, 1)$; see J.S. Myers & A.G. Thomason, The extremal function for noncomplete minors, *Combinatorica* (to appear).

As Theorem 7.2.2 is best possible, there is no constant c such that all

graphs of average degree at least cr have a K^r minor. Strengthening this assumption to $\kappa \geq cr$, however, can force a K^r minor in all large enough graphs; this was proved by T. Böhme, K. Kawarabayashi, J. Maharry and B. Mohar, Linear connectivity forces large complete bipartite minors, preprint 2004.

The fact that large enough girth can force minors of arbitrarily high minimum degree, and hence large complete minors, was discovered by Thomassen in 1983. The reference can be found in W. Mader, Topological subgraphs in graphs of large girth, *Combinatorica* **18** (1998), 405–412, from which our Lemma 7.2.3 is extracted. Our girth assumption of $8k + 3$ has been reduced to about $4k$ by D. Kühn and D. Osthus, Minors in graphs of large girth, *Random Struct. Alg.* **22** (2003), 213–225, which is conjectured to be best possible.

The original reference for Theorem 7.2.5 can be found in D. Kühn and D. Osthus, Improved bounds for topological cliques in graphs of large girth (preprint 2005), where they re-prove their theorem with $g \leq 27$. See also D. Kühn & D. Osthus, Subdivisions of K_{r+2} in graphs of average degree at least $r + \varepsilon$ and large but constant girth, *Combinatorics, Probability and Computing* **13** (2004), 361–371.

The proof of Hadwiger’s conjecture for $r = 4$ hinted at in Exercise 34 was given by Hadwiger himself, in the 1943 paper containing his conjecture. A counterexample to Hajós’s conjecture was found as early as 1979 by Catlin. A little later, Erdős and Fajtlowicz proved that Hajós’s conjecture is false for ‘almost all’ graphs (see Chapter 11). Proofs of Wagner’s Theorem 7.3.4 (with Hadwiger’s conjecture for $r = 5$ as a corollary) can be found in Bollobás’s *Extremal Graph Theory* (see above) and in Halin’s *Graphentheorie* (2nd ed.), Wissenschaftliche Buchgesellschaft 1989. Hadwiger’s conjecture for $r = 6$ was proved by N. Robertson, P.D. Seymour and R. Thomas, Hadwiger’s conjecture for K_6 -free graphs, *Combinatorica* **13** (1993), 279–361.

The investigation of graphs not containing a given graph as a minor, or topological minor, has a long history. It probably started with Wagner’s 1935 PhD thesis, in which he sought to ‘detopologize’ the four colour problem by classifying the graphs without a K^5 minor. His hope was to be able to show abstractly that all those graphs were 4-colourable; since the graphs without a K^5 minor include the planar graphs, this would amount to a proof of the four colour conjecture involving no topology whatsoever. The result of Wagner’s efforts, Theorem 7.3.4, falls tantalizingly short of this goal: although it succeeds in classifying the graphs without a K^5 minor in structural terms, planarity re-emerges as one of the criteria used in the classification. From this point of view, it is instructive to compare Wagner’s K^5 theorem with similar classification theorems, such as his analogue for K^4 (Proposition 7.3.1), where the graphs are decomposed into parts from a *finite* set of irreducible graphs. See R. Diestel, *Graph Decompositions*, Oxford University Press 1990, for more such classification theorems.

Despite its failure to resolve the four colour problem, Wagner’s K^5 structure theorem had consequences for the development of graph theory like few others. To mention just two: it prompted Hadwiger to make his famous conjecture; and it inspired the notion of a tree-decomposition, which is fundamental to the work of Robertson and Seymour on minors (see Chapter 12). Wagner himself responded to Hadwiger’s conjecture with a proof that, in order to force a K^r minor, it does suffice to raise the chromatic number of a graph to *some*

value depending only on r (Exercise 19). This theorem, along with its analogue for topological minors proved independently by Dirac and by Jung, prompted the question which average degree suffices to force the desired minor.

Theorem 7.3.8 is a consequence of the more fundamental result of D. Kühn and D. Osthus, Complete minors in $K_{s,s}$ -free graphs, *Combinatorica* **25** (2005) 49–64, that every graph without a $K_{s,s}$ subgraph that has average degree $r \geq r_s$ has a K^p minor for $p = \lfloor r^{1+\frac{1}{2(s-1)}}/(\log r)^3 \rfloor$.

As in Gyárfás's conjecture, one may ask under what additional assumptions large average degree forces an *induced* subdivision of a given graph H . This was answered for arbitrary H by D. Kühn and D. Osthus, Induced subdivisions in $K_{s,s}$ -free graphs of large average degree, *Combinatorica* **24** (2004) 287–304, who proved that for all $r, s \in \mathbb{N}$ there exists $d \in \mathbb{N}$ such that every graph $G \not\supseteq K_{s,s}$ with $d(G) \geq d$ contains a TK^r as an induced subgraph. See there also for the source of Gyárfás's conjecture and related results.

The regularity lemma is proved in E. Szemerédi, Regular partitions of graphs, *Colloques Internationaux CNRS* **260**—*Problèmes Combinatoires et Théorie des Graphes*, Orsay (1976), 399–401. Our rendering follows an account by Scott (personal communication). A broad survey on the regularity lemma and its applications is given by J. Komlós & M. Simonovits in (D. Miklós, V.T. Sós & T. Szőnyi, eds.) *Paul Erdős is 80*, Vol. 2, Proc. Colloq. Math. Soc. János Bolyai (1996); the concept of a regularity graph and Lemma 7.5.2 are taken from this paper. An adaptation of the regularity lemma for use with sparse graphs was developed independently by Kohayakawa and by Rödl; see Y. Kohayakawa, Szemerédi's regularity lemma for sparse graphs, in (F. Cucker & M. Shub, eds.) *Foundations of Computational Mathematics*, Selected papers of a conference held at IMPA in Rio de Janeiro, January 1997, Springer 1997.

The study of infinite graphs is an attractive, but often neglected, part of graph theory. This chapter aims to give an introduction that starts gently, but then moves on in several directions to display both the breadth and some of the depth that this field has to offer.¹ Our overall theme will be to highlight the typical kinds of phenomena that will always appear when graphs are infinite, and to show how they can lead to deep and fascinating problems.

Perhaps the most typical such phenomena occur already when the graphs are ‘only just’ infinite, when they have only countably many vertices and perhaps only finitely many edges at each vertex. This is not surprising: after all, some of the most basic structural features of graphs, such as paths, are intrinsically countable. Problems that become really interesting only for uncountable graphs tend to be interesting for reasons that have more to do with sets than with graphs, and are studied in *combinatorial set theory*. This, too, is a fascinating field, but not our topic in this chapter. The problems we shall consider will all be interesting for countable graphs, and set-theoretic problems will not arise.

The terminology we need is exactly the same as for finite graphs, except when we wish to describe an aspect of infinite graphs that has no finite counterpart. One important such aspect is the eventual behaviour of the infinite paths in a graph, which is captured by the notion of *ends*. The ends of a graph can be thought of as additional limit points at infinity to which its infinite paths converge. This convergence is described formally in terms of a natural topology placed on the graph together with its ends. In our last section we shall therefore assume familiarity with the basic concepts of point-set topology; reminders of the relevant definitions will be included as they arise.

¹ The sections will alternate in difficulty: while Sections 8.1, 8.3 and 8.5 are easier, Sections 8.2 and 8.4 contain some more substantial proofs.

8.1 Basic notions, facts and techniques

This section gives a gentle introduction to the aspects of infinity most commonly encountered in graph theory.²

After just a couple of definitions, we begin by looking at a few obvious properties of infinite sets, and how they can be employed in the context of graphs. We then illustrate how to use the three most basic common tools in infinite graph theory: Zorn's lemma, transfinite induction, and something called 'compactness'. We complete the section with the combinatorial definition of an end; topological aspects will be treated in Section 8.5.

locally
finite

A graph is *locally finite* if all its vertices have finite degrees. An infinite graph (V, E) of the form

$$V = \{x_0, x_1, x_2, \dots\} \quad E = \{x_0x_1, x_1x_2, x_2x_3, \dots\}$$

rays

is called a *ray*, and a *double ray* is an infinite graph (V, E) of the form

$$V = \{\dots, x_{-1}, x_0, x_1, \dots\} \quad E = \{\dots, x_{-1}x_0, x_0x_1, x_1x_2, \dots\};$$

in both cases the x_n are assumed to be distinct. Thus, up to isomorphism, there is only one ray and one double ray, the latter being the unique infinite 2-regular connected graph. In the context of infinite graphs, finite paths rays and double rays are all called *paths*.

path
tail

The subrays of a ray or double ray are its *tails*. Formally, every ray has infinitely many tails, but any two of them differ only by a finite initial segment. The union of a ray R with infinitely many disjoint finite paths having precisely their first vertex on R is a *comb*; the last vertices of those paths are the *teeth* of this comb, and R is its *spine*. (If such a path is trivial, which we allow, then its unique vertex lies on R and also counts as a tooth; see Figure 8.1.1.)

comb
teeth, spine

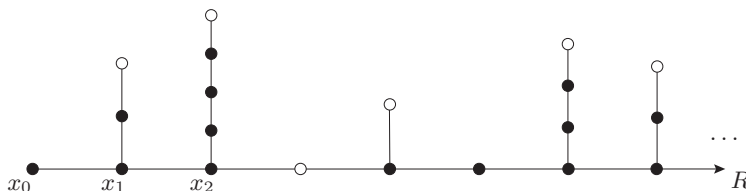


Fig. 8.1.1. A comb with white teeth and spine $R = x_0x_1 \dots$

² This introductory section is deliberately kept informal, with the emphasis on ideas rather than definitions that do not belong in a graph theory book. A more formal reminder of those basic definitions about infinite sets and numbers that we shall need is given in an appendix at the end of the book.

Let us now look at a few very basic properties of infinite sets, and see how they appear in some typical arguments about graphs.

An infinite set minus a finite subset is still infinite. (1)

This trivial property is eminently useful when the infinite set in question plays the role of ‘supplies’ that keep an iterated process going. For example, let us show that if a graph G is infinitely connected (that is, if G is k -connected for every $k \in \mathbb{N}$), then G contains a subdivision of K^{\aleph_0} , the complete graph of order $|\mathbb{N}|$. We embed K^{\aleph_0} in G (as a topological minor) in one infinite sequence³ of steps, as follows. We begin by enumerating its vertices. Then at each step we embed the next vertex in G , connecting it to the images of its earlier neighbours by paths in G that avoid any other vertices used so far. The point here is that each new path has to avoid only finitely many previously used vertices, which is not a problem since deleting any finite set of vertices keeps G infinitely connected.

K^{\aleph_0}

If G , too, is countable, can we then also find a TK^{\aleph_0} as a spanning subgraph of G ? Although embedding K^{\aleph_0} in G topologically as above takes infinitely many steps, it is by no means guaranteed that the TK^{\aleph_0} constructed uses all the vertices of G . However, it is not difficult to ensure this: since we are free to choose the image of each new vertex of K^{\aleph_0} , we can choose this as the next unused vertex from some fixed enumeration of $V(G)$. In this way, every vertex of G gets chosen eventually, unless it becomes part of the TK^{\aleph_0} before its time, as a subdividing vertex on one of the paths.

Unions of countably many countable sets are countable. (2)

This fact can be applied in two ways: to show that sets that come to us as countable unions are ‘small’, but also to rewrite a countable set deliberately as a disjoint union of infinitely many infinite subsets. For an example of the latter type of application, let us show that an infinitely edge-connected countable graph has infinitely many edge-disjoint spanning trees. (Note that the converse implication is trivial.) The trick is to construct the trees simultaneously, in one infinite sequence of steps. We first use (2) to partition \mathbb{N} into infinitely many infinite subsets N_i ($i \in \mathbb{N}$). Then at step n we look which N_i contains n , and add a further vertex v to the i th tree T_i . As before, we choose v minimal in some fixed enumeration of $V(G)$ among the vertices not yet in T_i , and join v to T_i by a path avoiding the finitely many edges used so far.

Clearly, a countable set cannot have uncountably many disjoint subsets. However,

³ We reserve the term ‘infinite sequence’ for sequences indexed by the set of natural numbers. (In the language of well-orderings: for sequences of order type ω .)

A countable set can have uncountably many subsets whose pairwise intersections are all finite. (3)

This is a remarkable property of countable sets, and a good source of counterexamples to rash conjectures. Can you prove it without looking at Figure 8.1.4?

Another common pitfall in dealing with infinite sets is to assume that the intersection of an infinite nested sequence $A_0 \supseteq A_1 \supseteq \dots$ of uncountable sets must still be uncountable. It need not be; in fact it may be empty. (Example?)

There are a few basic proof techniques that are specific to infinite combinatorics. The two most common of these are the use of Zorn's lemma and transfinite induction. Rather than describing these formally,⁴ we illustrate their use by a simple example.

Proposition 8.1.1. *Every connected graph contains a spanning tree.*

First proof (by Zorn's lemma).

Given a connected graph G , consider the set of all trees $T \subseteq G$, ordered by the subgraph relation. Since G is connected, any maximal such tree contains every vertex of G , i.e. is a spanning tree of G .

To prove that a maximal tree exists, we have to show that for any chain \mathcal{C} of such trees there is an upper bound: a tree $T^* \subseteq G$ containing every tree in \mathcal{C} as a subgraph. We claim that $T^* := \bigcup \mathcal{C}$ is such a tree.

To show that T^* is connected, let $u, v \in T^*$ be two vertices. Then in \mathcal{C} there is a tree T_u containing u and a tree T_v containing v . One of these is a subgraph of the other, say $T_u \subseteq T_v$. Then T_v contains a path from u to v , and this path is also contained in T^* .

To show that T^* is acyclic, suppose it contains a cycle C . Each of the edges of C lies in some tree in \mathcal{C} . These trees form a finite subchain of \mathcal{C} , which has a maximal element T . Then $C \subseteq T$, a contradiction. \square

Transfinite induction and recursion are very similar to finite inductive proofs and constructions, respectively. Basically, one proceeds step by step, and may at each step assume as known what was shown or constructed before. The only difference is that one may 'start again' after performing any infinite number of steps. This is formalized by the use of ordinals rather than natural numbers for counting the steps; see the appendix.

Just as with finite graphs, it is usually more intuitive to construct a desired object (such as a spanning tree) step by step, rather than starting with some unknown 'maximal' object and then proving that it has the desired properties. More importantly, a step-by-step construction is

⁴ The appendix offers brief introductions to both, enough to enable the reader to use these tools with confidence in practice.

almost always the best way to *find* the desired object: only later, when one understands the construction well, can one devise an inductive ordering (one whose chains have upper bounds) in which the desired objects appear as the maximal elements. Thus, although Zorn's lemma may at times provide an elegant way to wrap up a constructive proof, it cannot in general replace a good understanding of transfinite induction—just as a preference for elegant direct definitions of finite objects cannot, for a thorough understanding, replace the more pedestrian algorithmic approach.

Our second proof of Proposition 8.1.1 illustrates both the constructive and the proof aspect of transfinite induction in a typical manner: we first define a subgraph $T^* \subseteq G$ recursively, hoping that it turns out to be a spanning tree, and then prove inductively that it is.

Second proof (by transfinite induction).

Let G be a connected graph. We define non-empty subgraphs $T_\alpha \subseteq G$ recursively, as follows. Let T_0 consist of a single vertex. Now consider an ordinal $\alpha > 0$. If α is a limit, we put $T_\alpha := \bigcup_{\beta < \alpha} T_\beta$. If α is a successor, of β say, we check whether $G - T_\beta = \emptyset$. If so, we terminate the recursion and put $T_\beta =: T$. If not, then $G - T_\beta$ has a vertex v_α that sends an edge e_α to a vertex in T_β . Let T_α be obtained from T_β by adding v_α and e_α . This recursion terminates, since if $v_{\beta+1}$ (where $\beta+1$ denotes the successor of β) gets defined for all $\beta < \gamma$ then $\beta \mapsto v_{\beta+1}$ is an injective map showing that $|\gamma| \leq |G|$, which cannot hold for all ordinals γ .

We now prove by induction on α that every graph T_α we defined is a tree. Since T is one of the T_α and is, by definition, a spanning subgraph of G , this will complete the proof. Let α be given, and assume that every T_β with $\beta < \alpha$ is a tree. If α is a successor, of β say, then T_α is clearly connected and acyclic, because T_β is.

Suppose now that α is a limit. To show that T_α is connected, let u, v be any two of its vertices. Since $T_\alpha = \bigcup_{\beta < \alpha} T_\beta$, there exist $\beta(u), \beta(v) < \alpha$ such that $u \in T_{\beta(u)}$ and $v \in T_{\beta(v)}$, say with $\beta(u) \leq \beta(v)$. Then $T_{\beta(v)}$ contains a u - v path, which is also contained in T_α . Now suppose that T_α contains a cycle C . For each of its vertices v there is an ordinal $\beta(v) < \alpha$ with $v \in T_{\beta(v)}$; let β be the largest among these. Then $C \subseteq T_\beta$, contradicting our assumption that T_β is a tree. \square

Why did these proofs work so smoothly? The reason is that the forbidden or required substructures, cycles and connecting paths, were finite and therefore could not arise or vanish unexpectedly at limit steps. This has helped to keep our two model proofs simple, but it is not typical. If we want to construct a rayless graph, for example, the edges of different rayless graphs G_β might combine to form a ray in $G_\alpha = \bigcup_{\beta < \alpha} G_\beta$ when α is a limit. And indeed, here lies the challenge in most transfinite

constructions: to make the right choices at successor steps to ensure that the structure will also be as desired at limits.

*compactness
proofs*

Our third basic proof technique, somewhat mysteriously referred to as *compactness* (see below for why), offers a formalized way to make the right choices in certain standard cases. These are cases where, unlike in the above examples, a wrong choice may necessarily lead to a dead end after another finite number of steps, even though nothing unexpected happens at limits.

For example, let G be a graph whose finite subgraphs are all k -colourable. It is natural then to try to construct a k -colouring of G as a limit of k -colourings of its finite subgraphs. Now each finite subgraph will have several k -colourings; will it matter which we choose? Clearly, it will. When $G' \subseteq G''$ are two finite subgraphs and u, v are vertices of G' that receive the same colour in every k -colouring of G'' (and hence also in any k -colouring of G), we must not give them different colours in the colouring we choose for G' , even if such a colouring exists. However if we do manage, somehow, to colour the finite subgraphs of G compatibly, we shall automatically have a colouring of all of G .

For countable graphs, compactness proofs are formalized by the following lemma:

[8.2.1]
[8.2.6]
[8.5.1]
[8.5.11]
[9.1.3]

Lemma 8.1.2. (König's Infinity Lemma)

Let V_0, V_1, \dots be an infinite sequence of disjoint non-empty finite sets, and let G be a graph on their union. Assume that every vertex v in a set V_n with $n \geq 1$ has a neighbour $f(v)$ in V_{n-1} . Then G contains a ray $v_0 v_1 \dots$ with $v_n \in V_n$ for all n .

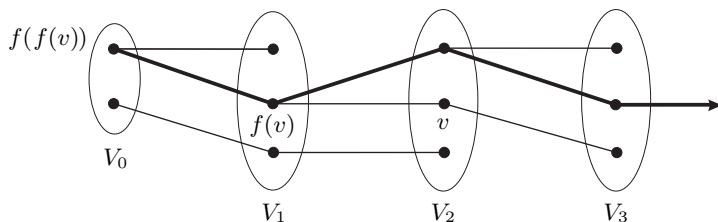


Fig. 8.1.2. König's infinity lemma

Proof. Let \mathcal{P} be the set of all finite paths of the form $v f(v) f(f(v)) \dots$ ending in V_0 . Since V_0 is finite but \mathcal{P} is infinite, infinitely many of the paths in \mathcal{P} end at the same vertex $v_0 \in V_0$. Of these paths, infinitely many also agree on their penultimate vertex $v_1 \in V_1$, because V_1 is finite. Of those paths, infinitely many agree even on their vertex v_2 in V_2 —and so on. Although the set of paths considered decreases from step to step, it is still infinite after any finite number of steps, so v_n gets defined for every $n \in \mathbb{N}$. By definition, each vertex v_n is adjacent to v_{n-1} on one of those paths, so $v_0 v_1 \dots$ is indeed a ray. \square

The following ‘compactness theorem’, the first of its kind in graph theory, answers our question about colourings:

Theorem 8.1.3. (de Bruijn & Erdős, 1951)

Let $G = (V, E)$ be a graph and $k \in \mathbb{N}$. If every finite subgraph of G has chromatic number at most k , then so does G .

First proof (for G countable, by the infinity lemma).

Let v_0, v_1, \dots be an enumeration of V and put $G_n := G[v_0, \dots, v_n]$. Write V_n for the set of all k -colourings of G_n with colours in $\{1, \dots, k\}$. Define a graph on $\bigcup_{n \in \mathbb{N}} V_n$ by inserting all edges cc' such that $c \in V_n$ and $c' \in V_{n-1}$ is the restriction of c to $\{v_0, \dots, v_{n-1}\}$. Let $c_0c_1\dots$ be a ray in this graph with $c_n \in V_n$ for all n . Then $c := \bigcup_{n \in \mathbb{N}} c_n$ is a colouring of G with colours in $\{1, \dots, k\}$. \square

Our second proof of Theorem 8.1.3 appeals directly to compactness as defined in topology. Recall that a topological space is *compact* if its closed sets have the ‘finite intersection property’, which means that the overall intersection $\bigcap \mathcal{A}$ of a set \mathcal{A} of closed sets is non-empty whenever every finite subset of \mathcal{A} has a non-empty intersection. By Tychonoff’s theorem of general topology, any product of compact spaces is compact in the usual product topology.

Second proof (for G arbitrary, by Tychonoff’s theorem).

Consider the product space

$$X := \prod_V \{1, \dots, k\} = \{1, \dots, k\}^V$$

of $|V|$ copies of the finite set $\{1, \dots, k\}$ endowed with the discrete topology. By Tychonoff’s theorem, this is a compact space. Its basic open sets have the form

$$O_h := \{f \in X : f|_U = h\},$$

where h is some map from a finite set $U \subseteq V$ to $\{1, \dots, k\}$.

For every finite set $U \subseteq V$, let A_U be the set of all $f \in X$ whose restriction to U is a k -colouring of $G[U]$. These sets A_U are closed (as well as open—why?), and for any finite set \mathcal{U} of finite subsets of V we have $\bigcap_{U \in \mathcal{U}} A_U \neq \emptyset$, because $G[\bigcup \mathcal{U}]$ has a k -colouring. By the finite intersection property of the sets A_U , their overall intersection is non-empty, and every element of this intersection is a k -colouring of G . \square

Although our two compactness proofs look formally different, it is instructive to compare them in detail, checking how the requirements in one are reflected in the other (cf. Exercise 10).

As the reader may expect, the standard use for compactness proofs is to transfer theorems from finite to infinite graphs, or conversely. This is not always quite as straightforward as above; often, the statement has to be modified a little to make it susceptible to a compactness argument.

As an example—see Exercises 12–17 for more—let us prove the locally finite version of the following famous conjecture. Call a bipartition of the vertex set of a graph *unfriendly* if every vertex has at least as many neighbours in the other class as in its own. Clearly, every finite graph has an unfriendly partition: just take any partition that maximizes the number of edges between the partition classes. At the other extreme, it can be shown by set-theoretic methods that uncountable graphs need not have such partitions. Thus, intriguingly, it is the countable case that has remained unsolved:

Unfriendly Partition Conjecture. *Every countable graph admits an unfriendly partition of its vertex set.*

Proof for locally finite graphs. Let $G = (V, E)$ be an infinite but locally finite graph, and enumerate its vertices as v_0, v_1, \dots . For every $n \in \mathbb{N}$, let \mathcal{V}_n be the set of partitions of $V_n := \{v_0, \dots, v_n\}$ into two sets U_n and W_n such that every vertex $v \in V_n$ with $N_G(v) \subseteq V_n$ has at least as many neighbours in the other class as in its own. Since the conjecture holds for finite graphs, the sets \mathcal{V}_n are non-empty. For all $n \geq 1$, every $(U_n, W_n) \in \mathcal{V}_n$ induces a partition (U_{n-1}, W_{n-1}) of V_{n-1} , which lies in \mathcal{V}_{n-1} . By the infinity lemma, there is an infinite sequence of partitions $(U_n, W_n) \in \mathcal{V}_n$, one for every $n \in \mathbb{N}$, such that each is induced by the next. Then $(\bigcup_{n \in \mathbb{N}} U_n, \bigcup_{n \in \mathbb{N}} W_n)$ is an unfriendly partition of G . \square

The trick that made this proof possible was to require, for the partitions of V_n , correct positions only of vertices that send no edge out of V_n : this weakening is necessary to ensure that partitions from \mathcal{V}_n induce partitions in \mathcal{V}_{n-1} ; but since, by local finiteness, every vertex has this property eventually (for large enough n), the weaker assumption suffices to ensure that the limit partition is unfriendly.

Let us complete this section with an introduction to the one important concept of infinite graph theory that has no finite counterpart, the notion of an end. An *end*⁵ of a graph G is an equivalence class of rays in G , where two rays are considered equivalent if, for every finite set $S \subseteq V(G)$, both have a tail in the same component of $G - S$. This is indeed an equivalence relation: note that, since S is finite, there is exactly one such component for each ray. If two rays are equivalent—and only then—they can be linked by infinitely many disjoint paths: just

end

⁵ Not to be confused with the ends, or endvertices, of an edge. In the context of infinite graphs, we use the term ‘endvertices’ to avoid confusion.

choose these inductively, taking as S the union of the vertex sets of the first finitely many paths to find the next. The set of ends of G is denoted by $\Omega(G)$, and we write $G = (V, E, \Omega)$ to express that G has vertex, edge and end sets V, E, Ω .

 $\Omega(G)$

For example, let us determine the ends of the 2-way infinite ladder shown in Figure 8.1.3. Every ray in this graph contains vertices arbitrarily far to the left or vertices arbitrarily far to the right, but not both. These two types of rays are clearly equivalence classes, so the ladder has exactly two ends. (In Figure 8.1.3 these are shown as two isolated dots—one on the left, the other on the right.)

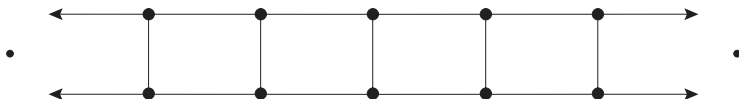


Fig. 8.1.3. The 2-way ladder has two ends

The ends of a tree are particularly simple: two rays in a tree are equivalent if and only if they share a tail, and for every fixed vertex v each end contains exactly one ray starting at v . Even a locally finite tree can have uncountably many ends. The prototype example (see Exercise 21) is the *binary tree* T_2 , the rooted tree in which every vertex has exactly two upper neighbours. Often, the vertex set of T_2 is taken to be the set of finite 0–1 sequences (with the empty sequence as the root), as indicated in Figure 8.1.4. The ends of T_2 then correspond bijectively to its rays starting at \emptyset , and hence to the infinite 0–1 sequences.

binary
tree T_2

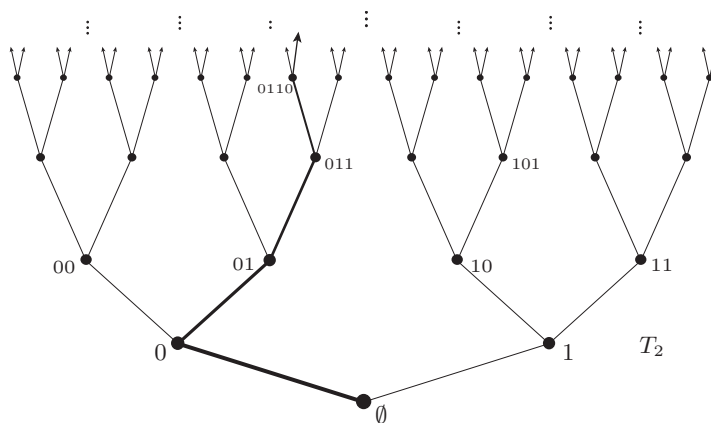


Fig. 8.1.4. The binary tree T_2 has continuum many ends, one for every infinite 0–1 sequence

These examples suggest that the ends of a graph can be thought of as ‘points at infinity’ to which its rays converge. We shall formalize this

in Section 8.5, where we define a natural topology on a graph and its ends in which rays will indeed converge to their respective ends.

The maximum number of disjoint rays in an end is the *(combinatorial) vertex-degree* of that end, the maximum number of edge-disjoint rays in it is its *(combinatorial) edge-degree*. These maxima are indeed attained: if an end contains a set of k (edge-) disjoint rays for every integer k , it also contains an infinite set of (edge-) disjoint rays (Exercise 33). Thus, every end has a vertex-degree and an edge-degree in $\mathbb{N} \cup \{\infty\}$.

8.2 Paths, trees, and ends

There are two fundamentally different aspects to the infinity of an infinite connected graph: one of ‘length’, expressed in the presence of rays, and one of ‘width’, expressed locally by infinite degrees. The infinity lemma tells us that at least one of these must occur:

Proposition 8.2.1. *Every infinite connected graph has a vertex of infinite degree or contains a ray.*

(8.1.2) *Proof.* Let G be an infinite connected graph with all degrees finite. Let v_0 be a vertex, and for every $n \in \mathbb{N}$ let V_n be the set of vertices at distance n from v_0 . Induction on n shows that the sets V_n are finite, and hence that $V_{n+1} \neq \emptyset$ (because G is infinite and connected). Furthermore, the neighbour of a vertex $v \in V_{n+1}$ on any shortest $v-v_0$ path lies in V_n . By Lemma 8.1.2, G contains a ray. \square

Often it is useful to have more detailed information on how this ray or vertex of infinite degree lies in G . The following lemma enables us to find it ‘close to’ any given infinite set of vertices.

[8.5.5] **Lemma 8.2.2.** (Star-Comb Lemma)

Let U be an infinite set of vertices in a connected graph G . Then G contains either a comb with all teeth in U or a subdivision of an infinite star with all leaves in U .

Proof. As G is connected, it contains a path between two vertices in U . This path is a tree $T \subseteq G$ every edge of which lies on a path in T between two vertices in U . By Zorn’s lemma there is a maximal such tree T^* . Since U is infinite and G is connected, T^* is infinite. If T^* has a vertex of infinite degree, it contains the desired subdivided star.

Suppose now that T^* is locally finite. Then T^* contains a ray R (Proposition 8.2.1). Let us construct a sequence P_1, P_2, \dots of disjoint $R-U$ paths in T^* . Having chosen P_i for every $i < n$ for some n , pick $v \in R$ so that vR meets none of those paths P_i . The first edge of vR lies on a path P in T^* between two vertices in U ; let us think of P as

traversing this edge in the same direction as R . Let w be the last vertex of vP on vR . Then $P_n := wP$ contains an R - U path, and $P_n \cap P_i = \emptyset$ for all $i < n$ because $P_i \cup Rw \cup P_n$ contains no cycle. \square

We shall often apply Lemma 8.2.2 in locally finite graphs, in which case it always yields a comb.

Recall that a rooted tree $T \subseteq G$ is *normal* in G if the endvertices of every T -path in G are comparable in the tree-order of T . If T is a spanning tree, the only T -paths are edges of G that are not edges of T .

Normal spanning trees are perhaps the single most important structural tool in infinite graph theory. As in finite graphs, they exhibit the separation properties of the graph they span.⁶ Moreover, their *normal rays*, those that start at the root, reflect its end structure:

normal ray

Lemma 8.2.3. *If T is a normal spanning tree of G , then every end of G contains exactly one normal ray of T .* [8.5.7]

Proof. Let $\omega \in \Omega(G)$ be given. Apply the star-comb lemma in T with U the vertex set of a ray $R \in \omega$. If the lemma gives a subdivided star with leaves in U and centre z , say, then the finite down-closure $[z]$ of z in T separates infinitely many vertices $u > z$ of U pairwise in G (Lemma 1.5.5). This contradicts our choice of U . (1.5.5)

So T contains a comb with teeth on R . Let $R' \subseteq T$ be its spine. Since every ray in T has an increasing tail (Exercise 4), we may assume that R' is a normal ray. Since R' is equivalent to R , it lies in ω .

Conversely, distinct normal rays of T are separated in G by the (finite) down-closure of their greatest common vertex (Lemma 1.5.5), so they cannot belong to the same end of G . \square

Not all connected graphs have a normal spanning tree; complete uncountable graphs, for example, have none. (Why not?) The quest to characterize the graphs that have a normal spanning tree is not entirely over, and it has held some surprises.⁷ One of the most useful sufficient conditions is that the graph contains no TK^{\aleph_0} ; see Theorem 12.4.13. For our purposes, the following result suffices:

Theorem 8.2.4. (Jung 1967) [8.5.9]
Every countable connected graph has a normal spanning tree.

Proof. The proof follows that of Proposition 1.5.6; we only sketch the differences. Starting with a single vertex, we construct an infinite se- (1.5.6)

⁶ Lemma 1.5.5 continues to hold for infinite graphs, with the same proof.

⁷ One of these is Theorem 8.5.2; for more see the notes.

quence $T_0 \subseteq T_1 \subseteq \dots$ of finite normal trees in G , all with the same root, whose union T will be a normal spanning tree.

To ensure that T spans G , we fix an enumeration v_0, v_1, \dots of $V(G)$ and see to it that T_n contains v_n . It is clear that T will be a tree (since any cycle in T would lie in some T_n , and every two vertices of T lie in a common T_n and can be linked there), and clearly the tree order of T induces that of the T_n . Finally, T will be normal, because the endvertices of any edge of G that is not an edge of T lie in some T_n : since that T_n is normal, they must be comparable there, and hence in T .

It remains to specify how to construct T_{n+1} from T_n . If $v_{n+1} \in T_n$, put $T_{n+1} := T_n$. If not, let C be the component of $G - T_n$ containing v_{n+1} . Let x be the greatest element of the chain $N(C)$ in T_n , and let T_{n+1} be the union of T_n and an x - v_{n+1} path P with $\dot{P} \subseteq C$. Then the neighbourhood in T_{n+1} of any new component $C' \subseteq C$ of $G - T_{n+1}$ is a chain in T_{n+1} , so T_{n+1} is again normal. \square

One of the most basic problems in an infinite setting that has no finite equivalent is whether or not ‘arbitrarily many’, in some context, implies ‘infinitely many’. Suppose we can find k disjoint rays in some given graph G , for every $k \in \mathbb{N}$; does G also contain an infinite set of disjoint rays?

The answer to the corresponding question for finite paths (of any fixed length) is clearly ‘yes’, since a finite path P can never get in the way of more than $|P|$ disjoint other paths. A badly chosen ray, however, can meet infinitely many other rays, preventing them from being selected for the same disjoint set. Rather than collecting our disjoint rays greedily, we therefore have to construct them carefully and all simultaneously.

The proof of the following theorem is a nice example of a construction in an infinite sequence of steps, where the final object emerges only at the limit step. Each of the steps in the sequence will involve a non-trivial application of Menger’s theorem (3.3.1).

Theorem 8.2.5. (Halin 1965)

- (i) *If an infinite graph G contains k disjoint rays for every $k \in \mathbb{N}$, then G contains infinitely many disjoint rays.*
- (ii) *If an infinite graph G contains k edge-disjoint rays for every $k \in \mathbb{N}$, then G contains infinitely many edge-disjoint rays.*

(3.3.1) *Proof.* (i) We construct our infinite system of disjoint rays inductively in ω steps. After step n , we shall have found n disjoint rays R_1^n, \dots, R_n^n and chosen initial segments $R_i^n x_i^n$ of these rays. In step $n+1$ we choose the rays $R_1^{n+1}, \dots, R_{n+1}^{n+1}$ so as to extend these initial segments, i.e. so that $R_i^n x_i^n$ is a proper initial segment of $R_i^{n+1} x_i^{n+1}$, for $i = 1, \dots, n$. Then, clearly, the graphs $R_i^* := \bigcup_{n \in \mathbb{N}} R_i^n x_i^n$ will form an infinite family $(R_i^*)_{i \in \mathbb{N}}$ of disjoint rays in G .

For $n = 0$ the empty set of rays is as required. So let us assume that R_1^n, \dots, R_n^n have been chosen, and describe step $n + 1$. For simplicity, let us abbreviate $R_i^n =: R_i$ and $x_i^n =: x_i$. Let \mathcal{R} be any set of $|R_1x_1 \cup \dots \cup R_nx_n| + n^2 + 1$ disjoint rays (which exists by assumption), and immediately delete those rays from \mathcal{R} that meet any of the paths R_1x_1, \dots, R_nx_n ; then \mathcal{R} still contains at least $n^2 + 1$ rays.

We begin by repeating the following step as often as possible. If there exists an $i \in \{1, \dots, n\}$ such that R_i^{n+1} has not yet been defined and \dot{x}_iR_i meets at most n of the rays currently in \mathcal{R} , we delete those rays from \mathcal{R} , put $R_i^{n+1} := R_i$, and choose as x_i^{n+1} the successor of x_i on R_i . Having performed this step as often as possible, we let I denote the set of those $i \in \{1, \dots, n\}$ for which R_i^{n+1} is still undefined, and put $|I| =: m$. Then \mathcal{R} still contains at least $n^2 + 1 - (n - m)n \geq m^2 + 1$ rays. Every R_i with $i \in I$ meets more than $n \geq m$ of the rays in \mathcal{R} ; let z_i be its first vertex on the m th ray it meets. Then $Z := \bigcup_{i \in I} x_iR_iz_i$ meets at most m^2 of the rays in \mathcal{R} ; we delete all the other rays from \mathcal{R} , choosing one of them as R_{n+1}^{n+1} (with x_{n+1}^{n+1} arbitrary).

On each remaining ray $R \in \mathcal{R}$ we now pick a vertex $y = y(R)$ after its last vertex in Z , and put $Y := \{y(R) \mid R \in \mathcal{R}\}$. Let H be the union of Z and all the paths Ry ($R \in \mathcal{R}$). Then $X := \{x_i \mid i \in I\}$ cannot be separated from Y in H by fewer than m vertices, because these would miss both one of the m rays R_i with $i \in I$ and one of the m rays in \mathcal{R} that meet $x_iR_iz_i$ for this i . So by Menger's theorem (3.3.1) there are m disjoint X - Y paths $P_i = x_i \dots y_i$ ($i \in I$) in H . For each $i \in I$ let R'_i denote the ray from \mathcal{R} that contains y_i , choose as R_i^{n+1} the ray $R_ix_iP_iy_iR'_i$, and put $x_i^{n+1} := y_i$.

(ii) is analogous. \square

Does Theorem 8.2.5 generalize to other graphs than rays? Let us call a graph H *ubiquitous* with respect to a relation \leq between graphs (such as the subgraph relation \subseteq , or the minor relation \preceq) if $nH \leq G$ for all $n \in \mathbb{N}$ implies $\aleph_0 H \leq G$, where nH denotes the disjoint union of n copies of H . Ubiquity appears to be closely related to questions of well-quasi-ordering as discussed in Chapter 12. Non-ubiquitous graphs exist for all the standard graph orderings; see Exercise 36 for an example of a locally finite graph that is not ubiquitous under the subgraph relation.

Ubiquity conjecture. (Andreae 2002)

Every locally finite connected graph is ubiquitous with respect to the minor relation.

Just as in Theorem 8.2.5 one can show that an end contains infinitely many disjoint rays as soon as the number of disjoint rays in it is not finitely bounded, and similarly for edge-disjoint rays (Exercise 33).

Hence, the maxima in our earlier definitions of the vertex- and edge-degrees of an end exist as claimed. Ends of infinite vertex-degree are called *thick*; ends of finite vertex-degree are *thin*.

The $\mathbb{N} \times \mathbb{N}$ *grid*, for example, the graph on \mathbb{N}^2 in which two vertices (n, m) and (n', m') are adjacent if and only if $|n - n'| + |m - m'| = 1$, has only one end, which is thick. In fact, the $\mathbb{N} \times \mathbb{N}$ grid is a kind of prototype for thick ends: every graph with a thick end contains it as a minor. This is another classical result of Halin, which we prove in the remainder of this section.

For technical reasons, we shall prove Halin's theorem for hexagonal rather than square grids. These may seem a little unwieldy at first, but have the advantage that they can be found as topological rather than ordinary minors (Proposition 1.7.2), which makes them much easier to handle. We shall define the hexagonal grid H^∞ so that it is a subgraph of the $\mathbb{N} \times \mathbb{N}$ grid, and it will be easy to see that, conversely, the $\mathbb{N} \times \mathbb{N}$ grid is a minor of H^∞ (cf. Ex. 47, Ch. 12.)

To define our standard copy of the *hexagonal quarter grid* H^∞ , we delete from the $\mathbb{N} \times \mathbb{N}$ grid H the vertex $(0, 0)$, the vertices (n, m) with $n > m$, and all edges $(n, m)(n + 1, m)$ such that n and m have equal parity (Fig. 8.2.1). Thus, H^∞ consists of the *vertical rays*

$$\begin{aligned} U_0 &:= H[\{(0, m) \mid 1 \leq m\}] \\ U_n &:= H[\{(n, m) \mid n \leq m\}] \quad (n \geq 1) \end{aligned}$$

and between these a set of *horizontal edges*,

$$E := \{(n, m)(n + 1, m) \mid n \not\equiv m \pmod{2}\}.$$

To enumerate these edges, as e_1, e_2, \dots say, we order them colexicographically: the edge $(n, m)(n + 1, m)$ precedes the edge $(n', m')(n' + 1, m')$ if $m < m'$, or if $m = m'$ and $n < n'$ (Fig. 8.2.1).

Theorem 8.2.6. (Halin 1965)

Whenever a graph contains a thick end, it has a TH^∞ subgraph whose rays belong to that end.

Proof. Given two infinite sets $\mathcal{P}, \mathcal{P}'$ of finite or infinite paths, let us write $\mathcal{P} \geq \mathcal{P}'$ if \mathcal{P}' consists of final segments of paths in \mathcal{P} . (Thus, if \mathcal{P} is a set of rays, then so is \mathcal{P}' .)

Let G be any graph with a thick end ω . Our task is to find disjoint rays in ω that can serve as 'vertical' (subdivided) rays U_n for our desired grid, and to link these up by suitable disjoint 'horizontal' paths. We begin by constructing a sequence Q_0, Q_1, \dots of rays (of which we shall later choose some tails Q'_n as 'vertical rays'), together with path systems $\mathcal{P}(Q_i)$ between the Q_i and suitable $Q_{p(i)}$ with $p(i) < i$ (from which we

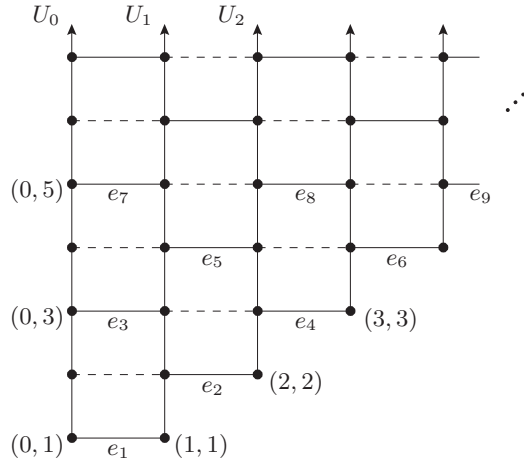


Fig. 8.2.1. The hexagonal quarter grid H^∞ .

shall later choose the ‘horizontal paths’). We shall aim to find the Q_n in ‘supply sets’ $\mathcal{R}_0 \geq \mathcal{R}_1 \geq \dots$ of unused rays.

We start with any infinite set \mathcal{R}_0 of disjoint rays in ω ; this exists by our assumption that ω is a thick end. At step $n \in \mathbb{N}$ of the construction, we shall choose the following:

\mathcal{R}_0

- (1) a ray $Q_n \in \omega$ disjoint from $Q_0 \cup \dots \cup Q_{n-1}$;
- (2) if $n \geq 1$, an integer $p(n) < n$;
- (3) for every i with $1 \leq i \leq n$, an infinite set $\mathcal{P}_n(Q_i)$ of disjoint Q_i - $Q_{p(i)}$ paths, such that
 - (i) $\bigcup \mathcal{P}_n(Q_i) \cap \bigcup \mathcal{P}_n(Q_j) = \emptyset$ for distinct $i, j \leq n$, and
 - (ii) $\bigcup \mathcal{P}_n(Q_i) \cap Q_j = \emptyset$ for distinct $i, j \leq n$ with $j \neq p(i)$;
- (4) an infinite set $\mathcal{R}_{n+1} \leq \mathcal{R}_n$ of disjoint rays that are disjoint from $Q_0 \cup \dots \cup Q_n$ and from $\bigcup \mathcal{P}_n(Q_i)$ whenever $1 \leq i \leq n$.

Thus, while the rays Q_i and the predecessor map $i \mapsto p(i)$ remain unchanged once defined for some i , the path system $\mathcal{P}_n(Q_i)$ between Q_i and $Q_{p(i)}$ changes as n increases. More precisely, we shall have

- (5) $\mathcal{P}_n(Q_i) \subseteq \mathcal{P}_{n-1}(Q_i)$ whenever $1 \leq i < n$.

Informally, we think of $\mathcal{P}_n(Q_i)$ as our best candidate at time n for a system of horizontal paths linking Q_i to $Q_{p(i)}$. But, as new rays Q_m with $m > n$ get selected, we may have to change our mind about $\mathcal{P}_n(Q_i)$ and, again and again, prune it to a smaller system $\mathcal{P}_m(Q_i)$. This may leave us with an empty system at the end of the construction. Thus, when we later come to construct our grid, we shall have to choose its horizontal paths between Q_i and $Q_{p(i)}$ from these provisional sets $\mathcal{P}_n(Q_i)$, not from their (possibly empty) intersection over all n .

Let $n \in \mathbb{N}$ be given. If $n = 0$, choose any ray from \mathcal{R}_0 as Q_0 , and put $\mathcal{R}_1 := \mathcal{R}_0 \setminus \{Q_0\}$. Then conditions (1)–(5) hold for $n = 0$.

Suppose now that $n \geq 1$, and consider a ray $R_n^0 \in \mathcal{R}_n$. By (4), R_n^0 is disjoint from

$$H := Q_0 \cup \dots \cup Q_{n-1} \cup \bigcup_{i=1}^{n-1} \mathcal{P}_{n-1}(Q_i).$$

By the choice of \mathcal{R}_0 and (4), we know that $R_n^0 \in \omega$. As also $Q_0 \in \omega$, there exists an infinite set \mathcal{P} of disjoint R_n^0 – H paths. If possible, we choose \mathcal{P} so that $\bigcup \mathcal{P} \cap \bigcup \mathcal{P}_{n-1}(Q_i) = \emptyset$ for all $i \leq n-1$. We may then further choose \mathcal{P} so that $\bigcup \mathcal{P} \cap Q_i \neq \emptyset$ for only one i , since by (1) the Q_i are disjoint for different i . We define $p(n)$ as this i , and put $\mathcal{P}_n(Q_j) := \mathcal{P}_{n-1}(Q_j)$ for all $j \leq n-1$.

If \mathcal{P} cannot be chosen in this way, we may choose it so that all its vertices in H lie in $\bigcup \mathcal{P}_{n-1}(Q_i)$ for the same i , since by (3) the graphs $\bigcup \mathcal{P}_{n-1}(Q_i)$ are disjoint for different i . We can then find infinite disjoint subsets $\mathcal{P}_n(Q_i)$ of $\mathcal{P}_{n-1}(Q_i)$ and \mathcal{P}' of \mathcal{P} . We continue infinitely many of the paths in \mathcal{P}' along paths from $\mathcal{P}_{n-1}(Q_i) \setminus \mathcal{P}_n(Q_i)$ to Q_i or to $Q_{p(i)}$, to obtain an infinite set \mathcal{P}'' of disjoint R_n^0 – Q_i or R_n^0 – $Q_{p(i)}$ paths, and define $p(n)$ as i or as $p(i)$ accordingly. The paths in \mathcal{P}'' then avoid $\bigcup \mathcal{P}_n(Q_j)$ for all $j \leq n-1$ (with $\mathcal{P}_n(Q_j) := \mathcal{P}_{n-1}(Q_j)$ for $j \neq i$) and Q_j for all $j \neq p(n)$. We rename \mathcal{P}'' as \mathcal{P} , to simplify notation.

In either case, we have now defined $\mathcal{P}_n(Q_i)$ for all $i < n$ so as to satisfy (5) for n , chosen $p(n)$ as in (2), and found an infinite set \mathcal{P} of disjoint R_n^0 – $Q_{p(n)}$ paths that avoid all other Q_j and all the sets $\mathcal{P}_n(Q_i)$. All that can prevent us from choosing R_n^0 as Q_n and \mathcal{P} as $\mathcal{P}_n(Q_n)$ and $\mathcal{R}_{n+1} \leq \mathcal{R}_n \setminus \{R_n^0\}$ is condition (4): if \mathcal{P} meets all but finitely many rays in \mathcal{R}_n infinitely, we cannot find an infinite set $\mathcal{R}_{n+1} \leq \mathcal{R}_n$ of rays avoiding \mathcal{P} .

However, we may now assume the following:

Whenever $R \in \mathcal{R}_n$ and $\mathcal{P}' \leq \mathcal{P}$ is an infinite set of R – $Q_{p(n)}$ paths, there is a ray $R' \neq R$ in \mathcal{R}_n that meets \mathcal{P}' infinitely. (*)

For if (*) failed, we could choose R as Q_n and \mathcal{P}' as $\mathcal{P}_n(Q_n)$, and select from every ray $R' \neq R$ in \mathcal{R}_n a tail avoiding \mathcal{P}' to form \mathcal{R}_{n+1} . This would satisfy conditions (1)–(5) for n .

Consider the paths in \mathcal{P} as linearly ordered by the natural order of their starting vertices on R_n^0 . This induces an ordering on every $\mathcal{P}' \leq \mathcal{P}$. If \mathcal{P}' is a set of R – $Q_{p(n)}$ paths for some ray R , we shall call this ordering of \mathcal{P}' *compatible* with R if the ordering it induces on the first vertices of its paths coincides with the natural ordering of those vertices on R .

Using assumption (*), let us choose two sequences R_n^0, R_n^1, \dots and $\mathcal{P}^0 \geq \mathcal{P}^1 \geq \dots$ such that every R_n^k is a tail of a ray in \mathcal{R}_n and each \mathcal{P}^k is an infinite set of R_n^k – $Q_{p(n)}$ paths whose ordering is compatible

any path P_j^- with $j > k + 1$, since these P_j^- are proper final segments of $R_n^k - Q_{p(n)}$ paths in \mathcal{P}^k . Since R_{n+1}^k does not, by definition, meet Q_n or $\mathcal{P}_n(Q_n)$ inside any path P_j^- with $j \leq k + 1$, condition (4) holds for n .

It remains to use our rays Q_n , path systems $\mathcal{P}_n(Q_i)$, and supply sets \mathcal{R}_n of rays to construct the desired grid. By the infinity lemma (8.1.2), there is a sequence $n_0 < n_1 < n_2 < \dots$ such that either $p(n_i) = n_{i-1}$ for every $i \geq 1$ or $p(n_i) = n_0$ for every $i \geq 1$. We treat these two cases in turn.

In the first case, let us assume for notational simplicity that $n_i = i$ for all i , i.e. discard any Q_n with $n \notin \{n_0, n_1, \dots\}$. Then for every $i \geq 1$ and every $n \geq i$ we have an infinite set $\mathcal{P}_n(Q_i)$ of disjoint $Q_i - Q_{i-1}$ paths. Our aim is to choose tails Q'_n of our rays Q_n that will correspond to the vertical rays $U_n \subseteq H^\infty$, and paths S_1, S_2, \dots between the Q'_n that will correspond to the horizontal edges e_1, e_2, \dots of H^∞ . We shall find the paths S_1, S_2, \dots inductively, choosing the Q'_n as needed as we go along (but also in the order of increasing n , starting with $Q'_0 := Q_0$). At every step of the construction, we shall have selected only finitely many S_k and only finitely many Q'_n .

Let k and n be minimal such that S_k and Q'_n are still undefined. We describe how to choose S_k , and Q'_n if the definition of S_k requires it. Let i be such that e_k joins U_{i-1} to U_i in H^∞ . If $i = n$, let Q'_n be a tail of Q_n that avoids the finitely many paths S_1, \dots, S_{k-1} ; otherwise, Q'_i has already been defined, and so has Q'_{i-1} . Now choose $S_k \in \mathcal{P}_n(Q_i)$ ‘high enough’ between Q'_{i-1} and Q'_i to mirror the position of e_k in H^∞ , and to avoid $S_1 \cup \dots \cup S_{k-1}$. By (3)(ii), S_k will also avoid every other Q'_j already defined. Since every Q'_n is chosen so as to avoid all previously defined S_k , and every S_k avoids all previously defined Q'_j (except Q'_{i-1} and Q'_i), the Q'_n and S_k are pairwise disjoint for all $n, k \in \mathbb{N}$, except for the required incidences. Our construction thus yields the desired subdivision of H^∞ .

It remains to treat the case that $p(n_i) = n_0$ for all $i \geq 1$. Let us rename Q_{n_0} as Q , and n_i as $i - 1$ for $i \geq 1$. Then our sets $\mathcal{P}_n(Q_i)$ consist of disjoint $Q_i - Q$ paths. We choose rays $Q'_n \subseteq Q_n$ and paths S_k inductively as before, except that S_k now consists of three parts: an initial segment from $\mathcal{P}_n(Q_{i-1})$, followed by a middle segment from Q , and a final segment from $\mathcal{P}_n(Q_i)$. Such S_k can again be found, since at every stage of the construction only a finite part of Q has been used. \square

8.3 Homogeneous and universal graphs

Unlike finite graphs, infinite graphs offer the possibility to represent an entire graph property \mathcal{P} by just one specimen, a single graph that contains all the graphs in \mathcal{P} up to some fixed cardinality. Such graphs are called ‘universal’ for this property.

More precisely, if \leq is a graph relation (such as the minor, topological minor, subgraph, or induced subgraph relation up to isomorphism), we call a countable graph G^* *universal* in \mathcal{P} (for \leq) if $G^* \in \mathcal{P}$ and $G \leq G^*$ for every countable graph $G \in \mathcal{P}$.

universal

Is there a graph that is universal in the class of *all* countable graphs? Suppose a graph R has the following property:

Whenever U and W are disjoint finite sets of vertices in R , there exists a vertex $v \in R - U - W$ that is adjacent in R to all the vertices in U but to none in W . (*)

Then R is universal even for the strongest of all graph relations, the induced subgraph relation. Indeed, in order to embed a given countable graph G in R we just map its vertices v_1, v_2, \dots to R inductively, making sure that v_n gets mapped to a vertex $v \in R$ adjacent to the images of all the neighbours of v_n in $G[v_1, \dots, v_n]$ but not adjacent to the image of any non-neighbour of v_n in $G[v_1, \dots, v_n]$. Clearly, this map is an isomorphism between G and the subgraph of R induced by its image.

Theorem 8.3.1. (Erdős and Rényi 1963)

[11.3.5]

There exists a unique countable graph R with property ().*

 R

Proof. To prove existence, we construct a graph R with property (*) inductively. Let $R_0 := K^1$. For all $n \in \mathbb{N}$, let R_{n+1} be obtained from R_n by adding for every set $U \subseteq V(R_n)$ a new vertex v joined to all the vertices in U but to none outside U . (In particular, the new vertices form an independent set in R_{n+1} .) Clearly $R := \bigcup_{n \in \mathbb{N}} R_n$ has property (*).

To prove uniqueness, let $R = (V, E)$ and $R' = (V', E')$ be two graphs with property (*), each given with a fixed vertex enumeration. We construct a bijection $\varphi: V \rightarrow V'$ in an infinite sequence of steps, defining $\varphi(v)$ for one new vertex $v \in V$ at each step.

At every odd step we look at the first vertex v in the enumeration of V for which $\varphi(v)$ has not yet been defined. Let U be the set of those of its neighbours u in R for which $\varphi(u)$ has already been defined. This is a finite set. Using (*) for R' , find a vertex $v' \in V'$ that is adjacent in R' to all the vertices in $\varphi(U)$ but to no other vertex in the image of φ (which, so far, is still a finite set). Put $\varphi(v) := v'$.

At even steps in the definition process we do the same thing with the roles of R and R' interchanged: we look at the first vertex v' in the enumeration of V' that does not yet lie in the image of φ , and set $\varphi(v) = v'$ for a vertex v that matches the adjacencies and non-adjacencies of v' among the vertices for which φ (resp. φ^{-1}) has already been defined.

By our minimum choices of v and v' , the bijection gets defined on all of V and all of V' , and it is clearly an isomorphism. \square

Rado graph

The graph R in Theorem 8.3.1 is usually called the *Rado graph*, named after Richard Rado who gave one of its earliest explicit definitions. The method of constructing a bijection in alternating steps, as in the uniqueness part of the proof, is known as the *back-and-forth* technique.

The Rado graph R is unique in another rather fascinating respect. We shall hear more about this in Chapter 11.3, but in a nutshell it is the following. If we generate a countably infinite *random* graph by admitting its pairs of vertices as edges independently with some fixed positive probability $p \in (0, 1)$, then with probability 1 the resulting graph has property $(*)$, and is hence isomorphic to R ! In the context of infinite graphs, the Rado graph is therefore also called *the* (countably infinite) *random graph*.

‘the’
random
graph

As one would expect of a random graph, the Rado graph shows a high degree of uniformity. One aspect of this is its resilience against small changes: the deletion of finitely many vertices or edges, and similar local changes, leave it ‘unchanged’ and result in just another copy of R (Exercise 41).

The following rather extreme aspect of uniformity, however, is still surprising: no matter how we partition the vertex set of R into two parts, at least one of the parts will induce another isomorphic copy of R . Trivial examples aside, the Rado graph is the only countable graph with this property, and hence unique in yet another respect:

Proposition 8.3.2. *The Rado graph is the only countable graph G other than K^{\aleph_0} and $\overline{K^{\aleph_0}}$ such that, no matter how $V(G)$ is partitioned into two parts, one of the parts induces an isomorphic copy of G .*

Proof. We first show that the Rado graph R has the partition property. Let $\{V_1, V_2\}$ be a partition of $V(R)$. If $(*)$ fails in both $R[V_1]$ and $R[V_2]$, say for sets U_1, W_1 and U_2, W_2 , respectively, then $(*)$ fails for $U = U_1 \cup U_2$ and $W = W_1 \cup W_2$ in R , a contradiction.

To show uniqueness, let $G = (V, E)$ be a countable graph with the partition property. Let V_1 be its set of isolated vertices, and V_2 the rest. If $V_1 \neq \emptyset$ then $G \not\cong G[V_2]$, since G has isolated vertices but $G[V_2]$ does not. Hence $G = G[V_1] \simeq K^{\aleph_0}$. Similarly, if G has a vertex adjacent to all other vertices, then $G = K^{\aleph_0}$.

Assume now that G has no isolated vertex and no vertex joined to all other vertices. If G is not the Rado graph then there are sets U, W for which $(*)$ fails in G ; choose these with $|U \cup W|$ minimum. Assume first that $U \neq \emptyset$, and pick $u \in U$. Let V_1 consist of u and all vertices outside $U \cup W$ that are not adjacent to u , and let V_2 contain the remaining vertices. As u is isolated in $G[V_1]$, we have $G \not\cong G[V_1]$ and hence $G \simeq G[V_2]$. By the minimality of $|U \cup W|$, there is a vertex $v \in G[V_2] - U - W$ that is adjacent to every vertex in $U \setminus \{u\}$ and to none in W . But v is also adjacent to u , because it lies in V_2 . So U, W and v satisfy $(*)$ for G , contrary to assumption.

Finally, assume that $U = \emptyset$. Then $W \neq \emptyset$. Pick $w \in W$, and consider the partition $\{V_1, V_2\}$ of V where V_1 consists of w and all its neighbours outside W . As before, $G \not\cong G[V_1]$ and hence $G \cong G[V_2]$. Therefore U and $W \setminus \{w\}$ satisfy $(*)$ in $G[V_2]$, with $v \in V_2 \setminus W$ say, and then U, W, v satisfy $(*)$ in G . \square

Another indication of the high degree of uniformity in the structure of the Rado graph is its large automorphism group. For example, R is easily seen to be *vertex-transitive*: given any two vertices x and y , there is an automorphism of R mapping x to y .

In fact, much more is true: using the back-and-forth technique, one can easily show that the Rado graph is *homogeneous*: every isomorphism between two finite induced subgraphs can be extended to an automorphism of the entire graph (Exercise 42).

*homo-
geneous*

Which other countable graphs are homogeneous? The complete graph K^{\aleph_0} and its complement are again obvious examples. Moreover, for every integer $r \geq 3$ there is a homogeneous K^r -free graph R^r , constructed as follows. Let $R_0^r := K^1$, and let R_{n+1}^r be obtained from R_n^r by joining, for every subgraph $H \not\cong K^{r-1}$ of R_n^r , a new vertex v_H to every vertex in H . Then let $R^r := \bigcup_{n \in \mathbb{N}} R_n^r$. Clearly, as the new vertices v_H of R_{n+1}^r are independent, there is no K^r in R_{n+1}^r if there was none in R_n^r , so $R^r \not\supseteq K^r$ by induction on n . Just like the Rado graph, R^r is clearly universal among the K^r -free countable graphs, and it is clearly homogeneous.

R^r

By the following deep theorem of Lachlan and Woodrow, the countable homogeneous graphs we have seen so far are essentially all:

Theorem 8.3.3. (Lachlan & Woodrow 1980)

Every countably infinite homogeneous graph is one of the following:

- *a disjoint union of complete graphs of the same order, or the complement of such a graph;*
- *the graph R^r or its complement, for some $r \geq 3$;*
- *the Rado graph R .*

To conclude this section, let us return to our original problem: for which graph properties is there a graph that is universal with this property? Most investigations into this problem have addressed it from a more general model-theoretic point of view, and have therefore been based on the strongest of all graph relations, the induced subgraph relation. Unfortunately, most of these results are negative; see the notes.

From a graph-theoretic point of view, it seems more promising to look instead for universal graphs for the weaker subgraph relation, or even the topological minor or minor relation. For example, while there is no universal planar graph for subgraphs or induced subgraphs, there is one for minors:

Theorem 8.3.4. (Diestel & Kühn 1999)

There exists a universal planar graph for the minor relation.

So far, this theorem is the only one of its kind. But it should be possible to find more. For instance: for which graphs X is there a minor-universal graph in the class $\text{Forb}_{\preceq}(X) = \{G \mid X \not\preceq G\}$?

8.4 Connectivity and matching

In this section we look at infinite versions of Menger's theorem and of the matching theorems from Chapter 2. This area of infinite graph theory is one of its best developed fields, with several deep results. One of these, however, stands out among the rest: a version of Menger's theorem that had been conjectured by Erdős and was proved only recently by Aharoni and Berger. The techniques developed for its proof inspired, over the years, much of the theory in this area.

We shall prove this theorem for countable graphs, which will take up most of this section. Although the countable case is much easier, it is still quite hard and will give a good impression of the general proof. We then wind up with an overview of infinite matching theorems and a conjecture conceived in the same spirit.

Recall that Menger's theorem, in its simplest form, says that if A and B are sets of vertices in a finite graph G , not necessarily disjoint, and if $k = k(G, A, B)$ is the minimum number of vertices separating A from B in G , then G contains k disjoint A – B paths. (Clearly, it cannot contain more.) The same holds, and is easily deduced from the finite case, when G is infinite but k is still finite:

Proposition 8.4.1. *Let G be any graph, $k \in \mathbb{N}$, and let A, B be two sets of vertices in G that can be separated by k but no fewer than k vertices. Then G contains k disjoint A – B paths.*

(3.3.1) *Proof.* By assumption, every set of disjoint A – B paths has cardinality at most k . Choose one, \mathcal{P} say, of maximum cardinality. Suppose $|\mathcal{P}| < k$. Then no set X consisting of one vertex from each path in \mathcal{P} separates A from B . For each X , let P_X be an A – B path avoiding X . Let H be the union of $\bigcup \mathcal{P}$ with all these paths P_X . This is a finite graph in which no set of $|\mathcal{P}|$ vertices separates A from B . So $H \subseteq G$ contains more than $|\mathcal{P}|$ paths from A to B by Menger's theorem (3.3.1), which contradicts the choice of \mathcal{P} . \square

When k is infinite, however, the result suddenly becomes trivial. Indeed, let \mathcal{P} be any maximal set of disjoint A – B paths in G . Then the union of all these paths separates A from B , so \mathcal{P} must be infinite. But

then the cardinality of this union is no bigger than $|\mathcal{P}|$. Thus, \mathcal{P} contains $|\mathcal{P}| = |\bigcup \mathcal{P}| \geq k$ disjoint A – B paths, as desired.

Of course, this is no more than a trick played on us by infinite cardinal arithmetic: although, numerically, the A – B separator consisting of all the inner vertices of paths in \mathcal{P} is no bigger than $|\mathcal{P}|$, it uses far more vertices to separate A from B than should be necessary. Or put another way: when our path systems and separators are infinite, their cardinalities alone are no longer a sufficiently fine tool to distinguish carefully chosen ‘small’ separators from unnecessarily large and wasteful ones.

To overcome this problem, Erdős suggested an alternative form of Menger’s theorem, which for finite graphs is clearly equivalent to the standard version. Recall that an A – B separator X is said to lie *on* a set \mathcal{P} of disjoint A – B paths if X consists of a choice of exactly one vertex from each path in \mathcal{P} . The following so-called *Erdős-Menger conjecture*, now a theorem, influenced much of the development of infinite connectivity and matching theory:

*Erdős-
Menger
conjecture*

Theorem 8.4.2. (Aharoni & Berger 2005)

Let G be any graph, and let $A, B \subseteq V(G)$. Then G contains a set \mathcal{P} of disjoint A – B paths and an A – B separator on \mathcal{P} .

The next few pages give a proof of Theorem 8.4.2 for countable G .

Of the three proofs we gave for the finite case of Menger’s theorem, only the last has any chance of being adaptable to the infinite case: the others were by induction on $|\mathcal{P}|$ or on $|G| + \|G\|$, and both these parameters may now be infinite. The third proof, however, looks more promising: recall that, by Lemmas 3.3.2 and 3.3.3, it provided us with a tool to either find a separator on a given system of A – B paths, or to construct another system of A – B paths that covers more vertices in A and in B .

Lemmas 3.3.2 and 3.3.3 (whose proofs work for infinite graphs too) will indeed form a cornerstone of our proof for Theorem 8.4.2. However, it will not do just to apply these lemmas infinitely often. Indeed, although any finite number of applications of Lemma 3.3.2 leaves us with another system of disjoint A – B paths, an infinite number of iterations may leave nothing at all: each edge may be toggled on and off infinitely often by successive alternating paths, so that no ‘limit system’ of A – B paths will be defined. We shall therefore take another tack: starting at A , we grow simultaneously as many disjoint paths towards B as possible.

To make this precise, we need some terminology. Given a set $X \subseteq V(G)$, let us write $G_{X \rightarrow B}$ for the subgraph of G induced by X and all the components of $G - X$ that meet B .

$G_{X \rightarrow B}$

Let $\mathcal{W} = (W_a \mid a \in A)$ be a family of disjoint paths such that every W_a starts in a . We call \mathcal{W} an $A \rightarrow B$ *wave* in G if the set Z of final vertices of paths in \mathcal{W} separates A from B in G . (Note that \mathcal{W} may contain infinite paths, which have no final vertex.) Sometimes, we shall

wave

wish to consider $A \rightarrow B$ waves in subgraphs of G that contain A but not all of B . For this reason we do not formally require that $B \subseteq V(G)$.

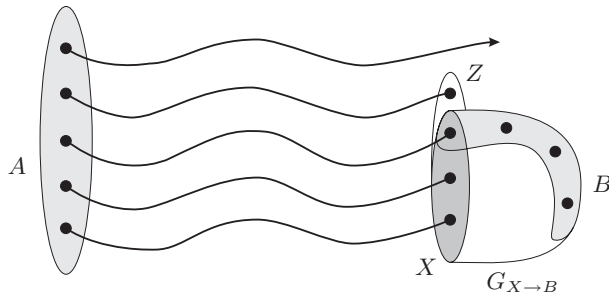


Fig. 8.4.1. A small $A \rightarrow B$ wave W with boundary X

When W is a wave, then the set $X \subseteq Z$ of those vertices in Z that either lie in B or have a neighbour in $G_{Z \rightarrow B} - Z$ is a minimal A – B separator in G ; note that $z \in Z$ lies in X if and only if it can be linked to B by a path that has no vertex other than z on W . We call X the *boundary* of W , and often use (W, X) as shorthand for the wave W together with its boundary X . If all the paths in W are finite and $X = Z$, we call the wave W *large*; otherwise it is *small*. We shall call W *proper* if at least one of the paths in W is non-trivial, or if all its paths are trivial but its boundary is a proper subset of A . Every small wave, for example, is proper. Note that while some $A \rightarrow B$ wave always exists, e.g. the family $(\{a\} \mid a \in A)$ of singleton paths, G need not have a proper $A \rightarrow B$ wave. (For example, if A consists of two vertices of $G = K^{10}$ and B of three other vertices, there is no proper $A \rightarrow B$ wave.)

If (U, X) is an $A \rightarrow B$ wave in G and (V, Y) is an $X \rightarrow B$ wave in $G_{X \rightarrow B}$, then the family $W = U + V$ obtained from U by appending the paths of V (to those paths of U that end in X) is clearly an $A \rightarrow B$ wave in G , with boundary Y . Note that W is large if and only if both V and U are large. W is greater than U in the following sense.

Given two path systems $U = (U_a \mid a \in A)$ and $W = (W_a \mid a \in A)$, write $U \leq W$ if $U_a \subseteq W_a$ for every $a \in A$. Given a chain $(W^i, X^i)_{i \in I}$ of waves in this ordering, with $W^i = (W_a^i \mid a \in A)$ say, let $W^* = (W_a^* \mid a \in A)$ be defined by $W_a^* := \bigcup_{i \in I} W_a^i$. Then W^* is an $A \rightarrow B$ wave: any A – B path is finite but meets every X^i , so at least one of its vertices lies in X^i for arbitrarily large (W^i, X^i) and hence is the final vertex of a path in W^* . Clearly $W^i \leq W^*$ for all $i \in I$; we call W^* the *limit* of the waves W^i .

As every chain of $A \rightarrow B$ waves is bounded above by its limit wave, Zorn's lemma implies that G has a maximal $A \rightarrow B$ wave W ; let X be its boundary. This wave (W, X) forms the first step in our proof for Theorem 8.4.2: if we can now find disjoint paths in $G_{X \rightarrow B}$ linking all

the vertices of X to B , then X will be an A – B separator on these paths preceded by the paths of \mathcal{W} that end in X .

By the maximality of \mathcal{W} , there is no proper $X \rightarrow B$ wave in $G_{X \rightarrow B}$. For our proof it will thus suffice to prove the following (renaming X as A):

Lemma 8.4.3. *If G has no proper $A \rightarrow B$ wave, then G contains a set of disjoint A – B paths linking all of A to B .*

Our approach to the proof of Lemma 8.4.3 is to enumerate the vertices in $A =: \{a_1, a_2, \dots\}$, and to find the required A – B paths $P_n = a_n \dots b_n$ in turn for $n = 1, 2, \dots$. Since our premise in Lemma 8.4.3 is that G has no proper $A \rightarrow B$ wave, we would like to choose P_1 so that $G - P_1$ has no proper $(A \setminus \{a_1\}) \rightarrow B$ wave: this would restore the same premise to $G - P_1$, and we could proceed to find P_2 in $G - P_1$ in the same way.

We shall not be able to choose P_1 just like this, but we shall be able to do something almost as good. We shall construct P_1 so that deleting it (as well as a few more vertices outside A) leaves a graph that has a large maximal $(A \setminus \{a_1\}) \rightarrow B$ wave (\mathcal{W}, A') . We then earmark the paths $W_n = a_n \dots a'_n$ ($n \geq 2$) of this wave as initial segments for the paths P_n . By the maximality of \mathcal{W} , there is no proper $A' \rightarrow B$ wave in $G_{A' \rightarrow B}$. In other words, we have restored our original premise to $G_{A' \rightarrow B}$, and can find there an A' – B path $P'_2 = a'_2 \dots b_2$. Then $P_2 := a_2 W_2 a'_2 P'_2$ is our second path for Lemma 8.4.3, and we continue inductively inside $G_{A' \rightarrow B}$.

Given a set \hat{A} of vertices in G , let us call a vertex $a \notin \hat{A}$ *linkable* for (G, \hat{A}, B) if $G - \hat{A}$ contains an a – B path P and a set $X \supseteq V(P)$ of vertices such that $G - X$ has a large maximal $\hat{A} \rightarrow B$ wave. (The first such a we shall be considering will be a_1 , and \hat{A} will be the set $\{a_2, a_3, \dots\}$.)

Lemma 8.4.4. *Let $a^* \in A$ and $\hat{A} := A \setminus \{a^*\}$, and assume that G has no proper $A \rightarrow B$ wave. Then a^* is linkable for (G, \hat{A}, B) .*

Proof of Lemma 8.4.3 (assuming Lemma 8.4.4). Let G be as in Lemma 8.4.3, i.e. assume that G has no proper $A \rightarrow B$ wave. We construct subgraphs G_1, G_2, \dots of G satisfying the following statement (Fig. 8.4.2):

G_n contains a set $A^n = \{a^n_n, a^n_{n+1}, a^n_{n+2}, \dots\}$ of distinct vertices such that G_n has no proper $A^n \rightarrow B$ wave. In G there are disjoint paths P_i ($i < n$) and W^n_i ($i \geq n$) starting at a_i . The P_i are disjoint from G_n and end in B . The W^n_i end in a^n_i and are otherwise disjoint from G_n . (*)

Clearly, the paths P_1, P_2, \dots will satisfy Lemma 8.4.3.

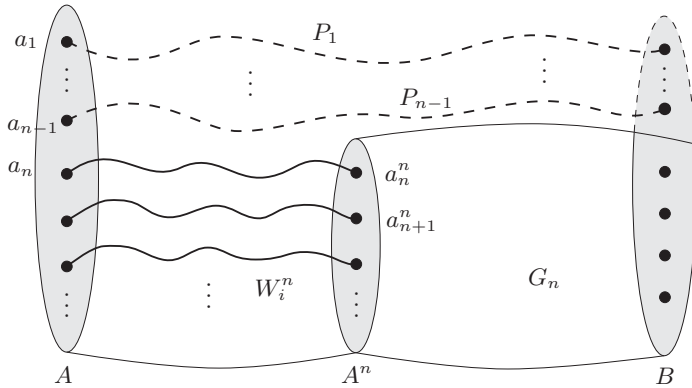


Fig. 8.4.2. G_n has no proper $A^n \rightarrow B$ wave

Let $G_1 := G$, and put $a_i^1 := a_i$ and $W_i^1 := \{a_i\}$ for all $i \geq 1$. Since by assumption G has no proper $A \rightarrow B$ wave, these definitions satisfy $(*)$ for $n = 1$. Suppose now that $(*)$ has been satisfied for n . Put $\hat{A}^n := A^n \setminus \{a_n^n\}$. By Lemma 8.4.4 applied to G_n , we can find in $G_n - \hat{A}^n$ an $a_n^n - B$ path P and a set $X_n \supseteq V(P)$ such that $G_n - X_n$ has a large maximal $\hat{A}^n \rightarrow B$ wave (\mathcal{W}, A^{n+1}) . Let P_n be the path $W_n^n \cup P$. For $i \geq n + 1$, let W_i^{n+1} be W_i^n followed by the path of \mathcal{W} starting at a_i^n , and call its last vertex a_i^{n+1} . By the maximality of \mathcal{W} there is no proper $A^{n+1} \rightarrow B$ wave in $G_{n+1} := (G_n - X_n)_{A^{n+1} \rightarrow B}$, so $(*)$ is satisfied for $n + 1$. \square

To complete our proof of Theorem 8.4.2, it remains to prove Lemma 8.4.4. For this, we need another lemma:

Lemma 8.4.5. *Let x be a vertex in $G - A$. If G has no proper $A \rightarrow B$ wave but $G - x$ does, then every $A \rightarrow B$ wave in $G - x$ is large.*

(3.3.2) *Proof.* Suppose $G - x$ has a small $A \rightarrow B$ wave (\mathcal{W}, X) . Put $B' := X \cup \{x\}$, and let \mathcal{P} denote the set of $A - X$ paths in \mathcal{W} (Fig. 8.4.3). If G contains an $A - B'$ separator S on \mathcal{P} , then replacing in \mathcal{W} every $P \in \mathcal{P}$

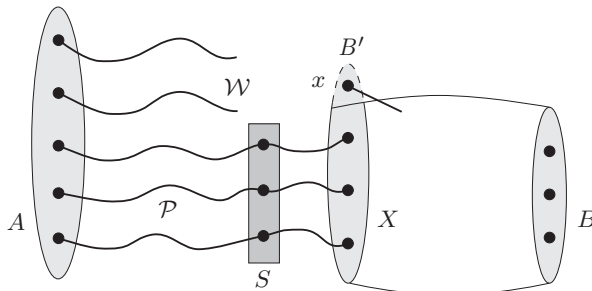


Fig. 8.4.3. A hypothetical small $A \rightarrow B$ wave in $G - x$

with its initial segment ending in S we obtain a small (and hence proper) $A \rightarrow B$ wave in G , which by assumption does not exist. By Lemmas 3.3.3 and 3.3.2, therefore, G contains a set \mathcal{P}' of disjoint $A-B'$ paths exceeding \mathcal{P} . The set of last vertices of these paths contains X properly, and hence must be all of $B' = X \cup \{x\}$. But B' separates A from B in G , so we can turn \mathcal{P}' into an $A \rightarrow B$ wave in G by adding as singleton paths any vertices of A it does not cover. As x lies on \mathcal{P}' but not in A , this is a proper wave, which by assumption does not exist. \square

Proof of Lemma 8.4.4. We inductively construct trees $T_0 \subseteq T_1 \subseteq \dots$ in $G - (\hat{A} \cup B)$ and path systems $\mathcal{W}_0 \leq \mathcal{W}_1 \leq \dots$ in G so that each \mathcal{W}_n is a large maximal $\hat{A} \rightarrow B$ wave in $G - T_n$.

Let $\mathcal{W}_0 := (\{a\} \mid a \in \hat{A})$. Clearly, \mathcal{W}_0 is an $\hat{A} \rightarrow B$ wave in $G - a^*$, and it is large and maximal: if not, then $G - a^*$ has a proper $\hat{A} \rightarrow B$ wave, and adding the trivial path $\{a^*\}$ to this wave turns it into a proper $A \rightarrow B$ wave (which by assumption does not exist). If $a^* \in B$, the existence of \mathcal{W}_0 makes a^* linkable for (G, \hat{A}, B) . So we assume that $a^* \notin B$. Now $T_0 := \{a^*\}$ and \mathcal{W}_0 are as desired.

Suppose now that T_n and \mathcal{W}_n have been defined, and let A_n denote the set of last vertices of the paths in \mathcal{W}_n . Since \mathcal{W}_n is large, A_n is its boundary, and since \mathcal{W}_n is maximal, $G_n := (G - T_n)_{A_n \rightarrow B}$ has no proper $A_n \rightarrow B$ wave (Fig. 8.4.4).

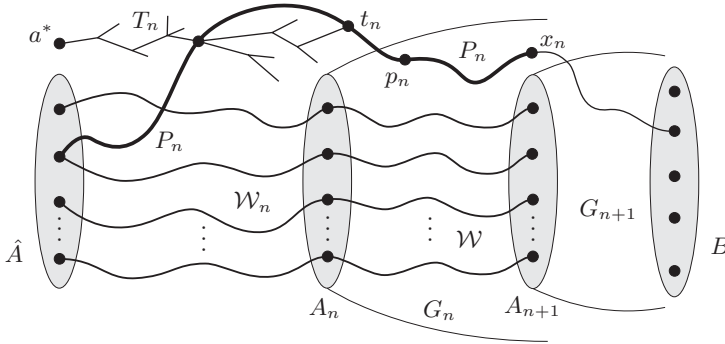


Fig. 8.4.4. As \mathcal{W}_n is maximal, G_n has no proper $A_n \rightarrow B$ wave

Note that A_n does not separate A from B in G : if it did, then $\mathcal{W}_n \cup \{a^*\}$ would be a small $A \rightarrow B$ wave in G , which does not exist. Hence, $G - A_n$ contains an $A-B$ path P , which meets T_n because (\mathcal{W}_n, A_n) is a wave in $G - T_n$. Let P_n be such a path P , chosen so that its vertex p_n following its last vertex t_n in T_n is chosen minimal in some fixed enumeration of $V(G)$. Note that $p_n P_n \subseteq G_n - A_n$, by definition of G_n .

Now $P'_n = a^* T_n t_n P_n$ is an a^*-B path in $G - \hat{A} - A^n$. If $G_n - p_n P_n$ has no proper $A_n \rightarrow B$ wave, then \mathcal{W}_n is large and maximal not only in

$G - T_n$ but also in $G - T_n - p_n P_n$, and a^* is linkable for (G, \hat{A}, B) with $a^* \rightarrow B$ path P'_n and $X = V(T_n \cup p_n P_n)$. We may therefore assume that $G_n - p_n P_n$ has a proper $A_n \rightarrow B$ wave.

Let x_n be the first vertex on $p_n P_n$ such that $G_n - p_n P_n x_n$ has a proper $A_n \rightarrow B$ wave. Then $G'_n := G_n - p_n P_n x_n$ has no proper $A_n \rightarrow B$ wave but $G'_n - x_n$ does, so by Lemma 8.4.5 every $A_n \rightarrow B$ wave in $G'_n - x_n = G_n - p_n P_n x_n$ is large. Let \mathcal{W} be a maximal such wave, put $\mathcal{W}_{n+1} := \mathcal{W}_n + \mathcal{W}$, and let $T_{n+1} := T_n \cup t_n P_n x_n$. Then \mathcal{W}_{n+1} is a large maximal $\hat{A} \rightarrow B$ wave in $G - T_{n+1}$. If $x_n \in B$, then T_{n+1} contains a path linking a^* to B , which satisfies the lemma with \mathcal{W}_{n+1} and $X = V(T_{n+1})$. We may therefore assume that $x_n \notin B$, giving $T_{n+1} \subseteq G - (\hat{A} \cup B)$ as required.

Put $T^* := \bigcup_{n \in \mathbb{N}} T_n$. Then the \mathcal{W}_n are $\hat{A} \rightarrow B$ waves in $G - T^*$; let (\mathcal{W}^*, A^*) be their limit. Our aim is to show that A^* separates A from B not only in $G - T^*$ but even in G : then $(\mathcal{W}^* \cup \{a^*\}, A^*)$ is a small $A \rightarrow B$ wave in G , a contradiction.

Suppose there exists an $A \rightarrow B$ path Q in $G - A^*$. Let t be its last vertex in T^* . Since T^* does not meet B , there is a vertex p following t on Q . Since T^* contains every p_n but not p , the path $P = a^* T^* t Q$ was never chosen as P_n . Now let n be large enough that $t \in T_n$, and that p precedes p_n in our fixed enumeration of $V(G)$. The fact that P was not chosen as P_n then means that its portion pQ outside T_n meets A_n , say in a vertex q . Now $q \notin A^*$ by the choice of Q . Let W be the path in \mathcal{W}_n that joins \hat{A} to q ; this path too avoids A^* . But then WqQ contains an $\hat{A} \rightarrow B$ path in $G - T^*$ avoiding A^* , which contradicts the definition of A^* . \square

The proof of Theorem 8.4.2 for countable G is now complete.

Turning now to matching, let us begin with a simple problem that is intrinsically infinite. Given two sets A, B and injective functions $A \rightarrow B$ and $B \rightarrow A$, is there necessarily also a bijection between A and B ? Indeed there is—this is the famous Cantor-Bernstein theorem from elementary set theory. Recast in terms of matchings, the proof becomes very simple:

Proposition 8.4.6. *Let G be a bipartite graph, with bipartition $\{A, B\}$ say. If G contains a matching of A and a matching of B , then G has a 1-factor.*

Proof. Let H be the multigraph on $V(G)$ whose edge set is the disjoint union of the two matchings. (Thus, any edge that lies in both matchings becomes a double edge in H .) Every vertex in H has degree 1 or 2. In fact, it is easy to check that every component of H is an even cycle or an infinite path. Picking every other edge from each component, we obtain a 1-factor of G . \square

The corresponding path problem in non-bipartite graphs, with sets of disjoint A – B paths instead of matchings, is less trivial. Let us say that a set \mathcal{P} of paths in G *covers* a set U of vertices if every vertex in U is an endvertex of a path in \mathcal{P} .

covers

Theorem 8.4.7. (Pym 1969)

Let G be a graph, and let $A, B \subseteq V(G)$. Suppose that G contains two sets of disjoint A – B paths, one covering A and one covering B . Then G contains a set of disjoint A – B paths covering $A \cup B$.

Some hints for a proof of Theorem 8.4.7 are included with Exercise 52.

Next, let us see how the standard matching theorems for finite graphs—König, Hall, Tutte, Gallai-Edmonds—extend to infinite graphs. For locally finite graphs, they all have straightforward extensions by compactness; see Exercises 14–16. But there are also very satisfactory extensions to graphs of arbitrary cardinality. Their proofs form a coherent body of theory and are much deeper, so we shall only be able to state those results and point out how some of them are related. But, as with Menger’s theorem, the statements themselves are interesting too: finding the ‘right’ restatement of a given finite result to make a substantial infinite theorem is by no means easy, and most of them were found only as the theory itself developed over the years.

Let us start with bipartite graphs. The following Erdős-Menger-type extension of König’s theorem (2.1.1) is now a corollary of Theorem 8.4.2:

Theorem 8.4.8. (Aharoni 1984)

Every bipartite graph has a matching, M say, and a vertex cover of its edge set that consists of exactly one vertex from every edge in M .

What about an infinite version of the marriage theorem (2.1.2)? The finite theorem says that a matching exists as soon as every subset S of the first partition class has enough neighbours in the second. But how do we measure ‘enough’ in an infinite graph? Just as in Menger’s theorem, comparing cardinalities is not enough (Exercise 15).

However, there is a neat way of rephrasing the marriage condition for a finite graph without appealing to cardinalities. Call a subset X of one partition class *matchable* to a subset Y of the other if the subgraph spanned by X and Y contains a matching of X . Now if S is *minimal* with $|S| > |N(S)|$, then S is ‘larger’ than $N(S)$ in the sense that S is not matchable to $N(S)$ but $N(S)$ is matchable to S —by the marriage theorem! (Indeed, by the minimality of S and the marriage theorem, any $S' \subseteq S$ with $|S'| = |S| - 1$ can be matched to $N(S)$. As $|S'| = |S| - 1 \geq |N(S)|$, this matching covers $N(S)$.) Thus, if there is any obstruction S to a perfect matching of the type $|S| > |N(S)|$, there is also one where

matchable

S is larger than $N(S)$ in this other sense: that S is not matchable to $N(S)$ but $N(S)$ is matchable to S .

Rewriting the marriage condition in this way does indeed yield an infinite version of Hall's theorem, which follows from Theorem 8.4.8 just as the marriage theorem follows from König's theorem:

Corollary 8.4.9. *A bipartite graph with bipartition $\{A, B\}$ contains a matching of A unless there is a set $S \subseteq A$ such that S is not matchable to $N(S)$ but $N(S)$ is matchable to S .*

Proof. Consider a matching M and a cover U as in Theorem 8.4.8. Then $U \cap B \supseteq N(A \setminus U)$ is matchable to $A \setminus U$, by the edges of M . And if $A \setminus U$ is matchable to $N(A \setminus U)$, then adding this matching to the edges of M incident with $A \cap U$ yields a matching of A . \square

Applied to a finite graph, Corollary 8.4.9 implies the marriage theorem: if $N(S)$ is matchable to S but not conversely, then clearly $|S| > |N(S)|$.

partial
matching

Let us now turn to non-bipartite graphs. If a finite graph has a 1-factor, then the set of vertices covered by any *partial matching*—one that leaves some vertices unmatched—can be increased by an augmenting path, an alternating path whose first and last vertex are unmatched (Ex. 1, Ch. 2). In an infinite graph we no longer insist that augmenting paths be finite, as long as they have a first vertex. Then, starting at any unmatched vertex with an edge of the 1-factor that we are assuming to exist, we can likewise find a unique maximal alternating path that will either be a ray or end at another unmatched vertex. Switching edges along this path we can then improve our current matching to increase the set of matched vertices, just as in a finite graph.

augmenting
path

The existence of an inaugmentable partial matching, therefore, is an obvious obstruction to the existence of a 1-factor. The following theorem asserts that this obstruction is the only one:

Theorem 8.4.10. (Steffens 1977)

A countable graph has a 1-factor if and only if for every partial matching there exists an augmenting path.

Unlike its finite counterpart, Theorem 8.4.10 is far from trivial: augmenting a given matching 'blindly' need not lead to a well-defined matching at limit steps, since a given edge may get toggled on and off infinitely often (in which case its status will be undefined at the limit—example?). We therefore cannot simply find the desired 1-factor inductively.

In fact, Theorem 8.4.10 does not extend to uncountable graphs (Exercise 55). However, from the obstruction of inaugmentable partial matchings one can derive a Tutte-type condition that does extend.

Given a set S of vertices in a graph G , let us write \mathcal{C}'_{G-S} for the set of factor-critical components of $G - S$, and G'_S for the bipartite graph with vertex set $S \cup \mathcal{C}'_{G-S}$ and edge set $\{sC \mid \exists c \in C: sc \in E(G)\}$.

 \mathcal{C}'_{G-S} G'_S

Theorem 8.4.11. (Aharoni 1988)

A graph G has a 1-factor if and only if, for every set $S \subseteq V(G)$, the set \mathcal{C}'_{G-S} is matchable to S in G'_S .

Applied to a finite graph, Theorem 8.4.11 implies Tutte's 1-factor theorem (2.2.1): if \mathcal{C}'_{G-S} is not matchable to S in G'_S , then by the marriage theorem there is a subset S' of S that sends edges to more than $|S'|$ components in \mathcal{C}'_{G-S} that are also components of $G - S'$, and these components are odd because they are factor-critical.

Theorems 8.4.8 and 8.4.11 also imply an infinite version of the Gallai-Edmonds theorem (2.2.3):

Corollary 8.4.12. *Every graph $G = (V, E)$ has a set S of vertices that is matchable to \mathcal{C}'_{G-S} in G'_S and such that every component of $G - S$ not in \mathcal{C}'_{G-S} has a 1-factor. Given any such set S , the graph G has a 1-factor if and only if \mathcal{C}'_{G-S} is matchable to S in G'_S .*

Proof. Given a pair (S, M) where $S \subseteq V$ and M is a matching of S in G'_S , and given another such pair (S', M') , write $(S, M) \leq (S', M')$ if

$$S \subseteq S' \subseteq V \setminus \bigcup \{V(C) \mid C \in \mathcal{C}'_{G-S}\}$$

and $M \subseteq M'$. Since $\mathcal{C}'_{G-S} \subseteq \mathcal{C}'_{G-S'}$ for any such S and S' , Zorn's lemma implies that there is a maximal such pair (S, M) .

 S, M

For the first statement, we have to show that every component C of $G - S$ that is not in \mathcal{C}'_{G-S} has a 1-factor. If it does not, then by Theorem 8.4.11 there is a set $T \subseteq V(C)$ such that \mathcal{C}'_{C-T} is not matchable to T in C'_T . By Corollary 8.4.9, this means that \mathcal{C}'_{C-T} has a subset \mathcal{C} that is not matchable in C'_T to the set $T' \subseteq T$ of its neighbours, while T' is matchable to \mathcal{C} ; let M' be such a matching. Then $(S, M) < (S \cup T', M \cup M')$, contradicting the maximality of (S, M) .

Of the second statement, only the backward implication is non-trivial. Our assumptions now are that \mathcal{C}'_{G-S} is matchable to S in G'_S and vice versa (by the choice of S), so Proposition 8.4.6 yields that G'_S has a 1-factor. This defines a matching of S in G that picks one vertex x_C from every component $C \in \mathcal{C}'_{G-S}$ and leaves the other components of $G - S$ untouched. Adding to this matching a 1-factor of $C - x_C$ for every $C \in \mathcal{C}'_{G-S}$ and a 1-factor of every other component of $G - S$, we obtain the desired 1-factor of G . \square

Infinite matching theory may seem rather mature and complete as it stands, but there are still fascinating unsolved problems in the Erdős-Menger spirit concerning related discrete structures, such as posets or hypergraphs. We conclude with one about graphs.

*strongly
perfect*

Call an infinite graph G *perfect* if every induced subgraph $H \subseteq G$ has a complete subgraph K of order $\chi(H)$, and *strongly perfect* if K can always be chosen so that it meets every colour class of some $\chi(H)$ -colouring of H . (Exercise 58 gives an example of a perfect graph that is not strongly perfect.) Call G *weakly perfect* if the chromatic number of every induced subgraph $H \subseteq G$ is at most the supremum of the orders of its complete subgraphs.

*weakly
perfect*

Conjecture. (Aharoni & Korman 1993)

Every weakly perfect graph without infinite independent sets of vertices is strongly perfect.

8.5 The topological end space

In this last section we shall develop a deeper understanding of the global structure of infinite graphs, especially locally finite ones, that can be attained only by studying their ends. This structure is intrinsically topological, but no more than the most basic concepts of point-set topology will be needed.

$|G|$

Our starting point will be to make precise the intuitive idea that the ends of a graph are the ‘points at infinity’ to which its rays converge. To do so, we shall define a topological space $|G|$ associated with a graph $G = (V, E, \Omega)$ and its ends.⁸ By considering topological versions of paths, cycles and spanning trees in this space, we shall then be able to extend to infinite graphs some parts of finite graph theory that would not otherwise have infinite counterparts (see the notes for more examples). Thus, the ends of an infinite graph turn out to be more than a curious new phenomenon: they form an integral part of the picture, without which it cannot be properly understood.

(u, v)

To build the space $|G|$ formally, we start with the set $V \cup \Omega$. For every edge $e = uv$ we add a set $\dot{e} = (u, v)$ of continuum many points, making these sets \dot{e} disjoint from each other and from $V \cup \Omega$. We then choose for each e some fixed bijection between \dot{e} and the real interval $(0, 1)$, and extend this bijection to one between $[u, v] := \{u\} \cup \dot{e} \cup \{v\}$ and $[0, 1]$. This bijection defines a metric on $[u, v]$; we call $[u, v]$ a *topological edge* with *inner points* $x \in \dot{e}$. Given any $F \subseteq E$ we write $\dot{F} := \bigcup \{\dot{e} \mid e \in F\}$.

$[u, v]$

\dot{F}

⁸ The notation of $|G|$ comes from topology and clashes with our notation for the order of G . But there is little danger of confusion, so we keep both.

When we speak of a ‘graph’ $H \subseteq G$, we shall often also mean its corresponding point set $V(H) \cup \mathring{E}(H)$.

Having thus defined the point set of $|G|$, let us choose a basis of open sets to define its topology. For every edge uv , declare as open all subsets of (u, v) that correspond, by our fixed bijection between (u, v) and $(0, 1)$, to an open set in $(0, 1)$. For every vertex u and $\epsilon > 0$, declare as open the ‘open star around u of radius ϵ ’, that is, the set of all points on edges $[u, v]$ at distance less than ϵ from u , measured individually for each edge in its metric inherited from $[0, 1]$. Finally, for every end ω and every finite set $S \subseteq V$, there is a unique component $C(S, \omega)$ of $G - S$ that contains a ray from ω . Let $\Omega(S, \omega) := \{\omega' \in \Omega \mid C(S, \omega') = C(S, \omega)\}$. For every $\epsilon > 0$, write $\mathring{E}_\epsilon(S, \omega)$ for the set of all inner points of $S - C(S, \omega)$ edges at distance less than ϵ from their endpoint in $C(S, \omega)$. Then declare as open all sets of the form

$$\hat{C}_\epsilon(S, \omega) := C(S, \omega) \cup \Omega(S, \omega) \cup \mathring{E}_\epsilon(S, \omega). \quad \hat{C}_\epsilon(S, \omega)$$

This completes the definition of $|G|$, whose open sets are the unions of the sets we explicitly chose as open above.

Any subsets of $|G|$ we consider, including those that are ‘graphs’ in their own right (i.e., unions of vertices and topological edges of G), will carry the subspace topology in $|G|$. Such sets may contain ends of G , quite independently of whether they contain any rays from such ends: they are just subsets of the point set $|G|$.⁹ A *standard* subspace of $|G|$ is one that contains every edge (including its endvertices) of which it contains an inner point.

*standard
subspace*

The *closure* of a set $X \subseteq |G|$ will be denoted by \overline{X} . For example, $\overline{V} = V \cup \Omega$ (because every neighbourhood of an end contains a vertex), and the closure of a ray is obtained by adding its end. More generally, if $X \subseteq V$ is the set of teeth of a comb then \overline{X} contains the end of its spine, while conversely for every end $\omega \in \overline{X}$ and every ray $R \in \omega$ there is a comb with spine R and teeth in X (Exercise 59). In particular, the closure of the subgraph $C(S, \omega)$ considered above is the set $C(S, \omega) \cup \Omega(S, \omega)$.

closure \overline{X}

By definition, $|G|$ is always Hausdorff. When G is connected and locally finite, then $|G|$ is also compact:¹⁰

Proposition 8.5.1. *If G is connected and locally finite, then $|G|$ is a compact Hausdorff space.*

Proof. Let \mathcal{O} be an open cover of $|G|$; we show that \mathcal{O} has a finite subcover. Pick a vertex $v_0 \in G$, write D_n for the (finite) set of vertices at distance n from v_0 , and put $S_n := D_0 \cup \dots \cup D_{n-1}$. For every $v \in D_n$, let $C(v)$ denote the component of $G - S_n$ containing v , and let $\hat{C}(v)$ be

(8.1.2)

⁹ Except in Exercise 62, we never consider the ends of subgraphs as such.

¹⁰ Topologists call $|G|$ the *Freudenthal compactification* of G .

its closure together with all inner points of $C(v)$ – S_n edges. Then $G[S_n]$ and these $\hat{C}(v)$ together partition $|G|$.

We wish to prove that, for some n , each of the sets $\hat{C}(v)$ with $v \in D_n$ is contained in some $O(v) \in \mathcal{O}$. For then we can take a finite subcover of \mathcal{O} for $G[S_n]$ (which is compact, being a finite union of edges and vertices), and add to it these finitely many sets $O(v)$ to obtain the desired finite subcover for $|G|$.

Suppose there is no such n . Then for each n the set V_n of vertices $v \in D_n$ such that no set from \mathcal{O} contains $\hat{C}(v)$ is non-empty. Moreover, for every neighbour $u \in D_{n-1}$ of $v \in V_n$ we have $C(v) \subseteq C(u)$ because $S_{n-1} \subseteq S_n$, and hence $u \in V_{n-1}$; let $f(v)$ be such a vertex u . By the infinity lemma (8.1.2) there is a ray $R = v_0 v_1 \dots$ with $v_n \in V_n$ for all n . Let ω be its end, and let $O \in \mathcal{O}$ contain ω . Since O is open, it contains a basic open neighbourhood of ω : there exist a finite set $S \subseteq V$ and $\epsilon > 0$ such that $\hat{C}_\epsilon(S, \omega) \subseteq O$. Now choose n large enough that S_n contains S and all its neighbours. Then $\hat{C}(v_n)$ lies inside a component of $G - S$. As $C(v_n)$ contains $v_n R \in \omega$, this component must be $C(S, \omega)$. Thus

$$\hat{C}(v_n) \subseteq C(S, \omega) \subseteq O \in \mathcal{O},$$

contradicting the fact that $v_n \in V_n$. □

If G has a vertex of infinite degree then $|G|$ cannot be compact. (Why not?) But $\Omega(G)$ can be compact; see Exercise 61 for when it is.

What else can we say about the space $|G|$ in general? For example, is it metrizable? Using a normal spanning tree T of G , it is indeed not difficult to define a metric on $|G|$ that induces its topology. But not every connected graph has a normal spanning tree, and it is not easy to determine which graphs do. Surprisingly, though, it is possible conversely to deduce the existence of a normal spanning tree just from the assumption that the subspace $V \cup \Omega$ of $|G|$ is metric. Thus whenever $|G|$ is metrizable, a natural metric can be made visible in this simple structural way:

Theorem 8.5.2. *For a connected graph G , the space $|G|$ is metrizable if and only if G has a normal spanning tree.*

The proof of Theorem 8.5.2 is indicated in Exercises 30 and 63.

Our next aim is to review, or newly define, some topological notions of paths and connectedness, of cycles, and of spanning trees. By substituting these topological notions with respect to $|G|$ for the corresponding graph-theoretical notions with respect to G , one can extend to locally finite graphs a number of theorems about paths, cycles and spanning trees in finite graphs that would not otherwise extend. We shall do this, as a case in point, for the tree-packing theorem of Nash-Williams and

Tutte (Theorem 2.4.1); references for more such results are given in the notes.

Let X be an arbitrary Hausdorff space. (Later, this will be a subspace of $|G|$.) X is (*topologically*) *connected* if it is not a union of two disjoint non-empty open subsets. If we think of two points of X as equivalent if X has a connected subspace containing both, we have an equivalence relation whose classes are the (*connected*) *components* of X . These are the maximal connected subspaces of X . Components are always closed, but if X has infinitely many components they need not be open.

X
connected

component

We shall need the following lemma; see the notes for a reference.

Lemma 8.5.3. *If X is compact and A_1, A_2 are distinct components of X , then X is a union of disjoint open sets X_1, X_2 such that $A_1 \subseteq X_1$ and $A_2 \subseteq X_2$.*

An *arc* in X is a homeomorphic image in X of the real unit interval $[0, 1]$; it *links* the images of 0 and 1, which are its *endpoints*. Being linked by an arc is also an equivalence relation on X (since every x - y arc A has a first point p on any y - z arc B , because B is closed, so ApB is an x - z arc); the equivalence classes are the *arc-components* of X . If there is only one arc-component, then X is *arc-connected*. Since $[0, 1]$ is connected, arc-connectedness implies connectedness. The converse implication is false in general, even for spaces $X \subseteq |G|$ with G locally finite. But it holds in an important special case:

arc

arc-
component

arc-
connected

Lemma 8.5.4. *If G is a locally finite graph, then every closed connected subspace of $|G|$ is arc-connected.*

The proof of Lemma 8.5.4 is not easy; see the notes for a reference.

Every finite path in G defines an arc in $|G|$ in an obvious way. Similarly, every ray is an arc linking its starting vertex to its end, and a double ray in G forms an arc in $|G|$ together with the two ends of its tails, if these ends are distinct. Consider an end ω in a standard subspace X of $|G|$, and $k \in \mathbb{N} \cup \{\infty\}$. If k is the maximum number of arcs in X that have ω as their common endpoint and are otherwise disjoint, then k is the (*topological*) *vertex-degree* of ω in X . The (*topological*) *edge-degree* of ω in X is defined analogously, using edge-disjoint arcs. In analogy to Theorem 8.2.5 one can show that these maxima are always attained, so every end of G that lies in X has a topological vertex- and edge-degree there. For $X = |G|$ and G locally finite, the (topological) end degrees in X coincide with the combinatorial end degrees defined earlier.

end degrees
in subspaces

Unlike finite paths, arcs can jump across a vertex partition without containing an edge from the corresponding cut, provided the cut is infinite:

Lemma 8.5.5. *Let G be connected and locally finite, $\{X, Y\}$ a partition of $V(G)$, and $F := E(X, Y)$.*

- (i) *F is finite if and only if $\overline{X} \cap \overline{Y} = \emptyset$.*
- (ii) *If F is finite, there is no arc in $|G| \setminus \overset{\circ}{F}$ with one endpoint in X and the other in Y .*
- (iii) *If F is infinite and X and Y are both connected in G , there is such an arc.*

(8.2.2) *Proof.* (i) Suppose first that F is infinite. Since G is locally finite, the set X' of endvertices of F in X is also infinite. By the star-comb lemma (8.2.2), there is a comb in G with teeth in X' ; let ω be the end of its spine. Then every basic open neighbourhood $\hat{C}_\epsilon(S, \omega)$ of ω meets X' infinitely and hence also meets Y , giving $\omega \in \overline{X} \cap \overline{Y}$.

Suppose now that F is finite. Let S be the set of vertices incident with edges in F . Then S is finite and separates X from Y . Since every basic open set of the form $\hat{C}_\epsilon(S, \omega)$ misses X or Y , no end ω lies in the closure of both.

(ii) Clearly $|G| \setminus \overset{\circ}{F} = \overline{G[X]} \cup \overline{G[Y]}$, and by (i) this union is disjoint. Hence no connected subset of $|G| \setminus \overset{\circ}{F}$ can meet both X and Y , but arcs are continuous images of $[0, 1]$ and hence connected.

(iii) By (i), there is an end $\omega \in \overline{X} \cap \overline{Y}$. Apply the star-comb lemma in $G[X]$ to any sequence of vertices in X converging to ω ; this yields a comb whose spine R lies in ω . Similarly, there is a comb in $G[Y]$ whose spine R' lies in ω . Now $R \cup \{\omega\} \cup R'$ is the desired arc. \square

circle

A *circle* in a topological space is a homeomorphic image of the unit circle $S^1 \subseteq \mathbb{R}^2$. For example, if G is the 2-way infinite ladder shown in Figure 8.1.3, and we delete all its rungs (the vertical edges), what remains is a disjoint union D of two double rays; the closure of D in $|G|$, obtained by adding the two ends of G , is a circle. Similarly, the double ray ‘around the outside’ of the 1-way ladder forms a circle together with the unique end of that ladder.

A more adventurous example of a circle is shown in Figure 8.5.1. Let G be the graph obtained from the binary tree T_2 by joining for every finite 0–1 sequence ℓ the vertices $\ell 01$ and $\ell 10$ by a new edge e_ℓ . Together with all the ends of G , the double rays $D_\ell \ni e_\ell$ shown in the figure form an arc A in $|G|$, whose union with the bottom double ray D is a circle in $|G|$ (Exercise 69). Note that no two of the double rays in A are consecutive: between any two there lies a third. This is why end degrees in subspaces are defined in terms of arcs rather than rays, so that the ends in a circle can always have degree 2 in it. And indeed they do (Exercise 70):

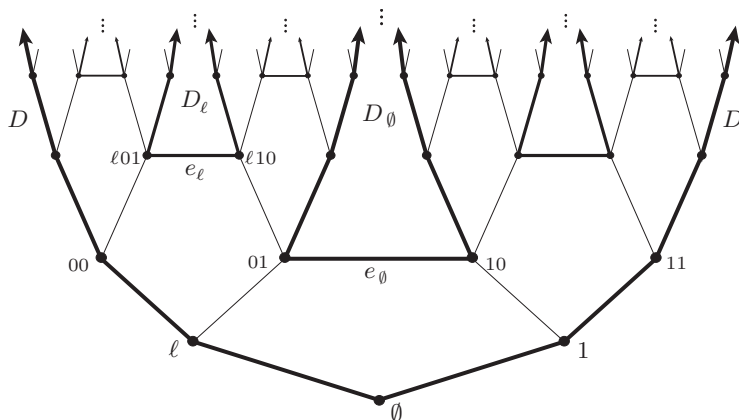


Fig. 8.5.1. A circle containing uncountably many ends

Lemma 8.5.6. *Let G be locally finite. A closed standard subspace C of $|G|$ is a circle in $|G|$ if and only if C is connected, every vertex in C is incident with exactly two edges in C , and every end in C has vertex-degree 2 (equivalently: edge-degree 2) in C .*

It is not hard to show that every circle C in a space $|G|$ is a standard subspace; the set D of edges it contains will be called its *circuit*. Then C is the closure of the point set $\bigcup D$, as every neighbourhood in C of a vertex or end meets an edge, which must then be contained in C and hence lie in D . In particular, there are no circles consisting only of ends, and every circle is uniquely determined by its circuit.

A *topological spanning tree* of G is an arc-connected standard subspace of $|G|$ that contains every vertex and every end but contains no circle. Clearly, such a subspace X must be closed. With respect to the addition or deletion of edges, it is both minimally arc-connected and maximally ‘acirclic’. As with ordinary trees, one can show that every two points of X are joined by a unique arc in X . Thus, adding a new edge e to X creates a unique circle in $X \cup e$; its edges form the *fundamental circuit* C_e of e with respect to X . Similarly, for every edge $e \subseteq X$ the space $X \setminus \dot{e}$ has exactly two arc-components; the set of edges between these is the *fundamental cut* D_e . If G is locally finite, then its fundamental cuts are finite (Exercise 74).

One might expect that the closure \overline{T} of an ordinary spanning tree T of G is always a topological spanning tree of $|G|$. However, this can fail in two ways: if T has a vertex of infinite degree then \overline{T} may fail to be arc-connected (although it will be topologically connected, because T is); if T is locally finite, then \overline{T} will be arc-connected but may contain a circle (Figure 8.5.2). On the other hand, a subgraph whose closure is a topological spanning tree may well be disconnected: the vertical rays

circuit

topological
spanning
tree

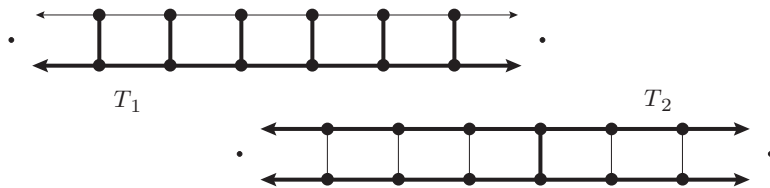


Fig. 8.5.2. \overline{T}_1 is a topological spanning tree, but \overline{T}_2 contains three circles

in the $\mathbb{N} \times \mathbb{N}$ grid, for example, form a topological spanning tree of the grid together with its unique end.

In general, there seems to be no canonical way to construct topological spanning trees, and it is unknown whether every connected graph has one. Countable connected graphs, however, do have topological spanning trees, by Theorem 8.2.4:

Lemma 8.5.7. *The closure of any normal spanning tree is a topological spanning tree.*

Proof. Let T be a normal spanning tree of G . By Lemma 8.2.3, every end ω of G contains a normal ray R of T . Then $R \cup \{\omega\}$ is an arc linking ω to the root of T , so \overline{T} is arc-connected.

It remains to check that \overline{T} contains no circle. Suppose it does, and let A be the u - v arc obtained from that circle by deleting the inner points of an edge $e = uv$ it contains. Clearly, $e \in T$. Assume that $u < v$ in the tree-order of T , let T_u and T_v denote the components of $T - e$ containing u and v , and notice that $V(T_v)$ is the up-closure $[v]$ of v in T .

Now let $S := [u]$. By Lemma 1.5.5 (ii), $[v]$ is the vertex set of a component C of $G - S$. Thus, $V(C) = V(T_v)$ and $V(G - C) = V(T_u)$, so the set $E(C, S)$ of edges between these sets contains no edge of A . But \overline{C} and $\overline{G - C}$ partition $|G| \setminus \mathring{E}(C, S)$ into two open sets.¹¹ As $A \subseteq |G| \setminus \mathring{E}(C, S)$, this contradicts the fact that A is topologically connected. \square

We now extend the notion of the cycle space to locally finite infinite graphs G , based on their (possibly infinite) circuits.

thin Call a family $(D_i)_{i \in I}$ of subsets of $E(G)$ *thin* if no edge lies in D_i
sum for infinitely many i . Let the *sum* $\sum_{i \in I} D_i$ of this family be the set
of all edges that lie in D_i for an odd number of indices i . Now define
the (topological) cycle space $\mathcal{C}(G)$ of G as the subspace of its edge space
topological cycle space $\mathcal{E}(G)$ consisting of all sums of (thin families of) circuits. (Note that $\mathcal{C}(G)$
is closed under addition: just combine the two thin families into one.)
Clearly, this definition of $\mathcal{C}(G)$ agrees with that from Chapter 1.9 when
 G is finite.

¹¹ Open in the subspace topology: add $\mathring{E}(C, S)$ to obtain open sets in $|G|$.

We say that a given set \mathcal{Z} of circuits *generates* $\mathcal{C}(G)$ if every element of $\mathcal{C}(G)$ is a sum of elements of \mathcal{Z} . For example, the cycle space of the ladder in Figure 8.1.3 can be generated by all its squares (the 4-element circuits), or by the infinite circuit consisting of all horizontal edges and all squares but one. Similarly, the ‘wild’ circuit of Figure 8.5.1 is the sum of all the finite face boundaries in that graph.

generates

The following two theorems summarize how the properties of the cycle spaces of finite graphs, familiar from Chapter 1, extend to locally finite graphs with topological cycle spaces.

Theorem 8.5.8. (Diestel & Kühn 2004)

Let $G = (V, E, \Omega)$ be a locally finite connected graph.

- (i) $\mathcal{C}(G)$ contains precisely those subsets of E that meet every finite cut in an even number of edges.
- (ii) Every element of $\mathcal{C}(G)$ is a disjoint sum of circuits.
- (iii) The fundamental circuits of any topological spanning tree of G generate $\mathcal{C}(G)$.

While the proofs of parts (i) and (iii) of Theorem 8.5.8 are straightforward, part (ii) is not that easy. This is because it is no longer straightforward to isolate a single circuit from a given element of $\mathcal{C}(G)$. For example, we know that the ‘wild’ circuit of the graph in Figure 8.5.1 must lie in its cycle space, since it is clearly the sum of the finite circuits bounding a face. But in order to construct a ‘decomposition’ of this element of $\mathcal{C}(G)$ into ‘disjoint circuits’, the proof of (ii) has to, somehow, construct this circuit without appealing to the special structure of the graph. Our proof below circumvents these difficulties by appealing to our unproved Lemma 8.5.4 that closed connected subsets of $|G|$ are arc-connected, and to the unproved topological Lemma 8.5.3.

Proof of Theorem 8.5.8. (i) Let $D \in \mathcal{C}(G)$ be given, and consider a finite cut F . By definition, D is a sum of a thin family of circuits. Only finitely many of these can meet F , so it suffices to show that every circuit meets F evenly.

(1.5.5)
(8.2.4)

To prove this, consider a circle C in $|G|$. As F is a finite cut, any arc in $|G|$ that links the two sides of the corresponding vertex partition contains an edge from F , by Lemma 8.5.5(ii). Hence every arc on C between two consecutive edges from F links these at their endvertices on the same side of F , which implies that C contains an even number of edges from F .

Conversely, let D be any set of edges that meets every finite cut evenly. Let T be a normal spanning tree of G (Theorem 8.2.4). We claim that

$$D = \sum_{e \in D \setminus E(T)} C_e, \quad (*)$$

where C_e denotes the fundamental circuit of e with respect to T . To prove this, consider the edges f of G separately. If $f \notin T$, then clearly $f \in D$ if and only if f lies in the sum in $(*)$, since C_f is the unique fundamental circuit containing f . Suppose now that $f \in T$. Then f lies in precisely those C_e for which e lies in the fundamental cut D_f of f . Thus all we need to show is that D_f is finite: then $D \cap D_f$ is even by assumption, so $f \in D$ if and only if an odd number of other edges $e \in D_f$ lie in D , which is the case if and only if f lies in the sum in $(*)$. (In particular, the sum is one over a thin family, and hence well-defined.)

To show that D_f is finite, assume that $f = xy$ with $x < y$ in the tree-order of T . Then the up-closure $\lfloor y \rfloor$ of y in T is one of the two components of $T - f$, and by Lemma 1.5.5 it spans a component of $G - \lceil x \rceil$. Hence every edge in D_f has one endvertex in $\lfloor y \rfloor$ and the other in $\lceil x \rceil$. As $\lceil x \rceil$ is finite and G is locally finite, this means that there are only finitely many such edges.

(ii) Let $D \in \mathcal{C}(G)$ be given. Consider a maximal set of disjoint circuits contained in D , and let Z be their union. Clearly $Z \in \mathcal{C}(G)$, and hence $Z' := D - Z \in \mathcal{C}(G)$. We wish to show that $Z' = \emptyset$.

Suppose not. Let $e = uv$ be an edge in Z' and put

$$X := (V \cup \Omega \cup \bigcup Z') \setminus e.$$

Clearly, X is a closed in $|G|$, and hence is a compact subspace (Proposition 8.5.1). Let us show that u and v lie in different components of X . If they lie in the same component, A say, then A is closed in X (being a component) and hence in $|G|$, so A is arc-connected by Lemma 8.5.4. But any u - v arc in A forms a circle with e that contradicts the maximality of Z . Thus, u and v lie in different components of X .

By Lemma 8.5.3, X is a union of disjoint open subsets $X_u \ni u$ and $X_v \ni v$. Put $V_u := X_u \cap V$ and $V_v := X_v \cap V$. As X_u and X_v are complements in X , they are closed (as well as open) in X and hence closed in $|G|$, so $\overline{V_u} \subseteq X_u$ and $\overline{V_v} \subseteq X_v$. In particular, $\overline{V_u} \cap \overline{V_v} = \emptyset$, so by Lemma 8.5.5 (i) the cut $F := E(V_u, V_v)$ of G is finite. Moreover, $F \cap Z' = \{e\}$, since every other edge of Z' lies in X , and hence in X_u or in X_v . As $Z' \in \mathcal{C}(G)$, this contradicts (i).

(iii) In our proof of (i) we already proved the most important case of (iii), where the topological spanning tree in question is the closure of a normal spanning tree. The proof for arbitrary topological spanning trees is the same, except for the proof that all their fundamental cuts are finite (Exercise 74). \square

Corollary 8.5.9. $\mathcal{C}(G)$ is generated by finite circuits, and is closed under infinite (thin) sums.

Proof. By Theorem 8.2.4, G has a normal spanning tree, T say. By Lemma 8.5.7, its closure \bar{T} in $|G|$ is a topological spanning tree. The fundamental circuits of \bar{T} coincide with those of T , and are therefore finite. By Theorem 8.5.8 (iii), they generate $\mathcal{C}(G)$. (8.2.4)

Let $\sum_{i \in I} D_i$ be a sum of elements of $\mathcal{C}(G)$. By Theorem 8.5.8 (ii), each D_i is a disjoint union of circuits. Together, these form a thin family, whose sum equals $\sum_{i \in I} D_i$ and lies in $\mathcal{C}(G)$. \square

To complete this section, we apply our new notions to extend the tree-packing theorem of Nash-Williams and Tutte (2.4.1) to locally finite graphs. Note that all our definitions extend naturally to multigraphs.

Theorem 8.5.10. *The following statements are equivalent for all $k \in \mathbb{N}$ and locally finite multigraphs G :* k
 G

- (i) G has k edge-disjoint topological spanning trees.
- (ii) For every finite partition of $V(G)$, into ℓ sets say, G has at least $k(\ell - 1)$ cross-edges.

We begin our proof of Theorem 8.5.10 with a compactness extension of the finite theorem, which will give us a slightly weaker statement at the limit. Following Tutte, let us call a spanning submultigraph H of G *semiconnected* in G if every finite cut of G contains an edge of H . semi-
connected

Lemma 8.5.11. *If for every finite partition of $V(G)$, into ℓ sets say, G has at least $k(\ell - 1)$ cross-edges, then G has k edge-disjoint semiconnected spanning subgraphs.*

Proof. Pick an enumeration v_0, v_1, \dots of $V(G)$. For every $n \in \mathbb{N}$ let G_n be the finite multigraph obtained from G by contracting every component of $G - \{v_0, \dots, v_n\}$ to a vertex, deleting any loops but no parallel edges that arise in the contraction. Then $G[v_0, \dots, v_n]$ is an induced submultigraph of G_n . Let \mathcal{V}_n denote the set of all k -tuples (H_n^1, \dots, H_n^k) of edge-disjoint connected spanning subgraphs of G_n . (8.1.2)

Since every partition P of $V(G_n)$ induces a partition of $V(G)$, since G has enough cross-edges for that partition, and since all these cross-edges are also cross-edges of P , Theorem 2.4.1 implies that $\mathcal{V}_n \neq \emptyset$. Since every $(H_n^1, \dots, H_n^k) \in \mathcal{V}_n$ induces an element $(H_{n-1}^1, \dots, H_{n-1}^k)$ of \mathcal{V}_{n-1} , the infinity lemma (8.1.2), yields a sequence $(H_n^1, \dots, H_n^k)_{n \in \mathbb{N}}$ of k -tuples, one from each \mathcal{V}_n , with a limit (H^1, \dots, H^k) defined by the nested unions

$$H^i := \bigcup_{n \in \mathbb{N}} H_n^i[v_0, \dots, v_n].$$

These H^i are edge-disjoint for distinct i (because the H_n^i are), but they need not be connected. To show that they are semiconnected in G ,

consider a finite cut F of G . Choose n large enough that all the end-vertices of edges in F are among v_0, \dots, v_n . Then F is also a cut of G_n . Now consider the k -tuple (H_n^1, \dots, H_n^k) which the infinity lemma picked from \mathcal{V}_n . Each of these H_n^i is a connected spanning subgraph of G_n , so it contains an edge from F . But H_n^i agrees with H^i on $\{v_0, \dots, v_n\}$, so H^i too contains this edge from F . \square

At first glance, the notion of semiconnectedness appears to be somewhat ad-hoc: it summarizes what happens to be left of the connectedness of the graphs H_n^i at their limit H^i —and this, no doubt, is why Tutte introduced it. In our context, however, it acquires an unexpected natural meaning:

Lemma 8.5.12. *A spanning subgraph $H \subseteq G$ is semiconnected in G if and only if its closure \overline{H} in $|G|$ is topologically connected.*

Proof. If \overline{H} is disconnected, it is contained in the union of two closed subsets O_1, O_2 of $|G|$ that both meet \overline{H} and satisfy $O_1 \cap O_2 \cap \overline{H} = \emptyset$. Since \overline{H} is a standard subspace containing $V(G)$, the sets O_i partition $V(G)$ into two non-empty sets X_1, X_2 . Then

$$\overline{X_1} \cap \overline{X_2} \subseteq O_1 \cap O_2 \cap \Omega(G) \subseteq O_1 \cap O_2 \cap \overline{H} = \emptyset.$$

By Lemma 8.5.5 (i), this implies that G has only finitely many X_1 – X_2 edges. As edges are connected, none of them can lie in H . Hence, H is not semiconnected.

The converse implication is straightforward (and not needed in our proof of Theorem 8.5.10): a finite cut of G containing no edge of H defines a partition of \overline{H} into non-empty open subsets, showing that \overline{H} is disconnected. \square

Lemma 8.5.13. *Every closed, connected, standard subspace X of $|G|$ that contains $V(G)$ also contains a topological spanning tree of G .*

Proof. By Lemma 8.5.4, X is arc-connected. Since X contains all vertices, G cannot be disconnected, so its local finiteness implies that it is countable. Let e_0, e_1, \dots be an enumeration of the edges in X .

We now delete these edges one by one, keeping X arc-connected. Starting with $X_0 := X$, we define $X_{n+1} := X_n \setminus e_n$ if this keeps X_{n+1} arc-connected; if not, we put $X_{n+1} := X_n$. Finally, we put $T := \bigcap_{n \in \mathbb{N}} X_n$.

Clearly, T is closed, contains every vertex and every end of G , but contains no circle: any circle in T would contain an edge, which should have got deleted. To show that T is arc-connected, it suffices by Lemmas 8.5.4 and 8.5.12 to check that every finite cut of G contains an edge from T . By Lemma 8.5.5 (ii), the edges in such a cut could not all be deleted, so one of them lies in T . \square

Proof of Theorem 8.5.10. The implication (ii)→(i) follows from our three lemmas. For (i)→(ii), let G have edge-disjoint topological spanning trees T_1, \dots, T_k , and consider a partition P of $V(G)$ into ℓ sets. If there are infinitely many cross-edges, there is nothing to show; so we assume there are only finitely many. For each $i \in \{1, \dots, k\}$, let T'_i be the multigraph of order ℓ which the edges of T_i induce on P .

To establish that G has at least $k(\ell - 1)$ cross-edges, we show that the graphs T'_i are connected. If not, then some T'_i has a vertex partition crossed by no edge of T_i . This partition induces a cut of G that contains no edge of T_i . By our assumption that G has only finitely many cross-edges, this cut is finite. By Lemma 8.5.5 (ii), this contradicts the arc-connectedness of T_i . \square

Exercises

1. Show that a connected graph is countable if all its vertices have countable degrees.
2. Given countably many sequences $\sigma^i = s_1^i, s_2^i, \dots$ ($i \in \mathbb{N}$) of natural numbers, find one sequence $\sigma = s_1, s_2, \dots$ that beats every σ^i eventually, i.e. such that for every i there exists an $n(i)$ such that $s_n > s_n^i$ for all $n \geq n(i)$.
3. Can a countable set have uncountably many subsets whose intersections have finitely bounded size?
4. Let T be an infinite rooted tree. Show that every ray in T has an increasing tail, that is, a tail whose sequence of vertices increases in the tree-order associated with T and its root.
5. Let G be an infinite graph and $A, B \subseteq V(G)$. Show that if no finite set of vertices separates A from B in G , then G contains an infinite set of disjoint A – B paths.
6. In Proposition 8.1.1, the existence of a spanning tree was proved using Zorn's lemma 'from below', to find a maximal acyclic subgraph. For finite graphs, one can also use induction 'from above', to find a minimal spanning connected subgraph. What happens if we apply Zorn's lemma 'from above' to find such a subgraph?
7. Show that for every $k \in \mathbb{N}$ there exists an infinitely connected graph of girth at least k .
8. Construct, for any given $k \in \mathbb{N}$, a planar k -connected graph. Can you construct one whose girth is also at least k ? Can you construct an infinitely connected planar graph?

- 9.⁻ Theorem 8.1.3 implies that there exists an $\mathbb{N} \rightarrow \mathbb{N}$ function f_χ such that, for every $k \in \mathbb{N}$, every infinite graph of chromatic number at least $f_\chi(k)$ has a finite subgraph of chromatic number at least k . (Namely, let f_χ be the identity on \mathbb{N} .) Are there similar functions f_δ and f_κ for the minimum degree and connectivity?
10. Prove Theorem 8.1.3 for countable graphs using the fact that, in this case, the topological space X defined in the second proof of the theorem is sequentially compact. (Thus, every infinite sequence of points in X has a convergent subsequence: there is an $x \in X$ such that every neighbourhood of x contains a tail of the subsequence.)
- 11.⁺ Show that, given $k \in \mathbb{N}$ and an edge e in a graph G , there are only finitely many bonds in G that consist of exactly k edges and contain e .
- 12.⁻ Extend Theorem 2.4.4 to infinite graphs.
13. Rephrase Gallai's cycle-cocycle partition theorem (Ex. 35, Ch. 1) in terms of degrees, and extend the equivalent version to locally finite graphs.
14. Prove Theorem 8.4.8 for locally finite graphs. Does your proof extend to arbitrary countable graphs?
15. Extend the marriage theorem to locally finite graphs, but show that it fails for countable graphs with infinite degrees.
- 16.⁺ Show that a locally finite graph G has a 1-factor if and only if, for every finite set $S \subseteq V(G)$, the graph $G - S$ has at most $|S|$ odd (finite) components. Find a counterexample that is not locally finite.
- 17.⁺ Extend Kuratowski's theorem to countable graphs.
- 18.⁻ A vertex $v \in G$ is said to *dominate* an end ω of G if any of the following three assertions holds; show that they are equivalent.
 - (i) For some ray $R \in \omega$ there is an infinite v - R fan in G .
 - (ii) For every ray $R \in \omega$ there is an infinite v - R fan in G .
 - (iii) No finite subset of $V(G - v)$ separates v from a ray in ω .
19. Show that a graph G contains a TK^{\aleph_0} if and only if some end of G is dominated by infinitely many vertices.
20. Construct a countable graph with uncountably many thick ends.
21. Show that a countable tree has uncountably many ends if and only if it contains a subdivision of the binary tree T_2 .
22. A graph $G = (V, E)$ is called *bounded* if for every vertex labelling $\ell: V \rightarrow \mathbb{N}$ there exists a function $f: \mathbb{N} \rightarrow \mathbb{N}$ that exceeds the labelling along any ray in G eventually. (Formally: for every ray $v_1 v_2 \dots$ in G there exists an n_0 such that $f(n) > \ell(v_n)$ for every $n > n_0$.) Prove the following assertions:
 - (i) The ray is bounded.
 - (ii) Every locally finite connected graph is bounded.

- (iii)⁺ A countable tree is bounded if and only if it contains no subdivision of the \aleph_0 -regular tree T_{\aleph_0} .
- 23.⁺ Let T be a tree with root r , and let \leq denote the tree-order on $V(T)$ associated with T and r . Show that T contains no subdivision of the \aleph_1 -regular tree T_{\aleph_1} if and only if T has an ordinal labelling $t \mapsto o(t)$ such that $o(t) \geq o(t')$ whenever $t < t'$ but no more than countably many vertices of T have the same label.
24. Show that a locally finite connected vertex-transitive graph has exactly 0, 1, 2 or infinitely many ends.
- 25.⁺ Show that the automorphisms of a graph $G = (V, E)$ act naturally on its ends, i.e., that every automorphism $\sigma: V \rightarrow V$ can be extended to a map $\sigma: \Omega(G) \rightarrow \Omega(G)$ such that $\sigma(R) \in \sigma(\omega)$ whenever R is a ray in an end ω . Prove that, if G is connected, every automorphism σ of G fixes a finite set of vertices or an end. If σ fixes no finite set of vertices, can it fix more than one end? More than two?
- 26.⁻ Show that a locally finite spanning tree of a graph G contains a ray from every end of G .
27. A ray in a graph *follows* another ray if the two have infinitely many vertices in common. Show that if T is a normal spanning tree of G then every ray of G follows a unique normal ray of T .
28. Show that the following assertions are equivalent for connected countable graphs G .
- (i) G has a locally finite spanning tree.
 - (ii) G has a locally finite normal spanning tree.
 - (iii) Every normal spanning tree of G is locally finite.
 - (iv) For no finite separator $X \subseteq V(G)$ does $G - X$ have infinitely many components.
29. Use the previous exercise to show that every (countable) planar 3-connected graph has a locally finite spanning tree.
30. Let G be a connected graph. Call a set $U \subseteq V(G)$ *dispersed* if every ray in G can be separated from U by a finite set of vertices. (In the topology of Section 8.5, these are precisely the closed subsets of $V(G)$.)
- (i) Prove Jung's theorem that G has a normal spanning tree if and only if $V(G)$ is a countable union of dispersed sets.
 - (ii) Deduce that if G has a normal spanning tree then so does every connected minor of G .
- 31.⁻ Use Exercise 21 to prove that a countable graph with uncountably many ends has continuum many ends.
- 32.⁺ Show that the vertices of any infinite connected locally finite graph can be enumerated in such a way that every vertex is adjacent to some later vertex.

33. (i) Prove that if a given end of a graph contains k disjoint rays for every $k \in \mathbb{N}$ then it contains infinitely many disjoint rays.
 (ii) Prove that if a given end of a graph contains k edge-disjoint rays for every $k \in \mathbb{N}$ then it contains infinitely many edge-disjoint rays.
- 34.⁺ Prove that if a graph contains k disjoint double rays for every $k \in \mathbb{N}$ then it contains infinitely many disjoint double rays.
35. Show that, in the ubiquity conjecture, the host graphs G considered can be assumed to be locally finite too.
36. Show that the modified comb below is not ubiquitous with respect to the subgraph relation. Does it become ubiquitous if we delete its 3-star on the left?



37. Show that if a graph contains infinitely many distinct cycles then it contains infinitely many edge-disjoint cycles.
38. Imitate the proof of Theorem 8.2.6 to find a function $f: \mathbb{N} \rightarrow \mathbb{N}$ such that whenever an end ω of a graph G contains $f(k)$ disjoint rays there is a $k \times \mathbb{N}$ grid in G whose rays all belong to ω .
39. Show that there is no universal locally finite connected graph for the subgraph relation.
40. Construct a universal locally finite connected graph for the minor relation. Is there one for the topological minor relation?
- 41.⁻ Show that each of the following operations performed on the Rado graph R leaves a graph isomorphic to R :
- (i) taking the complement, i.e. changing all edges into non-edges and vice versa;
 - (ii) deleting finitely many vertices;
 - (iii) changing finitely many edges into non-edges or vice versa;
 - (iv) changing all the edges between a finite vertex set $X \subseteq V(R)$ and its complement $V(R) \setminus X$ into non-edges, and vice versa.
- 42.⁻ Prove that the Rado graph is homogeneous.
43. Show that a homogeneous countable graph is determined uniquely, up to isomorphism, by the class of (the isomorphism types of) its finite subgraphs.
44. Recall that subgraphs H_1, H_2, \dots of a graph G are said to *partition* G if their edge sets form a partition of $E(G)$. Show that the Rado graph can be partitioned into any given countable set of countable locally finite graphs, as long as each of them contains at least one edge.

- 45.⁻ A linear order is called *dense* if between any two elements there lies a third.
- (i) Find, or construct, a countable dense linear order that has neither a maximal nor a minimal element.
 - (ii) Show that this order is unique, i.e. that every two such orders are order-isomorphic. (Definition?)
 - (iii) Show that this ordering is universal among the countable linear orders. Is it homogeneous? (Supply appropriate definitions.)
46. Given a bijection f between \mathbb{N} and $[\mathbb{N}]^{<\omega}$, let G_f be the graph on \mathbb{N} in which $u, v \in \mathbb{N}$ are adjacent if $u \in f(v)$ or vice versa. Prove that all such graphs G_f are isomorphic.
47. (for set theorists) Show that, given any countable model of set theory, the graph whose vertices are the sets and in which two sets are adjacent if and only if one contains the other as an element, is the Rado graph.
48. Let G be a locally finite graph. Let us say that a finite set S of vertices *separates* two ends ω and ω' if $C(S, \omega) \neq C(S, \omega')$. Use Proposition 8.4.1 to show that if ω can be separated from ω' by $k \in \mathbb{N}$ but no fewer vertices, then G contains k disjoint double rays each with one tail in ω and one in ω' . Is the same true for all graphs that are not locally finite?
- 49.⁺ Prove the following more structural version of Exercise 33 (i). Let ω be an end of a countable graph G . Show that either G contains a TK^{\aleph_0} with all its rays in ω , or there are disjoint finite sets S_0, S_1, S_2, \dots such that $|S_1| \leq |S_2| \leq \dots$ and, with $C_i := C(S_0 \cup S_i, \omega)$, we have for all $i < j$ that $C_i \supseteq C_j$ and $G_i := G[S_i \cup C_i]$ contains $|S_i|$ disjoint S_i - S_{i+1} paths.
50. Construct an example of a small limit of large waves.
- 51.⁺ Prove Theorem 8.4.2 for trees.
- 52.⁺ Prove Pym's theorem (8.4.7).
53. (i)⁻ Prove the naive extension of Dilworth's theorem to arbitrary infinite posets P : if P has no antichain of order $k \in \mathbb{N}$, then P can be partitioned into fewer than k chains. (A proof for countable P will do.)
- (ii)⁻ Find a poset that has no infinite antichain and no partition into finitely many chains.
- (iii) For posets without infinite chains, deduce from Theorem 8.4.8 the following Erdős-Menger-type extension of Dilworth's theorem: every such poset has a partition \mathcal{C} into chains such that some antichain meets all the chains in \mathcal{C} .
54. Let G be a countable graph in which for every partial matching there is an augmenting path. Let M be any matching. Is there a sequence, possibly transfinite, of augmenting paths (each for the then current matching) that turns M into a 1-factor?
55. Find an uncountable graph in which every partial matching admits an augmenting path but which has no 1-factor.

56. Construct a locally finite factor-critical graph (or prove that none exists).
- 57.⁻ Let G be a countable graph whose finite subgraphs are all perfect. Show that G is weakly perfect but not necessarily perfect.
- 58.⁺ Let G be the incomparability graph of the binary tree. (Thus, $V(G) = V(T_2)$, and two vertices are adjacent if and only if they are incomparable in the tree-order of T_2 .) Show that G is perfect but not strongly perfect.
59. Let G be a graph, $X \subseteq V(G)$, and $R \in \omega \in \Omega(G)$. Show that G contains a comb with spine R and teeth in X if and only if $\omega \in \overline{X}$.
60. Give an independent proof of Proposition 8.5.1 using sequential compactness and the infinity lemma.
- 61.⁺ Let G be a connected countable graph that is not locally finite. Show that $|G|$ is not compact, but that $\Omega(G)$ is compact if and only if for every finite set $S \subseteq V(G)$ only finitely many components of $G - S$ contain a ray.
62. Given graphs $H \subseteq G$, let $\eta: \Omega(H) \rightarrow \Omega(G)$ assign to every end of H the unique end of G containing it as a subset (of rays). For the following questions, assume that H is connected and $V(H) = V(G)$.
- (i) Show that η need not be injective. Must it be surjective?
 - (ii) Investigate how η relates the subspace $\Omega(H)$ of $|H|$ to its image in $|G|$. Is η always continuous? Is it open? Do the answers to these questions change if η is known to be injective?
 - (iii) A spanning tree is called *end-faithful* if η is bijective, and *topologically end-faithful* if η is a homeomorphism. Show that every connected countable graph has a topologically end-faithful spanning tree.
- 63.⁺ Let G be a connected graph. Assuming that G has a normal spanning tree, define a metric on $|G|$ that induces its usual topology. Conversely, use Jung's theorem of Exercise 30 to show that if $V \cup \Omega \subseteq |G|$ is metrizable then G has a normal spanning tree.
- 64.⁺ (for topologists) In a locally compact, connected, and locally connected Hausdorff space X , consider sequences $U_1 \supseteq U_2 \supseteq \dots$ of open, non-empty, connected subsets with compact frontiers such that $\bigcap_{i \in \mathbb{N}} \overline{U_i} = \emptyset$. Call such a sequence *equivalent* to another such sequence if every set of one sequence contains some set of the other, and vice versa. Note that this is indeed an equivalence relation, and call its classes the *Freudenthal ends* of X . Now add these to the space X , and define a natural topology on the extended space \hat{X} that makes it homeomorphic to $|X|$ if X is a graph, by a homeomorphism that is the identity on X .
65. Let F be a set of edges in a locally finite graph G , and let $A := \overline{\bigcup F}$ be its closure in $|G|$. Show that F is a circuit if and only if, for every two edges $e, e' \in F$, the set $A \setminus \hat{e}$ is connected but $A \setminus (\hat{e} \cup \hat{e}')$ is disconnected in $|G|$.

66. Does every infinite locally finite 2-connected graph contain an infinite circuit? Does it contain an infinite bond?
67. Show that the union of all the edges contained in an arc or circle C in $|G|$ is dense in C .
68. Let T be a spanning tree of a graph G . Note that \overline{T} is a connected subset of $|G|$. Without using Lemma 8.5.4, show that if T is locally finite then \overline{T} is arc-connected. Find an example where \overline{T} is not arc-connected.
69. Prove that the circle shown in Figure 8.5.1 is really a circle, by exhibiting a homeomorphism with S^1 .
70. Deduce Lemma 8.5.6 from Lemma 8.5.4.
71. Let G be a connected locally finite graph. Show that the following assertions are equivalent for a spanning subgraph T of G :
 - (i) \overline{T} is a topological spanning tree of $|G|$;
 - (ii) T is edge-maximal such that \overline{T} contains no circle;
 - (iii) T is edge-minimal with \overline{T} arc-connected.
- 72.⁻ Observe that a topological spanning tree need not be homeomorphic to a tree. Is it homeomorphic to the space $|T|$ for a suitable tree T ?
73. Show that connected graphs with only one end have topological spanning trees.
- 74.⁺ Let G be a locally finite graph and X a standard subspace of $|G|$. Prove that arc-components A of X are closed in X . Deduce that the fundamental cuts of any topological spanning tree of G are finite.
75. To show that Theorem 3.2.3 does not generalize to infinite graphs with the ‘finite’ cycle space as defined in Chapter 1.9, construct a 3-connected locally finite planar graph with a separating cycle that is not a finite sum of non-separating induced cycles. Can you find an example where even infinite sums of finite non-separating induced cycles do not generate all separating cycles?
- 76.⁻ As a converse to Theorem 8.5.8 (iii), show that the fundamental circuits of an ordinary spanning tree T of a locally finite graph G do not generate $\mathcal{C}(G)$ unless \overline{T} is a topological spanning tree.
77. Prove that the edge set of a countable graph G can be partitioned into finite circuits if G has no odd cut. Where does your argument break down if G is uncountable?
78. Explain why Theorem 8.5.8 (ii) is needed in the proof of Corollary 8.5.9: can’t we just combine the constituent sums of circuits for the D_i (from our assumption that $D_i \in \mathcal{C}(G)$) into one big family? If not, can you still prove the same statement without appealing to Theorem 8.5.8 (ii)?

- 79.⁺ Call a continuous (but not necessarily injective) map $\sigma: S^1 \rightarrow |G|$ a *topological Euler tour* of G if every inner point of an edge of G is the image of exactly one point of S^1 . (Thus, every edge is traversed exactly once, and in a ‘straight’ manner.) Use Theorem 8.5.8 (ii) to show that G admits a topological Euler tour if and only if G is connected and $E(G) \in \mathcal{C}(G)$.
- 80.⁺ An *open Euler tour* in an infinite graph G is a 2-way infinite walk $\dots e_{-1}v_0e_0\dots$ that contains every edge of G exactly once. Show that G contains an open Euler tour if and only if G is countable, G is connected, every vertex has even or infinite degree, and any finite cut $F = E(V_1, V_2)$ with both V_1 and V_2 infinite is odd.

Notes

There is no comprehensive monograph on infinite graph theory, but over time several surveys have been published. A relatively wide-ranging collection of survey articles can be found in R. Diestel (ed.), *Directions in Infinite Graph Theory and Combinatorics*, North-Holland 1992. (This has been reprinted as Volume 95 of the journal *Discrete Mathematics*.) Some of the articles there address purely graph-theoretic aspects of infinite graphs, while others point to connections with other fields in mathematics such as differential geometry, topological groups, or logic.

A survey of infinite graph theory as a whole was given by C. Thomassen, *Infinite graphs*, in (L.W. Beineke & R.J. Wilson, eds.) *Selected Topics in Graph Theory 2*, Academic Press 1983. This also treats a number of aspects of infinite graph theory not considered in our chapter here, including problems of Erdős concerning infinite chromatic number, infinite Ramsey theory (also known as *partition calculus*), and reconstruction. The first two of these topics receive much attention also in A. Hajnal’s chapter of the *Handbook of Combinatorics* (R.L. Graham, M. Grötschel & L. Lovász, eds.), North-Holland 1995, which has a strong set-theoretical flavour. (See the end of these notes for more references in this direction.) A specific survey on reconstruction by Nash-Williams can be found in the *Directions* volume cited above. A relatively recent collection of various unsolved problems is offered in R. Halin, *Miscellaneous problems on infinite graphs*, *J. Graph Theory* **35** (2000), 128–151.

A good general reference for infinite graphs (as well as finite) is R. Halin, *Graphentheorie* (2nd ed.), Wissenschaftliche Buchgesellschaft 1989. A more specific monograph on the theory of *simplicial decompositions* (see Chapter 12) is R. Diestel, *Graph Decompositions*, Oxford University Press 1990. Chapter 12.4 closes with a few theorems about forbidden minors in infinite graphs.

Infinite graph theory has a number of interesting individual results which, as yet, stand essentially by themselves. One such is a theorem of A. Huck, F. Niedermeyer and S. Shelah, *Large κ -preserving sets in infinite graphs*, *J. Graph Theory* **18** (1994), 413–426, which says that every infinitely connected graph G has a set S of $|G|$ vertices such that $\kappa(G - S') = \kappa(G)$ for every $S' \subseteq S$. Another is Halin’s *bounded graph conjecture*, which characterizes the bounded graphs by four forbidden substructures. (See Exercise 22 (iii) for

the definition of ‘bounded’ and the tree case of the conjecture.) A proof can be found in R. Diestel & I.B. Leader, A proof of the bounded graph conjecture, *Invent. math.* **108** (1992), 131–162.

König’s infinity lemma, or *König’s lemma* for short, is as old as the first-ever book on graph theory, which includes it: D. König, *Theorie der endlichen und unendlichen Graphen*, Akademische Verlagsgesellschaft, Leipzig 1936. In addition to this and Tychonoff’s theorem, compactness proofs can also come in the following two guises (see Hajnal’s *Handbook* chapter): as applications of Rado’s *selection lemma*, or of Gödel’s *compactness theorem* from first-order logic. Both are logically equivalent to Tychonoff’s theorem; the choice of which to use is more a matter of familiarity with one terminology or the other than of any material importance.

Theorem 8.1.3 is due to N. G. de Bruijn and P. Erdős, A colour problem for infinite graphs and a problem in the theory of relations, *Indag. Math.* **13** (1951), 371–373. Unlike for the chromatic number, a bound on the colouring number of all finite subgraphs does not extend to the whole graph by compactness. P. Erdős & A. Hajnal, On the chromatic number of graphs and set systems, *Acta Math. Acad. Sci. Hung.* **17** (1966), 61–99, proved that if every finite subgraph of G has colouring number at most k then G has colouring number at most $2k - 2$, and showed that this is best possible.

The unfriendly partition conjecture is one of the best-known open problems in infinite graph theory, but there are few results. E.C. Milner and S. Shelah, Graphs with no unfriendly partitions, in (A. Baker, B. Bollobás & A. Hajnal, eds.), *A tribute to Paul Erdős*, Cambridge University Press 1990, construct an uncountable counterexample, but show that every graph has an unfriendly partition into three classes. (The original conjecture, which they attribute to R. Cowan and W. Emerson (unpublished), appears to have asserted for every graph the existence of a vertex partition into any given finite number of classes such that every vertex has at least as many neighbours in other classes as in its own.) Some positive results for bipartitions were obtained by R. Aharoni, E.C. Milner and K. Prikry, Unfriendly partitions of graphs, *J. Combin. Theory B* **50** (1990), 1–10.

Theorem 8.2.4 is a special case of the result stated in Exercise 30(i), which is due to H.A. Jung, Wurzelbäume und unendliche Wege in Graphen, *Math. Nachr.* **41** (1969), 1–22. The graphs that admit a normal spanning tree can be characterized by forbidden minors: as shown in R. Diestel & I. Leader, Normal spanning trees, Aronszajn trees and excluded minors, *J. London Math. Soc.* **63** (2001), 16–32, there are two types of graphs that are easily seen not to have normal spanning trees, and one of these must occur as a minor in every graph without a normal spanning tree. Note that such a characterization is possible only because the class of graphs admitting a normal spanning tree is closed under taking connected minors—a consequence of Jung’s theorem (see Exercise 30(ii)) for which, oddly, no direct proof is known. One corollary of the characterization is that a connected graph has a normal spanning tree if and only if all its minors have countable colouring number.

Theorems 8.2.5 and 8.2.6 are from R. Halin, Über die Maximalzahl fremder unendlicher Wege, *Math. Nachr.* **30** (1965), 63–85. Our proof of Theorem 8.2.5 is due to Andreae (unpublished); our proof of Theorem 8.2.6 is new. Halin’s paper also includes a structure theorem for graphs that do not contain

infinitely many disjoint rays. Except for a finite set of vertices, such a graph can be written as an infinite chain of rayless subgraphs each overlapping the previous in exactly m vertices, where m is the maximum number of disjoint rays (which exists by Theorem 8.2.5). These overlap sets are disjoint, and there are m disjoint rays containing exactly one vertex from each of them.

A good reference on ubiquity, including the ubiquity conjecture, is Th. Andreae, On disjoint configurations in infinite graphs, *J. Graph Theory* **39** (2002), 222–229.

Universal graphs have been studied mostly with respect to the induced subgraph relation, with numerous but mostly negative results. See G. Cherlin, S. Shelah & N. Shi, Universal graphs with forbidden subgraphs and algebraic closure, *Adv. Appl. Math.* **22** (1999), 454–491, for an overview and a model-theoretic framework for the proof techniques typically applied.

The Rado graph is probably the best-studied single graph in the graph theory literature (with the Petersen graph a close runner-up). The most comprehensive source for anything related to it (and far beyond) is R. Fraïssé, *Theory of Relations* (2nd edn.), Elsevier 2000. More accessible introductions are given by N. Sauer in his appendix to Fraïssé's book, and by P.J. Cameron, The random graph, in (R.L. Graham & J. Nešetřil, eds.): *The Mathematics of Paul Erdős*, Springer 1997, and its references.

Theorem 8.3.1 is due to P. Erdős and A. Rényi, Asymmetric graphs, *Acta Math. Acad. Sci. Hung.* **14** (1963), 295–315. The existence part of their proof is probabilistic and will be given in Theorem 11.3.5. Rado's explicit definition of the graph R was given in R. Rado, Universal graphs and universal functions, *Acta Arithm.* **9** (1964), 393–407. However, its universality and that of R^r are already included in more general results of B. Jónsson, Universal relational systems, *Math. Scand.* **4** (1956), 193–208.

Theorem 8.3.3 is due to A.H. Lachlan and R.E. Woodrow, Countable ultrahomogeneous undirected graphs, *Trans. Amer. Math. Soc.* **262** (1980), 51–94. The classification of the countable homogeneous *directed* graphs is much more difficult still. It was achieved by G. Cherlin, The classification of countable homogeneous directed graphs and countable homogeneous n -tournaments, *Mem. Am. Math. Soc.* **621** (1998), which also includes a shorter proof of Theorem 8.3.3.

Proposition 8.3.2, too, has a less trivial directed analogue: the countable directed graphs that are isomorphic to at least one of the two sides induced by any bipartition of their vertex set are precisely the edgeless graph, the random tournament, the transitive tournaments of order type ω^α , and two specific orientations of the Rado graph (R. Diestel, I. Leader, A. Scott & S. Thomassé, Partitions and orientations of the Rado graph, *Trans. Amer. Math. Soc.* (to appear)).

Theorem 8.3.4 is proved in R. Diestel & D. Kühn, A universal planar graph under the minor relation, *J. Graph Theory* **32** (1999), 191–206. It is not known whether or not there is a universal planar graph for the topological minor relation. However it can be shown that there is no minor-universal graph for embeddability in any closed surface other than the sphere; see the above paper.

When Erdős conjectured his extension of Menger's theorem is not known; C.St.J.A. Nash-Williams, Infinite graphs – a survey, *J. Combin. Theory B* **3**

(1967), 286–301, cites the proceedings of a 1963 conference as its source. Its proof as Theorem 8.4.2 by Aharoni and Berger, Menger’s theorem for infinite graphs (preprint 2005), came as the culmination of a long effort over many years, for the most part also due to Aharoni. Our proof of its countable case is adapted from R. Aharoni, Menger’s theorem for countable graphs, *J. Combin. Theory B* **43** (1987), 303–313.

Theorem 8.4.2 can be extended to ends, as follows. Given two sets $A, B \subseteq V(G) \cup \Omega(G)$, let us say that G satisfies the Erdős-Menger conjecture for A and B if G contains a set \mathcal{P} of paths (finite or infinite) whose closures in the space $|G|$ defined in Section 8.5 are disjoint arcs each linking a point of A to a point of B , and there is a set X consisting of one vertex or end from each path in \mathcal{P} such that every path in G whose closure links a point of A to one of B has a vertex or end in X . (Note that if $A, B \subseteq V(G)$ then this statement coincides with Theorem 8.4.2.) Then every graph G satisfies the Erdős-Menger conjecture for all sets $A, B \subseteq V(G) \cup \Omega(G)$ satisfying $A \cap \overline{B} = \emptyset = \overline{A} \cap B$, and there are counterexamples when this condition is violated. See H. Bruhn, R. Diestel & M. Stein, Menger’s theorem for infinite graphs with ends, *J. Graph Theory* (to appear).

There is also a purely topological version of the Erdős-Menger conjecture that asks for any set of disjoint A – B arcs in $|G|$ together with a selection X of points, one from each of these arcs, that meets every A – B arc in $|G|$. An example of Kühn shows that this version of the Erdős-Menger conjecture can fail if $\overline{A} \cap \overline{B} \neq \emptyset$. However if we assume that $\overline{A} \cap \overline{B} = \emptyset$, then the separator X provided by the theorem stated at the end of the last paragraph can be shown to meet every A – B arc in $|G|$, not only those that are paths or closures of rays or double rays. Thus, the theorem cited above implies the purely topological version of the Erdős-Menger conjecture too.

Theorem 8.4.7 is due to J.S. Pym, A proof of the linkage theorem, *J. Math. Anal. Appl.* **27** (1969), 636–638. The short proof outlined in Exercise 52 can be found in R. Diestel & C. Thomassen, A Cantor-Bernstein theorem for paths in graphs, *Amer. Math. Monthly* (to appear).

The matching theorems of Chapter 2—König’s duality theorem, Hall’s marriage theorem, Tutte’s 1-factor theorem, and the Gallai-Edmonds matching theorem—extend essentially unchanged to locally finite graphs by compactness; see e.g. Exercises 14–16. For non-locally-finite graphs, matching theory is considerably deeper. A good survey and open problems can be found in R. Aharoni, Infinite matching theory, in the *Directions* volume cited earlier. A thorough account is given in M. Holz, K.P. Podewski & K. Steffens, *Injective choice functions*, *Lecture Notes in Mathematics* **1238** Springer-Verlag 1987.

Most of the results and techniques for infinite matching were developed first for countable graphs, by Podewski and Steffens in the 1970s. In the 1980s, Aharoni extended them to arbitrary graphs, where things are more difficult still and additional methods are required. Theorem 8.4.8 is due to R. Aharoni, König’s duality theorem for infinite bipartite graphs, *J. London Math. Soc.* **29** (1984), 1–12. The proof builds on R. Aharoni, C.St.J.A. Nash-Williams & S. Shelah, A general criterion for the existence of transversals, *Proc. London Math. Soc.* **47** (1983), 43–68, and is described in detail in the book of Holz, Podewski and Steffens. Theorem 8.4.10 can be derived from the material in K. Steffens, Matchings in countable graphs, *Can. J. Math.* **29** (1977), 165–168.

Theorem 8.4.11 is due to R. Aharoni, Matchings in infinite graphs, *J. Combin. Theory B* **44** (1988), 87–125; a shorter proof was given by Niedermeyer and Podewski, Matchable infinite graphs, *J. Combin. Theory B* **62** (1994), 213–227. The theorem was extended to f -factors by F. Niedermeyer, f -optimal factors of infinite graphs, also in the *Directions* volume cited earlier.

The topology on G introduced in Section 8.5 coincides, when G is locally finite, with the usual topology of a 1-dimensional CW-complex. Then $|G|$ can be interpreted as the compactification of G suggested by H. Freudenthal, Über die Enden topologischer Räume und Gruppen, *Math. Zeit.* **33** (1931), 692–713; see Exercise 64. For graphs that are not locally finite, the graph-theoretical notion of an end is more general than the topological one; see R. Diestel & D. Kühn, Graph-theoretical versus topological ends of graphs, *J. Combin. Theory B* **87** (2003), 197–206. Topological aspects of the subspaces Ω and $V \cup \Omega$ were studied extensively by Polat; see e.g. N. Polat, Ends and multi-endings I & II, *J. Combin. Theory B* **67** (1996), 56–110.

The usual notion of an x - y path in a topological space X is that of a continuous (but not necessarily injective) map from $[0, 1]$ to X that maps 0 to x and 1 to y . One can show that the image of an x - y path in a Hausdorff space always contains an x - y arc—in particular, arc-connectedness is the same as the more common topological notion of path-connectedness—so it is largely a matter of convenience which of the two notions to consider. In the context of graphs it seems best to consider arcs: not only because topological paths could be confused with graph-theoretical paths, but also because the latter are ‘injective’ by definition, and are hence best generalized by arcs. A locally finite graph G for which $|G|$ has a connected subset that is not arc-connected has been constructed by A. Georgakopoulos, Connected but not path-connected subspaces of infinite graphs, preprint 2005. A proof that closed connected subsets of $|G|$ are arc-connected (Lemma 8.5.4) is given in R. Diestel & D. Kühn, Topological paths, cycles and spanning trees in infinite graphs, *Europ. J. Combinatorics* **25** (2004), 835–862.

The (combinatorial) vertex-degree of an end is traditionally known as its *multiplicity*. The term ‘degree’, as well as its topological counterpart based on arcs, was introduced by H. Bruhn and M. Stein, On end degrees and infinite circuits in locally finite graphs (preprint 2004). Their paper includes proofs that the maxima in the definitions of topological end degrees are attained, that the topological degrees of the ends of G taken in the entire space $|G|$ coincide with their combinatorial degrees, and of Lemma 8.5.6. Their main result is that the entire edge set of a locally finite graph lies in its cycle space if and only if every vertex and every end has even degree, with an appropriate division of the ends of infinite degree into ‘even’ and ‘odd’. They conjecture that, like Proposition 1.9.2, this equivalence should extend to arbitrary sets $F \subseteq E(G)$, with topological edge-degrees of ends.

An interesting new aspect of end degrees is that they could make it possible to study extremal-type problems for infinite graphs that would otherwise make sense only for finite graphs. For example, while finite graphs of large enough minimum degree contain any desired topological minor or minor (see Chapter 7), an infinite graph of large minimum degree can be a tree. The ends of a tree, however, have degree 1. An assumption that the degrees of both vertices and ends of an infinite graph are large can still not force a non-planar

minor (because such graphs can be planar), but it might force arbitrarily highly connected subgraphs. Another approach to ‘extremal’ infinite graph theory, which seeks to force infinite substructures by assuming a lower bound for $\|G[v_1, \dots, v_n]\|$ when $V(G) = \{v_1, v_2, \dots\}$, is taken by J. Czipser, P. Erdős and A. Hajnal, Some extremal problems on infinite graphs, *Publ. Math. Inst. Hung. Acad. Sci., Ser. A* **7** (1962), 441–457.

For graphs G that are not locally finite, it can be natural to consider a coarser topology on $|G|$, obtained by taking as basic open sets $\hat{C}_\epsilon(S, \omega)$ only those with $\epsilon = 1$. Under this topology, $|G|$ is no longer Hausdorff, because every vertex dominating an end ω will lie in the closure of every $\hat{C}(S, \omega)$. But $|G|$ can now be compact, and it can have a natural quotient space—in which ends are identified with vertices dominating them and rays converge to vertices—that is both Hausdorff and compact. For details see R. Diestel, On end spaces and spanning trees (preprint 2004), where also Theorem 8.5.2 is proved. A proof of Lemma 8.5.3 can be found in § 47 of K. Kuratowski, *Topology II*, Academic Press 1968.

Unlike the cycle space, the cut space $\mathcal{C}^*(G)$ of an infinite graph G can be defined as for finite graphs. It then contains infinite as well as finite cuts (which makes it a suitable partner of the cycle space, e.g. for plane duality), but this does not affect the proofs of its basic properties: it is still generated by the cuts of the form $E(v)$ (Proposition 1.9.3); it consists of precisely those sets of edges that meet every *finite* circuit in an even number of edges (Ex. 30, Ch. 1); and every cut is a disjoint union of bonds (Proposition 1.9.4).

Our topological notion of the cycle space $\mathcal{C}(G)$ may appear natural in an infinite setting, but historically it is very young. It was developed in order to extend the classical applications of the cycle space of finite graphs, such as in planarity and duality, to locally finite graphs. As in the case of the tree-packing theorem (Theorem 8.5.10), those extensions fail when only finite circuits and sums are permitted, but they do hold for topological cycle spaces. Examples include Tutte’s theorem (3.2.3) that the non-separating induced cycles generate the whole cycle space; MacLane’s (4.5.1), Kelmans’s (4.5.2) and Whitney’s (4.6.3) characterizations of planarity; and Gallai’s cycle-cocycle partition theorem (Ex. 35, Ch. 1). An expository account of examples and ideas that led to the topological definition of $\mathcal{C}(G)$ is given in R. Diestel, The cycle space of an infinite graph, *Combinatorics, Probability and Computing* **14** (2005), 59–79. These show that $\mathcal{C}(G)$ is not unnecessarily complicated, in that no smaller collection of circuits suffices to generalize even the most basic facts about the cycle space of a finite graph. It also gives a survey of applications of $\mathcal{C}(G)$ and of open problems, as well as references for all the results of Section 8.5 other than Theorem 8.5.10 (which is new). For graphs that are not locally finite, the problem of how best to define their cycle space is still far from solved.

Theorem 8.5.8 is from R. Diestel & D. Kühn, On infinite cycles I–II, *Combinatorica* **24** (2004), 69–116. Our proof of part (ii) via Lemma 8.5.4 was inspired by A. Vella, *A fundamentally topological perspective on graph theory*, PhD thesis, Waterloo 2004. Its corollary that locally finite graphs without odd cuts have edge-partitions into finite circuits easily extends to arbitrary countable graphs (Exercise 77), and is true even for uncountable graphs. This is a difficult theorem of C.St.J.A. Nash-Williams, Decomposition of graphs into

closed and endless chains, *Proc. London Math. Soc.* **10** (1960), 221–238.

Lacking the concept of an infinite circuit as we defined it here, Nash-Williams also sought to generalize the above and other theorems about finite cycles by replacing ‘cycle’ with ‘2-regular connected graph’ (which may be finite or infinite). The resulting statements are not always as smooth as the finite theorems they generalize, but some substantial work has been done in this direction. C.St.J.A. Nash-Williams, Decompositions of graphs into two-way infinite paths, *Can. J. Math.* **15** (1963), 479–485, characterizes the graphs admitting edge-decompositions into double rays. F. Laviollette, Decompositions of infinite graphs I–II, *J. Combin. Theory B* **94** (2005), 259–333, characterizes the graphs admitting edge-decompositions into cycles and double rays. Results on the existence of spanning rays or double rays are referenced in the notes for Chapter 10.

Topological spanning trees were introduced by R. Diestel and D. Kühn, Topological paths, cycles and spanning trees in infinite graphs, *Europ. J. Combinatorics* **25** (2004), 835–862. They are essential for the infinite tree packing theorem: if we replace them by ordinary spanning trees, Theorem 8.5.10 becomes false. This was shown by J.G. Oxley, On a packing problem for infinite graphs and independence spaces, *J. Combin. Theory B* **26** (1979), 123–130, disproving Nash-Williams’s conjecture that the finite theorem should extend verbatim. What Tutte thought about an infinite version of the tree packing theorem is not recorded: in his original paper he treats the infinite case by defining ‘semiconnected’ subgraphs and proving Lemma 8.5.11, and leaves things at that.

The companion to the finite tree-packing theorem, Nash-Williams’s Theorem 2.4.4 that the edges of a graph can be covered by k forests if no set of ℓ vertices spans more than $k(\ell - 1)$ edges, extends easily by compactness (Exercise 12). However, in the infinite case it seems natural to ask for more: that the forests also have ‘acirclic’ closures. Surprisingly, perhaps, the assumption that no set of ℓ vertices spans more than $k(\ell - 1)$ edges does not imply that the edges of G (locally finite) can be covered by k such *topological forests*. However, if we assume in addition that every end of G has degree less than $2k$, then such a cover was shown to exist by M. Stein, Arboricity and tree-packing in locally finite graphs, preprint 2004.

Finally, when sets get bigger than countable, combinatorial set theory offers some interesting ways other than cardinality to distinguish ‘small’ from ‘large’ sets. Among these are the use of *clubs* and *stationary sets*, of *ultrafilters*, and of *measure and category*. See P. Erdős, A. Hajnal, A. Máté & R. Rado, *Combinatorial Set Theory: partition relations for cardinals*, North-Holland 1984; W.W. Comfort & S. Negropontis, *The Theory of Ultrafilters*, Springer 1974; J.C. Oxtoby, *Measure and Category: a survey of the analogies between topological and measure spaces* (2nd ed.), Springer 1980.

In this chapter we set out from a type of problem which, on the face of it, appears to be similar to the theme of the last chapter: what kind of substructures are necessarily present in every large enough graph?

The regularity lemma of Chapter 7.4 provides one possible answer to this question: every (large) graph G contains large random-like subgraphs. If we are looking for a concrete interesting subgraph H , on the other hand, our problem becomes more like Hadwiger's conjecture: we cannot expect an arbitrary graph G to contain a copy of H , but if it does not then this might have some interesting structural implications for G .

The kind of structural implication that will be typical for this chapter is simply that of containing some other (induced) subgraph. For example: given an integer r , does every large enough graph contain either a K^r or an induced \overline{K}^r ? Does every large enough connected graph contain either a K^r or else a large induced path or star?

Despite its superficial similarity to extremal problems, the above type of question leads to a kind of mathematics with a distinctive flavour of its own. Indeed, the theorems and proofs in this chapter have more in common with similar results in algebra or geometry, say, than with most other areas of graph theory. The study of their underlying methods, therefore, is generally regarded as a combinatorial subject in its own right: the discipline of *Ramsey theory*.

In line with the subject of this book, we shall focus on results that are naturally expressed in terms of graphs. Even from the viewpoint of general Ramsey theory, however, this is not as much of a limitation as it might seem: graphs are a natural setting for Ramsey problems, and the material in this chapter brings out a sufficient variety of ideas and methods to convey some of the fascination of the theory as a whole.

9.1 Ramsey's original theorems

In its simplest version, Ramsey's theorem says that, given an integer $r \geq 0$, every large enough graph G contains either K^r or \overline{K}^r as an induced subgraph. At first glance, this may seem surprising: after all, we need about $(r-2)/(r-1)$ of all possible edges to force a K^r subgraph in G (Corollary 7.1.3), but neither G nor \overline{G} can be expected to have more than half of all possible edges. However, as the Turán graphs illustrate well, squeezing many edges into G without creating a K^r imposes additional structure on G , which may help us find an induced \overline{K}^r .

So how could we go about proving Ramsey's theorem? Let us try to build a K^r or \overline{K}^r in G inductively, starting with an arbitrary vertex $v_1 \in V_1 := V(G)$. If $|G|$ is large, there will be a large set $V_2 \subseteq V_1 \setminus \{v_1\}$ of vertices that are either all adjacent to v_1 or all non-adjacent to v_1 . Accordingly, we may think of v_1 as the first vertex of a K^r or \overline{K}^r whose other vertices all lie in V_2 . Let us then choose another vertex $v_2 \in V_2$ for our K^r or \overline{K}^r . Since V_2 is large, it will have a subset V_3 , still fairly large, of vertices that are all 'of the same type' with respect to v_2 as well: either all adjacent or all non-adjacent to it. We then continue our search for vertices inside V_3 , and so on (Fig. 9.1.1).

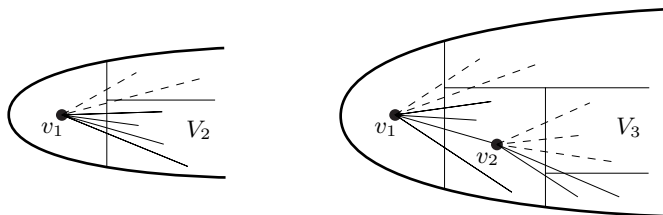


Fig. 9.1.1. Choosing the sequence v_1, v_2, \dots

How long can we go on in this way? This depends on the size of our initial set V_1 : each set V_i has at least half the size of its predecessor V_{i-1} , so we shall be able to complete s construction steps if G has order about 2^s . As the following proof shows, the choice of $s = 2r - 3$ vertices v_i suffices to find among them the vertices of a K^r or \overline{K}^r .

[9.2.2] **Theorem 9.1.1.** (Ramsey 1930)

For every $r \in \mathbb{N}$ there exists an $n \in \mathbb{N}$ such that every graph of order at least n contains either K^r or \overline{K}^r as an induced subgraph.

Proof. The assertion is trivial for $r \leq 1$; we assume that $r \geq 2$. Let $n := 2^{2r-3}$, and let G be a graph of order at least n . We shall define a sequence V_1, \dots, V_{2r-2} of sets and choose vertices $v_i \in V_i$ with the following properties:

- (i) $|V_i| = 2^{2r-2-i}$ ($i = 1, \dots, 2r-2$);

- (ii) $V_i \subseteq V_{i-1} \setminus \{v_{i-1}\}$ ($i = 2, \dots, 2r-2$);
- (iii) v_{i-1} is adjacent either to all vertices in V_i or to no vertex in V_i ($i = 2, \dots, 2r-2$).

Let $V_1 \subseteq V(G)$ be any set of 2^{2r-3} vertices, and pick $v_1 \in V_1$ arbitrarily. Then (i) holds for $i = 1$, while (ii) and (iii) hold trivially. Suppose now that V_{i-1} and $v_{i-1} \in V_{i-1}$ have been chosen so as to satisfy (i)–(iii) for $i-1$, where $1 < i \leq 2r-2$. Since

$$|V_{i-1} \setminus \{v_{i-1}\}| = 2^{2r-1-i} - 1$$

is odd, V_{i-1} has a subset V_i satisfying (i)–(iii); we pick $v_i \in V_i$ arbitrarily.

Among the $2r-3$ vertices v_1, \dots, v_{2r-3} , there are $r-1$ vertices that show the same behaviour when viewed as v_{i-1} in (iii), being adjacent either to all the vertices in V_i or to none. Accordingly, these $r-1$ vertices and v_{2r-2} induce either a K^r or a \overline{K}^r in G , because $v_i, \dots, v_{2r-2} \in V_i$ for all i . \square

The least integer n associated with r as in Theorem 9.1.1 is the *Ramsey number* $R(r)$ of r ; our proof shows that $R(r) \leq 2^{2r-3}$. In Chapter 11 we shall use a simple probabilistic argument to show that $R(r)$ is bounded below by $2^{r/2}$ (Theorem 11.1.3).

Ramsey
number
 $R(r)$

It is customary in Ramsey theory to think of partitions as colourings: a *colouring* of (the elements of) a set X with c colours, or c -colouring for short, is simply a partition of X into c classes (indexed by the ‘colours’). In particular, these colourings need not satisfy any non-adjacency requirements as in Chapter 5. Given a c -colouring of $[X]^k$, the set of all k -subsets of X , we call a set $Y \subseteq X$ *monochromatic* if all the elements of $[Y]^k$ have the same colour,¹ i.e. belong to the same of the c partition classes of $[X]^k$. Similarly, if $G = (V, E)$ is a graph and all the edges of $H \subseteq G$ have the same colour in some colouring of E , we call H a *monochromatic subgraph* of G , speak of a red (green, etc.) H in G , and so on.

c -colouring

$[X]^k$

mono-
chromatic

In the above terminology, Ramsey's theorem can be expressed as follows: for every r there exists an n such that, given any n -set X , every 2-colouring of $[X]^2$ yields a monochromatic r -set $Y \subseteq X$. Interestingly, this assertion remains true for c -colourings of $[X]^k$ with arbitrary c and k —with almost exactly the same proof!

We first prove the infinite version, which is easier, and then deduce the finite version.

Theorem 9.1.2. *Let k, c be positive integers, and X an infinite set. If $[X]^k$ is coloured with c colours, then X has an infinite monochromatic subset.*

[12.1.1]

¹ Note that Y is called monochromatic, but it is the elements of $[Y]^k$, not of Y , that are (equally) coloured.

Proof. We prove the theorem by induction on k , with c fixed. For $k = 1$ the assertion holds, so let $k > 1$ and assume the assertion for smaller values of k .

Let $[X]^k$ be coloured with c colours. We shall construct an infinite sequence X_0, X_1, \dots of infinite subsets of X and choose elements $x_i \in X_i$ with the following properties (for all i):

- (i) $X_{i+1} \subseteq X_i \setminus \{x_i\}$;
- (ii) all k -sets $\{x_i\} \cup Z$ with $Z \in [X_{i+1}]^{k-1}$ have the same colour, which we *associate* with x_i .

We start with $X_0 := X$ and pick $x_0 \in X_0$ arbitrarily. By assumption, X_0 is infinite. Having chosen an infinite set X_i and $x_i \in X_i$ for some i , we c -colour $[X_i \setminus \{x_i\}]^{k-1}$ by giving each set Z the colour of $\{x_i\} \cup Z$ from our c -colouring of $[X]^k$. By the induction hypothesis, $X_i \setminus \{x_i\}$ has an infinite monochromatic subset, which we choose as X_{i+1} . Clearly, this choice satisfies (i) and (ii). Finally, we pick $x_{i+1} \in X_{i+1}$ arbitrarily.

Since c is finite, one of the c colours is associated with infinitely many x_i . These x_i form an infinite monochromatic subset of X . \square

If desired, the finite version of Theorem 9.1.2 could be proved just like the infinite version above. However to ensure that the relevant sets are large enough at all stages of the induction, we have to keep track of their sizes, which involves a good deal of boring calculation. As long as we are not interested in bounds, the more elegant route is to deduce the finite version from the infinite ‘by compactness’, that is, using König’s infinity lemma (8.1.2).

[9.3.3] **Theorem 9.1.3.** *For all $k, c, r \geq 1$ there exists an $n \geq k$ such that every n -set X has a monochromatic r -subset with respect to any c -colouring of $[X]^k$.*

(8.1.2) *Proof.* As is customary in set theory, we denote by $n \in \mathbb{N}$ (also) the set $\{0, \dots, n-1\}$. Suppose the assertion fails for some k, c, r . Then for every $n \geq k$ there exist an n -set, without loss of generality the set n , and a c -colouring $[n]^k \rightarrow c$ such that n contains no monochromatic r -set. Let us call such colourings *bad*; we are thus assuming that for every $n \geq k$ there exists a bad colouring of $[n]^k$. Our aim is to combine these into a bad colouring of $[\mathbb{N}]^k$, which will contradict Theorem 9.1.2.

bad
colouring

For every $n \geq k$ let $V_n \neq \emptyset$ be the set of bad colourings of $[n]^k$. For $n > k$, the restriction $f(g)$ of any $g \in V_n$ to $[n-1]^k$ is still bad, and hence lies in V_{n-1} . By the infinity lemma (8.1.2), there is an infinite sequence g_k, g_{k+1}, \dots of bad colourings $g_n \in V_n$ such that $f(g_n) = g_{n-1}$ for all $n > k$. For every $m \geq k$, all colourings g_n with $n \geq m$ agree on $[m]^k$, so for each $Y \in [\mathbb{N}]^k$ the value of $g_n(Y)$ coincides for all $n > \max Y$. Let us define $g(Y)$ as this common value $g_n(Y)$. Then g is a bad colouring

of $[\mathbb{N}]^k$: every r -set $S \subseteq \mathbb{N}$ is contained in some sufficiently large n , so S cannot be monochromatic since g coincides on $[n]^k$ with the bad colouring g_n . \square

The least integer n associated with k, c, r as in Theorem 9.1.3 is the *Ramsey number* for these parameters; we denote it by $R(k, c, r)$.

*Ramsey
number
 $R(k, c, r)$*

9.2 Ramsey numbers

Ramsey's theorem may be rephrased as follows: if $H = K^r$ and G is a graph with sufficiently many vertices, then either G itself or its complement \bar{G} contains a copy of H as a subgraph. Clearly, the same is true for any graph H , simply because $H \subseteq K^h$ for $h := |H|$.

However, if we ask for the *least* n such that every graph G of order n has the above property—this is the *Ramsey number* $R(H)$ of H —then the above question makes sense: if H has only few edges, it should embed more easily in G or \bar{G} , and we would expect $R(H)$ to be smaller than the Ramsey number $R(h) = R(K^h)$.

*Ramsey
number
 $R(H)$*

A little more generally, let $R(H_1, H_2)$ denote the least $n \in \mathbb{N}$ such that $H_1 \subseteq G$ or $H_2 \subseteq \bar{G}$ for every graph G of order n . For most graphs H_1, H_2 , only very rough estimates are known for $R(H_1, H_2)$. Interestingly, lower bounds given by random graphs (as in Theorem 11.1.3) are often sharper than even the best bounds provided by explicit constructions.

$R(H_1, H_2)$

The following proposition describes one of the few cases where exact Ramsey numbers are known for a relatively large class of graphs:

Proposition 9.2.1. *Let s, t be positive integers, and let T be a tree of order t . Then $R(T, K^s) = (s-1)(t-1) + 1$.*

Proof. The disjoint union of $s-1$ graphs K^{t-1} contains no copy of T , while the complement of this graph, the complete $(s-1)$ -partite graph K_{t-1}^{s-1} , does not contain K^s . This proves $R(T, K^s) \geq (s-1)(t-1) + 1$.

(5.2.3)
(1.5.4)

Conversely, let G be any graph of order $n = (s-1)(t-1) + 1$ whose complement contains no K^s . Then $s > 1$, and in any vertex colouring of G (in the sense of Chapter 5) at most $s-1$ vertices can have the same colour. Hence, $\chi(G) \geq \lceil n/(s-1) \rceil = t$. By Corollary 5.2.3, G has a subgraph H with $\delta(H) \geq t-1$, which by Corollary 1.5.4 contains a copy of T . \square

As the main result of this section, we shall now prove one of those rare general theorems providing a relatively good upper bound for the Ramsey numbers of a large class of graphs, a class defined in terms of a standard graph invariant. The theorem deals with the Ramsey numbers of sparse graphs: it says that the Ramsey number of graphs H

with bounded maximum degree grows only linearly in $|H|$ —an enormous improvement on the exponential bound from the proof of Theorem 9.1.1.

Theorem 9.2.2. (Chvátal, Rödl, Szemerédi & Trotter 1983)

For every positive integer Δ there is a constant c such that

$$R(H) \leq c|H|$$

for all graphs H with $\Delta(H) \leq \Delta$.

(7.1.1) *Proof.* The basic idea of the proof is as follows. We wish to show that
 (7.4.1) $H \subseteq G$ or $H \subseteq \overline{G}$ if $|G|$ is large enough (though not too large). Consider
 (7.5.2) an ϵ -regular partition of G , as provided by the regularity lemma. If
 (9.1.1) enough of the ϵ -regular pairs in this partition have high density, we may hope to find a copy of H in G . If most pairs have low density, we try to find H in \overline{G} . Let R , R' and R'' be the regularity graphs of G whose edges correspond to the pairs of density ≥ 0 ; $\geq 1/2$; $< 1/2$ respectively.² Then R is the edge-disjoint union of R' and R'' .

Now to obtain $H \subseteq G$ or $H \subseteq \overline{G}$, it suffices by Lemma 7.5.2 to ensure that H is contained in a suitable ‘inflated regularity graph’ R'_s or R''_s . Since $\chi(H) \leq \Delta(H) + 1 \leq \Delta + 1$, this will be the case if $s \geq \alpha(H)$ and we can find a $K^{\Delta+1}$ in R' or in R'' . But that is easy to ensure: we just need that $K^r \subseteq R$, where r is the Ramsey number of $\Delta + 1$, which will follow from Turán’s theorem because R is dense.

Δ, d For the formal proof let now $\Delta \geq 1$ be given. On input $d := 1/2$
 ϵ_0, m and Δ , Lemma 7.5.2 returns an ϵ_0 . Let $m := R(\Delta + 1)$ be the Ramsey
 ϵ number of $\Delta + 1$. Let $\epsilon \leq \epsilon_0$ be positive but small enough that for $k = m$ (and hence for all $k \geq m$)

$$2\epsilon < \frac{1}{m-1} - \frac{1}{k}; \quad (1)$$

M then in particular $\epsilon < 1$. Finally, let M be the integer returned by the regularity lemma (7.4.1) on input ϵ and m .

All the quantities defined so far depend only on Δ . We shall prove the theorem with

$$c := \frac{2^{\Delta+1}M}{1-\epsilon}.$$

s Let H with $\Delta(H) \leq \Delta$ be given, and let $s := |H|$. Let G be an arbitrary
 G, n graph of order $n \geq c|H|$; we show that $H \subseteq G$ or $H \subseteq \overline{G}$.

² In our formal proof later we shall define R'' a little differently, so that it complies properly with our definition of a regularity graph.

By Lemma 7.4.1, G has an ϵ -regular partition $\{V_0, V_1, \dots, V_k\}$ with exceptional set V_0 and $|V_1| = \dots = |V_k| =: \ell$, where $m \leq k \leq M$. Then

$$\ell = \frac{n - |V_0|}{k} \geq n \frac{1 - \epsilon}{M} \geq cs \frac{1 - \epsilon}{M} \geq 2^{\Delta+1} s = 2s/d^\Delta. \quad (2)$$

Let R be the regularity graph with parameters $\epsilon, \ell, 0$ corresponding to this partition. By definition, R has k vertices and

$$\begin{aligned} \|R\| &\geq \binom{k}{2} - \epsilon k^2 \\ &= \frac{1}{2} k^2 \left(1 - \frac{1}{k} - 2\epsilon\right) \\ &\stackrel{(1)}{>} \frac{1}{2} k^2 \left(1 - \frac{1}{k} - \frac{1}{m-1} + \frac{1}{k}\right) \\ &= \frac{1}{2} k^2 \frac{m-2}{m-1} \\ &\geq t_{m-1}(k) \end{aligned}$$

edges. By Theorem 7.1.1, therefore, R has a subgraph $K = K^m$.

We now colour the edges of R with two colours: red if the edge corresponds to a pair (V_i, V_j) of density at least $1/2$, and green otherwise. Let R' be the spanning subgraph of R formed by the red edges, and R'' the spanning subgraph of R formed by the green edges and those whose corresponding pair has density exactly $1/2$. Then R' is a regularity graph of G with parameters ϵ, ℓ and $1/2$. And R'' is a regularity graph of \overline{G} , with the same parameters: as one easily checks, every pair (V_i, V_j) that is ϵ -regular for G is also ϵ -regular for \overline{G} .

By definition of m , our graph K contains a red or a green K^r , for $r := \chi(H) \leq \Delta + 1$. Correspondingly, $H \subseteq R'_s$ or $H \subseteq R''_s$. Since $\epsilon \leq \epsilon_0$ and $\ell \geq 2s/d^\Delta$ by (2), both R' and R'' satisfy the requirements of Lemma 7.5.2, so $H \subseteq G$ or $H \subseteq \overline{G}$ as desired. \square

So far in this section, we have been asking what is the least order of a graph G such that every 2-colouring of its edges yields a monochromatic copy of some given graph H . Rather than focusing on the order of G , we might alternatively try to minimize G itself, with respect to the subgraph relation. Given a graph H , let us call a graph G *Ramsey-minimal* for H if G is minimal with the property that every 2-colouring of its edges yields a monochromatic copy of H .

What do such Ramsey-minimal graphs look like? Are they unique? The following result, which we include for its pretty proof, answers the second question for some H :

Ramsey-minimal

Proposition 9.2.3. *If T is a tree but not a star, then infinitely many graphs are Ramsey-minimal for T .*

(1.5.4) *Proof.* Let $|T| =: r$. We show that for every $n \in \mathbb{N}$ there is a graph of
 (5.2.3) order at least n that is Ramsey-minimal for T .
 (5.2.5)

By Theorem 5.2.5, there exists a graph G with chromatic number $\chi(G) > r^2$ and girth $g(G) > n$. If we colour the edges of G red and green, then the red and the green subgraph cannot both have an r -(vertex-)colouring in the sense of Chapter 5: otherwise we could colour the vertices of G with the pairs of colours from those colourings and obtain a contradiction to $\chi(G) > r^2$. So let $G' \subseteq G$ be monochromatic with $\chi(G') > r$. By Corollary 5.2.3, G' has a subgraph of minimum degree at least r , which contains a copy of T by Corollary 1.5.4.

Let $G^* \subseteq G$ be Ramsey-minimal for T . Clearly, G^* is not a forest: the edges of any forest can be 2-coloured (partitioned) so that no monochromatic subforest contains a path of length 3, let alone a copy of T . (Here we use that T is not a star, and hence contains a P^3 .) So G^* contains a cycle, which has length $g(G) > n$ since $G^* \subseteq G$. In particular, $|G^*| > n$ as desired. \square

9.3 Induced Ramsey theorems

Ramsey's theorem can be rephrased as follows. For every graph $H = K^r$ there exists a graph G such that every 2-colouring of the edges of G yields a monochromatic $H \subseteq G$; as it turns out, this is witnessed by any large enough complete graph as G . Let us now change the problem slightly and ask for a graph G in which every 2-edge-colouring yields a monochromatic induced $H \subseteq G$, where H is now an arbitrary given graph.

This slight modification changes the character of the problem dramatically. What is needed now is no longer a simple proof that G is 'big enough' (as for Theorem 9.1.1), but a careful construction: the construction of a graph that, however we bipartition its edges, contains an induced copy of H with all edges in one partition class. We shall call such a graph a *Ramsey graph* for H .

The fact that such a Ramsey graph exists for every choice of H is one of the fundamental results of graph Ramsey theory. It was proved around 1973, independently by Deuber, by Erdős, Hajnal & Pósa, and by Rödl.

Theorem 9.3.1. *Every graph has a Ramsey graph. In other words, for every graph H there exists a graph G that, for every partition $\{E_1, E_2\}$ of $E(G)$, has an induced subgraph H with $E(H) \subseteq E_1$ or $E(H) \subseteq E_2$.*

Ramsey
graph

We give two proofs. Each of these is highly individual, yet each offers a glimpse of true Ramsey theory: the graphs involved are used as hardly more than bricks in the construction, but the edifice is impressive.

First proof. In our construction of the desired Ramsey graph we shall repeatedly replace vertices of a graph $G = (V, E)$ already constructed by copies of another graph H . For a vertex set $U \subseteq V$ let $G[U \rightarrow H]$ denote the graph obtained from G by replacing the vertices $u \in U$ with copies $H(u)$ of H and joining each $H(u)$ completely to all $H(u')$ with $uu' \in E$ and to all vertices $v \in V \setminus U$ with $uv \in E$ (Fig. 9.3.1). Formally,

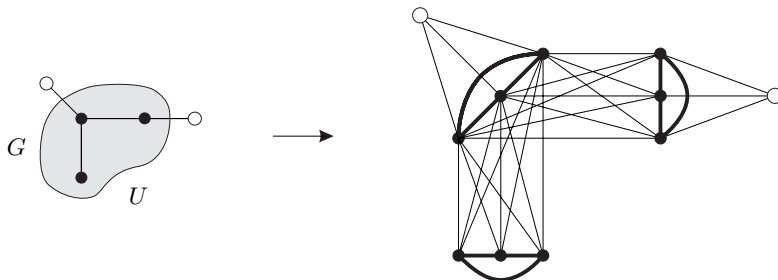


Fig. 9.3.1. A graph $G[U \rightarrow H]$ with $H = K^3$

$G[U \rightarrow H]$ is the graph on

$$(U \times V(H)) \cup ((V \setminus U) \times \{\emptyset\})$$

in which two vertices (v, w) and (v', w') are adjacent if and only if either $vv' \in E$, or else $v = v' \in U$ and $ww' \in E(H)$.³

We prove the following formal strengthening of Theorem 9.3.1:

For any two graphs H_1, H_2 there exists a graph $G = G(H_1, H_2)$ such that every edge colouring of G with the colours 1 and 2 yields either an induced $H_1 \subseteq G$ with all its edges coloured 1 or an induced $H_2 \subseteq G$ with all its edges coloured 2.

$G(H_1, H_2)$

(*)

This formal strengthening makes it possible to apply induction on $|H_1| + |H_2|$, as follows.

If either H_1 or H_2 has no edges (in particular, if $|H_1| + |H_2| \leq 1$), then (*) holds with $G = \overline{K}^n$ for large enough n . For the induction step, we now assume that both H_1 and H_2 have at least one edge, and that (*) holds for all pairs (H'_1, H'_2) with smaller $|H'_1| + |H'_2|$.

³ The replacement of $V \setminus U$ by $(V \setminus U) \times \{\emptyset\}$ is just a formal device to ensure that all vertices of $G[U \rightarrow H]$ have the same form (v, w) , and that $G[U \rightarrow H]$ is formally disjoint from G .

x_i For each $i = 1, 2$, pick a vertex $x_i \in H_i$ that is incident with an edge. Let $H'_i := H_i - x_i$, and let H''_i be the subgraph of H'_i induced by the neighbours of x_i .

We shall construct a sequence G^0, \dots, G^n of disjoint graphs; G^n will be the desired Ramsey graph $G(H_1, H_2)$. Along with the graphs G_i , we shall define subsets $V^i \subseteq V(G^i)$ and a map

$$f: V^1 \cup \dots \cup V^n \rightarrow V^0 \cup \dots \cup V^{n-1}$$

such that

$$f(V^i) = V^{i-1} \quad (1)$$

f^i for all $i \geq 1$. Writing $f^i := f \circ \dots \circ f$ for the i -fold composition of f , and f^0 for the identity map on $V^0 = V(G^0)$, we thus have $f^i(v) \in V^0$ for all $v \in V^i$. We call $f^i(v)$ the *origin* of v .

origin The subgraphs $G^i[V^i]$ will reflect the structure of G^0 as follows:

$$\begin{aligned} &\text{Vertices in } V^i \text{ with different origins are adjacent in } G^i \text{ if} \\ &\text{and only if their origins are adjacent in } G^0. \end{aligned} \quad (2)$$

Assertion (2) will not be used formally in the proof below. However, it can help us to visualize the graphs G^i : every G^i (more precisely, every $G^i[V^i]$)—there will also be some vertices $x \in G^i - V^i$ —is essentially an inflated copy of G^0 in which every vertex $w \in G^0$ has been replaced by the set of all vertices in V^i with origin w , and the map f links vertices with the same origin across the various G^i .

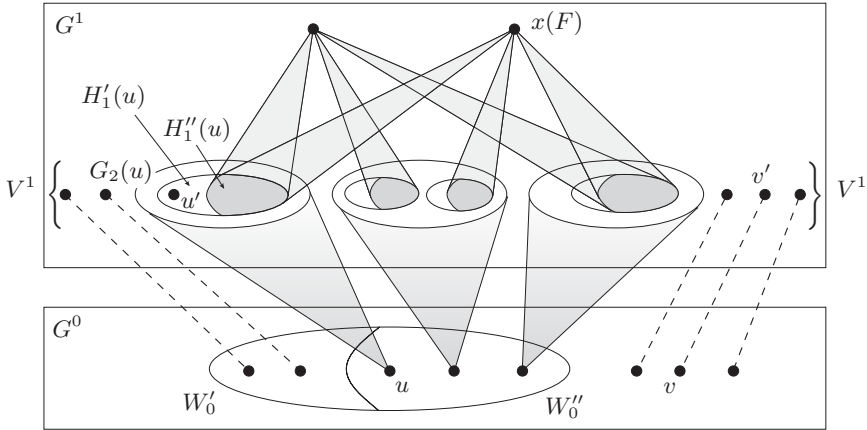
By the induction hypothesis, there are Ramsey graphs

$$G_1, G_2 \quad G_1 := G(H_1, H'_2) \quad \text{and} \quad G_2 := G(H'_1, H_2).$$

G^0, V^0 Let G^0 be a copy of G_1 , and set $V^0 := V(G^0)$. Let W'_0, \dots, W'_{n-1} be the subsets of V^0 spanning an H'_2 in G^0 . Thus, n is defined as the number of induced copies of H'_2 in G^0 , and we shall construct a graph G^i for every set W'_{i-1} , $i = 1, \dots, n$. For $i = 0, \dots, n-1$, let W''_i be the image of $V(H''_2)$ under some isomorphism $H'_2 \rightarrow G^0[W'_i]$.

n Assume now that G^0, \dots, G^{i-1} and V^0, \dots, V^{i-1} have been defined for some $i \geq 1$, and that f has been defined on $V^1 \cup \dots \cup V^{i-1}$ and satisfies (1) for all $j \leq i$. We construct G^i from G^{i-1} in two steps. For the first step, consider the set U^{i-1} of all the vertices $v \in V^{i-1}$ whose origin $f^{i-1}(v)$ lies in W''_{i-1} . (For $i = 1$, this gives $U^0 = W'_0$.) Expand G^{i-1} to a new graph \tilde{G}^{i-1} (disjoint from G^{i-1}) by replacing every vertex $u \in U^{i-1}$ with a copy $G_2(u)$ of G_2 , i.e. let

$$\tilde{G}^{i-1} := G^{i-1}[U^{i-1} \rightarrow G_2]$$

Fig. 9.3.2. The construction of G^1

(see Figures 9.3.2 and 9.3.3). Set $f(u') := u$ for all $u \in U^{i-1}$ and $u' \in G_2(u)$, and $f(v') := v$ for all $v' = (v, \emptyset)$ with $v \in V^{i-1} \setminus U^{i-1}$. (Recall that (v, \emptyset) is simply the unexpanded copy of a vertex $v \in G^{i-1}$ in \tilde{G}^{i-1} .) Let V^i be the set of those vertices v' or u' of \tilde{G}^{i-1} for which f has thus been defined, i.e. the vertices that either correspond directly to a vertex v in V^{i-1} or else belong to an expansion $G_2(u)$ of such a vertex u . Then (1) holds for i . Also, if we assume (2) inductively for $i-1$, then (2) holds again for i (in \tilde{G}^{i-1}). The graph \tilde{G}^{i-1} is already the essential part of G^i : the part that looks like an inflated copy of G^0 .

In the second step we now extend \tilde{G}^{i-1} to the desired graph G^i by adding some further vertices $x \notin V^i$. Let \mathcal{F} denote the set of all families F of the form

$$F = (H_1'(u) \mid u \in U^{i-1}),$$

where each $H_1'(u)$ is an induced subgraph of $G_2(u)$ isomorphic to H_1' . (Less formally: \mathcal{F} is the collection of ways to select simultaneously from each $G_2(u)$ exactly one induced copy of H_1' .) For each $F \in \mathcal{F}$, add a vertex $x(F)$ to \tilde{G}^{i-1} and join it, for every $u \in U^{i-1}$, to all the vertices in the image $H_1''(u) \subseteq H_1'(u)$ of H_1'' under some isomorphism from H_1' to the $H_1'(u) \subseteq G_2(u)$ selected by F (Fig. 9.3.2). Denote the resulting graph by G^i . This completes the inductive definition of the graphs G^0, \dots, G^n .

Let us now show that $G := G^n$ satisfies (*). To this end, we prove the following assertion (**) about G^i for $i = 0, \dots, n$:

For every edge colouring with the colours 1 and 2, G^i contains either an induced H_1 coloured 1, or an induced H_2 coloured 2, or an induced subgraph H coloured 2 such that $V(H) \subseteq V^i$ and the restriction of f^i to $V(H)$ is an isomorphism between H and $G^0[W'_k]$ for some $k \in \{i, \dots, n-1\}$. (**)

Note that the third of the above cases cannot arise for $i = n$, so $(**)$ for n is equivalent to $(*)$ with $G := G^n$.

For $i = 0$, $(**)$ follows from the choice of G^0 as a copy of $G_1 = G(H_1, H'_2)$ and the definition of the sets W'_k . Now let $1 \leq i \leq n$, and assume $(**)$ for smaller values of i .

Let an edge colouring of G^i be given. For each $u \in U^{i-1}$ there is a copy of G_2 in G^i :

$$G^i \supseteq G_2(u) \simeq G(H'_1, H_2).$$

If $G_2(u)$ contains an induced H_2 coloured 2 for some $u \in U^{i-1}$, we are done. If not, then every $G_2(u)$ has an induced subgraph $H'_1(u) \simeq H'_1$ coloured 1. Let F be the family of these graphs $H'_1(u)$, one for each $u \in U^{i-1}$, and let $x := x(F)$. If, for some $u \in U^{i-1}$, all the $x-H''_1(u)$ edges in G^i are also coloured 1, we have an induced copy of H_1 in G^i and are again done. We may therefore assume that each $H'_1(u)$ has a vertex y_u for which the edge xy_u is coloured 2. The restriction $y_u \mapsto u$ of f to

$$\hat{U}^{i-1} := \{y_u \mid u \in U^{i-1}\} \subseteq V^i$$

extends by $(v, \emptyset) \mapsto v$ to an isomorphism from

$$\hat{G}^{i-1} := G^i \left[\hat{U}^{i-1} \cup \{(v, \emptyset) \mid v \in V(G^{i-1}) \setminus U^{i-1}\} \right]$$

to G^{i-1} , and so our edge colouring of G^i induces an edge colouring of G^{i-1} . If this colouring yields an induced $H_1 \subseteq G^{i-1}$ coloured 1 or an induced $H_2 \subseteq G^{i-1}$ coloured 2, we have these also in $\hat{G}^{i-1} \subseteq G^i$ and are again home.

By $(**)$ for $i-1$ we may therefore assume that G^{i-1} has an induced subgraph H' coloured 2, with $V(H') \subseteq V^{i-1}$, and such that the restriction of f^{i-1} to $V(H')$ is an isomorphism from H' to $G^0[W'_k] \simeq H'_2$ for some $k \in \{i-1, \dots, n-1\}$. Let \hat{H}' be the corresponding induced subgraph of $\hat{G}^{i-1} \subseteq G^i$ (also coloured 2); then $V(\hat{H}') \subseteq V^i$,

$$f^i(V(\hat{H}')) = f^{i-1}(V(H')) = W'_k,$$

and $f^i: \hat{H}' \rightarrow G^0[W'_k]$ is an isomorphism.

If $k \geq i$, this completes the proof of $(**)$ with $H := \hat{H}'$; we therefore assume that $k < i$, and hence $k = i-1$ (Fig. 9.3.3). By definition of U^{i-1} and \hat{G}^{i-1} , the inverse image of W''_{i-1} under the isomorphism $f^i: \hat{H}' \rightarrow G^0[W'_{i-1}]$ is a subset of \hat{U}^{i-1} . Since x is joined to precisely those vertices of \hat{H}' that lie in \hat{U}^{i-1} , and all these edges xy_u have colour 2, the graph \hat{H}' and x together induce in G^i a copy of H_2 coloured 2, and the proof of $(**)$ is complete. \square

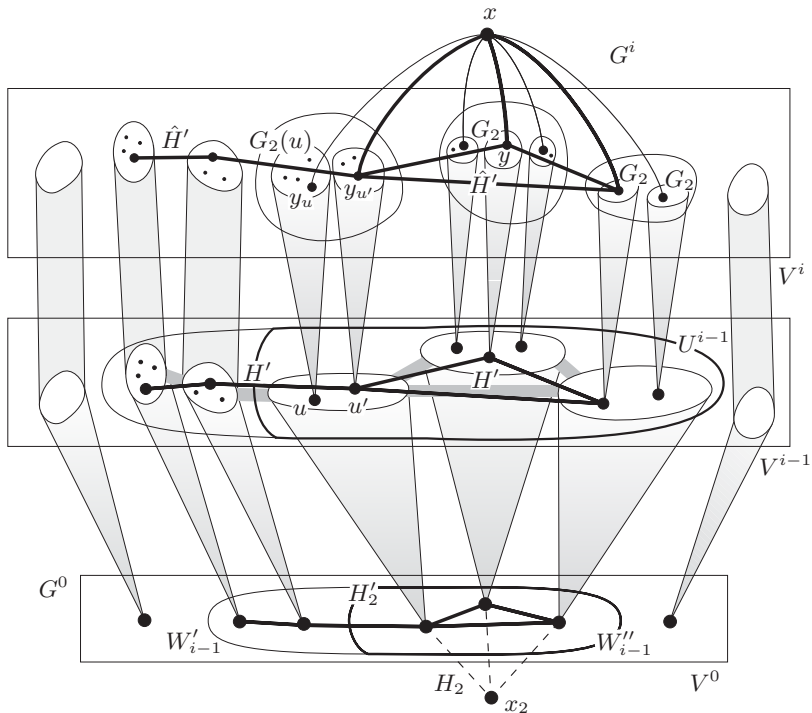


Fig. 9.3.3. A monochromatic copy of H_2 in G^i

Let us return once more to the reformulation of Ramsey's theorem considered at the beginning of this section: for every graph H there exists a graph G such that every 2-colouring of the edges of G yields a monochromatic $H \subseteq G$. The graph G for which this follows at once from Ramsey's theorem is a sufficiently large complete graph. If we ask, however, that G shall not contain any complete subgraphs larger than those in H , i.e. that $\omega(G) = \omega(H)$, the problem again becomes difficult—even if we do not require H to be induced in G .

Our second proof of Theorem 9.3.1 solves both problems at once: given H , we shall construct a Ramsey graph for H with the same clique number as H .

For this proof, i.e. for the remainder of this section, let us view bipartite graphs P as triples (V_1, V_2, E) , where V_1 and V_2 are the two vertex classes and $E \subseteq V_1 \times V_2$ is the set of edges. The reason for this more explicit notation is that we want embeddings between bipartite graphs to respect their bipartitions: given another bipartite graph $P' = (V'_1, V'_2, E')$, an injective map $\varphi: V_1 \cup V_2 \rightarrow V'_1 \cup V'_2$ will be called an *embedding* of P in P' if $\varphi(V_i) \subseteq V'_i$ for $i = 1, 2$ and $\varphi(v_1)\varphi(v_2)$ is an edge of P' if and only if v_1v_2 is an edge of P . (Note that such embeddings

bipartite

embedding
 $P \rightarrow P'$

are ‘induced’.) Instead of $\varphi: V_1 \cup V_2 \rightarrow V'_1 \cup V'_2$ we may simply write $\varphi: P \rightarrow P'$.

We need two lemmas.

Lemma 9.3.2. *Every bipartite graph can be embedded in a bipartite graph of the form $(X, [X]^k, E)$ with $E = \{xY \mid x \in Y\}$.*

Proof. Let P be any bipartite graph, with vertex classes $\{a_1, \dots, a_n\}$ and $\{b_1, \dots, b_m\}$, say. Let X be a set with $2n + m$ elements, say

$$X = \{x_1, \dots, x_n, y_1, \dots, y_n, z_1, \dots, z_m\};$$

we shall define an embedding $\varphi: P \rightarrow (X, [X]^{n+1}, E)$.

Let us start by setting $\varphi(a_i) := x_i$ for all $i = 1, \dots, n$. Which $(n+1)$ -sets $Y \subseteq X$ are suitable candidates for the choice of $\varphi(b_i)$ for a given vertex b_i ? Clearly those adjacent exactly to the images of the neighbours of b_i , i.e. those satisfying

$$Y \cap \{x_1, \dots, x_n\} = \varphi(N_P(b_i)). \quad (1)$$

Since $d(b_i) \leq n$, the requirement of (1) leaves at least one of the $n+1$ elements of Y unspecified. In addition to $\varphi(N_P(b_i))$, we may therefore include in each $Y = \varphi(b_i)$ the vertex z_i as an ‘index’; this ensures that $\varphi(b_i) \neq \varphi(b_j)$ for $i \neq j$, even when b_i and b_j have the same neighbours in P . To specify the sets $Y = \varphi(b_i)$ completely, we finally fill them up with ‘dummy’ elements y_j until $|Y| = n+1$. \square

Our second lemma already covers the bipartite case of the theorem: it says that every bipartite graph has a Ramsey graph—even a bipartite one.

Lemma 9.3.3. *For every bipartite graph P there exists a bipartite graph P' such that for every 2-colouring of the edges of P' there is an embedding $\varphi: P \rightarrow P'$ for which all the edges of $\varphi(P)$ have the same colour.*

(9.1.3) *Proof.* We may assume by Lemma 9.3.2 that P has the form $(X, [X]^k, E)$ with $E = \{xY \mid x \in Y\}$. We show the assertion for the graph $P' := (X', [X']^{k'}, E')$, where $k' := 2k-1$, X' is any set of cardinality

$$|X'| = R\left(k', 2\binom{k'}{k}, k|X| + k - 1\right),$$

(this is the Ramsey number defined after Theorem 9.1.3), and

$$E' := \{x'Y' \mid x' \in Y'\}.$$

Let us then colour the edges of P' with two colours α and β . Of the $|Y'| = 2k - 1$ edges incident with a vertex $Y' \in [X']^{k'}$, at least k must have the same colour. For each Y' we may therefore choose a fixed k -set $Z' \subseteq Y'$ such that all the edges $x'Y'$ with $x' \in Z'$ have the same colour; we shall call this colour *associated* with Y' .

 α, β Z'

associated

The sets Z' can lie within their supersets Y' in $\binom{k'}{k}$ ways, as follows. Let X' be linearly ordered. Then for every $Y' \in [X']^{k'}$ there is a unique order-preserving bijection $\sigma_{Y'}: Y' \rightarrow \{1, \dots, k'\}$, which maps Z' to one of $\binom{k'}{k}$ possible images.

 $\sigma_{Y'}$

We now colour $[X']^{k'}$ with the $2\binom{k'}{k}$ elements of the set

$$[\{1, \dots, k'\}]^k \times \{\alpha, \beta\}$$

as colours, giving each $Y' \in [X']^{k'}$ as its colour the pair $(\sigma_{Y'}(Z'), \gamma)$, where γ is the colour α or β associated with Y' . Since $|X'|$ was chosen as the Ramsey number with parameters k' , $2\binom{k'}{k}$ and $k|X| + k - 1$, we know that X' has a monochromatic subset W of cardinality $k|X| + k - 1$. All Z' with $Y' \subseteq W$ thus lie within their Y' in the same way, i.e. there exists an $S \in [\{1, \dots, k'\}]^k$ such that $\sigma_{Y'}(Z') = S$ for all $Y' \in [W]^{k'}$, and all $Y' \in [W]^{k'}$ are associated with the same colour, say with α .

 W α

We now construct the desired embedding φ of P in P' . We first define φ on $X =: \{x_1, \dots, x_n\}$, choosing images $\varphi(x_i) =: w_i \in W$ so that $w_i < w_j$ in our ordering of X' whenever $i < j$. Moreover, we choose the w_i so that exactly $k - 1$ elements of W are smaller than w_1 , exactly $k - 1$ lie between w_i and w_{i+1} for $i = 1, \dots, n - 1$, and exactly $k - 1$ are bigger than w_n . Since $|W| = kn + k - 1$, this can indeed be done (Fig. 9.3.4).

 $\varphi|_X$ x_i, w_i, n

We now define φ on $[X]^k$. Given $Y \in [X]^k$, we wish to choose $\varphi(Y) =: Y' \in [X']^{k'}$ so that the neighbours of Y' among the vertices in $\varphi(X)$ are precisely the images of the neighbours of Y in P , i.e. the k vertices $\varphi(x)$ with $x \in Y$, and so that all these edges at Y' are coloured α . To find such a set Y' , we first fix its subset Z' as $\{\varphi(x) \mid x \in Y\}$ (these are k vertices of type w_i) and then extend Z' by $k' - k$ further vertices $u \in W \setminus \varphi(X)$ to a set $Y' \in [W]^{k'}$, in such a way that Z' lies correctly within Y' , i.e. so that $\sigma_{Y'}(Z') = S$. This can be done, because $k - 1 = k' - k$ other vertices of W lie between any two w_i . Then

 $\varphi|_{[X]^k}$

$$Y' \cap \varphi(X) = Z' = \{\varphi(x) \mid x \in Y\},$$

so Y' has the correct neighbours in $\varphi(X)$, and all the edges between Y' and these neighbours are coloured α (because those neighbours lie in Z' and Y' is associated with α). Finally, φ is injective on $[X]^k$: the images Y' of different vertices Y are distinct, because their intersections with $\varphi(X)$ differ. Hence, our map φ is indeed an embedding of P in P' . \square

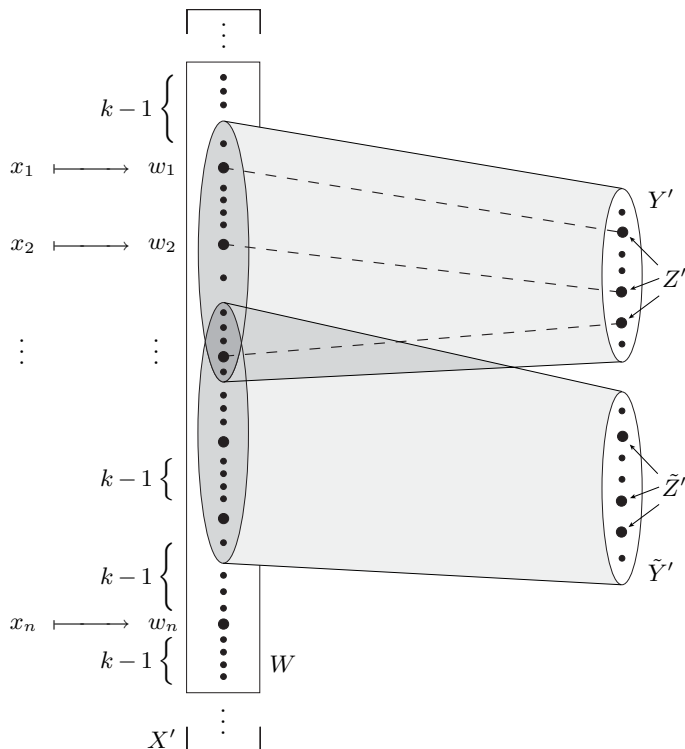


Fig. 9.3.4. The graph of Lemma 9.3.3

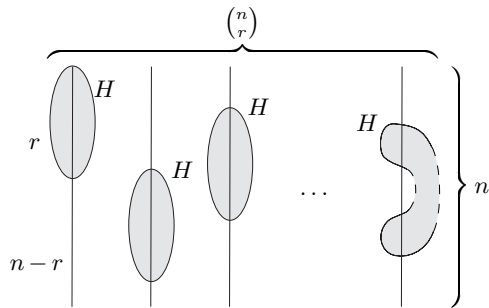
Second proof of Theorem 9.3.1. Let H be given as in the theorem, and let $n := R(r)$ be the Ramsey number of $r := |H|$. Then, for every 2-colouring of its edges, the graph $K = K^n$ contains a monochromatic copy of H —although not necessarily induced.

We start by constructing a graph G^0 , as follows. Imagine the vertices of K to be arranged in a column, and replace every vertex by a row of $\binom{n}{r}$ vertices. Then each of the $\binom{n}{r}$ columns arising can be associated with one of the $\binom{n}{r}$ ways of embedding $V(H)$ in $V(K)$; let us furnish this column with the edges of such a copy of H . The graph G^0 thus arising consists of $\binom{n}{r}$ disjoint copies of H and $(n-r)\binom{n}{r}$ isolated vertices (Fig. 9.3.5).

In order to define G^0 formally, we assume that $V(K) = \{1, \dots, n\}$ and choose copies $H_1, \dots, H_{\binom{n}{r}}$ of H in K with pairwise distinct vertex sets. (Thus, on each r -set in $V(K)$ we have one fixed copy H_j of H .) We then define

$$V(G^0) := \{(i, j) \mid i = 1, \dots, n; j = 1, \dots, \binom{n}{r}\}$$

and

Fig. 9.3.5. The graph G^0

$$E(G^0) := \bigcup_{j=1}^{\binom{n}{r}} \{(i, j)(i', j) \mid ii' \in E(H_j)\}.$$

The idea of the proof now is as follows. Our aim is to reduce the general case of the theorem to the bipartite case dealt with in Lemma 9.3.3. Applying the lemma iteratively to all the pairs of rows of G^0 , we construct a very large graph G such that for every edge colouring of G there is an induced copy of G^0 in G that is monochromatic on all the bipartite subgraphs induced by its pairs of rows, i.e. in which edges between the same two rows always have the same colour. The projection of this $G^0 \subseteq G$ to $\{1, \dots, n\}$ (by contracting its rows) then defines an edge colouring of K . (If the contraction does not yield all the edges of K , colour the missing edges arbitrarily.) By the choice of $|K|$, some $K^r \subseteq K$ will be monochromatic. The H_j inside this K^r then occurs with the same colouring in the j th column of our G^0 , where it is an induced subgraph of G^0 , and hence of G .

Formally, we shall define a sequence G^0, \dots, G^m of n -partite graphs G^k , with n -partition $\{V_1^k, \dots, V_n^k\}$ say, and then let $G := G^m$. The graph G^0 has been defined above; let V_1^0, \dots, V_n^0 be its rows:

$$V_i^0 := \{(i, j) \mid j = 1, \dots, \binom{n}{r}\}. \quad V_i^0$$

Now let e_1, \dots, e_m be an enumeration of the edges of K . For $k = 0, \dots, m-1$, construct G^{k+1} from G^k as follows. If $e_{k+1} = i_1 i_2$, say, let $P = (V_{i_1}^k, V_{i_2}^k, E)$ be the bipartite subgraph of G^k induced by its i_1 th and i_2 th row. By Lemma 9.3.3, P has a bipartite Ramsey graph $P' = (W_1, W_2, E')$. We wish to define $G^{k+1} \supseteq P'$ in such a way that every (monochromatic) embedding $P \rightarrow P'$ can be extended to an embedding $G^k \rightarrow G^{k+1}$ respecting their n -partitions. Let $\{\varphi_1, \dots, \varphi_q\}$ be the set of all embeddings of P in P' , and let

$$V(G^{k+1}) := V_1^{k+1} \cup \dots \cup V_n^{k+1},$$

where

$$V_i^{k+1} := \begin{cases} W_1 & \text{for } i = i_1 \\ W_2 & \text{for } i = i_2 \\ \bigcup_{p=1}^q (V_i^k \times \{p\}) & \text{for } i \notin \{i_1, i_2\}. \end{cases}$$

(Thus for $i \neq i_1, i_2$, we take as V_i^{k+1} just q disjoint copies of V_i^k .) We now define the edge set of G^{k+1} so that the obvious extensions of φ_p to all of $V(G^k)$ become embeddings of G^k in G^{k+1} : for $p = 1, \dots, q$, let $\psi_p: V(G^k) \rightarrow V(G^{k+1})$ be defined by

$$\psi_p(v) := \begin{cases} \varphi_p(v) & \text{for } v \in P \\ (v, p) & \text{for } v \notin P \end{cases}$$

and let

$$E(G^{k+1}) := \bigcup_{p=1}^q \{ \psi_p(v)\psi_p(v') \mid vv' \in E(G^k) \}.$$

Now for every 2-colouring of its edges, G^{k+1} contains an induced copy $\psi_p(G^k)$ of G^k whose edges in P , i.e. those between its i_1 th and i_2 th row, have the same colour: just choose p so that $\varphi_p(P)$ is the monochromatic induced copy of P in P' that exists by Lemma 9.3.3.

We claim that $G := G^m$ satisfies the assertion of the theorem. So let a 2-colouring of the edges of G be given. By the construction of G^m from G^{m-1} , we can find in G^m an induced copy of G^{m-1} such that for $e_m = ii'$ all edges between the i th and the i' th row have the same colour. In the same way, we find inside this copy of G^{m-1} an induced copy of G^{m-2} whose edges between the i th and the i' th row have the same colour also for $ii' = e_{m-1}$. Continuing in this way, we finally arrive at an induced copy of G^0 in G such that, for each pair (i, i') , all the edges between V_i^0 and $V_{i'}^0$ have the same colour. As shown earlier, this G^0 contains a monochromatic induced copy H_j of H . \square

9.4 Ramsey properties and connectivity

According to Ramsey's theorem, every large enough graph G has a very dense or a very sparse induced subgraph of given order, a K^r or $\overline{K^r}$. If we assume that G is connected, we can say a little more:

Proposition 9.4.1. *For every $r \in \mathbb{N}$ there is an $n \in \mathbb{N}$ such that every connected graph of order at least n contains K^r , $K_{1,r}$ or P^r as an induced subgraph.*

Proof. Let $d + 1$ be the Ramsey number of r , let $n := \frac{d}{d-2}(d-1)^r$, and let G be a graph of order at least n . If G has a vertex v of degree at least $d + 1$ then, by Theorem 9.1.1 and the choice of d , either $N(v)$ induces a K^r in G or $\{v\} \cup N(v)$ induces a $K_{1,r}$. On the other hand, if $\Delta(G) \leq d$, then by Proposition 1.3.3 G has radius $> r$, and hence contains two vertices at a distance $\geq r$. Any shortest path in G between these two vertices contains a P^r . \square

In principle, we could now look for a similar set of ‘unavoidable’ k -connected subgraphs for any given connectivity k . To keep these ‘unavoidable sets’ small, it helps to relax the containment relation from ‘induced subgraph’ for $k = 1$ (as above) to ‘topological minor’ for $k = 2$, and on to ‘minor’ for $k = 3$ and $k = 4$. For larger k , no similar results are known.

Proposition 9.4.2. *For every $r \in \mathbb{N}$ there is an $n \in \mathbb{N}$ such that every 2-connected graph of order at least n contains C^r or $K_{2,r}$ as a topological minor.*

Proof. Let d be the n associated with r in Proposition 9.4.1, and let G be a 2-connected graph with at least $\frac{d}{d-2}(d-1)^r$ vertices. By Proposition 1.3.3, either G has a vertex of degree $> d$ or $\text{diam } G \geq \text{rad } G > r$. (1.3.3)
(3.3.6)

In the latter case let $a, b \in G$ be two vertices at distance $> r$. By Menger’s theorem (3.3.6), G contains two independent a – b paths. These form a cycle of length $> r$.

Assume now that G has a vertex v of degree $> d$. Since G is 2-connected, $G - v$ is connected and thus has a spanning tree; let T be a minimal tree in $G - v$ that contains all the neighbours of v . Then every leaf of T is a neighbour of v . By the choice of d , either T has a vertex of degree $\geq r$ or T contains a path of length $\geq r$, without loss of generality linking two leaves. Together with v , such a path forms a cycle of length $\geq r$. A vertex u of degree $\geq r$ in T can be joined to v by r independent paths through T , to form a $TK_{2,r}$. \square

Theorem 9.4.3. (Oporowski, Oxley & Thomas 1993)

For every $r \in \mathbb{N}$ there is an $n \in \mathbb{N}$ such that every 3-connected graph of order at least n contains a wheel of order r or a $K_{3,r}$ as a minor.

Let us call a graph of the form $C^n * \overline{K^2}$ ($n \geq 4$) a *double wheel*, the 1-skeleton of a triangulation of the cylinder as in Fig. 9.4.1 a *crown*, and the 1-skeleton of a triangulation of the Möbius strip a *Möbius crown*.

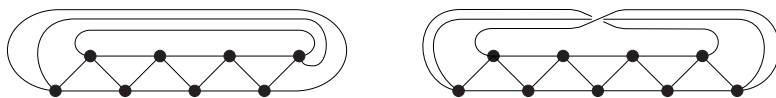


Fig. 9.4.1. A crown and a Möbius crown

Theorem 9.4.4. (Oporowski, Oxley & Thomas 1993)

For every $r \in \mathbb{N}$ there is an $n \in \mathbb{N}$ such that every 4-connected graph with at least n vertices has a minor of order $\geq r$ that is a double wheel, a crown, a Möbius crown, or a $K_{4,s}$.

At first glance, the ‘unavoidable’ substructures presented in the four theorems above may seem to be chosen somewhat arbitrarily. In fact, the contrary is true: these sets are smallest possible, and as such unique.

To make this precise, let us consider graph properties \mathcal{P} each containing arbitrarily large graphs. Given an order relation \leq between graphs (such as the subgraph relation \subseteq , or the minor relation \preceq), we write $\mathcal{P} \leq \mathcal{P}'$ if for every $G \in \mathcal{P}$ there is a $G' \in \mathcal{P}'$ such that $G \leq G'$. If $\mathcal{P} \leq \mathcal{P}'$ as well as $\mathcal{P}' \leq \mathcal{P}$, we call \mathcal{P} and \mathcal{P}' *equivalent* and write $\mathcal{P} \sim \mathcal{P}'$. For example, if \leq is the subgraph relation, \mathcal{P} is the class of all paths, \mathcal{P}' is the class of paths of even length, and \mathcal{S} is the class of all subdivisions of stars, then $\mathcal{P} \sim \mathcal{P}' \leq \mathcal{S} \not\sim \mathcal{P}$.

Kuratowski
set

unique

If \mathcal{C} is a collection of such properties, we call a finite subset $\{\mathcal{P}_1, \dots, \mathcal{P}_k\}$ of \mathcal{C} a *Kuratowski set* for \mathcal{C} (with respect to \leq) if the \mathcal{P}_i are incomparable (i.e., $\mathcal{P}_i \not\leq \mathcal{P}_j$ whenever $i \neq j$) and for every $\mathcal{P} \in \mathcal{C}$ there is an i such that $\mathcal{P}_i \leq \mathcal{P}$. We call this Kuratowski set *unique* if every Kuratowski set for \mathcal{C} can be written as $\{\mathcal{Q}_1, \dots, \mathcal{Q}_k\}$ with $\mathcal{Q}_i \sim \mathcal{P}_i$ for all i .

The essence of our last four theorems can now be stated more comprehensively as follows (cf. Exercise 18).

Theorem 9.4.5.

- (i) *The stars and the paths form the unique (2-element) Kuratowski set for the properties of connected graphs, with respect to the subgraph relation.*
- (ii) *The cycles and the graphs $K_{2,r}$ ($r \in \mathbb{N}$) form the unique (2-element) Kuratowski set for the properties of 2-connected graphs, with respect to the topological minor relation.*
- (iii) *The wheels and the graphs $K_{3,r}$ ($r \in \mathbb{N}$) form the unique (2-element) Kuratowski set for the properties of 3-connected graphs, with respect to the minor relation.*
- (iv) *The double wheels, the crowns, the Möbius crowns, and the graphs $K_{4,r}$ ($r \in \mathbb{N}$) form the unique (4-element) Kuratowski set for the properties of 4-connected graphs, with respect to the minor relation.* □

Exercises

- 1.⁻ Determine the Ramsey number $R(3)$.
- 2.⁻ Deduce the case $k = 2$ (but c arbitrary) of Theorem 9.1.3 directly from Theorem 9.1.1.
3. Can you improve the exponential upper bound on the Ramsey number $R(n)$ for perfect graphs?
- 4.⁺ Construct a graph on \mathbb{R} that has neither a complete nor an edgeless induced subgraph on $|\mathbb{R}| = 2^{\aleph_0}$ vertices. (So Ramsey's theorem does not extend to uncountable sets.)
- 5.⁺ Prove the edge version of the Erdős-Pósa theorem (2.3.2): there exists a function $g: \mathbb{N} \rightarrow \mathbb{R}$ such that, given $k \in \mathbb{N}$, every graph contains either k edge-disjoint cycles or a set of at most $g(k)$ edges meeting all its cycles. (Hint. Consider in each component a normal spanning tree T . If T has many chords xy , use any regular pattern of how the paths xTy intersect to find many edge-disjoint cycles.)
- 6.⁺ Use Ramsey's theorem to show that for any $k, \ell \in \mathbb{N}$ there is an $n \in \mathbb{N}$ such that every sequence of n distinct integers contains an increasing subsequence of length $k + 1$ or a decreasing subsequence of length $\ell + 1$. Find an example showing that $n > k\ell$. Then prove the theorem of Erdős and Szekeres that $n = k\ell + 1$ will do.
7. Sketch a proof of the following theorem of Erdős and Szekeres: for every $k \in \mathbb{N}$ there is an $n \in \mathbb{N}$ such that among any n points in the plane, no three of them collinear, there are k points spanning a convex k -gon, i.e. such that none of them lies in the convex hull of the others.
8. Prove the following result of Schur: for every $k \in \mathbb{N}$ there is an $n \in \mathbb{N}$ such that, for every partition of $\{1, \dots, n\}$ into k sets, at least one of the subsets contains numbers x, y, z such that $x + y = z$.
9. Let (X, \leq) be a totally ordered set, and let $G = (V, E)$ be the graph on $V := [X]^2$ with $E := \{(x, y)(x', y') \mid x < y = x' < y'\}$.
 - (i) Show that G contains no triangle.
 - (ii) Show that $\chi(G)$ will get arbitrarily large if $|X|$ is chosen large enough.
10. A family of sets is called a Δ -system if every two of the sets have the same intersection. Show that every infinite family of sets of the same finite cardinality contains an infinite Δ -system.
11. Prove that for every $r \in \mathbb{N}$ and every tree T there exists a $k \in \mathbb{N}$ such that every graph G with $\chi(G) \geq k$ and $\omega(G) < r$ contains a subdivision of T in which no two branch vertices are adjacent in G (unless they are adjacent in T).
12. Let $m, n \in \mathbb{N}$, and assume that $m - 1$ divides $n - 1$. Show that every tree T of order m satisfies $R(T, K_{1,n}) = m + n - 1$.

13. Prove that $2^c < R(2, c, 3) \leq 3c!$ for every $c \in \mathbb{N}$.
(Hint. Induction on c .)
14. Derive the statement $(*)$ in the first proof of Theorem 9.3.1 from the theorem itself, i.e. show that $(*)$ is only formally stronger than the theorem.
15. Show that, given any two graphs H_1 and H_2 , there exists a graph $G = G(H_1, H_2)$ such that, for every vertex-colouring of G with colours 1 and 2, there is either an induced copy of H_1 coloured 1 or an induced copy of H_2 coloured 2 in G .
16. Show that the Ramsey graph G for H constructed in the second proof of Theorem 9.3.1 does indeed satisfy $\omega(G) = \omega(H)$.
17. The K^r from Ramsey's theorem, last sighted in Proposition 9.4.1, conspicuously fails to make an appearance from Proposition 9.4.2 onwards. Can it be excused?
18. Deduce Theorem 9.4.5 from the other four results in Section 9.4, and vice versa.

Notes

Due to increased interaction with research on random and pseudo-random⁴ structures (the latter being provided, for example, by the regularity lemma), the Ramsey theory of graphs has recently seen a period of major activity and advance. Theorem 9.2.2 is an early example of this development.

For the more classical approach, the introductory text by R.L. Graham, B.L. Rothschild & J.H. Spencer, *Ramsey Theory* (2nd edn.), Wiley 1990, makes stimulating reading. This book includes a chapter on graph Ramsey theory, but is not confined to it. Surveys of finite and infinite Ramsey theory are given by J. Nešetřil and A. Hajnal in their chapters in the *Handbook of Combinatorics* (R.L. Graham, M. Grötschel & L. Lovász, eds.), North-Holland 1995. The Ramsey theory of infinite sets forms a substantial part of combinatorial set theory, and is treated in depth in P. Erdős, A. Hajnal, A. Máté & R. Rado, *Combinatorial Set Theory*, North-Holland 1984. An attractive collection of highlights from various branches of Ramsey theory, including applications in algebra, geometry and point-set topology, is offered in B. Bollobás, *Graph Theory*, Springer GTM 63, 1979.

Theorem 9.2.2 is due to V. Chvátal, V. Rödl, E. Szemerédi & W.T. Trotter, The Ramsey number of a graph with bounded maximum degree, *J. Combin. Theory B* **34** (1983), 239–243. Our proof follows the sketch in J. Komlós & M. Simonovits, Szemerédi's Regularity Lemma and its applications in graph theory, in (D. Miklós, V.T. Sós & T. Szőnyi, eds.) *Paul Erdős is 80*, Vol. 2, Proc. Colloq. Math. Soc. János Bolyai (1996). The theorem marks a breakthrough towards a conjecture of Burr and Erdős (1975), which asserts that the

⁴ Concrete graphs whose structure resembles the structure expected of a random graph are called *pseudo-random*. For example, the bipartite graphs spanned by an ϵ -regular pair of vertex sets in a graph are pseudo-random.

Ramsey numbers of graphs with bounded *average* degree in every subgraph are linear: for every $d \in \mathbb{N}$, the conjecture says, there exists a constant c such that $R(H) \leq c |H|$ for all graphs H with $d(H') \leq d$ for all $H' \subseteq H$. This conjecture has been verified approximately by A. Kostochka and B. Sudakov, On Ramsey numbers of sparse graphs, *Combinatorics, Probability and Computing* **12** (2003), 627–641, who proved that $R(H) \leq |H|^{1+o(1)}$.

Our first proof of Theorem 9.3.1 is based on W. Deuber, A generalization of Ramsey's theorem, in (A. Hajnal, R. Rado & V.T. Sós, eds.) *Infinite and finite sets*, North-Holland 1975. The same volume contains the alternative proof of this theorem by Erdős, Hajnal and Pósa. Rödl proved the same result in his MSc thesis at the Charles University, Prague, in 1973. Our second proof of Theorem 9.3.1, which preserves the clique number of H for G , is due to J. Nešetřil & V. Rödl, A short proof of the existence of restricted Ramsey graphs by means of a partite construction, *Combinatorica* **1** (1981), 199–202.

The two theorems in Section 9.4 are due to B. Oporowski, J. Oxley & R. Thomas, Typical subgraphs of 3- and 4-connected graphs, *J. Combin. Theory B* **57** (1993), 239–257.

In Chapter 1.8 we briefly discussed the problem of when a graph contains an Euler tour, a closed walk traversing every edge exactly once. The simple Theorem 1.8.1 solved that problem quite satisfactorily. Let us now ask the analogous question for vertices: when does a graph G contain a closed walk that contains every vertex of G exactly once? If $|G| \geq 3$, then any such walk is a cycle: a *Hamilton cycle* of G . If G has a Hamilton cycle, it is called *hamiltonian*. Similarly, a path in G containing every vertex of G is a *Hamilton path*.

*Hamilton
cycle*

*Hamilton
path*

To determine whether or not a given graph has a Hamilton cycle is much harder than deciding whether it is Eulerian, and no good characterization is known¹ of the graphs that do. We shall begin this chapter by presenting the standard sufficient conditions for the existence of a Hamilton cycle (Sections 10.1 and 10.2). The rest of the chapter is then devoted to the beautiful theorem of Fleischner that the ‘square’ of every 2-connected graph has a Hamilton cycle. This is one of the main results in the field of Hamilton cycles. The simple proof we present (due to Říha) is still a little longer than other proofs in this book, but not difficult.

10.1 Simple sufficient conditions

What kind of condition might be sufficient for the existence of a Hamilton cycle in a graph G ? Purely global assumptions, like high edge density, will not be enough: we cannot do without the local property that every vertex has at least two neighbours. But neither is any large (but constant) minimum degree sufficient: it is easy to find graphs without a Hamilton cycle whose minimum degree exceeds any given constant bound.

The following classic result derives its significance from this background:

¹ ... or indeed expected to exist; see the notes for details.

Theorem 10.1.1. (Dirac 1952)

Every graph with $n \geq 3$ vertices and minimum degree at least $n/2$ has a Hamilton cycle.

Proof. Let $G = (V, E)$ be a graph with $|G| = n \geq 3$ and $\delta(G) \geq n/2$. Then G is connected: otherwise, the degree of any vertex in the smallest component C of G would be less than $|C| \leq n/2$.

Let $P = x_0 \dots x_k$ be a longest path in G . By the maximality of P , all the neighbours of x_0 and all the neighbours of x_k lie on P . Hence at least $n/2$ of the vertices x_0, \dots, x_{k-1} are adjacent to x_k , and at least $n/2$ of these same $k < n$ vertices x_i are such that $x_0 x_{i+1} \in E$. By the pigeon hole principle, there is a vertex x_i that has both properties, so we have $x_0 x_{i+1} \in E$ and $x_i x_k \in E$ for some $i < k$ (Fig. 10.1.1).

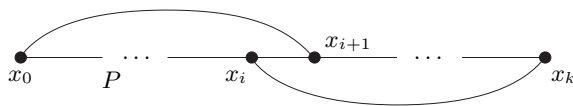


Fig. 10.1.1. Finding a Hamilton cycle in the proof Theorem 10.1.1

We claim that the cycle $C := x_0 x_{i+1} P x_k x_i P x_0$ is a Hamilton cycle of G . Indeed, since G is connected, C would otherwise have a neighbour in $G - C$, which could be combined with a spanning path of C into a path longer than P . \square

Theorem 10.1.1 is best possible in that we cannot replace the bound of $n/2$ with $\lfloor n/2 \rfloor$: if n is odd and G is the union of two copies of $K^{\lfloor n/2 \rfloor}$ meeting in one vertex, then $\delta(G) = \lfloor n/2 \rfloor$ but $\kappa(G) = 1$, so G cannot have a Hamilton cycle. In other words, the high level of the bound of $\delta \geq n/2$ is needed to ensure, if nothing else, that G is 2-connected: a condition just as trivially necessary for hamiltonicity as a minimum degree of at least 2. It would seem, therefore, that prescribing some high (constant) value for κ rather than for δ stands a better chance of implying hamiltonicity. However, this is not so: although every large enough k -connected graph contains a cycle of length at least $2k$ (Ex. 16, Ch. 3), the graphs $K_{k,n}$ show that this is already best possible.

Slightly more generally, a graph G with a separating set S of k vertices such that $G - S$ has more than k components is clearly not hamiltonian. Could it be true that all non-hamiltonian graphs have such a separating set, one that leaves many components compared with its size? We shall address this question in a moment.

For now, just note that such graphs as above also have relatively large independent sets: pick one vertex from each component of $G - S$ to obtain one of order at least $k + 1$. Might we be able to force a Hamilton cycle by forbidding large independent sets?

By itself, the assumption of $\alpha(G) \leq k$ already guarantees a cycle of length at least $|G|/k$ (Ex. 13, Ch. 5). And combined with the assumption of k -connectedness, it does indeed imply hamiltonicity:

Proposition 10.1.2. *Every graph G with $|G| \geq 3$ and $\alpha(G) \leq \kappa(G)$ has a Hamilton cycle.*

Proof. Put $\kappa(G) =: k$, and let C be a longest cycle in G . Enumerate the vertices of C cyclically, say as $V(C) = \{v_i \mid i \in \mathbb{Z}_n\}$ with $v_i v_{i+1} \in E(C)$ for all $i \in \mathbb{Z}_n$. If C is not a Hamilton cycle, pick a vertex $v \in G - C$ and a v - C fan $\mathcal{F} = \{P_i \mid i \in I\}$ in G , where $I \subseteq \mathbb{Z}_n$ and each P_i ends in v_i . Let \mathcal{F} be chosen with maximum cardinality; then $vv_j \notin E(G)$ for any $j \notin I$, and

$$|\mathcal{F}| \geq \min\{k, |C|\} \quad (1)$$

by Menger's theorem (3.3.4).

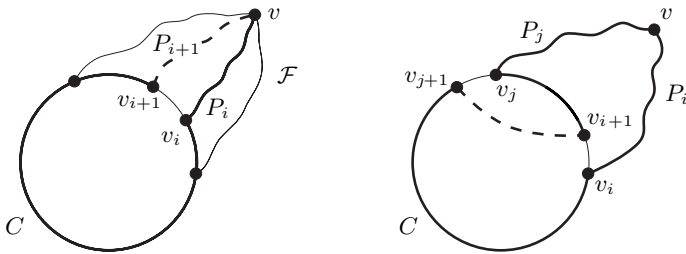


Fig. 10.1.2. Two cycles longer than C

For every $i \in I$, we have $i+1 \notin I$: otherwise, $(C \cup P_i \cup P_{i+1}) - v_i v_{i+1}$ would be a cycle longer than C (Fig. 10.1.2, left). Thus $|\mathcal{F}| < |C|$, and hence $|I| = |\mathcal{F}| \geq k$ by (1). Furthermore, $v_{i+1} v_{j+1} \notin E(G)$ for all $i, j \in I$, as otherwise $(C \cup P_i \cup P_j) + v_{i+1} v_{j+1} - v_i v_{i+1} - v_j v_{j+1}$ would be a cycle longer than C (Fig. 10.1.2, right). Hence $\{v_{i+1} \mid i \in I\} \cup \{v\}$ is a set of $k+1$ or more independent vertices in G , contradicting $\alpha(G) \leq k$. \square

Let us return to the question whether an assumption that no small separator leaves many components can guarantee a Hamilton cycle. A graph G is called t -tough, where $t > 0$ is any real number, if for every separator S the graph $G - S$ has at most $|S|/t$ components. Clearly, hamiltonian graphs must be 1-tough—so what about the converse?

Unfortunately, it is not difficult to find even small graphs that are 1-tough but have no Hamilton cycle (Exercise 5), so toughness does not provide a characterization of hamiltonian graphs in the spirit of Menger's theorem or Tutte's 1-factor theorem. However, a famous conjecture asserts that t -toughness for some t will force hamiltonicity:

(3.3.4)
 k

t -tough

Toughness Conjecture. (Chvátal 1973)

There exists an integer t such that every t -tough graph has a Hamilton cycle.

The toughness conjecture was long expected to hold even with $t = 2$. This has recently been disproved, but the general conjecture remains open. See the exercises for how the conjecture ties in with the results given in the remainder of this chapter.

It may come as a surprise to learn that hamiltonicity is also related to the four colour problem. As we noted in Chapter 6.6, the four colour theorem is equivalent to the non-existence of a planar snark, i.e. to the assertion that every bridgeless planar cubic graph has a 4-flow. It is easily checked that ‘bridgeless’ can be replaced with ‘3-connected’ in this assertion, and that every hamiltonian graph has a 4-flow (Ex. 12, Ch. 6). For a proof of the four colour theorem, therefore, it would suffice to show that every 3-connected planar cubic graph has a Hamilton cycle!

Unfortunately, this is not the case: the first counterexample was found by Tutte in 1946. Ten years later, Tutte proved the following deep theorem as a best possible weakening:

Theorem 10.1.3. (Tutte 1956)

Every 4-connected planar graph has a Hamilton cycle.

Although, at first glance, it appears that the study of Hamilton cycles is a part of graph theory that cannot possibly extend to infinite graphs, there is a fascinating conjecture that does just that. Recall that a *circle* in an infinite graph G is a homeomorphic copy of the unit circle S^1 in the topological space $|G|$ formed by G and its ends (see Chapter 8.5). A *Hamilton circle* of G is a circle that contains every vertex of G .

Hamilton
circle

Conjecture. (Bruhn 2003)

Every locally finite 4-connected planar graph has a Hamilton circle.

10.2 Hamilton cycles and degree sequences

Historically, Dirac’s theorem formed the point of departure for the discovery of a series of weaker and weaker degree conditions, all sufficient for hamiltonicity. The development culminated in a single theorem that encompasses all the earlier results: the theorem we shall prove in this section.

If G is a graph with n vertices and degrees $d_1 \leq \dots \leq d_n$, then the n -tuple (d_1, \dots, d_n) is called the *degree sequence* of G . Note that this

degree
sequence

sequence is unique, even though G has several vertex enumerations giving rise to its degree sequence. Let us call an arbitrary integer sequence (a_1, \dots, a_n) *hamiltonian* if every graph with n vertices and a degree sequence pointwise greater than (a_1, \dots, a_n) is hamiltonian. (A sequence (d_1, \dots, d_n) is *pointwise greater* than (a_1, \dots, a_n) if $d_i \geq a_i$ for all i .)

hamiltonian
sequence

pointwise
greater

The following theorem characterizes all hamiltonian sequences:

Theorem 10.2.1. (Chvátal 1972)

An integer sequence (a_1, \dots, a_n) such that $0 \leq a_1 \leq \dots \leq a_n < n$ and $n \geq 3$ is hamiltonian if and only if the following holds for every $i < n/2$:

$$a_i \leq i \Rightarrow a_{n-i} \geq n-i.$$

Proof. Let (a_1, \dots, a_n) be an arbitrary integer sequence such that $0 \leq a_1 \leq \dots \leq a_n < n$ and $n \geq 3$. We first assume that this sequence satisfies the condition of the theorem and prove that it is hamiltonian. (a_1, \dots, a_n)

Suppose not. Then there exists a graph whose degree sequence (d_1, \dots, d_n) satisfies

$$d_i \geq a_i \quad \text{for all } i \quad (1)$$

(d_1, \dots, d_n)

but which has no Hamilton cycle. Let $G = (V, E)$ be such a graph, $G = (V, E)$
chosen with the maximum number of edges.

By (1), our assumptions for (a_1, \dots, a_n) transfer to the degree sequence (d_1, \dots, d_n) of G ; thus,

$$d_i \leq i \Rightarrow d_{n-i} \geq n-i \quad \text{for all } i < n/2. \quad (2)$$

Let x, y be distinct and non-adjacent vertices in G , with $d(x) \leq d(y)$ x, y
and $d(x) + d(y)$ as large as possible. One easily checks that the degree sequence of $G + xy$ is pointwise greater than (d_1, \dots, d_n) , and hence than (a_1, \dots, a_n) . Hence, by the maximality of G , the new edge xy lies on a Hamilton cycle H of $G + xy$. Then $H - xy$ is a Hamilton path x_1, \dots, x_n x_1, \dots, x_n
in G , with $x_1 = x$ and $x_n = y$ say.

As in the proof of Dirac's theorem, we now consider the index sets

$$I := \{i \mid xx_{i+1} \in E\} \quad \text{and} \quad J := \{j \mid x_jy \in E\}.$$

Then $I \cup J \subseteq \{1, \dots, n-1\}$, and $I \cap J = \emptyset$ because G has no Hamilton cycle. Hence

$$d(x) + d(y) = |I| + |J| < n, \quad (3)$$

so $h := d(x) < n/2$ by the choice of x . h

Since $x_iy \notin E$ for all $i \in I$, all these x_i were candidates for the choice of x (together with y). Our choice of $\{x, y\}$ with $d(x) + d(y)$ maximum thus implies that $d(x_i) \leq d(x)$ for all $i \in I$. Hence G has at

least $|I| = h$ vertices of degree at most h , so $d_h \leq h$. By (2), this implies that $d_{n-h} \geq n - h$, i.e. the $h + 1$ vertices with the degrees d_{n-h}, \dots, d_n all have degree at least $n - h$. Since $d(x) = h$, one of these vertices, z say, is not adjacent to x . Since

$$d(x) + d(z) \geq h + (n - h) = n,$$

this contradicts the choice of x and y by (3).

Let us now show that, conversely, for every sequence (a_1, \dots, a_n) as in the theorem, but with

$$a_h \leq h \quad \text{and} \quad a_{n-h} \leq n - h - 1$$

for some $h < n/2$, there exists a graph that has a pointwise greater degree sequence than (a_1, \dots, a_n) but no Hamilton cycle. As the sequence

$$(\underbrace{h, \dots, h}_{h \text{ times}}, \underbrace{n - h - 1, \dots, n - h - 1}_{n - 2h \text{ times}}, \underbrace{n - 1, \dots, n - 1}_{h \text{ times}})$$

is pointwise greater than (a_1, \dots, a_n) , it suffices to find a graph with this degree sequence that has no Hamilton cycle.

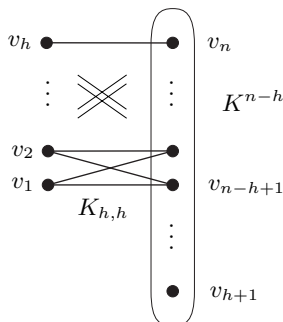


Fig. 10.2.1. Any cycle containing v_1, \dots, v_h misses v_{h+1}

Figure 10.2.1 shows such a graph, with vertices v_1, \dots, v_n and the edge set

$$\{v_i v_j \mid i, j > h\} \cup \{v_i v_j \mid i \leq h; j > n - h\};$$

it is the union of a K^{n-h} on the vertices v_{h+1}, \dots, v_n and a $K_{h,h}$ with partition sets $\{v_1, \dots, v_h\}$ and $\{v_{n-h+1}, \dots, v_n\}$. \square

By applying Theorem 10.2.1 to $G * K^1$, one can easily prove the following adaptation of the theorem to Hamilton paths. Let an integer sequence be called *path-hamiltonian* if every graph with a pointwise greater degree sequence has a Hamilton path.

Corollary 10.2.2. *An integer sequence (a_1, \dots, a_n) such that $n \geq 2$ and $0 \leq a_1 \leq \dots \leq a_n < n$ is path-hamiltonian if and only if every $i \leq n/2$ is such that $a_i < i \Rightarrow a_{n+1-i} \geq n - i$. \square*

10.3 Hamilton cycles in the square of a graph

Given a graph G and a positive integer d , we denote by G^d the graph on $V(G)$ in which two vertices are adjacent if and only if they have distance at most d in G . Clearly, $G = G^1 \subseteq G^2 \subseteq \dots$. Our goal in this section is to prove the following fundamental result:

Theorem 10.3.1. (Fleischner 1974)
If G is a 2-connected graph, then G^2 has a Hamilton cycle.

We begin with three simple lemmas. Let us say that an edge $e \in G^2$ *bridges* a vertex $v \in G$ if its ends are neighbours of v in G .

Lemma 10.3.2. *Let $P = v_0 \dots v_k$ be a path ($k \geq 1$), and let G be the graph obtained from P by adding two vertices u, w , together with the edges uv_1 and wv_k (Fig. 10.3.1).*

- (i) P^2 contains a path Q from v_0 to v_1 with $V(Q) = V(P)$ and $v_{k-1}v_k \in E(Q)$, such that each of the vertices v_1, \dots, v_{k-1} is bridged by an edge of Q .
- (ii) G^2 contains disjoint paths Q from v_0 to v_k and Q' from u to w , such that $V(Q) \cup V(Q') = V(G)$ and each of the vertices v_1, \dots, v_k is bridged by an edge of Q or Q' .

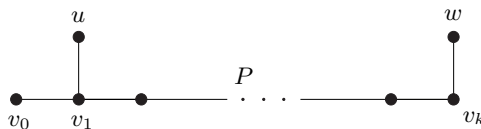


Fig. 10.3.1. The graph G in Lemma 10.3.2

Proof. (i) If k is even, let $Q := v_0v_2 \dots v_{k-2}v_kv_{k-1}v_{k-3} \dots v_3v_1$. If k is odd, let $Q := v_0v_2 \dots v_{k-1}v_kv_{k-2} \dots v_3v_1$.

(ii) If k is even, let $Q := v_0v_2 \dots v_{k-2}v_k$; if k is odd, let $Q := v_0v_1v_3 \dots v_{k-2}v_k$. In both cases, let Q' be the u - w path on the remaining vertices of G^2 . \square

Lemma 10.3.3. *Let $G = (V, E)$ be a cubic multigraph with a Hamilton cycle C . Let $e \in E(C)$ and $f \in E \setminus E(C)$ be edges with a common end v (Fig. 10.3.2). Then there exists a closed walk in G that traverses e once, every other edge of C once or twice, and every edge in $E \setminus E(C)$ once. This walk can be chosen to contain the triple (e, v, f) , that is, it traverses e in the direction of v and then leaves v by the edge f .*

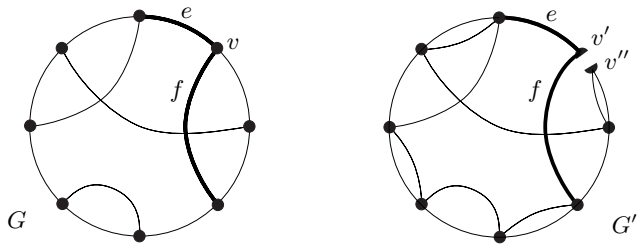


Fig. 10.3.2. The multigraphs G and G' in Lemma 10.3.3

(1.2.1) *Proof.* By Proposition 1.2.1, C has even length. Replace every
(1.8.1) other edge of C by a double edge, in such a way that e does not get replaced. In the arising 4-regular multigraph G' , split v into two vertices v', v'' , making v' incident with e and f , and v'' incident with the other two edges at v (Fig. 10.3.2). By Theorem 1.8.1 this multigraph has an Euler tour, which induces the desired walk in G . \square

Lemma 10.3.4. *For every 2-connected graph G and $x \in V(G)$, there is a cycle $C \subseteq G$ that contains x as well as a vertex $y \neq x$ with $N_G(y) \subseteq V(C)$.*

Proof. If G has a Hamilton cycle, there is nothing more to show. If not, let $C' \subseteq G$ be any cycle containing x ; such a cycle exists, since G is 2-connected. Let D be a component of $G - C'$. Assume that C' and D are chosen so that $|D|$ is minimal. Since G is 2-connected, D has at least two neighbours on C' . Then C' contains a path P between two such neighbours u and v , whose interior \dot{P} does not contain x and has no neighbour in D (Fig. 10.3.3). Replacing P in C' by a u - v path

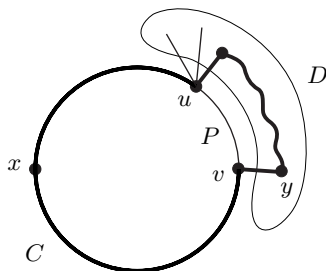


Fig. 10.3.3. The proof of Lemma 10.3.4

through D , we obtain a cycle C that contains x and a vertex $y \in D$. If y had a neighbour z in $G - C$, then z would lie in a component $D' \subsetneq D$ of $G - C$, contradicting the choice of C' and D . Hence all the neighbours of y lie on C , and C satisfies the assertion of the lemma. \square

Proof of Theorem 10.3.1. We show by induction on $|G|$ that, given any vertex $x^* \in G$, there is a Hamilton cycle H in G^2 with the following property:

$$\text{Both edges of } H \text{ at } x^* \text{ lie in } G. \quad (*)$$

For $|G| = 3$ we have $G = K^3$, and the assertion is trivial. So let $|G| \geq 4$, assume the assertion for graphs of smaller order, and let $x^* \in V(G)$ be given. By Lemma 10.3.4, there is a cycle $C \subseteq G$ that contains both x^* and a vertex $y^* \neq x^*$ whose neighbours in G all lie on C .

If C is a Hamilton cycle of G , there is nothing to show; so assume that $G - C \neq \emptyset$. Consider a component D of $G - C$. Let \tilde{D} denote the graph $G/(G - D)$ obtained from G by contracting $G - D$ into a new vertex \tilde{x} . If $|D| = 1$, set $\mathcal{P}(D) := \{D\}$. If $|D| > 1$, then \tilde{D} is again 2-connected. Hence, by the induction hypothesis, \tilde{D}^2 has a Hamilton cycle \tilde{C} whose edges at \tilde{x} both lie in \tilde{D} . Note that the path $\tilde{C} - \tilde{x}$ may have some edges that do not lie in G^2 : edges joining two neighbours of \tilde{x} that have no common neighbour in G (and are themselves non-adjacent in G). Let \tilde{E} denote the set of these edges, and let $\mathcal{P}(D)$ denote the set of components of $(\tilde{C} - \tilde{x}) - \tilde{E}$; this is a set of paths in G^2 whose ends are adjacent to \tilde{x} in \tilde{D} (Fig. 10.3.4).

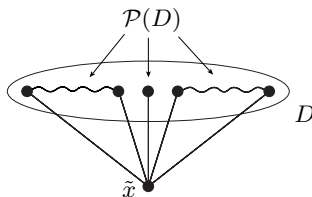


Fig. 10.3.4. $\mathcal{P}(D)$ consists of three paths, one of which is trivial

Let \mathcal{P} denote the union of the sets $\mathcal{P}(D)$ over all components D of $G - C$. Clearly, \mathcal{P} has the following properties:

The elements of \mathcal{P} are pairwise disjoint paths in G^2 avoiding C , and $V(G) = V(C) \cup \bigcup_{P \in \mathcal{P}} V(P)$. Every end y of a path $P \in \mathcal{P}$ has a neighbour on C in G ; we choose such a neighbour and call it the *foot* of P at y . (1)

If $P \in \mathcal{P}$ is trivial, then P has exactly one foot. If P is non-trivial, then P has a foot at each of its ends. These two feet need not be distinct, however; so any non-trivial P has either one or two feet.

We shall now modify \mathcal{P} a little, preserving the properties summarized under (1); no properties of \mathcal{P} other than those will be used later in the proof. If a vertex of C is a foot of two distinct paths $P, P' \in \mathcal{P}$, say at $y \in P$ and at $y' \in P'$, then yy' is an edge and $Pyy'P'$ is a path in G^2 ; we replace P and P' in \mathcal{P} by this path. We repeat this modification of \mathcal{P} until the following holds:

$$\text{No vertex of } C \text{ is a foot of two distinct paths in } \mathcal{P}. \quad (2)$$

$\mathcal{P}_1, \mathcal{P}_2$
 X_1, X_2 For $i = 1, 2$ let $\mathcal{P}_i \subseteq \mathcal{P}$ denote the set of all paths in \mathcal{P} with exactly i feet, and let $X_i \subseteq V(C)$ denote the set of all feet of paths in \mathcal{P}_i . Then $X_1 \cap X_2 = \emptyset$ by (2), and $y^* \notin X_1 \cup X_2$.

Let us also simplify G a little; again, these changes will affect neither the paths in \mathcal{P} nor the validity of (1) and (2). First, we shall assume from now on that all elements of \mathcal{P} are paths in G itself, not just in G^2 . This assumption may give us some additional edges for G^2 , but we shall not use these in our construction of the desired Hamilton cycle H . (Indeed, H will contain all the paths from \mathcal{P} whole, as subpaths.) Thus if H lies in G^2 and satisfies (*) for the modified version of G , it will do so also for the original. For every $P \in \mathcal{P}$, we further delete all P - C edges in G except those between the ends of P and its corresponding feet. Finally, we delete all chords of C in G . We are thus assuming without loss of generality:

$$\begin{aligned} &\text{The only edges of } G \text{ between } C \text{ and a path } P \in \mathcal{P} \text{ are} \\ &\text{the two edges between the ends of } P \text{ and its corresponding} \\ &\text{feet. (If } |P| = 1, \text{ these two edges coincide.) The only edges} \\ &\text{of } G \text{ with both ends on } C \text{ are the edges of } C \text{ itself.} \end{aligned} \quad (3)$$

Our goal is to construct the desired Hamilton cycle H of G^2 from the paths in \mathcal{P} and suitable paths in C^2 . As a first approximation, we shall construct a closed walk W in the graph

$$\tilde{G} \qquad \tilde{G} := G - \bigcup \mathcal{P}_1,$$

a walk that will already satisfy a (*)-type condition and traverse every path in \mathcal{P}_2 exactly once. Later, we shall modify W so that it passes through every vertex of C exactly once and, finally, so as to include the paths from \mathcal{P}_1 . For the construction of W we assume that $\mathcal{P}_2 \neq \emptyset$; the case of $\mathcal{P}_2 = \emptyset$ is much simpler and will be treated later.

We start by choosing a fixed cyclic orientation of C , a bijection $i \mapsto v_i$ from $\mathbb{Z}_{|C|}$ to $V(C)$ with $v_i v_{i+1} \in E(C)$ for all $i \in \mathbb{Z}_{|C|}$. Let us

think of this orientation as clockwise; then every vertex $v_i \in C$ has a *right* neighbour $v_i^+ := v_{i+1}$ and a *left* neighbour $v_i^- := v_{i-1}$. Accordingly, the edge v^-v lies to the *left* of v , the edge vv^+ lies on its *right*, and so on.

v^+ , *right*
 v^- , *left*

A non-trivial path $P = v_i v_{i+1} \dots v_{j-1} v_j$ in C such that $V(P) \cap X_2 = \{v_i, v_j\}$ will be called an *interval*, with *left end* v_i and *right end* v_j . Thus, C is the union of $|X_2| = 2|\mathcal{P}_2|$ intervals. As usual, we write $P =: [v_i, v_j]$ and set $(v_i, v_j) := \overset{\circ}{P}$ as well as $[v_i, v_j) := P\overset{\circ}{v}_j$ and $(v_i, v_j] := \overset{\circ}{v}_i P$. For intervals $[u, v]$ and $[v, w]$ with a common end v we say that $[u, v]$ lies to the *left* of $[v, w]$, and $[v, w]$ lies to the *right* of $[u, v]$. We denote the unique interval $[v, w]$ with $x^* \in (v, w)$ as I^* , the path in \mathcal{P}_2 with foot w as P^* , and the path I^*wP^* as Q^* .

interval
 $[v, w]$ etc.

I^*, P^*
 Q^*

For the construction of W , we may think of \tilde{G} as a multigraph M on X_2 whose edges are the intervals on C and the paths in \mathcal{P}_2 (with their feet as ends). By (2), M is cubic, so we may apply Lemma 10.3.3 with $e := I^*$ and $f := P^*$. The lemma provides us with a closed walk W in \tilde{G} which traverses I^* once, every other interval of C once or twice, and every path in \mathcal{P}_2 once. Moreover, W contains Q^* as a subpath. The two edges at x^* of this path lie in G ; in this sense, W already satisfies (*).

W

Let us now modify W so that W passes through every vertex of C exactly once. Simultaneously, we shall prepare for the later inclusion of the paths from \mathcal{P}_1 by defining a map $v \mapsto e(v)$ that is injective on X_1 and assigns to every $v \in X_1$ an edge $e(v)$ of the modified W with the following property:

$e(v)$

The edge $e(v)$ either bridges v or is incident with it. In the latter case, $e(v) \in C$ and $e(v) \neq vx^$. (**)*

For simplicity, we shall define the map $v \mapsto e(v)$ on all of $V(C) \setminus X_2$, a set that includes X_1 by (2). To ensure injectivity on X_1 , we only have to make sure that no edge $vw \in C$ is chosen both as $e(v)$ and as $e(w)$. Indeed, since $|X_1| \geq 2$ if injectivity is a problem, and $\mathcal{P}_2 \neq \emptyset$ by assumption, we have $|C - y^*| \geq |X_1| + 2|\mathcal{P}_2| \geq 4$ and hence $|C| \geq 5$; thus, no edge of G^2 can bridge more than one vertex of C , or bridge a vertex of C and lie on C at the same time.

For our intended adjustments of W at the vertices of C , we consider the intervals of C one at a time. By definition of W , every interval is of one of the following three types:

Type 1: W traverses I once;

Type 2: W traverses I twice, in one direction and back immediately afterwards (formally: W contains a triple (e, x, e) with $x \in X_2$ and $e \in E(I)$);

Type 3: W traverses I twice, on separate occasions (i.e., there is no triple as above).

dead end

By definition of W , the interval I^* is of type 1. The vertex x in the definition of a type 2 interval will be called the *dead end* of that interval. Finally, since Q^* is a subpath of W and W traverses both I^* and P^* only once, we have:

The interval to the right of I^ is of type 2 and has its dead end on the left.* (4)

I, x_1, x_2
 y_1, y_2
 I^-

Consider a fixed interval $I = [x_1, x_2]$. Let y_1 be the neighbour of x_1 , and y_2 the neighbour of x_2 on a path in \mathcal{P}_2 . Let I^- denote the interval to the left of I .

Suppose first that I is of type 1. We then leave W unchanged on I . If $I \neq I^*$ we choose as $e(v)$, for each $v \in \dot{I}$, the edge to the left of v . As $I^- \neq I^*$ by (4), and hence $x_1 \neq x^*$, these choices of $e(v)$ satisfy (**). If $I = I^*$, we define $e(v)$ as the edge left of v if $v \in (x_1, x^*] \cap \dot{I}$, and as the edge right of v if $v \in (x^*, x_2)$. These choices of $e(v)$ are again compatible with (**).

Suppose now that I is of type 2. Assume first that x_2 is the dead end of I . Then W contains the walk $y_1 x_1 I x_2 I x_1 I^-$ (possibly in reverse order). We now apply Lemma 10.3.2 (i) with $P := y_1 x_1 I \hat{x}_2$, and replace in W the subwalk $y_1 x_1 I x_2 I x_1$ by the y_1 - x_1 path $Q \subseteq G^2$ of the lemma (Fig. 10.3.5). Then $V(\hat{Q}) = V(P) \setminus \{y_1, x_1\} = V(\hat{I})$. The vertices

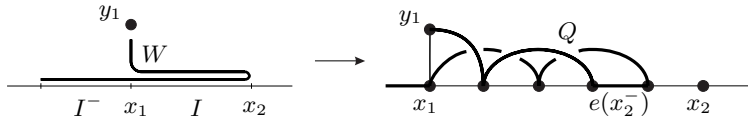


Fig. 10.3.5. How to modify W on an interval of type 2

$v \in (x_1, x_2^-)$ are each bridged by an edge of Q , which we choose as $e(v)$. As $e(x_2^-)$ we choose the edge to the left of x_2^- (unless $x_2^- = x_1$). This edge, too, lies on Q , by the lemma. Moreover, by (4) it is not incident with x^* (since x_2 is the dead end of I , by assumption) and hence satisfies (**). The case that x_1 is the dead end of I can be treated in the same way: using Lemma 10.3.2 (i), we replace in W the subwalk $y_2 x_2 I x_1 I x_2$ by a y_2 - x_2 path $Q \subseteq G^2$ with $V(\hat{Q}) = V(\hat{I})$, choose as $e(v)$ for $v \in (x_1^+, x_2)$ an edge of Q bridging v , and define $e(x_1^+)$ as the edge to the right of x_1^+ (unless $x_1^+ = x_2$).

Suppose finally that I is of type 3. Since W traverses the edge $y_1 x_1$ only once and the interval I^- no more than twice, W contains $y_1 x_1 I$ and $I^- \cup I$ as subpaths, and I^- is of type 1. By (4), however, $I^- \neq I^*$. Hence, when $e(v)$ was defined for the vertices $v \in \dot{I}^-$, the rightmost edge $x_1^- x_1$ of I^- was not chosen as $e(v)$ for any v , so we may now replace this edge. Since W traverses I^+ no more than twice, it must traverse the edge $x_2 y_2$ immediately after one of its two subpaths $y_1 x_1 I$ and $x_1^- x_1 I$.

Take the starting vertex of this subpath (y_1 or x_1^-) as the vertex u in Lemma 10.3.2 (ii), and the other vertex in $\{y_1, x_1^-\}$ as v_0 ; moreover, set $v_k := x_2$ and $w := y_2$. Then the lemma enables us to replace these two subpaths of W between $\{y_1, x_1^-\}$ and $\{x_2, y_2\}$ by disjoint paths in G^2 (Fig. 10.3.6), and furthermore assigns to every vertex $v \in \dot{I}$ an edge $e(v)$ of one of those paths, bridging v .

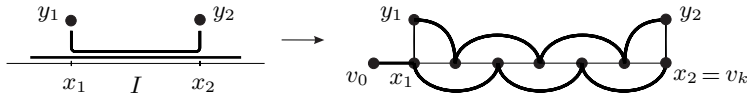


Fig. 10.3.6. A type 3 modification for the case $u = y_1$ and k odd

Following the above modifications, W is now a closed walk in \tilde{G}^2 . Let us check that, moreover, W contains every vertex of \tilde{G} exactly once. For vertices of the paths in \mathcal{P}_2 this is clear, because W still traverses every such path once and avoids it otherwise. For the vertices of $C - X_2$, it follows from the above modifications by Lemma 10.3.2. So how about the vertices in X_2 ?

Let $x \in X_2$ be given, and let y be its neighbour on a path in \mathcal{P}_2 . Let I_1 denote the interval I that satisfied $yxI \subseteq W$ before the modification of W , and let I_2 denote the other interval ending in x . If I_1 is of type 1, then I_2 is of type 2 with dead end x . In this case, x was retained in W when W was modified on I_1 but skipped when W was modified on I_2 , and is thus contained exactly once in W now. If I_1 is of type 2, then x is not its dead end, and I_2 is of type 1. The subwalk of W that started with yx and then went along I_1 and back, was replaced with a y - x path. This path is now followed on W by the unchanged interval I_2 , so in this case too the vertex x is now contained in W exactly once. Finally, if I_1 is of type 3, then x was contained in one of the replacement paths Q, Q' from Lemma 10.3.2 (ii); as these paths were disjoint by the assertion of the lemma, x is once more left on W exactly once.

We have thus shown that W , after the modifications, is a closed walk in \tilde{G}^2 containing every vertex of \tilde{G} exactly once, so W defines a Hamilton cycle \tilde{H} of \tilde{G}^2 . Since W still contains the path Q^* , \tilde{H} satisfies (*).

\tilde{H}

Up until now, we have assumed that \mathcal{P}_2 is non-empty. If $\mathcal{P}_2 = \emptyset$, let us set $\tilde{H} := \tilde{G} = C$; then, again, \tilde{H} satisfies (*). It remains to turn \tilde{H} into a Hamilton cycle H of G^2 by incorporating the paths from \mathcal{P}_1 . In order to be able to treat the case of $\mathcal{P}_2 = \emptyset$ along with the case of $\mathcal{P}_2 \neq \emptyset$, we define a map $v \mapsto e(v)$ also when $\mathcal{P}_2 = \emptyset$, as follows: for every $v \in C - y^*$, set

\tilde{H}

$$e(v) := \begin{cases} vv^+ & \text{if } v \in [x^*, y^*) \\ vv^- & \text{if } v \in (y^*, x^*). \end{cases}$$

(Here, $[x^*, y^*)$ and (y^*, x^*) denote the obvious paths in C defined analogously to intervals.) As before, this map $v \mapsto e(v)$ is injective, satisfies (**), and is defined on a superset of X_1 ; recall that y^* cannot lie in X_1 by definition.

Let $P \in \mathcal{P}_1$ be a path to be incorporated into \tilde{H} , say with foot $v \in X_1$ and ends y_1, y_2 . (If $|P| = 1$, then $y_1 = y_2$.) Our aim is to replace the edge $e := e(v)$ in \tilde{H} by P ; we thus have to show that the ends of P are joined to those of e by suitable edges of G^2 .

By (2) and (3), v has only two neighbours in \tilde{G} , its neighbours x_1, x_2 on C . If v is incident with e , i.e. if $e = vx_i$ with $i \in \{1, 2\}$, we replace e by the path $vy_1Py_2x_i \subseteq G^2$ (Fig. 10.3.7). If v is not incident

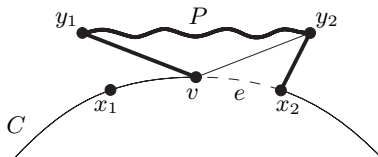


Fig. 10.3.7. Replacing the edge e in \tilde{H}

with e then e bridges v , by (**). Then $e = x_1x_2$, and we replace e by the path $x_1y_1Py_2x_2 \subseteq G^2$ (Fig. 10.3.8). Since $v \mapsto e(v)$ is injective on X_1 , assertion (2) implies that all these modifications of \tilde{H} (one for every $P \in \mathcal{P}_1$) can be performed independently, and hence produce a Hamilton cycle H of G^2 .

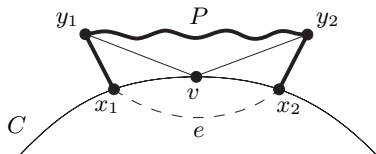


Fig. 10.3.8. Replacing the edge e in \tilde{H}

Let us finally check that H satisfies (*), i.e. that both edges of H at x^* lie in G . Since (*) holds for \tilde{H} , it suffices to show that any edge $e = x^*z$ of \tilde{H} that is not in H (and hence has the form $e = e(v)$ for some $v \in X_1$) was replaced by an x^* - z path whose first edge lies in G .

Where can the vertex v lie? Let us show that v must be incident with e . If not then $\mathcal{P}_2 \neq \emptyset$, and e bridges v . Now $\mathcal{P}_2 \neq \emptyset$ and $v \in X_1$ together imply that $|C - y^*| \geq |X_1| + 2|\mathcal{P}_2| \geq 3$, so $|C| \geq 4$. As $e \in G$ (by (*) for \tilde{H}), the fact that e bridges v thus contradicts (3).

So v is indeed incident with e . Hence $v \in \{x^*, z\}$ by definition of e , while $e \neq vx^*$ by (**). Thus $v = x^*$, and e was replaced by a path of the form $x^*y_1Py_2z$. Since x^*y_1 is an edge of G , this replacement again preserves (*). Therefore H does indeed satisfy (*), and our induction is complete. \square

Just like Tutte's theorem (10.1.3), Fleischner's theorem might extend to infinite graphs with circles:

Conjecture. *The square of every 2-connected locally finite graph contains a Hamilton circle.*

We close the chapter with a far-reaching conjecture generalizing Dirac's theorem:

Conjecture. (Seymour 1974)

Let G be a graph of order $n \geq 3$, and let k be a positive integer. If G has minimum degree

$$\delta(G) \geq \frac{k}{k+1} n,$$

then G has a Hamilton cycle H such that $H^k \subseteq G$.

For $k = 1$, this is precisely Dirac's theorem. The conjecture was proved for large enough n (depending on k) by Komlós, Sárközy and Szemerédi (1998).

Exercises

1. An oriented complete graph is called a *tournament*. Show that every tournament contains a (directed) Hamilton path.
2. Show that every uniquely 3-edge-colourable cubic graph is hamiltonian. ('Unique' means that all 3-edge-colourings induce the same edge partition.)
3. Given an even positive integer k , construct for every $n \geq k$ a k -regular graph of order $2n + 1$.
4. Prove or disprove the following strengthening of Proposition 10.1.2: 'Every k -connected graph G with $|G| \geq 3$ and $\chi(G) \geq |G|/k$ has a Hamilton cycle.'
5. (i) Show that hamiltonian graphs are 1-tough.
(ii) Find a graph that is 1-tough but not hamiltonian.
6. Prove the toughness conjecture for planar graphs. Does it hold with $t = 2$, or even with some $t < 2$?
7. Find a hamiltonian graph whose degree sequence is not hamiltonian.
8. Let G be a graph with fewer than i vertices of degree at most i , for every $i < |G|/2$. Use Chvátal's theorem to show that G is hamiltonian. (Thus in particular, Chvátal's theorem implies Dirac's theorem.)

9. Prove that the square G^2 of a k -connected graph G is k -tough. Use this to deduce Fleischner's theorem for graphs satisfying the toughness conjecture with $t = 2$.
10. Show that Exercise 5(i) has the following weak converse: for every non-hamiltonian graph G there exists a graph G' that has a pointwise greater degree-sequence than G but is not 1-tough.
11. Find a connected graph G whose square G^2 has no Hamilton cycle.
- 12.⁺ Show by induction on $|G|$ that the third power G^3 of a connected graph G contains a Hamilton path between any two vertices. Deduce that G^3 is hamiltonian.
- 13.⁺ Let G be a graph in which every vertex has odd degree. Show that every edge of G lies on an even number of Hamilton cycles.
(Hint. Let $xy \in E(G)$ be given. The Hamilton cycles through xy correspond to the Hamilton paths in $G - xy$ from x to y . Consider the set \mathcal{H} of *all* Hamilton paths in $G - xy$ starting at x , and show that an even number of these end in y . To show this, define a graph on \mathcal{H} so that the desired assertion follows from Proposition 1.2.1.)

Notes

The problem of finding a Hamilton cycle in a graph has the same kind of origin as its Euler tour counterpart and the four colour problem: all three problems come from mathematical puzzles older than graph theory itself. What began as a game invented by W.R. Hamilton in 1857—in which ‘Hamilton cycles’ had to be found on the graph of the dodecahedron—reemerged over a hundred years later as a combinatorial optimization problem of prime importance: the *travelling salesman problem*. Here, a salesman has to visit a number of customers, and his problem is to arrange these in a suitable circular route. (For reasons not included in the mathematical brief, the route has to be such that after visiting a customer the salesman does not pass through that town again.) Much of the motivation for considering Hamilton cycles comes from variations of this algorithmic problem.

The lack of a good characterization of hamiltonicity also has to do with an algorithmic problem: deciding whether or not a given graph is hamiltonian is NP-hard (indeed, this was one of the early prototypes of an NP-complete decision problem), while the existence of a good characterization would place it in $\text{NP} \cap \text{co-NP}$, which is widely believed to equal P. Thus, unless $\text{P} = \text{NP}$, no good characterization of hamiltonicity exists. See the introduction to Chapter 12.5, or the end of the notes for Chapter 12, for more.

The ‘proof’ of the four colour theorem indicated at the end of Section 10.1, which is based on the (false) premise that every 3-connected cubic planar graph is hamiltonian, is usually attributed to the Scottish mathematician P.G. Tait. Following Kempe’s flawed proof of 1879 (see the notes for Chapter 5), it seems that Tait believed to be in possession of at least one ‘new proof of Kempe’s theorem’. However, when he addressed the Edinburgh Mathematical Society on

this subject in 1883, he seems to have been aware that he could not—really—prove the above statement about Hamilton cycles. His account in P.G. Tait, Listing’s topologie, *Phil. Mag.* **17** (1884), 30–46, makes some entertaining reading.

A shorter proof of Tutte’s theorem that 4-connected planar graphs are hamiltonian has been given by C. Thomassen, A theorem on paths in planar graphs, *J. Graph Theory* **7** (1983), 169–176. Tutte’s counterexample to Tait’s assumption that even 3-connectedness suffices (at least for cubic graphs) is shown in Bollobás, and in J.A. Bondy & U.S.R. Murty, *Graph Theory with Applications*, Macmillan 1976 (where Tait’s attempted proof is discussed in some detail).

Bruhn’s conjecture generalizing Tutte’s theorem to infinite graphs was first stated in R. Diestel, The cycle space of an infinite graph, *Combinatorics, Probability and Computing* **14** (2005), 59–79. As the notion of a Hamilton circle is relatively recent, earlier generalizations of Hamilton cycle theorems asked for spanning double rays. Now a ray can pass through a finite separator only finitely often, so a necessary condition for the existence of a spanning ray or double ray is that the graph has at most one or two ends, respectively. Confirming a long-standing conjecture of Nash-Williams, X. Yu, Infinite paths in planar graphs I–III (preprints 2004) announced that a 4-connected planar graph with at most two ends contains a spanning double ray. N. Dean, R. Thomas and X Yu, Spanning paths in infinite planar graphs, *J. Graph Theory* **23** (1996), 163–174, proved Nash-Williams’s conjecture that a one-ended 4-connected planar graph has a spanning ray.

Proposition 10.1.2 is due to Chvátal and Erdős (1972). The toughness invariant and conjecture were proposed by V. Chvátal, Tough graphs and hamiltonian circuits, *Discrete Math.* **5** (1973), 215–228. If true with $t = 2$, the conjecture would have implied Fleischner’s theorem; see Exercise 9. However, it was disproved for $t = 2$ by D. Bauer, H.J. Broersma & H.J. Veldman, Not every 2-tough graph is hamiltonian, *Discrete Appl. Math.* **99** (2000), 317–321. Theorem 10.2.1 is due to V. Chvátal, On Hamilton’s ideals, *J. Combin. Theory B* **12** (1972), 163–168.

Our proof of Fleischner’s theorem is based on S. Říha, A new proof of the theorem by Fleischner, *J. Combin. Theory B* **52** (1991), 117–123. C. Thomassen, Hamiltonian paths in squares of infinite locally finite blocks, *Ann. Discrete Math.* **3** (1978), 269–277, proved that the square of every 2-connected one-ended locally finite graph contains a spanning ray.

Seymour’s conjecture is from P.D. Seymour, Problem 3, in (T.P. McDonough and V.C. Mavron, eds.) *Combinatorics*, Cambridge University Press 1974. Its proof for large n is due to J. Komlós, G.N. Sárközy & E. Szemerédi, Proof of the Seymour conjecture for large graphs, *Ann. Comb.* **2** (1998), 43–60.

At various points in this book, we already encountered the following fundamental theorem of Erdős: *for every integer k there is a graph G with $g(G) > k$ and $\chi(G) > k$* . In plain English: there exist graphs combining arbitrarily large girth with arbitrarily high chromatic number.

How could one prove such a theorem? The standard approach would be to construct a graph with those two properties, possibly in steps by induction on k . However, this is anything but straightforward: the global nature of the second property forced by the first, namely, that the graph should have high chromatic number ‘overall’ but be acyclic (and hence 2-colourable) locally, flies in the face of any attempt to build it up, constructively, from smaller pieces that have the same or similar properties.

In his pioneering paper of 1959, Erdős took a radically different approach: for each n he defined a probability space on the set of graphs with n vertices, and showed that, for some carefully chosen probability measures, the probability that an n -vertex graph has both of the above properties is positive for all large enough n .

This approach, now called the *probabilistic method*, has since unfolded into a sophisticated and versatile proof technique, in graph theory as much as in other branches of discrete mathematics. The theory of *random graphs* is now a subject in its own right. The aim of this chapter is to offer an elementary but rigorous introduction to random graphs: no more than is necessary to understand its basic concepts, ideas and techniques, but enough to give an inkling of the power and elegance hidden behind the calculations.

Erdős’s theorem asserts the existence of a graph with certain properties: it is a perfectly ordinary assertion showing no trace of the randomness employed in its proof. There are also results in random graphs that are generically random even in their statement: these are theorems about *almost all* graphs, a notion we shall meet in Section 11.3. In the

last section, we give a detailed proof of a theorem of Erdős and Rényi that illustrates a proof technique frequently used in random graphs, the so-called *second moment method*.

11.1 The notion of a random graph

Let V be a fixed set of n elements, say $V = \{0, \dots, n-1\}$. Our aim is to turn the set \mathcal{G} of all graphs on V into a probability space, and then to consider the kind of questions typically asked about random objects: What is the probability that a graph $G \in \mathcal{G}$ has this or that property? What is the expected value of a given invariant on G , say its expected girth or chromatic number?

Intuitively, we should be able to generate G randomly as follows. For each $e \in [V]^2$ we decide by some random experiment whether or not e shall be an edge of G ; these experiments are performed independently, and for each the probability of success—i.e. of accepting e as an edge for G —is equal to some fixed¹ number $p \in [0, 1]$. Then if G_0 is some fixed graph on V , with m edges say, the elementary event $\{G_0\}$ has a probability of $p^m q^{\binom{n}{2}-m}$ (where $q := 1 - p$): with this probability, our randomly generated graph G is this particular graph G_0 . (The probability that G is *isomorphic* to G_0 will usually be greater.) But if the probabilities of all the elementary events are thus determined, then so is the entire probability measure of our desired space \mathcal{G} . Hence all that remains to be checked is that such a probability measure on \mathcal{G} , one for which all individual edges occur independently with probability p , does indeed exist.²

In order to construct such a measure on \mathcal{G} formally, we start by defining for every potential edge $e \in [V]^2$ its own little probability space $\Omega_e := \{0_e, 1_e\}$, choosing $P_e(\{1_e\}) := p$ and $P_e(\{0_e\}) := q$ as the probabilities of its two elementary events. As our desired probability space $\mathcal{G} = \mathcal{G}(n, p)$ we then take the product space

$$\Omega := \prod_{e \in [V]^2} \Omega_e.$$

¹ Often, the value of p will depend on the cardinality n of the set V on which our random graphs are generated; thus, p will be the value $p = p(n)$ of some function $n \mapsto p(n)$. Note, however, that V (and hence n) is fixed for the definition of \mathcal{G} : for each n separately, we are constructing a probability space of the graphs G on $V = \{0, \dots, n-1\}$, and within each space the probability that $e \in [V]^2$ is an edge of G has the same value for all e .

² Any reader ready to believe this may skip ahead now to the end of Proposition 11.1.1, without missing anything.

Thus, formally, an element of Ω is a map ω assigning to every $e \in [V]^2$ either 0_e or 1_e , and the probability measure P on Ω is the product measure of all the measures P_e . In practice, of course, we identify ω with the graph G on V whose edge set is

$$E(G) = \{e \mid \omega(e) = 1_e\},$$

and call G a *random graph* on V with edge probability p .

Following standard probabilistic terminology, we may now call any set of graphs on V an *event* in $\mathcal{G}(n, p)$. In particular, for every $e \in [V]^2$ the set

$$A_e := \{\omega \mid \omega(e) = 1_e\}$$

of all graphs G on V with $e \in E(G)$ is an event: the event that e is an edge of G . For these events, we can now prove formally what had been our guiding intuition all along:

Proposition 11.1.1. *The events A_e are independent and occur with probability p .*

Proof. By definition,

$$A_e = \{1_e\} \times \prod_{e' \neq e} \Omega_{e'}.$$

Since P is the product measure of all the measures P_e , this implies

$$P(A_e) = p \cdot \prod_{e' \neq e} 1 = p.$$

Similarly, if $\{e_1, \dots, e_k\}$ is any subset of $[V]^2$, then

$$\begin{aligned} P(A_{e_1} \cap \dots \cap A_{e_k}) &= P\left(\{1_{e_1}\} \times \dots \times \{1_{e_k}\} \times \prod_{e \notin \{e_1, \dots, e_k\}} \Omega_e\right) \\ &= p^k \\ &= P(A_{e_1}) \cdots P(A_{e_k}). \end{aligned}$$

□

As noted before, P is determined uniquely by the value of p and our assumption that the events A_e are independent. In order to calculate probabilities in $\mathcal{G}(n, p)$, it therefore generally suffices to work with these two assumptions: our concrete model for $\mathcal{G}(n, p)$ has served its purpose and will not be needed again.

As a simple example of such a calculation, consider the event that G contains some fixed graph H on a subset of V as a subgraph; let $|H| =: k$ and $\|H\| =: \ell$. The probability of this event $H \subseteq G$ is the product of the probabilities A_e over all the edges $e \in H$, so $P[H \subseteq G] = p^\ell$. In

P

random
graph

event

A_e

k

ℓ

contrast, the probability that H is an *induced* subgraph of G is $p^\ell q^{\binom{k}{2}-\ell}$: now the edges missing from H are required to be missing from G too, and they do so independently with probability q .

The probability P_H that G has an induced subgraph *isomorphic* to H is usually more difficult to compute: since the possible instances of H on subsets of V overlap, the events that they occur in G are not independent. However, the sum (over all k -sets $U \subseteq V$) of the probabilities $P[H \simeq G[U]]$ is always an upper bound for P_H , since P_H is the measure of the union of all those events. For example, if $H = \overline{K}^k$, we have the following trivial upper bound on the probability that G contains an induced copy of H :

[11.2.1]
[11.3.4]

Lemma 11.1.2. *For all integers n, k with $n \geq k \geq 2$, the probability that $G \in \mathcal{G}(n, p)$ has a set of k independent vertices is at most*

$$P[\alpha(G) \geq k] \leq \binom{n}{k} q^{\binom{k}{2}}.$$

Proof. The probability that a fixed k -set $U \subseteq V$ is independent in G is $q^{\binom{k}{2}}$. The assertion thus follows from the fact that there are only $\binom{n}{k}$ such sets U . \square

Analogously, the probability that $G \in \mathcal{G}(n, p)$ contains a K^k is at most

$$P[\omega(G) \geq k] \leq \binom{n}{k} p^{\binom{k}{2}}.$$

Now if k is fixed, and n is small enough that these bounds for the probabilities $P[\alpha(G) \geq k]$ and $P[\omega(G) \geq k]$ sum to less than 1, then \mathcal{G} contains graphs that have neither property: graphs which contain neither a K^k nor a \overline{K}^k induced. But then any such n is a lower bound for the Ramsey number of k !

As the following theorem shows, this lower bound is quite close to the upper bound of $2^{2^{k-3}}$ implied by the proof of Theorem 9.1.1:

Theorem 11.1.3. (Erdős 1947)

For every integer $k \geq 3$, the Ramsey number of k satisfies

$$R(k) > 2^{k/2}.$$

Proof. For $k = 3$ we trivially have $R(3) \geq 3 > 2^{3/2}$, so let $k \geq 4$. We show that, for all $n \leq 2^{k/2}$ and $G \in \mathcal{G}(n, \frac{1}{2})$, the probabilities $P[\alpha(G) \geq k]$ and $P[\omega(G) \geq k]$ are both less than $\frac{1}{2}$.

Since $p = q = \frac{1}{2}$, Lemma 11.1.2 and the analogous assertion for $\omega(G)$ imply the following for all $n \leq 2^{k/2}$ (use that $k! > 2^k$ for $k \geq 4$):

$$\begin{aligned}
P[\alpha(G) \geq k], P[\omega(G) \geq k] &\leq \binom{n}{k} \left(\frac{1}{2}\right)^{\binom{k}{2}} \\
&< (n^k/2^k) 2^{-\frac{1}{2}k(k-1)} \\
&\leq (2^{k^2/2}/2^k) 2^{-\frac{1}{2}k(k-1)} \\
&= 2^{-k/2} \\
&< \frac{1}{2}.
\end{aligned}$$

□

In the context of random graphs, each of the familiar graph invariants (like average degree, connectivity, girth, chromatic number, and so on) may be interpreted as a non-negative *random variable* on $\mathcal{G}(n, p)$, a function

random
variable

$$X: \mathcal{G}(n, p) \rightarrow [0, \infty).$$

The *mean* or *expected* value of X is the number

mean
expectation

$$E(X) := \sum_{G \in \mathcal{G}(n, p)} P(\{G\}) \cdot X(G).$$

 $E(X)$

Note that the operator E , the *expectation*, is linear: we have $E(X+Y) = E(X) + E(Y)$ and $E(\lambda X) = \lambda E(X)$ for any two random variables X, Y on $\mathcal{G}(n, p)$ and $\lambda \in \mathbb{R}$.

Computing the mean of a random variable X can be a simple and effective way to establish the existence of a graph G such that $X(G) < a$ for some fixed $a > 0$ and, moreover, G has some desired property \mathcal{P} . Indeed, if the expected value of X is small, then $X(G)$ cannot be large for more than a few graphs in $\mathcal{G}(n, p)$, because $X(G) \geq 0$ for all $G \in \mathcal{G}(n, p)$. Hence X must be small for many graphs in $\mathcal{G}(n, p)$, and it is reasonable to expect that among these we may find one with the desired property \mathcal{P} .

This simple idea lies at the heart of countless non-constructive existence proofs using random graphs, including the proof of Erdős's theorem presented in the next section. Quantified, it takes the form of the following lemma, whose proof follows at once from the definition of the expectation and the additivity of P :

Lemma 11.1.4. (Markov's Inequality)

Let $X \geq 0$ be a random variable on $\mathcal{G}(n, p)$ and $a > 0$. Then

[11.2.2]
[11.4.1]
[11.4.3]

$$P[X \geq a] \leq E(X)/a.$$

Proof.

$$E(X) = \sum_{G \in \mathcal{G}(n, p)} P(\{G\}) \cdot X(G)$$

$$\begin{aligned}
&\geq \sum_{\substack{G \in \mathcal{G}(n,p) \\ X(G) \geq a}} P(\{G\}) \cdot X(G) \\
&\geq \sum_{\substack{G \in \mathcal{G}(n,p) \\ X(G) \geq a}} P(\{G\}) \cdot a \\
&= P[X \geq a] \cdot a.
\end{aligned}$$

□

Since our probability spaces are finite, the expectation can often be computed by a simple application of *double counting*, a standard combinatorial technique we met before in the proofs of Corollary 4.2.10 and Theorem 5.5.4. For example, if X is a random variable on $\mathcal{G}(n, p)$ that counts the number of subgraphs of G in some fixed set \mathcal{H} of graphs on V , then $E(X)$, by definition, counts the number of pairs (G, H) such that $H \in \mathcal{H}$ and $H \subseteq G$, each weighted with the probability of $\{G\}$. Algorithmically, we compute $E(X)$ by going through the graphs $G \in \mathcal{G}(n, p)$ in an ‘outer loop’ and performing, for each G , an ‘inner loop’ that runs through the graphs $H \in \mathcal{H}$ and counts ‘ $P(\{G\})$ ’ whenever $H \subseteq G$. Alternatively, we may count the same set of weighted pairs with H in the outer and G in the inner loop: this amounts to adding up, over all $H \in \mathcal{H}$, the probabilities $P[H \subseteq G]$.

To illustrate this once in detail, let us compute the expected number of cycles of some given length $k \geq 3$ in a random graph $G \in \mathcal{G}(n, p)$. So let $X: \mathcal{G}(n, p) \rightarrow \mathbb{N}$ be the random variable that assigns to every random graph G its number of k -cycles, the number of subgraphs isomorphic to C^k . Let us write

$$(n)_k := n(n-1)(n-2) \cdots (n-k+1)$$

for the number of sequences of k distinct elements of a given n -set.

[11.2.2]
[11.4.3]

Lemma 11.1.5. *The expected number of k -cycles in $G \in \mathcal{G}(n, p)$ is*

$$E(X) = \frac{(n)_k}{2k} p^k.$$

Proof. For every k -cycle C with vertices in $V = \{0, \dots, n-1\}$, the vertex set of the graphs in $\mathcal{G}(n, p)$, let $X_C: \mathcal{G}(n, p) \rightarrow \{0, 1\}$ denote the *indicator random variable* of C :

$$X_C: G \mapsto \begin{cases} 1 & \text{if } C \subseteq G; \\ 0 & \text{otherwise.} \end{cases}$$

Since X_C takes only 1 as a positive value, its expectation $E(X_C)$ equals the measure $P[X_C = 1]$ of the set of all graphs in $\mathcal{G}(n, p)$ that contain C . But this is just the probability that $C \subseteq G$:

$$E(X_C) = P[C \subseteq G] = p^k. \quad (1)$$

How many such cycles $C = v_0 \dots v_{k-1} v_0$ are there? There are $(n)_k$ sequences $v_0 \dots v_{k-1}$ of distinct vertices in V , and each cycle is identified by $2k$ of those sequences—so there are exactly $(n)_k/2k$ such cycles.

Our random variable X assigns to every graph G its number of k -cycles. Clearly, this is the sum of all the values $X_C(G)$, where C varies over the $(n)_k/2k$ cycles of length k with vertices in V :

$$X = \sum_C X_C.$$

Since the expectation is linear, (1) thus implies

$$E(X) = E\left(\sum_C X_C\right) = \sum_C E(X_C) = \frac{(n)_k}{2k} p^k$$

as claimed. □

11.2 The probabilistic method

Very roughly, the *probabilistic method* in discrete mathematics has developed from the following idea. In order to prove the existence of an object with some desired property, one defines a probability space on some larger—and certainly non-empty—class of objects, and then shows that an element of this space has the desired property with positive probability. The ‘objects’ inhabiting this probability space may be of any kind: partitions or orderings of the vertices of some fixed graph arise as naturally as mappings, embeddings and, of course, graphs themselves. In this section, we illustrate the probabilistic method by giving a detailed account of one of its earliest results: of Erdős’s classic theorem on large girth and chromatic number (Theorem 5.2.5).

Erdős’s theorem says that, given any positive integer k , there is a graph G with girth $g(G) > k$ and chromatic number $\chi(G) > k$. Let us call cycles of length at most k *short*, and sets of $|G|/k$ or more vertices *big*. For a proof of Erdős’s theorem, it suffices to find a graph G without short cycles and without big independent sets of vertices: then the colour classes in any vertex colouring of G are *small* (not big), so we need more than k colours to colour G .

short
big/small

How can we find such a graph G ? If we choose p small enough, then a random graph in $\mathcal{G}(n, p)$ is unlikely to contain any (short) cycles. If we choose p large enough, then G is unlikely to have big independent vertex sets. So the question is: do these two ranges of p overlap, that is, can we choose p so that, for some n , it is both small enough to give $P[g \leq k] < \frac{1}{2}$ and large enough for $P[\alpha \geq n/k] < \frac{1}{2}$? If so, then

$\mathcal{G}(n, p)$ will contain at least one graph without either short cycles or big independent sets.

Unfortunately, such a choice of p is impossible: the two ranges of p do not overlap! As we shall see in Section 11.4, we must keep p below n^{-1} to make the occurrence of short cycles in G unlikely—but for any such p there will most likely be no cycles in G at all (Exercise 18), so G will be bipartite and hence have at least $n/2$ independent vertices.

But all is not lost. In order to make big independent sets unlikely, we shall fix p above n^{-1} , at $n^{\epsilon-1}$ for some $\epsilon > 0$. Fortunately, though, if ϵ is small enough then this will produce only few short cycles in G , even compared with n (rather than, more typically, with n^k). If we then delete a vertex in each of those cycles, the graph H obtained will have no short cycles, and its independence number $\alpha(H)$ will be at most that of G . Since H is not much smaller than G , its chromatic number will thus still be large, so we have found a graph with both large girth and large chromatic number.

To prepare for the formal proof of Erdős's theorem, we first show that an edge probability of $p = n^{\epsilon-1}$ is indeed always large enough to ensure that $G \in \mathcal{G}(n, p)$ 'almost surely' has no big independent set of vertices. More precisely, we prove the following slightly stronger assertion:

Lemma 11.2.1. *Let $k > 0$ be an integer, and let $p = p(n)$ be a function of n such that $p \geq (6k \ln n)n^{-1}$ for n large. Then*

$$\lim_{n \rightarrow \infty} P[\alpha \geq \tfrac{1}{2}n/k] = 0.$$

(11.1.2) *Proof.* For all integers n, r with $n \geq r \geq 2$, and all $G \in \mathcal{G}(n, p)$, Lemma 11.1.2 implies

$$\begin{aligned} P[\alpha \geq r] &\leq \binom{n}{r} q^{\binom{r}{2}} \\ &\leq n^r q^{\binom{r}{2}} \\ &= \left(n q^{(r-1)/2} \right)^r \\ &\leq \left(n e^{-p(r-1)/2} \right)^r; \end{aligned}$$

here, the last inequality follows from the fact that $1 - p \leq e^{-p}$ for all p . (Compare the functions $x \mapsto e^x$ and $x \mapsto x + 1$ for $x = -p$.) Now if $p \geq (6k \ln n)n^{-1}$ and $r \geq \frac{1}{2}n/k$, then the term under the exponent satisfies

$$\begin{aligned} n e^{-p(r-1)/2} &= n e^{-pr/2 + p/2} \\ &\leq n e^{-(3/2) \ln n + p/2} \\ &\leq n n^{-3/2} e^{1/2} \\ &= \sqrt{e}/\sqrt{n} \xrightarrow{n \rightarrow \infty} 0. \end{aligned}$$

Since $p \geq (6k \ln n)n^{-1}$ for n large, we thus obtain for $r := \lceil \frac{1}{2}n/k \rceil$

$$\lim_{n \rightarrow \infty} P[\alpha \geq \frac{1}{2}n/k] = \lim_{n \rightarrow \infty} P[\alpha \geq r] = 0,$$

as claimed. \square

We are now ready to prove Theorem 5.2.5, which we restate:

Theorem 11.2.2. (Erdős 1959)

[9.2.3]

For every integer k there exists a graph H with girth $g(H) > k$ and chromatic number $\chi(H) > k$.

(11.1.4)

Proof. Assume that $k \geq 3$, fix ϵ with $0 < \epsilon < 1/k$, and let $p := n^{\epsilon-1}$. Let $X(G)$ denote the number of short cycles in a random graph $G \in \mathcal{G}(n, p)$, i.e. its number of cycles of length at most k .

(11.1.5)

p, ϵ, X

By Lemma 11.1.5, we have

$$E(X) = \sum_{i=3}^k \frac{(n)_i}{2^i} p^i \leq \frac{1}{2} \sum_{i=3}^k n^i p^i \leq \frac{1}{2}(k-2)n^k p^k;$$

note that $(np)^i \leq (np)^k$, because $np = n^\epsilon \geq 1$. By Lemma 11.1.4,

$$\begin{aligned} P[X \geq n/2] &\leq E(X)/(n/2) \\ &\leq (k-2)n^{k-1}p^k \\ &= (k-2)n^{k-1}n^{(\epsilon-1)k} \\ &= (k-2)n^{k\epsilon-1}. \end{aligned}$$

As $k\epsilon - 1 < 0$ by our choice of ϵ , this implies that

$$\lim_{n \rightarrow \infty} P[X \geq n/2] = 0.$$

Let n be large enough that $P[X \geq n/2] < \frac{1}{2}$ and $P[\alpha \geq \frac{1}{2}n/k] < \frac{1}{2}$; the latter is possible by our choice of p and Lemma 11.2.1. Then there is a graph $G \in \mathcal{G}(n, p)$ with fewer than $n/2$ short cycles and $\alpha(G) < \frac{1}{2}n/k$. From each of those cycles delete a vertex, and let H be the graph obtained. Then $|H| \geq n/2$ and H has no short cycles, so $g(H) > k$. By definition of G ,

n

$$\chi(H) \geq \frac{|H|}{\alpha(H)} \geq \frac{n/2}{\alpha(G)} > k.$$

\square

Corollary 11.2.3. There are graphs with arbitrarily large girth and arbitrarily large values of the invariants κ , ϵ and δ .

Proof. Apply Corollary 5.2.3 and Theorem 1.4.3.

\square

(1.4.3)

(5.2.3)

11.3 Properties of almost all graphs

almost all
etc.

Recall that a *graph property* is a class of graphs that is closed under isomorphism, one that contains with every graph G also the graphs isomorphic to G . If $p = p(n)$ is a fixed function (possibly constant), and \mathcal{P} is a graph property, we may ask how the probability $P[G \in \mathcal{P}]$ behaves for $G \in \mathcal{G}(n, p)$ as $n \rightarrow \infty$. If this probability tends to 1, we say that $G \in \mathcal{P}$ for *almost all* (or *almost every*) $G \in \mathcal{G}(n, p)$, or that $G \in \mathcal{P}$ *almost surely*; if it tends to 0, we say that *almost no* $G \in \mathcal{G}(n, p)$ has the property \mathcal{P} . (For example, in Lemma 11.2.1 we proved that, for a certain p , almost no $G \in \mathcal{G}(n, p)$ has a set of more than $\frac{1}{2}n/k$ independent vertices.)

To illustrate the new concept let us show that, for constant p , every fixed abstract³ graph H is an induced subgraph of almost all graphs:

Proposition 11.3.1. *For every constant $p \in (0, 1)$ and every graph H , almost every $G \in \mathcal{G}(n, p)$ contains an induced copy of H .*

Proof. Let H be given, and $k := |H|$. If $n \geq k$ and $U \subseteq \{0, \dots, n-1\}$ is a fixed set of k vertices of G , then $G[U]$ is isomorphic to H with a certain probability $r > 0$. This probability r depends on p , but not on n (why not?). Now G contains a collection of $\lfloor n/k \rfloor$ disjoint such sets U . The probability that none of the corresponding graphs $G[U]$ is isomorphic to H is $(1-r)^{\lfloor n/k \rfloor}$, since these events are independent by the disjointness of the edges sets $[U]^2$. Thus

$$P[H \not\subseteq G \text{ induced}] \leq (1-r)^{\lfloor n/k \rfloor} \xrightarrow{n \rightarrow \infty} 0,$$

which implies the assertion. \square

$\mathcal{P}_{i,j}$

The following lemma is a simple device enabling us to deduce that quite a number of natural graph properties (including that of Proposition 11.3.1) are shared by almost all graphs. Given $i, j \in \mathbb{N}$, let $\mathcal{P}_{i,j}$ denote the property that the graph considered contains, for any disjoint vertex sets U, W with $|U| \leq i$ and $|W| \leq j$, a vertex $v \notin U \cup W$ that is adjacent to all the vertices in U but to none in W .

Lemma 11.3.2. *For every constant $p \in (0, 1)$ and $i, j \in \mathbb{N}$, almost every graph $G \in \mathcal{G}(n, p)$ has the property $\mathcal{P}_{i,j}$.*

³ The word ‘abstract’ is used to indicate that only the isomorphism type of H is known or relevant, not its actual vertex and edge sets. In our context, it indicates that the word ‘subgraph’ is used in the usual sense of ‘isomorphic to a subgraph’.

Proof. For fixed U, W and $v \in G - (U \cup W)$, the probability that v is adjacent to all the vertices in U but to none in W , is

$$p^{|U|}q^{|W|} \geq p^i q^j.$$

Hence, the probability that no suitable v exists for these U and W , is

$$(1 - p^{|U|}q^{|W|})^{n-|U|-|W|} \leq (1 - p^i q^j)^{n-i-j}$$

(for $n \geq i + j$), since the corresponding events are independent for different v . As there are no more than n^{i+j} pairs of such sets U, W in $V(G)$ (encode sets U of fewer than i points as non-injective maps $\{0, \dots, i-1\} \rightarrow \{0, \dots, n-1\}$, etc.), the probability that some such pair has no suitable v is at most

$$n^{i+j}(1 - p^i q^j)^{n-i-j},$$

which tends to zero as $n \rightarrow \infty$ since $1 - p^i q^j < 1$. \square

Corollary 11.3.3. *For every constant $p \in (0, 1)$ and $k \in \mathbb{N}$, almost every graph in $\mathcal{G}(n, p)$ is k -connected.*

Proof. By Lemma 11.3.2, it is enough to show that every graph in $\mathcal{P}_{2,k-1}$ is k -connected. But this is easy: any graph in $\mathcal{P}_{2,k-1}$ has order at least $k+2$, and if W is a set of fewer than k vertices, then by definition of $\mathcal{P}_{2,k-1}$ any other two vertices x, y have a common neighbour $v \notin W$; in particular, W does not separate x from y . \square

In the proof of Corollary 11.3.3, we showed substantially more than was asked for: rather than finding, for any two vertices $x, y \notin W$, some x - y path avoiding W , we showed that x and y have a common neighbour outside W ; thus, all the paths needed to establish the desired connectivity could in fact be chosen of length 2. What seemed like a clever trick in this particular proof is in fact indicative of a more fundamental phenomenon for constant edge probabilities: by an easy result in logic, any statement about graphs expressed by quantifying over vertices only (rather than over sets or sequences of vertices)⁴ is either almost surely true or almost surely false. All such statements, or their negations, are in fact immediate consequences of an assertion that the graph has property $\mathcal{P}_{i,j}$, for some suitable i, j .

As a last example of an ‘almost all’ result we now show that almost every graph has a surprisingly high chromatic number:

⁴ In the terminology of logic: any first order sentence in the language of graph theory

Proposition 11.3.4. *For every constant $p \in (0, 1)$ and every $\epsilon > 0$, almost every graph $G \in \mathcal{G}(n, p)$ has chromatic number*

$$\chi(G) > \frac{\log(1/q)}{2 + \epsilon} \cdot \frac{n}{\log n}.$$

(11.1.2) *Proof.* For any fixed $n \geq k \geq 2$, Lemma 11.1.2 implies

$$\begin{aligned} P[\alpha \geq k] &\leq \binom{n}{k} q^{\binom{k}{2}} \\ &\leq n^k q^{\binom{k}{2}} \\ &= q^{k \frac{\log n}{\log q} + \frac{1}{2} k(k-1)} \\ &= q^{\frac{k}{2} \left(-\frac{2 \log n}{\log(1/q)} + k - 1 \right)}. \end{aligned}$$

For

$$k := (2 + \epsilon) \frac{\log n}{\log(1/q)}$$

the exponent of this expression tends to infinity with n , so the expression itself tends to zero. Hence, almost every $G \in \mathcal{G}(n, p)$ is such that in any vertex colouring of G no k vertices can have the same colour, so every colouring uses more than

$$\frac{n}{k} = \frac{\log(1/q)}{2 + \epsilon} \cdot \frac{n}{\log n}$$

colours. □

By a result of Bollobás (1988), Proposition 11.3.4 is sharp in the following sense: if we replace ϵ by $-\epsilon$, then the lower bound given for χ turns into an upper bound.

Most of the results of this section have the interesting common feature that the values of p played no role whatsoever: if almost every graph in $\mathcal{G}(n, \frac{1}{2})$ had the property considered, then the same was true for almost every graph in $\mathcal{G}(n, 1/1000)$. How could this happen?

Such insensitivity of our random model to changes of p was certainly not intended: after all, among all the graphs with a certain property \mathcal{P} it is often those having \mathcal{P} ‘only just’ that are the most interesting—for those graphs are most likely to have different properties too, properties to which \mathcal{P} might thus be set in relation. (The proof of Erdős’s theorem is a good example.) For most properties, however—and this explains the above phenomenon—the critical order of magnitude of p around which the property will ‘just’ occur or not occur lies far below any constant value of p : it is typically a function of n tending to zero as $n \rightarrow \infty$.

Let us then see what happens if p is allowed to vary with n . Almost immediately, a fascinating picture unfolds. For edge probabilities p whose order of magnitude lies below n^{-2} , a random graph $G \in \mathcal{G}(n, p)$ almost surely has no edges at all. As p grows, G acquires more and more structure: from about $p = \sqrt{n} n^{-2}$ onwards, it almost surely has a component with more than two vertices, these components grow into trees, and around $p = n^{-1}$ the first cycles are born. Soon, some of these will have several crossing chords, making the graph non-planar. At the same time, one component outgrows the others, until it devours them around $p = (\log n)n^{-1}$, making the graph connected. Hardly later, at $p = (1 + \epsilon)(\log n)n^{-1}$, our graph almost surely has a Hamilton cycle!

It has become customary to compare this development of random graphs as p grows to the evolution of an organism: for each $p = p(n)$, one thinks of the properties shared by almost all graphs in $\mathcal{G}(n, p)$ as properties of ‘the’ typical random graph $G \in \mathcal{G}(n, p)$, and studies how G changes its features with the growth rate of p . As with other species, the evolution of random graphs happens in relatively sudden jumps: the critical edge probabilities mentioned above are thresholds below which almost no graph and above which almost every graph has the property considered. More precisely, we call a real function $t = t(n)$ with $t(n) \neq 0$ for all n a *threshold function* for a graph property \mathcal{P} if the following holds for all $p = p(n)$, and $G \in \mathcal{G}(n, p)$:

threshold
function

$$\lim_{n \rightarrow \infty} P[G \in \mathcal{P}] = \begin{cases} 0 & \text{if } p/t \rightarrow 0 \text{ as } n \rightarrow \infty \\ 1 & \text{if } p/t \rightarrow \infty \text{ as } n \rightarrow \infty. \end{cases}$$

If \mathcal{P} has a threshold function t , then clearly any positive multiple ct of t is also a threshold function for \mathcal{P} ; thus, threshold functions in the above sense are only ever unique up to a multiplicative constant.⁵

Which graph properties have threshold functions? Natural candidates for such properties are *increasing* ones, properties closed under the addition of edges. (Graph properties of the form $\{G \mid G \supseteq H\}$, with H fixed, are common increasing properties; connectedness is another.) And indeed, Bollobás & Thomason (1987) have shown that all increasing properties, trivial exceptions aside, have threshold functions.

In the next section we shall study a general method to compute threshold functions.

We finish this section with a little gem, the one and only theorem about infinite random graphs. Let $\mathcal{G}(\aleph_0, p)$ be defined exactly like $\mathcal{G}(n, p)$ for $n = \aleph_0$, as the (product) space of random graphs on \mathbb{N} whose edges are chosen independently with probability p .

⁵ Our notion of threshold reflects only the crudest interesting level of screening: for some properties, such as connectedness, one can define sharper thresholds where the constant factor is crucial. Note also the role of the constant factor in our comparison of connectedness with hamiltonicity in the previous paragraph.

As we saw in Lemma 11.3.2, the properties $\mathcal{P}_{i,j}$ hold almost surely for finite random graphs with constant edge probability. It will therefore hardly come as a surprise that an infinite random graph almost surely (which now has the usual meaning of ‘with probability 1’) has all these properties at once. However, in Chapter 8.3 we saw that, up to isomorphism, there is exactly one countable graph, the Rado graph R , that has property $\mathcal{P}_{i,j}$ for all $i, j \in \mathbb{N}$ simultaneously; this joint property was denoted as $(*)$ there. Combining these facts, we get the following rather bizarre result:

Theorem 11.3.5. (Erdős and Rényi 1963)

With probability 1, a random graph $G \in \mathcal{G}(\aleph_0, p)$ with $0 < p < 1$ is isomorphic to the Rado graph R .

(8.3.1) *Proof.* Given fixed disjoint finite sets $U, W \subseteq \mathbb{N}$, the probability that a vertex $v \notin U \cup W$ is not joined to $U \cup W$ as expressed in property $(*)$ of Chapter 8.3 (i.e., is not joined to all of U or is joined to some vertex in W) is some number $r < 1$ depending only on U and W . The probability that none of k given vertices v is joined to $U \cup W$ as in $(*)$ is r^k , which tends to 0 as $k \rightarrow \infty$. Hence the probability that all the (infinitely many) vertices outside $U \cup W$ fail to witness $(*)$ for these sets U and W is 0.

Now there are only countably many choices for U and W as above. Since the union of countably many sets of measure 0 again has measure 0, the probability that $(*)$ fails for any sets U and W is still 0. Therefore G satisfies $(*)$ with probability 1. By Theorem 8.3.1 this means that, almost surely, $G \simeq R$. \square

How can we make sense of the paradox that the result of infinitely many independent choices can be so predictable? The answer, of course, lies in the fact that the uniqueness of R holds only up to isomorphism. Now, constructing an automorphism for an infinite graph with property $(*)$ is a much easier task than finding one for a finite random graph, so in this sense the uniqueness is no longer that surprising. Viewed in this way, Theorem 11.3.5 expresses not a lack of variety in infinite random graphs but rather the abundance of symmetry that glosses over this variety when the graphs $G \in \mathcal{G}(\aleph_0, p)$ are viewed only up to isomorphism.

11.4 Threshold functions and second moments

Consider a graph property of the form

$$\mathcal{P} = \{ G \mid X(G) \geq 1 \},$$

$X \geq 0$ where $X \geq 0$ is a random variable on $\mathcal{G}(n, p)$. Many properties can be expressed naturally in this way; if X denotes the number of spanning trees, for example, then \mathcal{P} corresponds to connectedness.

How could we prove that \mathcal{P} has a threshold function t ? Any such proof will consist of two parts: a proof that almost no $G \in \mathcal{G}(n, p)$ has \mathcal{P} when p is small compared with t , and one showing that almost every G has \mathcal{P} when p is large.

Since $X \geq 0$, we may use Markov's inequality for the first part of the proof and find an upper bound for $E(X)$ instead of $P[X \geq 1]$: if $E(X)$ is much smaller than 1 then $X(G)$ can be at least 1 only for few $G \in \mathcal{G}(n, p)$, and for almost no G if $E(X) \rightarrow 0$ as $n \rightarrow \infty$. Besides, the expectation is much easier to calculate than probabilities: without worrying about such things as independence or incompatibility of events, we may compute the expectation of a sum of random variables—for example, of indicator random variables—simply by adding up their individual expected values.

For the second part of the proof, things are more complicated. In order to show that $P[X \geq 1]$ is large, it is not enough to bound $E(X)$ from below: since X is not bounded above, $E(X)$ may be large simply because X is very large on just a few graphs G —so X may still be zero for most $G \in \mathcal{G}(n, p)$.⁶ In order to prove that $P[X \geq 1] \rightarrow 1$, we thus have to show that this cannot happen, i.e. that X does not deviate a lot from its mean too often.

The following elementary tool from probability theory achieves just that. As is customary, we write

$$\mu := E(X) \quad \mu$$

and define $\sigma \geq 0$ by setting

$$\sigma^2 := E((X - \mu)^2). \quad \sigma^2$$

This quantity σ^2 is called the *variance* or *second moment* of X ; by definition, it is a (quadratic) measure of how much X deviates from its mean. Since E is linear, the defining term for σ^2 expands to

$$\sigma^2 = E(X^2 - 2\mu X + \mu^2) = E(X^2) - \mu^2.$$

Note that μ and σ^2 always refer to a random variable on some fixed probability space. In our setting, where we consider the spaces $\mathcal{G}(n, p)$, both quantities are functions of n .

The following lemma says exactly what we need: that X cannot deviate a lot from its mean too often.

⁶ For some p between n^{-1} and $(\log n)n^{-1}$, for example, almost every $G \in \mathcal{G}(n, p)$ has an isolated vertex (and hence no spanning tree), but its expected number of spanning trees tends to infinity with n . See the Exercise 12 for details.

Lemma 11.4.1. (Chebyshev's Inequality)

For all real $\lambda > 0$,

$$P[|X - \mu| \geq \lambda] \leq \sigma^2/\lambda^2.$$

(11.1.4) *Proof.* By Lemma 11.1.4 and definition of σ^2 ,

$$P[|X - \mu| \geq \lambda] = P[(X - \mu)^2 \geq \lambda^2] \leq \sigma^2/\lambda^2.$$

□

For a proof that $X(G) \geq 1$ for almost all $G \in \mathcal{G}(n, p)$, Chebyshev's inequality can be used as follows:

Lemma 11.4.2. If $\mu > 0$ for n large, and $\sigma^2/\mu^2 \rightarrow 0$ as $n \rightarrow \infty$, then $X(G) > 0$ for almost all $G \in \mathcal{G}(n, p)$.

Proof. Any graph G with $X(G) = 0$ satisfies $|X(G) - \mu| = \mu$. Hence Lemma 11.4.1 implies with $\lambda := \mu$ that

$$P[X = 0] \leq P[|X - \mu| \geq \mu] \leq \sigma^2/\mu^2 \xrightarrow{n \rightarrow \infty} 0.$$

Since $X \geq 0$, this means that $X > 0$ almost surely, i.e. that $X(G) > 0$ for almost all $G \in \mathcal{G}(n, p)$. □

As the main result of this section, we now prove a theorem that will at once give us threshold functions for a number of natural properties. Given a graph H , we denote by \mathcal{P}_H the graph property of containing a copy of H as a subgraph. We shall call H *balanced* if $\varepsilon(H') \leq \varepsilon(H)$ for all subgraphs H' of H .

\mathcal{P}_H
balanced

Theorem 11.4.3. (Erdős & Rényi 1960)

If H is a balanced graph with k vertices and $\ell \geq 1$ edges, then $t(n) := n^{-k/\ell}$ is a threshold function for \mathcal{P}_H .

(11.1.4)
(11.1.5)
 X

Proof. Let $X(G)$ denote the number of subgraphs of G isomorphic to H . Given $n \in \mathbb{N}$, let \mathcal{H} denote the set of all graphs isomorphic to H whose vertices lie in $\{0, \dots, n-1\}$, the vertex set of the graphs $G \in \mathcal{G}(n, p)$:

\mathcal{H}

$$\mathcal{H} := \{H' \mid H' \simeq H, V(H') \subseteq \{0, \dots, n-1\}\}.$$

Given $H' \in \mathcal{H}$ and $G \in \mathcal{G}(n, p)$, we shall write $H' \subseteq G$ to express that H' itself—not just an isomorphic copy of H' —is a subgraph of G .

h

By h we denote the number of isomorphic copies of H on a fixed k -set; clearly, $h \leq k!$. As there are $\binom{n}{k}$ possible vertex sets for the graphs in \mathcal{H} , we thus have

$$|\mathcal{H}| = \binom{n}{k} h \leq \binom{n}{k} k! \leq n^k. \quad (1)$$

Given $p = p(n)$, we set $\gamma := p/t$; then

p, γ

$$p = \gamma n^{-k/\ell}. \quad (2)$$

We have to show that almost no $G \in \mathcal{G}(n, p)$ lies in \mathcal{P}_H if $\gamma \rightarrow 0$ as $n \rightarrow \infty$, and that almost all $G \in \mathcal{G}(n, p)$ lie in \mathcal{P}_H if $\gamma \rightarrow \infty$ as $n \rightarrow \infty$.

For the first part of the proof, we find an upper bound for $E(X)$, the expected number of subgraphs of G isomorphic to H . As in the proof of Lemma 11.1.5, double counting gives

$$E(X) = \sum_{H' \in \mathcal{H}} P[H' \subseteq G]. \quad (3)$$

For every fixed $H' \in \mathcal{H}$, we have

$$P[H' \subseteq G] = p^\ell, \quad (4)$$

because $\|H\| = \ell$. Hence,

$$E(X) \underset{(3,4)}{=} |\mathcal{H}| p^\ell \underset{(1,2)}{\leq} n^k (\gamma n^{-k/\ell})^\ell = \gamma^\ell. \quad (5)$$

Thus if $\gamma \rightarrow 0$ as $n \rightarrow \infty$, then

$$P[G \in \mathcal{P}_H] = P[X \geq 1] \leq E(X) \leq \gamma^\ell \xrightarrow{n \rightarrow \infty} 0$$

by Markov's inequality (11.1.4), so almost no $G \in \mathcal{G}(n, p)$ lies in \mathcal{P}_H .

We now come to the second part of the proof: we show that almost all $G \in \mathcal{G}(n, p)$ lie in \mathcal{P}_H if $\gamma \rightarrow \infty$ as $n \rightarrow \infty$. Note first that, for $n \geq k$,

$$\begin{aligned} \binom{n}{k} n^{-k} &= \frac{1}{k!} \left(\frac{n}{n} \cdots \frac{n-k+1}{n} \right) \\ &\geq \frac{1}{k!} \left(\frac{n-k+1}{n} \right)^k \\ &\geq \frac{1}{k!} \left(1 - \frac{k-1}{k} \right)^k; \end{aligned} \quad (6)$$

thus, n^k exceeds $\binom{n}{k}$ by no more than a factor independent of n .

Our goal is to apply Lemma 11.4.2, and hence to bound $\sigma^2/\mu^2 = (E(X^2) - \mu^2)/\mu^2$ from above. As in (3) we have

$$E(X^2) = \sum_{(H', H'') \in \mathcal{H}^2} P[H' \cup H'' \subseteq G]. \quad (7)$$

Let us then calculate these probabilities $P[H' \cup H'' \subseteq G]$. Given $H', H'' \in \mathcal{H}$, we have

$$P[H' \cup H'' \subseteq G] = p^{2\ell - \|H' \cap H''\|}.$$

Since H is balanced, $\varepsilon(H' \cap H'') \leq \varepsilon(H) = \ell/k$. With $|H' \cap H''| =: i$ this yields $\|H' \cap H''\| \leq i\ell/k$, so by $0 \leq p \leq 1$,

$$P[H' \cup H'' \subseteq G] \leq p^{2\ell - i\ell/k}. \quad (8)$$

We have now estimated the individual summands in (7); what does this imply for the sum as a whole? Since (8) depends on the parameter $i = |H' \cap H''|$, we partition the range \mathcal{H}^2 of the sum in (7) into the subsets

$$\mathcal{H}_i^2 := \{(H', H'') \in \mathcal{H}^2 : |H' \cap H''| = i\}, \quad i = 0, \dots, k,$$

and calculate for each \mathcal{H}_i^2 the corresponding sum

$$A_i := \sum_i P[H' \cup H'' \subseteq G]$$

by itself. (Here, as below, we use \sum_i to denote sums over all pairs $(H', H'') \in \mathcal{H}_i^2$.)

If $i = 0$ then H' and H'' are disjoint, so the events $H' \subseteq G$ and $H'' \subseteq G$ are independent. Hence,

$$\begin{aligned} A_0 &= \sum_0 P[H' \cup H'' \subseteq G] \\ &= \sum_0 P[H' \subseteq G] \cdot P[H'' \subseteq G] \\ &\leq \sum_{(H', H'') \in \mathcal{H}^2} P[H' \subseteq G] \cdot P[H'' \subseteq G] \\ &= \left(\sum_{H' \in \mathcal{H}} P[H' \subseteq G] \right) \cdot \left(\sum_{H'' \in \mathcal{H}} P[H'' \subseteq G] \right) \\ &\stackrel{(3)}{=} \mu^2. \end{aligned} \quad (9)$$

Let us now estimate A_i for $i \geq 1$. Writing \sum' for $\sum_{H' \in \mathcal{H}}$ and \sum'' for $\sum_{H'' \in \mathcal{H}}$, we note that \sum_i can be written as $\sum' \sum''_{|H' \cap H''| = i}$. For fixed H' (corresponding to the first sum \sum'), the second sum ranges over

$$\binom{k}{i} \binom{n-k}{k-i} h$$

summands: the number of graphs $H'' \in \mathcal{H}$ with $|H'' \cap H'| = i$. Hence, for all $i \geq 1$ and suitable constants c_1, c_2 independent of n ,

$$\begin{aligned}
 A_i &= \sum_i P[H' \cup H'' \subseteq G] \\
 &\stackrel{(8)}{\leq} \sum' \binom{k}{i} \binom{n-k}{k-i} h p^{2\ell} p^{-i\ell/k} \\
 &\stackrel{(2)}{=} |\mathcal{H}| \binom{k}{i} \binom{n-k}{k-i} h p^{2\ell} (\gamma n^{-k/\ell})^{-i\ell/k} \\
 &\leq |\mathcal{H}| p^\ell c_1 n^{k-i} h p^\ell \gamma^{-i\ell/k} n^i \\
 &\stackrel{(5)}{=} \mu c_1 n^k h p^\ell \gamma^{-i\ell/k} \\
 &\stackrel{(6)}{\leq} \mu c_2 \binom{n}{k} h p^\ell \gamma^{-i\ell/k} \\
 &\stackrel{(1,5)}{=} \mu^2 c_2 \gamma^{-i\ell/k} \\
 &\leq \mu^2 c_2 \gamma^{-\ell/k}
 \end{aligned}$$

if $\gamma \geq 1$. By definition of the A_i , this implies with $c_3 := k c_2$ that

$$E(X^2)/\mu^2 \stackrel{(7)}{=} \left(A_0/\mu^2 + \sum_{i=1}^k A_i/\mu^2 \right) \stackrel{(9)}{\leq} 1 + c_3 \gamma^{-\ell/k}$$

and hence

$$\frac{\sigma^2}{\mu^2} = \frac{E(X^2) - \mu^2}{\mu^2} \leq c_3 \gamma^{-\ell/k} \xrightarrow{\gamma \rightarrow \infty} 0.$$

By Lemma 11.4.2, therefore, $X > 0$ almost surely, i.e. almost all $G \in \mathcal{G}(n, p)$ have a subgraph isomorphic to H and hence lie in \mathcal{P}_H . \square

Theorem 11.4.3 allows us to read off threshold functions for a number of natural graph properties.

Corollary 11.4.4. *If $k \geq 3$, then $t(n) = n^{-1}$ is a threshold function for the property of containing a k -cycle.* \square

Interestingly, the threshold function in Corollary 11.4.4 is independent of the cycle length k considered: in the evolution of random graphs, cycles of all (constant) lengths appear at about the same time!

There is a similar phenomenon for trees. Here, the threshold function does depend on the order of the tree considered, but not on its shape:

Corollary 11.4.5. *If T is a tree of order $k \geq 2$, then $t(n) = n^{-k/(k-1)}$ is a threshold function for the property of containing a copy of T .*

We finally have the following result for complete subgraphs:

Corollary 11.4.6. *If $k \geq 2$, then $t(n) = n^{-2/(k-1)}$ is a threshold function for the property of containing a K^k .*

Proof. K^k is balanced, because $\varepsilon(K^i) = \frac{1}{2}(i-1) < \frac{1}{2}(k-1) = \varepsilon(K^k)$ for $i < k$. With $\ell := \|K^k\| = \frac{1}{2}k(k-1)$, we obtain $n^{-k/\ell} = n^{-2/(k-1)}$. \square

It is not difficult to adapt the proof of Theorem 11.4.3 to the case that H is unbalanced. The threshold then becomes $t(n) = n^{-1/\varepsilon'(H)}$, where $\varepsilon'(H) := \max \{ \varepsilon(F) \mid F \subseteq H \}$; see Exercise 21.

Exercises

1. What is the probability that a random graph in $\mathcal{G}(n, p)$ has exactly m edges, for $0 \leq m \leq \binom{n}{2}$ fixed?
2. What is the expected number of edges in $G \in \mathcal{G}(n, p)$?
3. What is the expected number of K^r -subgraphs in $G \in \mathcal{G}(n, p)$?
4. Characterize the graphs that occur as a subgraph in every graph of sufficiently large average degree.
5. In the usual terminology of measure spaces (and in particular, of probability spaces), the phrase ‘almost all’ is used to refer to a set of points whose complement has measure zero. Rather than considering a limit of probabilities in $\mathcal{G}(n, p)$ as $n \rightarrow \infty$, would it not be more natural to define a probability space on the set of all finite graphs (one copy of each) and to investigate properties of ‘almost all’ graphs in this space, in the sense above?
6. Show that if almost all $G \in \mathcal{G}(n, p)$ have a graph property \mathcal{P}_1 and almost all $G \in \mathcal{G}(n, p)$ have a graph property \mathcal{P}_2 , then almost all $G \in \mathcal{G}(n, p)$ have both properties, i.e. have the property $\mathcal{P}_1 \cap \mathcal{P}_2$.
7. Show that, for constant $p \in (0, 1)$, almost every graph in $\mathcal{G}(n, p)$ has diameter 2.
8. Show that, for constant $p \in (0, 1)$, almost no graph in $\mathcal{G}(n, p)$ has a separating complete subgraph.
9. Derive Proposition 11.3.1 from Lemma 11.3.2.
10. Let $\epsilon > 0$ and $p = p(n) > 0$, and let $r \geq (1 + \epsilon)(2 \ln n)/p$ be an integer-valued function of n . Show that almost no graph in $\mathcal{G}(n, p)$ contains r independent vertices.

11. Show that for every graph H there exists a function $p = p(n)$ such that $\lim_{n \rightarrow \infty} p(n) = 0$ but almost every $G \in \mathcal{G}(n, p)$ contains an induced copy of H .
- 12.⁺ (i) Show that, for every $0 < \epsilon \leq 1$ and $p = (1 - \epsilon)(\ln n)n^{-1}$, almost every $G \in \mathcal{G}(n, p)$ has an isolated vertex.
 (ii) Find a probability $p = p(n)$ such that almost every $G \in \mathcal{G}(n, p)$ is disconnected but the expected number of spanning trees of G tends to infinity as $n \rightarrow \infty$.
 (Hint for (ii): A theorem of Cayley states that K^n has exactly n^{n-2} spanning trees.)
- 13.⁺ Given $r \in \mathbb{N}$, find a $c > 0$ such that, for $p = cn^{-1}$, almost every $G \in \mathcal{G}(n, p)$ has a K^r minor. Can c be chosen independently of r ?
14. Find an increasing graph property without a threshold function, and a property that is not increasing but has a threshold function.
- 15.⁻ Let H be a graph of order k , and let h denote the number of graphs isomorphic to H on some fixed set of k elements. Show that $h \leq k!$. For which graphs H does equality hold?
- 16.⁻ For every $k \geq 1$, find a threshold function for $\{G \mid \Delta(G) \geq k\}$.
- 17.⁻ Given $d \in \mathbb{N}$, is there a threshold function for the property of containing a d -dimensional cube (see Ex. 2, Ch. 1)? If so, which; if not, why not?
18. Show that $t(n) = n^{-1}$ is also a threshold function for the property of containing any cycle.
19. Does the property of containing any tree of order k (for $k \geq 2$ fixed) have a threshold function? If so, which?
- 20.⁺ Given a graph H , let \mathcal{P} be the property of containing an induced copy of H . If H is complete then, by Corollary 11.4.6, \mathcal{P} has a threshold function. Show that \mathcal{P} has no threshold function if H is not complete.
- 21.⁺ Prove the following version of Theorem 11.4.3 for unbalanced subgraphs. Let H be any graph with at least one edge, and put $\varepsilon'(H) := \max \{\varepsilon(F) \mid \emptyset \neq F \subseteq H\}$. Then the threshold function for \mathcal{P}_H is $t(n) = n^{-1/\varepsilon'(H)}$.

Notes

There are a number of monographs and texts on the subject of random graphs. The first comprehensive monograph was B. Bollobás, *Random Graphs*, Academic Press 1985. Another advanced but very readable monograph is S. Janson, T. Łuczak & A. Ruciński, *Random Graphs*, Wiley 2000; this concentrates on areas developed since *Random Graphs* was published. E.M. Palmer, *Graphical Evolution*, Wiley 1985, covers material similar to parts of *Random Graphs* but is written in a more elementary way. Compact introductions going

beyond what is covered in this chapter are given by B. Bollobás, *Graph Theory*, Springer GTM 63, 1979, and by M. Karoński, *Handbook of Combinatorics* (R.L. Graham, M. Grötschel & L. Lovász, eds.), North-Holland 1995.

A stimulating advanced introduction to the use of random techniques in discrete mathematics more generally is given by N. Alon & J.H. Spencer, *The Probabilistic Method*, Wiley 1992. One of the attractions of this book lies in the way it shows probabilistic methods to be relevant in proofs of entirely deterministic theorems, where nobody would suspect it. Other examples for this phenomenon are Alon's proof of Theorem 5.4.1, or the proof of Theorem 1.3.4; see the notes for Chapters 5 and 1, respectively.

The probabilistic method had its first origins in the 1940s, one of its earliest results being Erdős's probabilistic lower bound for Ramsey numbers (Theorem 11.1.3). Lemma 11.3.2 about the properties $\mathcal{P}_{i,j}$ is taken from Bollobás's Springer text cited above. A very readable rendering of the proof that, for constant p , every first order sentence about graphs is either almost surely true or almost surely false, is given by P. Winkler, Random structures and zero-one laws, in (N.W. Sauer et al., eds.) *Finite and Infinite Combinatorics in Sets and Logic* (NATO ASI Series C 411), Kluwer 1993.

Theorem 11.3.5 is due to P. Erdős and A. Rényi, Asymmetric graphs, *Acta Math. Acad. Sci. Hungar.* **14** (1963), 295–315. For further references about the infinite random graph R see the notes in Chapter 8.

The seminal paper on graph evolution is P. Erdős & A. Rényi, On the evolution of random graphs, *Publ. Math. Inst. Hungar. Acad. Sci.* **5** (1960), 17–61. This paper also includes Theorem 11.4.3 and its proof. The generalization of this theorem to unbalanced subgraphs was first proved by Bollobás in 1981, using advanced methods; a simple adaptation of the original Erdős-Rényi proof was found by Ruciński & Vince (1986), and is presented in Karoński's Handbook chapter.

There is another way of defining a random graph G , which is just as natural and common as the model we considered. Rather than choosing the edges of G independently, we choose the entire graph G uniformly at random from among all the graphs on $\{0, \dots, n-1\}$ that have exactly $M = M(n)$ edges: then each of these graphs occurs with the same probability of $\binom{N}{M}$, where $N := \binom{n}{2}$. Just as we studied the likely properties of the graphs in $\mathcal{G}(n, p)$ for different functions $p = p(n)$, we may investigate how the properties of G in the other model depend on the function $M(n)$. If M is close to pN , the expected number of edges of a graph in $\mathcal{G}(n, p)$, then the two models behave very similarly. It is then largely a matter of convenience which of them to consider; see Bollobás for details.

In order to study threshold phenomena in more detail, one often considers the following *random graph process*: starting with a $\overline{K^n}$ as stage zero, one chooses additional edges one by one (uniformly at random) until the graph is complete. This is a simple example of a Markov chain, whose M th stage corresponds to the 'uniform' random graph model described above. A survey about threshold phenomena in this setting is given by T. Łuczak, The phase transition in a random graph, in (D. Miklós, V.T. Sós & T. Szőnyi, eds.) *Paul Erdős is 80*, Vol. 2, Proc. Colloq. Math. Soc. János Bolyai (1996).

Our goal in this last chapter is a single theorem, one which dwarfs any other result in graph theory and may doubtless be counted among the deepest theorems that mathematics has to offer: *in every infinite set of graphs there are two such that one is a minor of the other*. This *graph minor theorem* (or *minor theorem* for short), inconspicuous though it may look at first glance, has made a fundamental impact both outside graph theory and within. Its proof, due to Neil Robertson and Paul Seymour, takes well over 500 pages.

So we have to be modest: of the actual proof of the minor theorem, this chapter will convey only a very rough impression. However, as with most truly fundamental results, the proof has sparked off the development of methods of quite independent interest and potential. This is true particularly for the use of *tree-decompositions*, a technique we shall meet in Section 12.3. Section 12.1 gives an introduction to *well-quasi-ordering*, a concept central to the minor theorem. In Section 12.2 we apply this concept to prove the minor theorem for trees. In Section 12.4 we look at *forbidden-minor theorems*: results in the spirit of Kuratowski's theorem (4.4.6) or Wagner's theorem (7.3.4), which describe the structure of the graphs not containing some specified graph or graphs as a minor. We prove one such theorem in full (excluding a given planar graph) and state another (excluding K^n); both are central results and tools in the theory of graph minors. In Section 12.5 we give a direct proof of the 'generalized Kuratowski' theorem that embeddability in any fixed surface can be characterized by forbidding finitely many minors. We conclude with an overview of the proof and implications of the graph minor theorem itself.

12.1 Well-quasi-ordering

well-quasi-ordering

good pair

good/bad sequence

A reflexive and transitive relation is called a *quasi-ordering*. A quasi-ordering \leq on X is a *well-quasi-ordering*, and the elements of X are *well-quasi-ordered* by \leq , if for every infinite sequence x_0, x_1, \dots in X there are indices $i < j$ such that $x_i \leq x_j$. Then (x_i, x_j) is a *good pair* of this sequence. A sequence containing a good pair is a *good sequence*; thus, a quasi-ordering on X is a well-quasi-ordering if and only if every infinite sequence in X is good. An infinite sequence is *bad* if it is not good.

Proposition 12.1.1. *A quasi-ordering \leq on X is a well-quasi-ordering if and only if X contains neither an infinite antichain nor an infinite strictly decreasing sequence $x_0 > x_1 > \dots$.*

(9.1.2) *Proof.* The forward implication is trivial. Conversely, let x_0, x_1, \dots be any infinite sequence in X . Let K be the complete graph on $\mathbb{N} = \{0, 1, \dots\}$. Colour the edges ij ($i < j$) of K with three colours: green if $x_i \leq x_j$, red if $x_i > x_j$, and amber if x_i, x_j are incomparable. By Ramsey's theorem (9.1.2), K has an infinite induced subgraph whose edges all have the same colour. If there is neither an infinite antichain nor an infinite strictly decreasing sequence in X , then this colour must be green, i.e. x_0, x_1, \dots has an infinite subsequence in which every pair is good. In particular, the sequence x_0, x_1, \dots is good. \square

In the proof of Proposition 12.1.1, we showed more than was needed: rather than finding a single good pair in x_0, x_1, \dots , we found an infinite increasing subsequence. We have thus shown the following:

Corollary 12.1.2. *If X is well-quasi-ordered, then every infinite sequence in X has an infinite increasing subsequence.* \square

The following lemma, and the idea of its proof, are fundamental to the theory of well-quasi-ordering. Let \leq be a quasi-ordering on a set X . For finite subsets $A, B \subseteq X$, write $A \leq B$ if there is an injective mapping $f: A \rightarrow B$ such that $a \leq f(a)$ for all $a \in A$. This naturally extends \leq to $[X]^{<\omega}$, the set of all finite subsets of X .

\leq

$[X]^{<\omega}$

[12.2.1]
[12.5.1]

Lemma 12.1.3. *If X is well-quasi-ordered by \leq , then so is $[X]^{<\omega}$.*

Proof. Suppose that \leq is a well-quasi-ordering on X but not on $[X]^{<\omega}$. We start by constructing a bad sequence $(A_n)_{n \in \mathbb{N}}$ in $[X]^{<\omega}$, as follows. Given $n \in \mathbb{N}$, assume inductively that A_i has been defined for every $i < n$, and that there exists a bad sequence in $[X]^{<\omega}$ starting with A_0, \dots, A_{n-1} . (This is clearly true for $n = 0$: by assumption, $[X]^{<\omega}$ contains a bad sequence, and this has the empty sequence as an initial

segment.) Choose $A_n \in [X]^{<\omega}$ so that some bad sequence in $[X]^{<\omega}$ starts with A_0, \dots, A_n and $|A_n|$ is as small as possible.

Clearly, $(A_n)_{n \in \mathbb{N}}$ is a bad sequence in $[X]^{<\omega}$; in particular, $A_n \neq \emptyset$ for all n . For each n pick an element $a_n \in A_n$ and set $B_n := A_n \setminus \{a_n\}$.

By Corollary 12.1.2, the sequence $(a_n)_{n \in \mathbb{N}}$ has an infinite increasing subsequence $(a_{n_i})_{i \in \mathbb{N}}$. By the minimal choice of A_{n_0} , the sequence

$$A_0, \dots, A_{n_0-1}, B_{n_0}, B_{n_1}, B_{n_2}, \dots$$

is good; consider a good pair. Since $(A_n)_{n \in \mathbb{N}}$ is bad, this pair cannot have the form (A_i, A_j) or (A_i, B_j) , as $B_j \leq A_j$. So it has the form (B_i, B_j) . Extending the injection $B_i \rightarrow B_j$ by $a_i \mapsto a_j$, we deduce again that (A_i, A_j) is good, a contradiction. \square

12.2 The graph minor theorem for trees

The minor theorem can be expressed by saying that the finite graphs are well-quasi-ordered by the minor relation \preceq . Indeed, by Proposition 12.1.1 and the obvious fact that no strictly descending sequence of minors can be infinite, being well-quasi-ordered is equivalent to the non-existence of an infinite antichain, the formulation used earlier.

In this section, we prove a strong version of the graph minor theorem for trees:

Theorem 12.2.1. (Kruskal 1960)

[12.5.1]

The finite trees are well-quasi-ordered by the topological minor relation.

We shall base the proof of Theorem 12.2.1 on the following notion of an embedding between rooted trees, which strengthens the usual embedding as a topological minor. Consider two trees T and T' , with roots r and r' say. Let us write $T \leq T'$ if there exists an isomorphism φ , from some subdivision of T to a subtree T'' of T' , that preserves the tree-order on $V(T)$ associated with T and r . (Thus if $x < y$ in T then $\varphi(x) < \varphi(y)$ in T' ; see Fig. 12.2.1.) As one easily checks, this is a quasi-ordering on the class of all rooted trees.

$T \leq T'$

Proof of Theorem 12.2.1. We show that the rooted trees are well-quasi-ordered by the relation \leq defined above; this clearly implies the theorem.

(12.1.3)

Suppose not. To derive a contradiction, we proceed as in the proof of Lemma 12.1.3. Given $n \in \mathbb{N}$, assume inductively that we have chosen a sequence T_0, \dots, T_{n-1} of rooted trees such that some bad sequence of rooted trees starts with this sequence. Choose as T_n a minimum-order

T_n

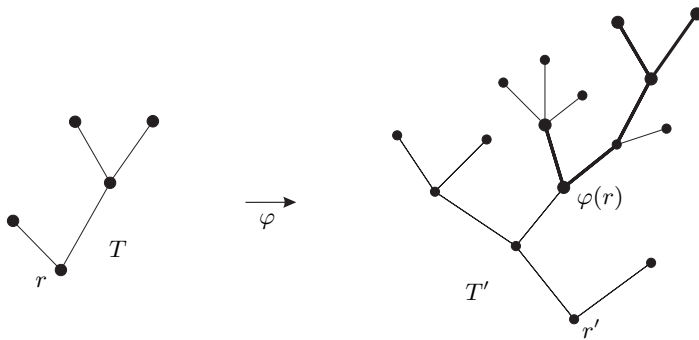


Fig. 12.2.1. An embedding of T in T' showing that $T \leq T'$

rooted tree such that some bad sequence starts with T_0, \dots, T_n . For each $n \in \mathbb{N}$, denote the root of T_n by r_n .

Clearly, $(T_n)_{n \in \mathbb{N}}$ is a bad sequence. For each n , let A_n denote the set of components of $T_n - r_n$, made into rooted trees by choosing the neighbours of r_n as their roots. Note that the tree-order of these trees is that induced by T_n . Let us prove that the set $A := \bigcup_{n \in \mathbb{N}} A_n$ of all these trees is well-quasi-ordered.

Let $(T^k)_{k \in \mathbb{N}}$ be any sequence of trees in A . For every $k \in \mathbb{N}$ choose an $n = n(k)$ such that $T^k \in A_n$. Pick a k with smallest $n(k)$. Then

$$T_0, \dots, T_{n(k)-1}, T^k, T^{k+1}, \dots$$

is a good sequence, by the minimal choice of $T_{n(k)}$ and $T^k \subsetneq T_{n(k)}$. Let (T, T') be a good pair of this sequence. Since $(T_n)_{n \in \mathbb{N}}$ is bad, T cannot be among the first $n(k)$ members $T_0, \dots, T_{n(k)-1}$ of our sequence: then T' would be some T^i with $i \geq k$, i.e.

$$T \leq T' = T^i \leq T_{n(i)};$$

since $n(k) \leq n(i)$ by the choice of k , this would make $(T, T_{n(i)})$ a good pair in the bad sequence $(T_n)_{n \in \mathbb{N}}$. Hence (T, T') is a good pair also in $(T^k)_{k \in \mathbb{N}}$, completing the proof that A is well-quasi-ordered.

By Lemma 12.1.3,¹ the sequence $(A_n)_{n \in \mathbb{N}}$ in $[A]^{<\omega}$ has a good pair (A_i, A_j) ; let $f: A_i \rightarrow A_j$ be injective with $T \leq f(T)$ for all $T \in A_i$. Now extend the union of the embeddings $T \rightarrow f(T)$ to a map φ from $V(T_i)$ to $V(T_j)$ by letting $\varphi(r_i) := r_j$. This map φ preserves the tree-order of T_i , and it defines an embedding to show that $T_i \leq T_j$, since the edges $r_i r \in T_i$ map naturally to the paths $r_j T_j \varphi(r)$. Hence (T_i, T_j) is a good pair in our original bad sequence of rooted trees, a contradiction. \square

¹ Any readers worried that we might need the lemma for sequences or multisets rather than just sets here, note that isomorphic elements of A_n are not identified: we always have $|A_n| = d(r_n)$.

12.3 Tree-decompositions

Trees are graphs with some very distinctive and fundamental properties; consider Theorem 1.5.1 and Corollary 1.5.2, or the more sophisticated example of Kruskal's theorem. It is therefore legitimate to ask to what degree those properties can be transferred to more general graphs, graphs that are not themselves trees but tree-like in some sense.² In this section, we study a concept of tree-likeness that permits generalizations of all the tree properties referred to above (including Kruskal's theorem), and which plays a crucial role in the proof of the graph minor theorem.

Let G be a graph, T a tree, and let $\mathcal{V} = (V_t)_{t \in T}$ be a family of vertex sets $V_t \subseteq V(G)$ indexed by the vertices t of T . The pair (T, \mathcal{V}) is called a *tree-decomposition* of G if it satisfies the following three conditions:

- (T1) $V(G) = \bigcup_{t \in T} V_t$;
- (T2) for every edge $e \in G$ there exists a $t \in T$ such that both ends of e lie in V_t ;
- (T3) $V_{t_1} \cap V_{t_3} \subseteq V_{t_2}$ whenever $t_1, t_2, t_3 \in T$ satisfy $t_2 \in t_1 T t_3$.

*tree-
decomposition*

Conditions (T1) and (T2) together say that G is the union of the subgraphs $G[V_t]$; we call these subgraphs and the sets V_t themselves the *parts* of (T, \mathcal{V}) and say that (T, \mathcal{V}) is a tree-decomposition of G *into* these parts. Condition (T3) implies that the parts of (T, \mathcal{V}) are organized roughly like a tree (Fig. 12.3.1).

*parts
into*

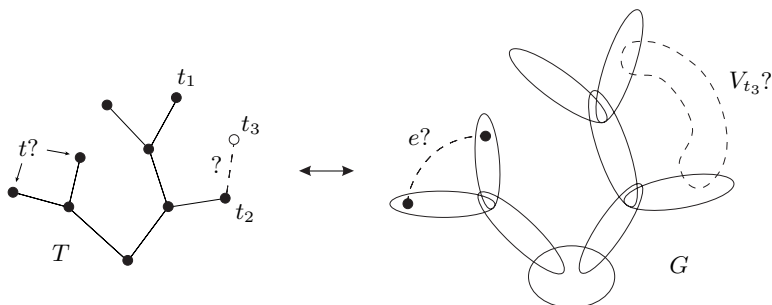


Fig. 12.3.1. Edges and parts ruled out by (T2) and (T3)

Before we discuss the role that tree-decompositions play in the proof of the minor theorem, let us note some of their basic properties. Consider a fixed tree-decomposition (T, \mathcal{V}) of G , with $\mathcal{V} = (V_t)_{t \in T}$ as above.

$(T, \mathcal{V}), V_t$

Perhaps the most important feature of a tree-decomposition is that it transfers the separation properties of its tree to the graph decomposed:

² What exactly this ‘sense’ should be will depend both on the property considered and on its intended application.

Lemma 12.3.1. *Let $t_1 t_2$ be any edge of T and let T_1, T_2 be the components of $T - t_1 t_2$, with $t_1 \in T_1$ and $t_2 \in T_2$. Then $V_{t_1} \cap V_{t_2}$ separates $U_1 := \bigcup_{t \in T_1} V_t$ from $U_2 := \bigcup_{t \in T_2} V_t$ in G (Fig. 12.3.2).*

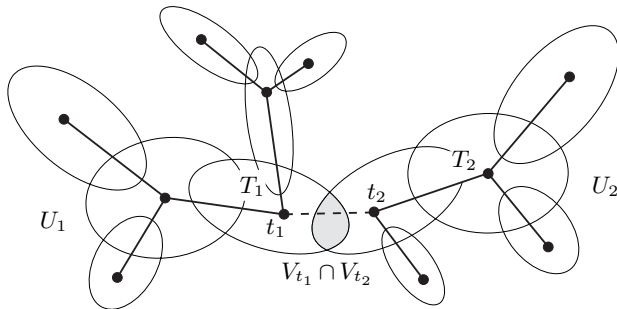


Fig. 12.3.2. $V_{t_1} \cap V_{t_2}$ separates U_1 from U_2 in G

Proof. Both t_1 and t_2 lie on every t - t' path in T with $t \in T_1$ and $t' \in T_2$. Therefore $U_1 \cap U_2 \subseteq V_{t_1} \cap V_{t_2}$ by (T3), so all we have to show is that G has no edge $u_1 u_2$ with $u_1 \in U_1 \setminus U_2$ and $u_2 \in U_2 \setminus U_1$. If $u_1 u_2$ is such an edge, then by (T2) there is a $t \in T$ with $u_1, u_2 \in V_t$. By the choice of u_1 and u_2 we have neither $t \in T_2$ nor $t \in T_1$, a contradiction. \square

Note that tree-decompositions are passed on to subgraphs:

[12.4.2] **Lemma 12.3.2.** *For every $H \subseteq G$, the pair $(T, (V_t \cap V(H))_{t \in T})$ is a tree-decomposition of H . \square*

Similarly for contractions:

Lemma 12.3.3. *Suppose that G is an MH with branch sets U_h , $h \in V(H)$. Let $f: V(G) \rightarrow V(H)$ be the map assigning to each vertex of G the index of the branch set containing it. For all $t \in T$ let $W_t := \{f(v) \mid v \in V_t\}$, and put $\mathcal{W} := (W_t)_{t \in T}$. Then (T, \mathcal{W}) is a tree-decomposition of H .*

Proof. The assertions (T1) and (T2) for (T, \mathcal{W}) follow immediately from the corresponding assertions for (T, \mathcal{V}) . Now let $t_1, t_2, t_3 \in T$ be as in (T3), and consider a vertex $h \in W_{t_1} \cap W_{t_3}$ of H ; we show that $h \in W_{t_2}$. By definition of W_{t_1} and W_{t_3} , there are vertices $v_1 \in V_{t_1} \cap U_h$ and $v_3 \in V_{t_3} \cap U_h$. Since U_h is connected in G and V_{t_2} separates v_1 from v_3 in G by Lemma 12.3.1, V_{t_2} has a vertex in U_h . By definition of W_{t_2} , this implies $h \in W_{t_2}$. \square

Here is another useful consequence of Lemma 12.3.1:

Lemma 12.3.4. *Given a set $W \subseteq V(G)$, there is either a $t \in T$ such that $W \subseteq V_t$, or there are vertices $w_1, w_2 \in W$ and an edge $t_1 t_2 \in T$ such that w_1, w_2 lie outside the set $V_{t_1} \cap V_{t_2}$ and are separated by it in G .*

Proof. Let us orient the edges of T as follows. For each edge $t_1 t_2 \in T$, define U_1, U_2 as in Lemma 12.3.1; then $V_{t_1} \cap V_{t_2}$ separates U_1 from U_2 . If $V_{t_1} \cap V_{t_2}$ does not separate any two vertices of W that lie outside it, we can find an $i \in \{1, 2\}$ such that $W \subseteq U_i$, and orient $t_1 t_2$ towards t_i .

Let t be the last vertex of a maximal directed path in T ; we claim that $W \subseteq V_t$. Given $w \in W$, let $t' \in T$ be such that $w \in V_{t'}$. If $t' \neq t$, then the edge e at t that separates t' from t in T is directed towards t , so w also lies in $V_{t''}$ for some t'' in the component of $T - e$ containing t . Therefore $w \in V_t$ by (T3). \square

The following special case of Lemma 12.3.4 is used particularly often:

Lemma 12.3.5. *Any complete subgraph of G is contained in some part of (T, \mathcal{V}) .* [12.4.2] \square

As indicated by Figure 12.3.1, the parts of (T, \mathcal{V}) reflect the structure of the tree T , so in this sense the graph G decomposed resembles a tree. However, this is valuable only inasmuch as the structure of G within each part is negligible: the smaller the parts, the closer the resemblance.

This observation motivates the following definition. The *width* of (T, \mathcal{V}) is the number width

$$\max \{|V_t| - 1 : t \in T\},$$

and the *tree-width* $\text{tw}(G)$ of G is the least width of any tree-decomposition of G . As one easily checks,³ trees themselves have tree-width 1. tree-width
 $\text{tw}(G)$

By Lemmas 12.3.2 and 12.3.3, the tree-width of a graph will never be increased by deletion or contraction:

Proposition 12.3.6. *If $H \preceq G$ then $\text{tw}(H) \leq \text{tw}(G)$.* [12.4.2] \square

Graphs of bounded tree-width are sufficiently similar to trees that it becomes possible to adapt the proof of Kruskal's theorem to the class of these graphs; very roughly, one has to iterate the 'minimal bad sequence' argument from the proof of Lemma 12.1.3 $\text{tw}(G)$ times. This takes us a step further towards a proof of the graph minor theorem:

Theorem 12.3.7. (Robertson & Seymour 1990) [12.5.1]
For every integer $k > 0$, the graphs of tree-width $< k$ are well-quasi-ordered by the minor relation. [12.5.3]

³ Indeed the '−1' in the definition of width serves no other purpose than to make this statement true.

In order to make use of Theorem 12.3.7 for a proof of the general minor theorem, we should be able to say something about the graphs it does not cover, i.e. to deduce some information about a graph from the assumption that its tree-width is large. Our next theorem achieves just that: it identifies a canonical obstruction to small tree-width, a structural phenomenon that occurs in a graph if and only if its tree-width is large.

touch Let us say that two subsets of $V(G)$ *touch* if they have a vertex in common or G contains an edge between them. A set of mutually touching connected vertex sets in G is a *bramble*. Extending our terminology of Chapter 2, we say that a subset of $V(G)$ *covers* (or is a *cover* of) a bramble \mathcal{B} if it meets every element of \mathcal{B} . The least number of vertices covering a bramble is the *order* of that bramble.

The following simple observation will be useful:

Lemma 12.3.8. *Any set of vertices separating two covers of a bramble also covers that bramble.*

Proof. Since each set in the bramble is connected and meets both of the covers, it also meets any set separating these covers. \square

grid A typical example of a bramble is the set of crosses in a grid. The $k \times k$ *grid* is the graph on $\{1, \dots, k\}^2$ with the edge set

$$\{(i, j)(i', j') : |i - i'| + |j - j'| = 1\}.$$

The *crosses* of this grid are the k^2 sets

$$C_{ij} := \{(i, \ell) \mid \ell = 1, \dots, k\} \cup \{(\ell, j) \mid \ell = 1, \dots, k\}.$$

Thus, the cross C_{ij} is the union of the grid's i th column and its j th row. Clearly, the crosses of the $k \times k$ grid form a bramble of order k : they are covered by any row or column, while any set of fewer than k vertices misses both a row and a column, and hence a cross.

The following result is sometimes called the *tree-width duality* theorem:

Theorem 12.3.9. (Seymour & Thomas 1993)

Let $k \geq 0$ be an integer. A graph has tree-width $\geq k$ if and only if it contains a bramble of order $> k$.

(3.3.1) *Proof.* For the backward implication, let \mathcal{B} be any bramble in a graph G . We show that every tree-decomposition $(T, (V_t)_{t \in T})$ of G has a part that covers \mathcal{B} .

As in the proof of Lemma 12.3.4 we start by orienting the edges $t_1 t_2$ of T . If $X := V_{t_1} \cap V_{t_2}$ covers \mathcal{B} , we are done. If not, then for each $B \in \mathcal{B}$

disjoint from X there is an $i \in \{1, 2\}$ such that $B \subseteq U_i \setminus X$ (defined as in Lemma 12.3.1); recall that B is connected. This i is the same for all such B , because they touch. We now orient the edge $t_1 t_2$ towards t_i .

If every edge of T is oriented in this way and t is the last vertex of a maximal directed path in T , then V_t covers \mathcal{B} —just as in the proof of Lemma 12.3.4.

To prove the forward direction, we now assume that G contains no bramble of order $> k$. We show that for every bramble \mathcal{B} in G there is a \mathcal{B} -admissible tree-decomposition of G , one in which any part of order $> k$ fails to cover \mathcal{B} . For $\mathcal{B} = \emptyset$ this implies that $\text{tw}(G) < k$, because every set covers the empty bramble.

Let \mathcal{B} be given, and assume inductively that for every bramble \mathcal{B}' containing more sets than \mathcal{B} there is a \mathcal{B}' -admissible tree-decomposition of G . (The induction starts, since no bramble in G has more than $2^{|G|}$ sets.) Let $X \subseteq V(G)$ be a cover of \mathcal{B} with as few vertices as possible; then $\ell := |X| \leq k$ is the order of \mathcal{B} . Our aim is to show the following:

\mathcal{B} -admissible

\mathcal{B}

X

ℓ

\mathcal{B}'

$T, (V_t)_{t \in T}$

s

P_i

x_i

t_i

C, H

\mathcal{B}'

$T, (V_t)_{t \in T}$

s

P_i

x_i

t_i

C, H

\mathcal{B}'

$T, (V_t)_{t \in T}$

s

P_i

x_i

t_i

C, H

\mathcal{B}'

$T, (V_t)_{t \in T}$

s

P_i

x_i

t_i

C, H

\mathcal{B}'

$T, (V_t)_{t \in T}$

s

P_i

x_i

t_i

C, H

\mathcal{B}'

$T, (V_t)_{t \in T}$

s

P_i

x_i

t_i

C, H

\mathcal{B}'

$T, (V_t)_{t \in T}$

s

P_i

x_i

t_i

C, H

\mathcal{B}'

$T, (V_t)_{t \in T}$

s

P_i

x_i

t_i

C, H

\mathcal{B}'

$T, (V_t)_{t \in T}$

s

P_i

x_i

t_i

C, H

\mathcal{B}'

$T, (V_t)_{t \in T}$

s

P_i

x_i

t_i

C, H

\mathcal{B}'

$T, (V_t)_{t \in T}$

s

P_i

x_i

t_i

C, H

\mathcal{B}'

$T, (V_t)_{t \in T}$

s

P_i

x_i

t_i

C, H

\mathcal{B}'

$T, (V_t)_{t \in T}$

s

P_i

x_i

t_i

C, H

\mathcal{B}'

$T, (V_t)_{t \in T}$

s

P_i

x_i

t_i

C, H

\mathcal{B}'

$T, (V_t)_{t \in T}$

s

P_i

x_i

t_i

C, H

\mathcal{B}'

$T, (V_t)_{t \in T}$

s

P_i

x_i

t_i

C, H

\mathcal{B}'

$T, (V_t)_{t \in T}$

s

P_i

x_i

t_i

C, H

\mathcal{B}'

$T, (V_t)_{t \in T}$

s

P_i

x_i

t_i

C, H

\mathcal{B}'

$T, (V_t)_{t \in T}$

s

P_i

x_i

t_i

C, H

\mathcal{B}'

$T, (V_t)_{t \in T}$

s

P_i

x_i

t_i

C, H

\mathcal{B}'

$T, (V_t)_{t \in T}$

s

P_i

x_i

t_i

C, H

\mathcal{B}'

$T, (V_t)_{t \in T}$

s

P_i

x_i

t_i

C, H

\mathcal{B}'

$T, (V_t)_{t \in T}$

s

P_i

x_i

t_i

C, H

\mathcal{B}'

$T, (V_t)_{t \in T}$

s

P_i

x_i

t_i

C, H

\mathcal{B}'

$T, (V_t)_{t \in T}$

s

P_i

x_i

t_i

C, H

\mathcal{B}'

$T, (V_t)_{t \in T}$

s

P_i

x_i

t_i

C, H

\mathcal{B}'

$T, (V_t)_{t \in T}$

s

P_i

x_i

t_i

C, H

\mathcal{B}'

$T, (V_t)_{t \in T}$

s

P_i

x_i

t_i

C, H

\mathcal{B}'

$T, (V_t)_{t \in T}$

s

P_i

x_i

t_i

C, H

\mathcal{B}'

$T, (V_t)_{t \in T}$

s

P_i

x_i

t_i

C, H

\mathcal{B}'

$T, (V_t)_{t \in T}$

s

P_i

x_i

t_i

C, H

\mathcal{B}'

$T, (V_t)_{t \in T}$

s

P_i

x_i

t_i

C, H

\mathcal{B}'

$T, (V_t)_{t \in T}$

s

P_i

x_i

t_i

C, H

\mathcal{B}'

$T, (V_t)_{t \in T}$

s

P_i

x_i

t_i

C, H

\mathcal{B}'

$T, (V_t)_{t \in T}$

s

P_i

x_i

t_i

C, H

\mathcal{B}'

$T, (V_t)_{t \in T}$

s

P_i

x_i

t_i

C, H

\mathcal{B}'

$T, (V_t)_{t \in T}$

s

P_i

x_i

t_i

C, H

\mathcal{B}'

$T, (V_t)_{t \in T}$

s

P_i

x_i

t_i

C, H

\mathcal{B}'

$T, (V_t)_{t \in T}$

s

P_i

x_i

t_i

C, H

\mathcal{B}'

$T, (V_t)_{t \in T}$

s

P_i

x_i

t_i

C, H

\mathcal{B}'

$T, (V_t)_{t \in T}$

s

P_i

x_i

t_i

C, H

\mathcal{B}'

$T, (V_t)_{t \in T}$

s

P_i

x_i

t_i

C, H

\mathcal{B}'

$T, (V_t)_{t \in T}$

s

P_i

x_i

t_i

C, H

\mathcal{B}'

$T, (V_t)_{t \in T}$

s

P_i

x_i

t_i

C, H

\mathcal{B}'

$T, (V_t)_{t \in T}$

s

P_i

x_i

t_i

C, H

\mathcal{B}'

$T, (V_t)_{t \in T}$

s

P_i

x_i

t_i

C, H

\mathcal{B}'

$T, (V_t)_{t \in T}$

s

P_i

x_i

t_i

C, H

\mathcal{B}'

$T, (V_t)_{t \in T}$

s

P_i

x_i

t_i

C, H

\mathcal{B}'

$T, (V_t)_{t \in T}$

s

P_i

x_i

t_i

C, H

\mathcal{B}'

$T, (V_t)_{t \in T}$

s

P_i

x_i

t_i

C, H

\mathcal{B}'

$T, (V_t)_{t \in T}$

s

P_i

x_i

t_i

C, H

\mathcal{B}'

$T, (V_t)_{t \in T}$

s

P_i

x_i

t_i

C, H

\mathcal{B}'

$T, (V_t)_{t \in T}$

s

P_i

x_i

t_i

C, H

\mathcal{B}'

$T, (V_t)_{t \in T}$

s

P_i

x_i

t_i

C, H

\mathcal{B}'

$T, (V_t)_{t \in T}$

s

P_i

x_i

t_i

C, H

\mathcal{B}'

$T, (V_t)_{t \in T}$

s

P_i

x_i

t_i

C, H

\mathcal{B}'

$T, (V_t)_{t \in T}$

s

P_i

x_i

t_i

C, H

\mathcal{B}'

$T, (V_t)_{t \in T}$

s

P_i

x_i

t_i

C, H

\mathcal{B}'

$T, (V_t)_{t \in T}$

s

P_i

x_i

t_i

C, H

\mathcal{B}'

$T, (V_t)_{t \in T}$

s

P_i

x_i

t_i

C, H

\mathcal{B}'

$T, (V_t)_{t \in T}$

s

P_i

x_i

t_i

C, H

\mathcal{B}'

$T, (V_t)_{t \in T}$

s

P_i

x_i

t_i

C, H

\mathcal{B}'

$T, (V_t)_{t \in T}$

s

P_i

x_i

t_i

C, H

\mathcal{B}'

$T, (V_t)_{t \in T}$

s

P_i

x_i

t_i

C, H

\mathcal{B}'

$T, (V_t)_{t \in T}$

s

P_i

x_i

t_i

C, H

\mathcal{B}'

$T, (V_t)_{t \in T}$

s

P_i

x_i

t_i

C, H

\mathcal{B}'

$T, (V_t)_{t \in T}$

s

P_i

x_i

t_i

C, H

\mathcal{B}'

$T, (V_t)_{t \in T}$

s

P_i

x_i

t_i

C, H

\mathcal{B}'

$T, (V_t)_{t \in T}$

s

P_i

x_i

t_i

C, H

\mathcal{B}'

$T, (V_t)_{t \in T}$

s

P_i

x_i

t_i

C, H

\mathcal{B}'

$T, (V_t)_{t \in T}$

s

P_i

x_i

t_i

C, H

\mathcal{B}'

$T, (V_t)_{t \in T}$

s

P_i

x_i

t_i

C, H

\mathcal{B}'

$T, (V_t)_{t \in T}$

s

P_i

x_i

t_i

C, H

\mathcal{B}'

$T, (V_t)_{t \in T}$

s

P_i

x_i

t_i

C, H

\mathcal{B}'

$T, (V_t)_{t \in T}$

s

P_i

x_i

t_i

C, H

\mathcal{B}'

$T, (V_t)_{t \in T}$

s

P_i

x_i

t_i

C, H

\mathcal{B}'

$T, (V_t)_{t \in T}$

s

P_i

x_i

t_i

C, H

\mathcal{B}'

$T, (V_t)_{t \in T}$

s

P_i

x_i

t_i

C, H

\mathcal{B}'

$T, (V_t)_{t \in T}$

s

P_i

x_i

t_i

C, H

\mathcal{B}'

$T, (V_t)_{t \in T}$

s

P_i

x_i

t_i

C, H

\mathcal{B}'

$T, (V_t)_{t \in T}$

s

P_i

x_i

t_i

C, H

\mathcal{B}'

$T, (V_t)_{t \in T}$

s

P_i

x_i

t_i

C, H

\mathcal{B}'

$T, (V_t)_{t \in T}$

s

P_i

x_i

t_i

C, H

\mathcal{B}'

$T, (V_t)_{t \in T}$

s

P_i

x_i

t_i

C, H

\mathcal{B}'

$T, (V_t)_{t \in T}$

s

P_i

x_i

t_i

C, H

\mathcal{B}'

$T, (V_t)_{t \in T}$

s

P_i

x_i

t_i

C, H

\mathcal{B}'

$T, (V_t)_{t \in T}$

s

P_i

x_i

t_i

C, H

\mathcal{B}'

$T, (V_t)_{t \in T}$

s

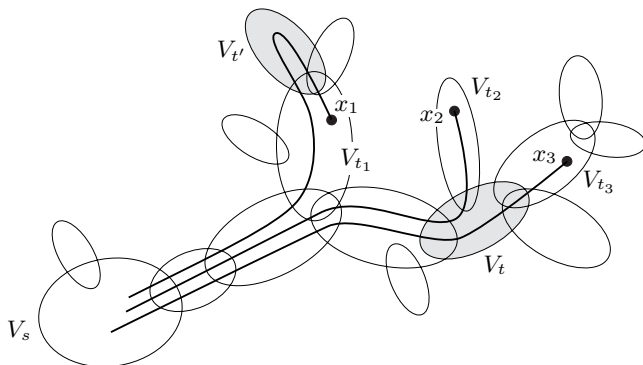


Fig. 12.3.3. W_t contains x_2 and x_3 but not x_1 ; $W_{t'}$ contains no x_i

still have $|W_t| \leq |V_t|$ for all t : for each $x_i \in W_t \setminus V_t$ we have $t \in sTt_i$, so V_t contains some other vertex of P_i (Lemma 12.3.1); that vertex does not lie in W_t , because P_i meets H only in x_i . Moreover, $(T, (W_t)_{t \in T})$ clearly satisfies (T3), because each x_i is added to every part along some path in T containing t_i , so it is again a tree-decomposition.

As $W_s = X$, all that is left to show for $(*)$ is that this decomposition is \mathcal{B} -admissible. Consider any W_t of order $> k$. Then W_t meets C , because $|X| = \ell \leq k$. Since $(T, (V_t)_{t \in T})$ is \mathcal{B}' -admissible and $|V_t| \geq |W_t| > k$, we know that V_t fails to meet some $B \in \mathcal{B}$; let us show that W_t does not meet this B either. If it does, it must do so in some $x_i \in W_t \setminus V_t$. Then B is a connected set meeting both V_s and V_{t_i} but not V_t . As $t \in sTt_i$ by definition of W_t , this contradicts Lemma 12.3.1. \square

Often, Theorem 12.3.9 is stated in terms of the *bramble number* of a graph, the largest order of any bramble in it. The theorem then says that the tree-width of a graph is exactly one less than its bramble number.

How useful even the easy backward direction of Theorem 12.3.9 can be is exemplified once more by our example of the crosses bramble in the $k \times k$ grid: this bramble has order k , so by the theorem the $k \times k$ grid has tree-width at least $k - 1$. (Try to show this without the theorem!)

In fact, the $k \times k$ grid has tree-width k (Exercise 21). But more important than its precise value is the fact that the tree-width of grids tends to infinity with their size. For as we shall see, large grid minors pose another canonical obstruction to small tree-width: not only do large grids (and hence all graphs containing large grids as minors; cf. Proposition 12.3.6) have large tree-width, but conversely every graph of large tree-width has a large grid minor (Theorem 12.4.4).

Yet another canonical obstruction to small tree-width is described in Exercise 35.

Let us call our tree-decomposition (T, \mathcal{V}) of G *linked*, or *lean*,⁴ if it satisfies the following condition: *linked/lean*

- (T4) Given $t_1, t_2 \in T$ and vertex sets $Z_1 \subseteq V_{t_1}$ and $Z_2 \subseteq V_{t_2}$ such that $|Z_1| = |Z_2| =: k$, either G contains k disjoint Z_1 – Z_2 paths or there exists an edge $tt' \in t_1 T t_2$ with $V_t \cap V_{t'} < k$.

The ‘branches’ in a lean tree-decomposition are thus stripped of any bulk not necessary to maintain their connecting qualities: if a branch is thick (i.e. the separators $V_t \cap V_{t'}$ along a path in T are large), then G is highly connected along this branch. For $t_1 = t_2$, (T4) says that the parts themselves are no larger than their ‘external connectivity’ in G requires; cf. Lemma 12.4.5 and Exercise 35.

In our quest for tree-decompositions into ‘small’ parts, we now have two criteria to choose between: the global ‘worst case’ criterion of width, which ensures that T is nontrivial (unless G is complete) but says nothing about the tree-likeness of G among parts other than the largest, and the more subtle local criterion of leanness, which ensures tree-likeness everywhere along T but might be difficult to achieve except with trivial or near-trivial T . Surprisingly, though, it is always possible to find a tree-decomposition that is optimal with respect to both criteria at once:

Theorem 12.3.10. (Thomas 1990)

Every graph G has a lean tree-decomposition of width $\text{tw}(G)$.

There is now a short proof of Theorem 12.3.10; see the notes. The fact that this theorem gives us a useful property of minimum-width tree-decompositions ‘for free’ has made it a valuable tool wherever tree-decompositions are applied.

The tree-decomposition (T, \mathcal{V}) of G is called *simplicial* if all the separators $V_{t_1} \cap V_{t_2}$ induce complete subgraphs in G . This assumption can enable us to lift assertions about the parts of the decomposition to G itself. For example, if all the parts in a simplicial tree-decomposition of G are k -colourable, then so is G (proof?). The same applies to the property of not containing a K^r minor for some fixed r . Algorithmically, it is easy to obtain a simplicial tree-decomposition of a given graph into irreducible parts. Indeed, all we have to do is split the graph recursively along complete separators; if these are always chosen minimal, then the set of parts obtained will even be unique (Exercise 27). *simplicial*

Conversely, if G can be constructed recursively from a set \mathcal{H} of graphs by pasting along complete subgraphs, then G has a simplicial tree-decomposition into elements of \mathcal{H} . For example, by Wagner’s Theorem 7.3.4, any graph without a K^5 minor has a supergraph with a simplicial tree-decomposition into plane triangulations and copies of the

⁴ depending on which of the two dual aspects of (T4) we wish to emphasize

Wagner graph W , and similarly for graphs without K^4 minors (see Proposition 12.4.2).

Tree-decompositions may thus lead to intuitive structural characterizations of graph properties. A particularly simple example is the following characterization of chordal graphs:

[12.4.2] **Proposition 12.3.11.** *G is chordal if and only if G has a tree-decomposition into complete parts.*

(5.5.1) *Proof.* We apply induction on $|G|$. We first assume that G has a tree-decomposition (T, \mathcal{V}) such that $G[V_t]$ is complete for every $t \in T$; let us choose (T, \mathcal{V}) with $|T|$ minimal. If $|T| \leq 1$, then G is complete and hence chordal. So let $t_1 t_2 \in T$ be an edge, and for $i = 1, 2$ define T_i and $G_i := G[V_{t_i}]$ as in Lemma 12.3.1. Then $G = G_1 \cup G_2$ by (T1) and (T2), and $V(G_1 \cap G_2) = V_{t_1} \cap V_{t_2}$ by the lemma; thus, $G_1 \cap G_2$ is complete. Since $(T_i, (V_t)_{t \in T_i})$ is a tree-decomposition of G_i into complete parts, both G_i are chordal by the induction hypothesis. (By the choice of (T, \mathcal{V}) , neither G_i is a subgraph of $G[V_{t_1} \cap V_{t_2}] = G_1 \cap G_2$, so both G_i are indeed smaller than G .) Since $G_1 \cap G_2$ is complete, any induced cycle in G lies in G_1 or in G_2 and hence has a chord, so G too is chordal.

Conversely, assume that G is chordal. If G is complete, there is nothing to show. If not then, by Proposition 5.5.1, G is the union of smaller chordal graphs G_1, G_2 with $G_1 \cap G_2$ complete. By the induction hypothesis, G_1 and G_2 have tree-decompositions (T_1, \mathcal{V}_1) and (T_2, \mathcal{V}_2) into complete parts. By Lemma 12.3.5, $G_1 \cap G_2$ lies inside one of those parts in each case, say with indices $t_1 \in T_1$ and $t_2 \in T_2$. As one easily checks, $((T_1 \cup T_2) + t_1 t_2, \mathcal{V}_1 \cup \mathcal{V}_2)$ is a tree-decomposition of G into complete parts. \square

Corollary 12.3.12. $\text{tw}(G) = \min \{ \omega(H) - 1 \mid G \subseteq H; H \text{ chordal} \}.$

Proof. By Lemma 12.3.5 and Proposition 12.3.11, each of the graphs H considered for the minimum has a tree-decomposition of width $\omega(H) - 1$. Every such tree-decomposition induced one of G by Lemma 12.3.2, so $\text{tw}(G) \leq \omega(H) - 1$ for every H .

Conversely, let us construct an H as above with $\omega(H) - 1 \leq \text{tw}(G)$. Let (T, \mathcal{V}) be a tree-decomposition of G of width $\text{tw}(G)$. For every $t \in T$ let K_t denote the complete graph on V_t , and put $H := \bigcup_{t \in T} K_t$. Clearly, (T, \mathcal{V}) is also a tree-decomposition of H . By Proposition 12.3.11, H is chordal, and by Lemma 12.3.5, $\omega(H) - 1$ is at most the width of (T, \mathcal{V}) , i.e. at most $\text{tw}(G)$. \square

12.4 Tree-width and forbidden minors

If \mathcal{H} is any set or class of graphs, then the class

$$\text{Forb}_{\preccurlyeq}(\mathcal{H}) := \{G \mid G \not\preccurlyeq H \text{ for all } H \in \mathcal{H}\} \quad \text{Forb}_{\preccurlyeq}(\mathcal{H})$$

of all graphs without a minor in \mathcal{H} is a graph property, i.e. is closed under isomorphism.⁵ When it is written as above, we say that this property is expressed by specifying the graphs $H \in \mathcal{H}$ as *forbidden* (or *excluded*) *minors*.

*forbidden
minors*

By Proposition 1.7.3, $\text{Forb}_{\preccurlyeq}(\mathcal{H})$ is closed under taking minors, or *minor-closed*: if $G' \preccurlyeq G \in \text{Forb}_{\preccurlyeq}(\mathcal{H})$ then $G' \in \text{Forb}_{\preccurlyeq}(\mathcal{H})$. Every minor-closed property can in turn be expressed by forbidden minors:

(1.7.3)

Proposition 12.4.1. *A graph property \mathcal{P} can be expressed by forbidden minors if and only if it is closed under taking minors.*

Proof. For the ‘if’ part, note that $\mathcal{P} = \text{Forb}_{\preccurlyeq}(\overline{\mathcal{P}})$, where $\overline{\mathcal{P}}$ is the complement of \mathcal{P} . \square

$\overline{\mathcal{P}}$

In Section 12.5, we shall return to the general question of how a given minor-closed property is best represented by forbidden minors. In this section, we are interested in one particular example of such a property: bounded tree-width.

Consider the property of having tree-width less than some given integer k . By Propositions 12.3.6 and 12.4.1, this property can be expressed by forbidden minors. Choosing their set \mathcal{H} as small as possible, we find that $\mathcal{H} = \{K^3\}$ for $k = 2$: the graphs of tree-width < 2 are precisely the forests. For $k = 3$, we have $\mathcal{H} = \{K^4\}$:

Proposition 12.4.2. *A graph has tree-width < 3 if and only if it has no K^4 minor.*

Proof. By Lemma 12.3.5, we have $\text{tw}(K^4) \geq 3$. By Proposition 12.3.6, therefore, a graph of tree-width < 3 cannot contain K^4 as a minor.

Conversely, let G be a graph without a K^4 minor; we assume that $|G| \geq 3$. Add edges to G until the graph G' obtained is edge-maximal without a K^4 minor. By Proposition 7.3.1, G' can be constructed recursively from triangles by pasting along K^2 s. By induction on the number of recursion steps and Lemma 12.3.5, every graph constructible in this way has a tree-decomposition into triangles (as in the proof of Proposition 12.3.11). Such a tree-decomposition of G' has width 2, and by Lemma 12.3.2 it is also a tree-decomposition of G . \square

(7.3.1)
(12.3.2)
(12.3.5)
(12.3.6)
(12.3.11)

⁵ As usual, we abbreviate $\text{Forb}_{\preccurlyeq}(\{H\})$ to $\text{Forb}_{\preccurlyeq}(H)$.

As k grows, the list of forbidden minors characterizing the graphs of tree-width $< k$ seems to grow fast. They are known explicitly only up to $k = 4$; see the notes.

(4.4.6) A question converse to the above is to ask for which H (other than K^3 and K^4) the tree-width of the graphs in $\text{Forb}_{\preccurlyeq}(H)$ is bounded. Interestingly, it is not difficult to show that any such H must be planar. Indeed, as all grids and their minors are planar (why?), every class $\text{Forb}_{\preccurlyeq}(H)$ with non-planar H contains all grids; yet as we saw after Theorem 12.3.9, the grids have unbounded tree-width.

The following deep and surprising theorem says that, conversely, the tree-width of the graphs in $\text{Forb}_{\preccurlyeq}(H)$ is bounded for every planar H :

Theorem 12.4.3. (Robertson & Seymour 1986)

Given a graph H , the graphs without an H minor have bounded tree-width if and only if H is planar.

The rest of this section is devoted to the proof of Theorem 12.4.3 and an application.

To prove Theorem 12.4.3 we have to show that forbidding any planar graph H as a minor bounds the tree-width of a graph. In fact, we only have to show this for the special cases when H is a grid, because every planar graph is a minor of some grid. (To see this, take a drawing of the graph, fatten its vertices and edges, and superimpose a sufficiently fine plane grid.) It thus suffices to show the following:

[12.5.1]
[12.5.3]

Theorem 12.4.4. (Robertson & Seymour 1986)

For every integer r there is an integer k such that every graph of tree-width at least k has an $r \times r$ grid minor.

Our proof of Theorem 12.4.4 proceeds as follows. Let r be given, and let G be any graph of large enough tree-width (depending on r). We first show that G contains a large family $\mathcal{A} = \{A_1, \dots, A_m\}$ of disjoint connected vertex sets such that each pair $A_i, A_j \in \mathcal{A}$ can be linked in G by a family \mathcal{P}_{ij} of many disjoint A_i – A_j paths avoiding all the other sets in \mathcal{A} . We then consider all the pairs $(\mathcal{P}_{ij}, \mathcal{P}_{i'j'})$ of these path families. If we can find a pair among these such that many of the paths in \mathcal{P}_{ij} meet many of the paths in $\mathcal{P}_{i'j'}$, we shall think of the paths in \mathcal{P}_{ij} as horizontal and the paths in $\mathcal{P}_{i'j'}$ as vertical and extract a subdivision of an $r \times r$ grid from their union. (This will be the difficult part of the proof, because these paths will in general meet in a less orderly way than they do in a grid.) If not, then for every pair $(\mathcal{P}_{ij}, \mathcal{P}_{i'j'})$ many of the paths in \mathcal{P}_{ij} avoid many of the paths in $\mathcal{P}_{i'j'}$. We can then select one path $P_{ij} \in \mathcal{P}_{ij}$ from each family so that these selected paths are pairwise disjoint. Contracting each of the connected sets $A \in \mathcal{A}$ will then give us a K^m minor in G , which contains the desired $r \times r$ grid if $m \geq r^2$.

To implement these ideas formally, we need a few definitions. Let us call a set $X \subseteq V(G)$ *externally k -connected* in G if $|X| \geq k$ and for all disjoint subsets $Y, Z \subseteq X$ with $|Y| = |Z| \leq k$ there are $|Y|$ disjoint Y – Z paths in G that have no inner vertex or edge in $G[X]$. Note that the vertex set of a k -connected subgraph of G need not be externally k -connected in G . On the other hand, any horizontal path in the $r \times r$ grid is externally k -connected in that grid for every $k \leq r$. (How?) externally
 k -connected

One of the first things we shall prove below is that any graph of large enough tree-width—not just grids—contains a large externally k -connected set of vertices (Lemma 12.4.5). Conversely, it is easy to show that large externally k -connected sets (with k large) can exist only in graphs of large tree-width (Exercise 35). So, like large grid minors, these sets form a canonical obstruction to small tree-width: they can be found in a graph if and only if its tree-width is large.

An ordered pair (A, B) of subgraphs of G will be called a *premesh* in G if $G = A \cup B$ and A contains a tree T such that premesh

- (i) T has maximum degree ≤ 3 ;
- (ii) every vertex of $A \cap B$ lies in T and has degree ≤ 2 in T ;
- (iii) T has a leaf in $A \cap B$, or $|T| = 1$ and $T \subseteq A \cap B$.

The *order* of such a premesh is the number $|A \cap B|$, and if $V(A \cap B)$ is externally k -connected in B then this premesh is a *k -mesh* in G . order
 k -mesh

Lemma 12.4.5. *Let G be a graph and let $h \geq k \geq 1$ be integers. If G contains no k -mesh of order h then G has tree-width $< h + k - 1$.*

Proof. We may assume that G is connected. Let $U \subseteq V(G)$ be maximal such that $G[U]$ has a tree-decomposition \mathcal{D} of width $< h + k - 1$ with the additional property that, for every component C of $G - U$, the neighbours of C in U lie in one part of \mathcal{D} and $(G - C, \tilde{C})$ is a premesh of order $\leq h$, where $\tilde{C} := G[V(C) \cup N(C)]$. Clearly, $U \neq \emptyset$. (3.3.1)
 U
 \mathcal{D}
 \tilde{C}

We claim that $U = V(G)$. Suppose not. Let C be a component of $G - U$, put $X := N(C)$, and let T be a tree associated with the premesh $(G - C, \tilde{C})$. C
 X
 T

By assumption, $|X| \leq h$; let us show that equality holds here. If not, let $u \in X$ be a leaf of T (respectively $\{u\} := V(T)$) as in (iii), and let $v \in C$ be a neighbour of u . Put $U' := U \cup \{v\}$ and $X' := X \cup \{v\}$, let T' be the tree obtained from T by joining v to u , and let \mathcal{D}' be the tree-decomposition of $G[U']$ obtained from \mathcal{D} by adding X' as a new part (joined to a part of \mathcal{D} containing X , which exists by our choice of U ; see Fig. 12.4.1). Clearly \mathcal{D}' still has width $< h + k - 1$. Consider a component C' of $G - U'$. If $C' \cap C = \emptyset$ then C' is also a component of $G - U$, so $N(C')$ lies inside a part of \mathcal{D} (and hence of \mathcal{D}'), and $(G - C', \tilde{C}')$ is a premesh of order $\leq h$ by assumption. If $C' \cap C \neq \emptyset$, then $C' \subseteq C$ and $N(C') \subseteq X'$. Moreover, $v \in N(C')$: otherwise $N(C') \subseteq X$ would

separate C' from v , contradicting the fact that C' and v lie in the same component C of $G - X$. Since v is a leaf of T' , it is straightforward to check that $(G - C', \tilde{C}')$ is again a premesh of order $\leq h$, contrary to the maximality of U .

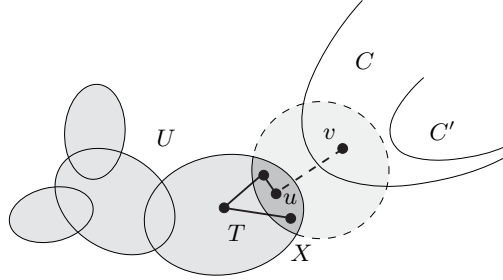


Fig. 12.4.1. Extending U and \mathcal{D} when $|X| < h$

Thus $|X| = h$, so by assumption our premesh $(G - C, \tilde{C})$ cannot be a k -mesh; let $Y, Z \subseteq X$ be sets to witness this. Let \mathcal{P} be a set of as many disjoint Y - Z paths in $H := G[V(C) \cup Y \cup Z] - E(G[Y \cup Z])$ as possible. Since all these paths are ‘external’ to X in \tilde{C} , we have $k' := |\mathcal{P}| < |Y| = |Z| \leq k$ by the choice of Y and Z . By Menger’s theorem (3.3.1), Y and Z are separated in H by a set S of k' vertices. Clearly, S has exactly one vertex on each path in \mathcal{P} ; we denote the path containing the vertex $s \in S$ by P_s (Fig. 12.4.2).

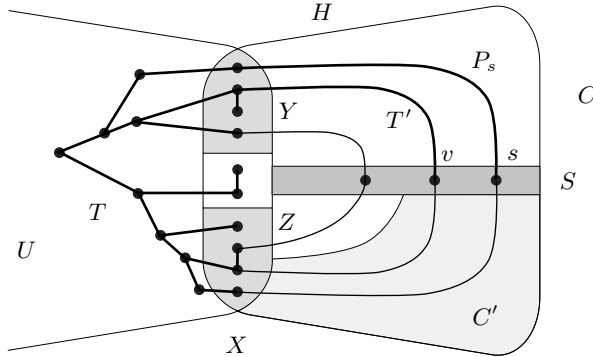


Fig. 12.4.2. S separates Y from Z in H

Let $X' := X \cup S$ and $U' := U \cup S$, and let \mathcal{D}' be the tree-decomposition of $G[U']$ obtained from \mathcal{D} by adding X' as a new part. Clearly, $|X'| \leq |X| + |S| \leq h + k - 1$. We show that U' contradicts the maximality of U .

Since $Y \cup Z \subseteq N(C)$ and $|S| < |Y| = |Z|$ we have $S \cap C \neq \emptyset$, so U' is larger than U . Let C' be a component of $G - U'$. If $C' \cap C = \emptyset$,

we argue as earlier. So $C' \subseteq C$ and $N(C') \subseteq X'$. As before, C' has at least one neighbour v in $S \cap C$, since X cannot separate $C' \subseteq C$ from $S \cap C$. By definition of S , C' cannot have neighbours in both $Y \setminus S$ and $Z \setminus S$; we assume it has none in $Y \setminus S$. Let T' be the union of T and all the Y - S subpaths of paths P_s with $s \in N(C') \cap C$; since these subpaths start in $Y \setminus S$ and have no inner vertices in X' , they cannot meet C' . Therefore $(G - C', \tilde{C}')$ is a premesh with tree T' and leaf v ; the degree conditions on T' are easily checked. Its order is $|N(C')| \leq |X| - |Y| + |S| = h - |Y| + k' < h$, a contradiction to the maximality of U . \square

Lemma 12.4.6. *Let $k \geq 2$ be an integer. Let T be a tree of maximum degree ≤ 3 and $X \subseteq V(T)$. Then T has a set F of edges such that every component of $T - F$ has between k and $2k - 1$ vertices in X , except that one such component may have fewer vertices in X .*

Proof. We apply induction on $|X|$. If $|X| \leq 2k - 1$ we put $F = \emptyset$. So assume that $|X| \geq 2k$. Let e be an edge of T such that some component T' of $T - e$ has at least k vertices in X and $|T'|$ is as small as possible. As $\Delta(T) \leq 3$, the end of e in T' has degree at most two in T' , so the minimality of T' implies that $|X \cap V(T')| \leq 2k - 1$. Applying the induction hypothesis to $T - T'$ we complete the proof. \square

Lemma 12.4.7. *Let G be a bipartite graph with bipartition $\{A, B\}$, $|A| = a$, $|B| = b$, and let $c \leq a$ and $d \leq b$ be positive integers. Assume that G has at most $(a - c)(b - d)/d$ edges. Then there exist $C \subseteq A$ and $D \subseteq B$ such that $|C| = c$ and $|D| = d$ and $C \cup D$ is independent in G .*

Proof. As $|G| \leq (a - c)(b - d)/d$, fewer than $b - d$ vertices in B have more than $(a - c)/d$ neighbours in A . Choose $D \subseteq B$ so that $|D| = d$ and each vertex in D has at most $(a - c)/d$ neighbours in A . Then D sends a total of at most $a - c$ edges to A , so A has a subset C of c vertices without a neighbour in D . \square

Given a tree T , call an r -tuple (x_1, \dots, x_r) of distinct vertices of T *good* if, for every $j = 1, \dots, r - 1$, the $x_j - x_{j+1}$ path in T contains none of the other vertices in this r -tuple.

good
 r -tuple

Lemma 12.4.8. *Every tree T of order at least $r(r - 1)$ contains a good r -tuple of vertices.*

Proof. Pick a vertex $x \in T$. Then T is the union of its subpaths xTy , where y ranges over its leaves. Hence unless one of these paths has at least r vertices, T has at least $|T|/(r - 1) \geq r$ leaves. Since any path of r vertices and any set of r leaves gives rise to a good r -tuple in T , this proves the assertion. \square

Our next lemma shows how to obtain a grid from two large systems of paths that intersect in a particularly orderly way.

Lemma 12.4.9. *Let $d, r \geq 2$ be integers such that $d \geq r^{2r+2}$. Let G be a graph containing a set \mathcal{H} of $r^2 - 1$ disjoint paths and a set $\mathcal{V} = \{V_1, \dots, V_d\}$ of d disjoint paths. Assume that every path in \mathcal{V} meets every path in \mathcal{H} , and that each path $H \in \mathcal{H}$ consists of d consecutive (vertex-disjoint) segments such that V_i meets H only in its i th segment, for every $i = 1, \dots, d$ (Fig. 12.4.3). Then G has an $r \times r$ grid minor.*

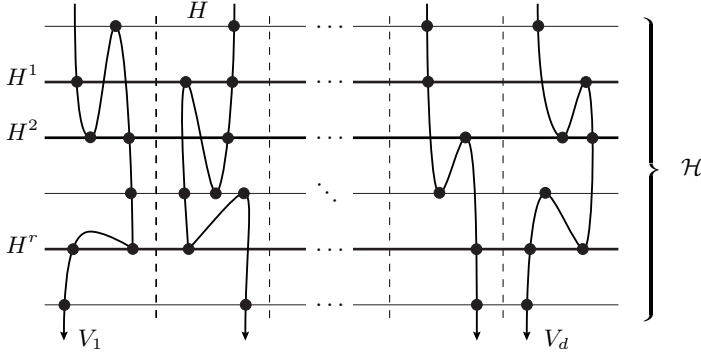


Fig. 12.4.3. Paths intersecting as in Lemma 12.4.9

Proof. For each $i = 1, \dots, d$, consider the graph with vertex set \mathcal{H} in which two paths are adjacent whenever V_i contains a subpath between them that meets no other path in \mathcal{H} . Since V_i meets every path in \mathcal{H} , this is a connected graph; let T_i be a spanning tree in it. Since $|\mathcal{H}| \geq r(r-1)$, Lemma 12.4.8 implies that each of these $d \geq r^2(r^2)^r$ trees T_i has a good r -tuple of vertices. Since there are no more than $(r^2)^r$ distinct r -tuples on \mathcal{H} , some r^2 of the trees T_i have a common good r -tuple (H^1, \dots, H^r) . Let $I = \{i_1, \dots, i_{r^2}\}$ be the index set of these trees (with $i_j < i_k$ for $j < k$) and put $\mathcal{H}' := \{H^1, \dots, H^r\}$.

Here is an informal description of how we construct our $r \times r$ grid. Its ‘horizontal’ paths will be the paths H^1, \dots, H^r . Its ‘vertical’ paths will be pieced together edge by edge, as follows. The $r-1$ edges of the first vertical path will come from the first $r-1$ trees T_{i_j} , trees with their index i_j among the first r elements of I . More precisely, its ‘edge’ between H^j and H^{j+1} will be the sequence of subpaths of V_{i_j} (together with some connecting horizontal bits taken from paths in $\mathcal{H} \setminus \mathcal{H}'$) induced by the edges of an H^j-H^{j+1} path in T_{i_j} that has no inner vertices in \mathcal{H}' ; see Fig. 12.4.4. (This is why we need (H^1, \dots, H^r) to be a good r -tuple in every tree T_i .) Similarly, the j th edge of the second vertical path will come from an H^j-H^{j+1} path in $T_{i_{r+j}}$, and so on. (Although we need only $r-1$ edges for each vertical path, we reserve r rather than just $r-1$ of the paths V_i for each vertical path to make the indexing more lucid.

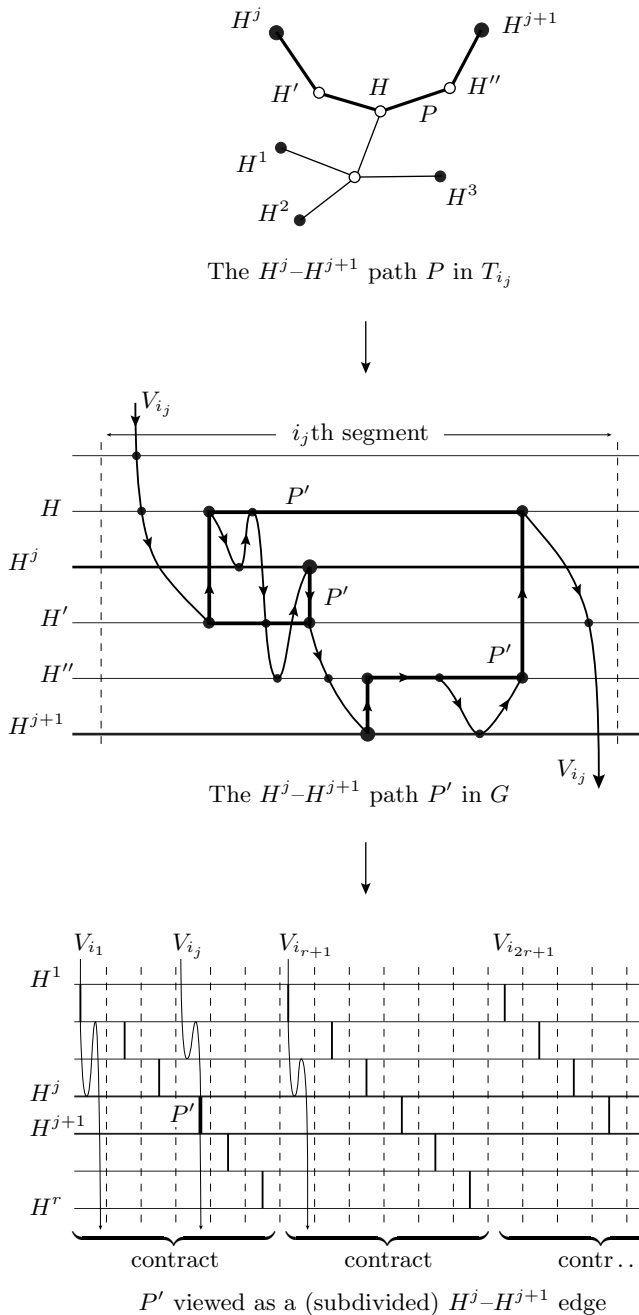


Fig. 12.4.4. An H^j – H^{j+1} path in T_{i_j} inducing segments of V_{i_j} for the j th edge of the grid's first vertical path

The paths $V_{i_r}, V_{i_{2r}}, \dots$ are left unused.) To merge these individual edges into r vertical paths, we then contract in each horizontal path the initial segment that meets the first r paths V_i with $i \in I$, then contract the segment that meets the following r paths V_i with $i \in I$, and so on.

Formally, we proceed as follows. Consider all $j, k \in \{1, \dots, r\}$. (We shall think of the index j as counting the horizontal paths, and of the index k as counting the vertical paths of the grid to be constructed.) Let H_k^j be the minimal subpath of H^j that contains the i th segment of H^j for all i with $i_{(k-1)r} < i \leq i_{kr}$ (put $i_0 := 0$). Let \hat{H}^j be obtained from H^j by first deleting any vertices following its $i_{r,2}$ th segment and then contracting every subpath H_k^j to one vertex v_k^j . Thus, $\hat{H}^j = v_1^j \dots v_r^j$.

Given $j \in \{1, \dots, r-1\}$ and $k \in \{1, \dots, r\}$, we have to define a path V_k^j that will form the subdivided ‘vertical edge’ $v_k^j v_k^{j+1}$. This path will consist of segments of the path V_i together with some otherwise unused segments of paths from $\mathcal{H} \setminus \mathcal{H}'$, for $i := i_{(k-1)r+j}$; recall that, by definition of \hat{H}^j and \hat{H}^{j+1} , this V_i does indeed meet H^j and H^{j+1} precisely in vertices that were contracted into v_k^j and v_k^{j+1} , respectively. To define V_k^j , consider an H^j – H^{j+1} path $P = H_1 \dots H_t$ in T_i that has no inner vertices in \mathcal{H}' . (Thus, $H_1 = H^j$ and $H_t = H^{j+1}$.) Every edge $H_s H_{s+1}$ of P corresponds to an H_s – H_{s+1} subpath of V_i that has no inner vertex on any path in \mathcal{H} . Together with (parts of) the i th segments of H_2, \dots, H_{t-1} , these subpaths of V_i form an H^j – H^{j+1} path P' in G that has no inner vertices on any of the paths H^1, \dots, H^r and meets no path from \mathcal{H} outside its i th segment. Replacing the ends of P' on H^j and H^{j+1} with v_k^j and v_k^{j+1} , respectively, we obtain our desired path V_k^j forming the j th (subdivided) edge of the k th ‘vertical’ path of our grid. Since the paths P' are disjoint for different i and different pairs (j, k) give rise to different i , the paths V_k^j are disjoint except for possible common ends v_k^j . Moreover, they have no inner vertices on any of the paths H^1, \dots, H^r , because none of these H^j is an inner vertex of any of the paths $P \subseteq T_i$ used in the construction of V_k^j . \square

(3.3.1) **Proof of Theorem 12.4.4.** We are now ready to prove the following quantitative version of our theorem (which clearly implies it):

Let $r, m > 0$ be integers, and let G be a graph of tree-width at least $r^{4m^2(r+2)}$. Then G contains either the $r \times r$ grid or K^m as a minor.

Since K^{r^2} contains the $r \times r$ grid as a subgraph we may assume that $2 \leq m \leq r^2$. Put $c := r^{4(r+2)}$, and let $k := c^2 \binom{m}{2}$. Then $c \geq 2^{16}$ and hence $2m+3 \leq c^m$, so G has tree-width at least

$$c^{m^2} = c^m k \geq (2m+3)k \geq (m+1)(2k-1) + k - 1,$$

enough for Lemma 12.4.5 to ensure that G contains a k -mesh (A, B) of order $(m+1)(2k-1)$. Let $T \subseteq A$ be a tree associated with the premesh (A, B) ; then $X := V(A \cap B) \subseteq V(T)$. By Lemma 12.4.6, T has $|X|/(2k-1) - 1 = m$ disjoint subtrees each containing at least k vertices of X ; let A_1, \dots, A_m be the vertex sets of these trees. By definition of a k -mesh, B contains for all $1 \leq i < j \leq m$ a set \mathcal{P}_{ij} of k disjoint A_i – A_j paths that have no inner vertices in A . These sets \mathcal{P}_{ij} will shrink a little and be otherwise modified later in the proof, but they will always consist of ‘many’ disjoint A_i – A_j paths.

One option in our proof will be to find single paths $P_{ij} \in \mathcal{P}_{ij}$ that are disjoint for different pairs ij and thus link up the sets A_i to form a K^m minor of G . If this fails, we shall instead exhibit two specific sets \mathcal{P}_{ij} and \mathcal{P}_{pq} such that many paths of \mathcal{P}_{ij} meet many paths of \mathcal{P}_{pq} , forming an $r \times r$ grid between them by Lemma 12.4.9.

Let us impose a linear ordering on the index pairs ij by fixing an arbitrary bijection $\sigma : \{ij \mid 1 \leq i < j \leq m\} \rightarrow \{0, 1, \dots, \binom{m}{2} - 1\}$. For $\ell = 0, 1, \dots$ in turn, we shall consider the pair pq with $\sigma(pq) = \ell$ and choose an A_p – A_q path P_{pq} that is disjoint from all previously selected such paths, i.e. from the paths P_{st} with $\sigma(st) < \ell$. At the same time, we shall replace all the ‘later’ sets \mathcal{P}_{ij} —or what has become of them—by smaller sets containing only paths that are disjoint from P_{pq} . Thus for each pair ij , we shall define a sequence $\mathcal{P}_{ij} = \mathcal{P}_{ij}^0, \mathcal{P}_{ij}^1, \dots$ of smaller and smaller sets of paths, which eventually collapses to $\mathcal{P}_{ij}^\ell = \{P_{ij}\}$ when ℓ has risen to $\ell = \sigma(ij)$.

More formally, let $\ell^* \leq \binom{m}{2}$ be the greatest integer such that, for all $0 \leq \ell < \ell^*$ and all $1 \leq i < j \leq m$, there exist sets \mathcal{P}_{ij}^ℓ satisfying the following five conditions:

- (i) \mathcal{P}_{ij}^ℓ is a non-empty set of disjoint A_i – A_j paths in B that meet A only in their endpoints.

Whenever a set \mathcal{P}_{ij}^ℓ is defined, we shall write $H_{ij}^\ell := \bigcup \mathcal{P}_{ij}^\ell$ for the union of its paths.

- (ii) If $\sigma(ij) < \ell$ then \mathcal{P}_{ij}^ℓ has exactly one element P_{ij} , and P_{ij} does not meet any path belonging to a set \mathcal{P}_{st}^ℓ with $ij \neq st$.
- (iii) If $\sigma(ij) = \ell$, then $|\mathcal{P}_{ij}^\ell| = k/c^{2\ell}$.
- (iv) If $\sigma(ij) > \ell$, then $|\mathcal{P}_{ij}^\ell| = k/c^{2\ell+1}$.
- (v) If $\ell = \sigma(pq) < \sigma(ij)$, then for every $e \in E(H_{ij}^\ell) \setminus E(H_{pq}^\ell)$ there are no $k/c^{2\ell+1}$ disjoint A_i – A_j paths in the graph $(H_{pq}^\ell \cup H_{ij}^\ell) - e$.

Note that, by (iv), the paths considered in (v) do exist in H_{ij}^ℓ . The purpose of (v) is to force those paths to reuse edges from H_{pq}^ℓ whenever possible, using new edges $e \notin H_{pq}^\ell$ only if necessary. Note further that since $\sigma(ij) < \binom{m}{2}$ by definition of σ , conditions (iii) and (iv) give $|\mathcal{P}_{ij}^\ell| \geq c^2$ whenever $\sigma(ij) \geq \ell$.

Clearly if $\ell^* = \binom{m}{2}$ then by (i) and (ii) we have a (subdivided) K^m minor with branch sets A_1, \dots, A_m in G . Suppose then that $\ell^* < \binom{m}{2}$. Let us show that $\ell^* > 0$. Let $pq := \sigma^{-1}(0)$ and put $\mathcal{P}_{pq}^0 := \mathcal{P}_{pq}$. To define \mathcal{P}_{ij}^0 for $\sigma(ij) > 0$ put $H_{ij} := \bigcup \mathcal{P}_{ij}$, let $F \subseteq E(H_{ij}) \setminus E(H_{pq}^0)$ be maximal such that $(H_{pq}^0 \cup H_{ij}) - F$ still contains k/c disjoint A_i – A_j paths, and let \mathcal{P}_{ij}^0 be such a set of paths. Since the vertices from $A_p \cup A_q$ have degree 1 in $H_{pq}^0 \cup H_{ij}$ unless they also lie in $A_i \cup A_j$, these paths have no inner vertices in A . Our choices of \mathcal{P}_{ij}^0 therefore satisfy (i)–(v) for $\ell = 0$.

Having shown that $\ell^* > 0$, let us now consider $\ell := \ell^* - 1$. Thus, conditions (i)–(v) are satisfied for ℓ but cannot be satisfied for $\ell + 1$. Let $pq := \sigma^{-1}(\ell)$. If \mathcal{P}_{pq}^ℓ contains a path P that avoids a set \mathcal{Q}_{ij} of some $|\mathcal{P}_{ij}^\ell|/c$ of the paths in \mathcal{P}_{ij}^ℓ for all ij with $\sigma(ij) > \ell$, then we can define $\mathcal{P}_{ij}^{\ell+1}$ for all ij as before (with a contradiction). Indeed, let $st := \sigma^{-1}(\ell + 1)$ and put $\mathcal{P}_{st}^{\ell+1} := \mathcal{Q}_{st}$. For $\sigma(ij) > \ell + 1$ write $H_{ij} := \bigcup \mathcal{Q}_{ij}$, let $F \subseteq E(H_{ij}) \setminus E(H_{st}^{\ell+1})$ be maximal such that $(H_{st}^{\ell+1} \cup H_{ij}) - F$ still contains at least $|\mathcal{P}_{ij}^\ell|/c^2$ disjoint A_i – A_j paths, and let $\mathcal{P}_{ij}^{\ell+1}$ be such a set of paths. Setting $\mathcal{P}_{pq}^{\ell+1} := \{P\}$ and $\mathcal{P}_{ij}^{\ell+1} := \mathcal{P}_{ij}^\ell = \{\mathcal{P}_{ij}^\ell\}$ for $\sigma(ij) < \ell$ then gives us a family of sets $\mathcal{P}_{ij}^{\ell+1}$ that contradicts the maximality of ℓ^* .

Thus for every path $P \in \mathcal{P}_{pq}^\ell$ there exists a pair ij with $\sigma(ij) > \ell$ such that P avoids fewer than $|\mathcal{P}_{ij}^\ell|/c$ of the paths in \mathcal{P}_{ij}^ℓ . For some $\lceil |\mathcal{P}_{pq}^\ell| / \binom{m}{2} \rceil$ of these P that pair ij will be the same; let \mathcal{P} denote the set of those P , and keep ij fixed from now on. Note that $|\mathcal{P}| \geq |\mathcal{P}_{pq}^\ell| / \binom{m}{2} = c |\mathcal{P}_{ij}^\ell| / \binom{m}{2}$ by (iii) and (iv).

Let us use Lemma 12.4.7 to find sets $\mathcal{V} \subseteq \mathcal{P} \subseteq \mathcal{P}_{pq}^\ell$ and $\mathcal{H} \subseteq \mathcal{P}_{ij}^\ell$ such that

$$\begin{aligned} |\mathcal{V}| &\geq \tfrac{1}{2} |\mathcal{P}| \quad \left(\geq \frac{c}{m^2} |\mathcal{P}_{ij}^\ell| \right) \\ |\mathcal{H}| &= r^2 \end{aligned}$$

and every path in \mathcal{V} meets every path in \mathcal{H} . We have to check that the bipartite graph with vertex sets \mathcal{P} and \mathcal{P}_{ij}^ℓ in which $P \in \mathcal{P}$ is adjacent to $Q \in \mathcal{P}_{ij}^\ell$ whenever $P \cap Q \neq \emptyset$ does not have too many edges. Since every $P \in \mathcal{P}$ has fewer than $|\mathcal{P}_{ij}^\ell|/c$ neighbours (by definition of \mathcal{P}), this graph indeed has at most

$$\begin{aligned} |\mathcal{P}| |\mathcal{P}_{ij}^\ell| / c &\leq |\mathcal{P}| |\mathcal{P}_{ij}^\ell| / 6r^2 \\ &\leq \lfloor |\mathcal{P}| / 2 \rfloor |\mathcal{P}_{ij}^\ell| / 2r^2 \\ &\leq \lfloor |\mathcal{P}| / 2 \rfloor (|\mathcal{P}_{ij}^\ell| / r^2 - 1) \\ &= (|\mathcal{P}| - \lceil |\mathcal{P}| / 2 \rceil) (|\mathcal{P}_{ij}^\ell| - r^2) / r^2 \end{aligned}$$

edges, as required. Hence, \mathcal{V} and \mathcal{H} exist as claimed.

Although all the (‘vertical’) paths in \mathcal{V} meet all the (‘horizontal’) paths in \mathcal{H} , these paths do not necessarily intersect in such an orderly

way as required for Lemma 12.4.9. In order to divide the paths from \mathcal{H} into segments, and to select paths from \mathcal{V} meeting them only in the appropriate segments, we shall first pick a path $Q \in \mathcal{H}$ to serve as a yardstick: we shall divide Q into segments each meeting lots of paths from \mathcal{V} , select a ‘non-crossing’ subset V_1, \dots, V_d of these vertical paths, one from each segment (which is the most delicate task; we shall need condition (v) from the definition of the sets \mathcal{P}_{ij}^ℓ here), and finally divide the other horizontal paths into the ‘induced’ segments, accommodating one V_n each.

So let us pick a path $Q \in \mathcal{H}$, and put

$$d := \lfloor \sqrt{c}/m \rfloor = \lfloor r^{2r+4}/m \rfloor \geq r^{2r+2}.$$

Note that $|\mathcal{V}| \geq (c/m^2)|\mathcal{P}_{ij}^\ell| \geq d^2|\mathcal{P}_{ij}^\ell|$.

For $n = 1, 2, \dots, d-1$ let e_n be the first edge of Q (on its way from A_i to A_j) such that the initial component Q_n of $Q - e_n$ meets at least $nd|\mathcal{P}_{ij}^\ell|$ different paths from \mathcal{V} , and such that e_n is not an edge of H_{pq}^ℓ . As any two vertices of Q that lie on different paths from \mathcal{V} are separated in Q by an edge not in H_{pq}^ℓ , each of these Q_n meets exactly $nd|\mathcal{P}_{ij}^\ell|$ paths from \mathcal{V} . Put $Q_0 := \emptyset$ and $Q_d := Q$. Since $|\mathcal{V}| \geq d^2|\mathcal{P}_{ij}^\ell|$, we have thus divided Q into d consecutive disjoint segments $Q'_n := Q_n - Q_{n-1}$ ($n = 1, \dots, d$) each meeting at least $d|\mathcal{P}_{ij}^\ell|$ paths from \mathcal{V} .

For each $n = 1, \dots, d-1$, Menger’s theorem (3.3.1) and conditions (iv) and (v) imply that $H_{pq}^\ell \cup H_{ij}^\ell$ has a set S_n of $|\mathcal{P}_{ij}^\ell| - 1$ vertices such that $(H_{pq}^\ell \cup H_{ij}^\ell) - e_n - S_n$ contains no path from A_i to A_j . Let S denote the union of all these sets S_n . Then $|S| < d|\mathcal{P}_{ij}^\ell|$, so each Q'_n meets at least one path $V_n \in \mathcal{V}$ that avoids S (Fig. 12.4.5).

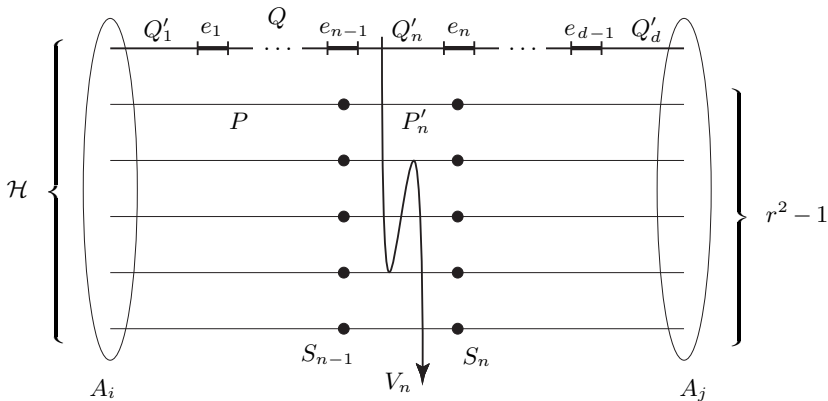


Fig. 12.4.5. V_n meets every horizontal path but avoids S

Clearly, each S_n consists of a choice of exactly one vertex x from every path $P \in \mathcal{P}_{ij}^\ell \setminus \{Q\}$. Denote the initial component of $P - x$ by P_n ,

P'_1, \dots, P'_d put $P_0 := \emptyset$ and $P_d := P$, and let $P'_n := P_n - P_{n-1}$ for $n = 1, \dots, d$. The separation properties of the sets S_n now imply that $V_n \cap P \subseteq P'_n$ for $n = 1, \dots, d$ (and hence in particular that $P'_n \neq \emptyset$, i.e. that $P_{n-1} \subset P_n$). Indeed V_n cannot meet P_{n-1} , because $P_{n-1} \cup V_n \cup (Q - Q_{n-1})$ would then contain an $A_i - A_j$ path in $(H_{pq}^\ell \cup H_{ij}^\ell) - e_{n-1} - S_{n-1}$, and likewise (consider S_n) V_n cannot meet $P - P_n$. Thus for all $n = 1, \dots, d$, the path V_n meets every path $P \in \mathcal{H} \setminus \{Q\}$ precisely in its n th segment P'_n . Applying Lemma 12.4.9 to the path systems $\mathcal{H} \setminus \{Q\}$ and $\{V_1, \dots, V_d\}$ now yields the desired grid minor. \square

Theorem 12.4.3 has an interesting application. Recall that a class \mathcal{H} of graphs has the *Erdős-Pósa property* if the number of vertices in a graph needed to cover all its subgraphs in \mathcal{H} is bounded by a function of its maximum number of disjoint subgraphs in \mathcal{H} . Now let H be a fixed connected graph, and consider the class $\mathcal{H} = MH$ of graphs that contract to a copy of H . (Thus, G has a subgraph in \mathcal{H} if and only if $H \preceq G$.)

Corollary 12.4.10. *If H is planar, then $\mathcal{H} = MH$ has the Erdős-Pósa property.*

Proof. We have to find a function $f: \mathbb{N} \rightarrow \mathbb{N}$ such that, given $k \in \mathbb{N}$ and a graph G , either G has k disjoint subgraphs in MH or there is a set U of at most $f(k)$ vertices in G such that $G - U$ has no subgraph in MH , i.e. $H \not\preceq G - U$.

By Theorem 12.4.3, there exists for every $k \geq 1$ an integer w_k such that every graph of tree-width at least w_k contains the disjoint union of k copies of H (which is again planar) as a minor. Define

$$f(k) := 2f(k-1) + w_k$$

inductively, starting with $f(0) = f(1) = 0$.

To verify that f does what it should, we apply induction on k . For $k \leq 1$ there is nothing to show. Now let k and G be given for the induction step. If $\text{tw}(G) \geq w_k$, we are home by definition of w_k . So assume that $\text{tw}(G) < w_k$, and let $(T, (V_t)_{t \in T})$ be a tree-decomposition of G of width $< w_k$. Let us direct the edges $t_1 t_2$ of the tree T as follows. Let T_1, T_2 be the components of $T - t_1 t_2$ containing t_1 and t_2 , respectively, and put

$$G_1 := G \left[\bigcup_{t \in T_1} (V_t \setminus V_{t_2}) \right] \quad \text{and} \quad G_2 := G \left[\bigcup_{t \in T_2} (V_t \setminus V_{t_1}) \right].$$

We direct the edge $t_1 t_2$ towards G_i if $H \preceq G_i$, thereby giving $t_1 t_2$ either one or both or neither direction.

If every edge of T receives at most one direction, we follow these to a node $t \in T$ such that no edge at t in T is directed away from t . As H is connected, this implies by Lemma 12.3.1 that V_t meets every MH in G . This completes the proof with $U = V_t$, since $|V_t| \leq w_k \leq f(k)$ by the choice of our tree-decomposition.

Suppose now that T has an edge $t_1 t_2$ that received both directions. For each $i = 1, 2$ let us ask if we can cover all the MH subgraphs of G_i by at most $f(k-1)$ vertices. If we can, for both i , then by Lemma 12.3.1 the two covers combine with $V_{t_1} \cap V_{t_2}$ to the desired cover U for G . Suppose now that G_1 has no such cover. Then, by the induction hypothesis, G_1 has $k-1$ disjoint MH subgraphs. Since $t_1 t_2$ was also directed towards t_2 , there is another such subgraph in G_2 . This gives the desired total of k disjoint MH subgraphs in G . \square

Note that Corollary 12.4.10 contains the Erdős-Pósa theorem 2.3.2 as the special case of $H = K^3$. It is best possible in that if H is non-planar, then MH does not have the Erdős-Pósa property (Exercise 39).

We conclude this section with statements of the structure theorems for the graphs not containing a given complete graph as a minor. These are far more difficult to prove than any of the results we have seen so far, and they are not even that easy to state. But it's worth an effort: the statement of the excluded- K^n theorem is interesting, it is central to the proof of the graph minor theorem, and it can be applied elsewhere.

The *torsos* of a tree-decomposition $(T, (V_t)_{t \in T})$ of a graph G are the graphs H_t ($t \in T$) obtained from $G[V_t]$ by adding all the edges xy such that $x, y \in V_t \cap V_{t'}$ for some neighbour t' of t in T . (Thus, if a tree-decomposition happens to be simplicial, its torsos are just its parts.)

torsos

A *linear decomposition* of G is a family $(V_i)_{i \in I}$ of vertex sets indexed by some linear order I such that $\bigcup_{i \in I} V_i = V(G)$, every edge of G has both its ends in some V_i , and $V_i \cap V_k \subseteq V_j$ whenever $i < j < k$. When G is finite, this is just a tree-decomposition whose decomposition tree is a path, and usually called a *path-decomposition*. If each V_i contains at most k vertices and k is minimal with this property, then $(V_i)_{i \in I}$ has *width* $k-1$.

linear
decom-
position

Let S' be a subspace of a surface⁶ S obtained by removing the interiors of finitely many disjoint closed discs, with boundary circles C_1, \dots, C_k say. This space is determined up to homeomorphism by S and the number k , and we denote it by $S-k$. Each C_i is the image of a continuous map $f_i: [0, 1] \rightarrow S'$ that is injective except for $f_i(0) = f_i(1)$. We call C_1, \dots, C_k the *cuffs* of S' and the points $f_1(0), \dots, f_k(0)$ their *roots*. The other points of each C_i are linearly ordered by f_i as images of $(0, 1)$; when we use cuffs as index sets for linear decompositions below, we shall be referring to these linear orders.

 C_1, \dots, C_k
 $S-k$

cuffs

⁶ A compact connected 2-manifold without boundary; see Appendix B.

k-near
embedding

Let H be a graph, S a surface, and $k \in \mathbb{N}$. We say that H is *k-nearly embeddable* in S if H has a set X of at most k vertices such that $H - X$ can be written as $H_0 \cup H_1 \cup \dots \cup H_k$ so that

- (N1) there exists an embedding $\sigma: H_0 \hookrightarrow S - k$ that maps only vertices to cuffs and no vertex to the root of a cuff;
- (N2) the graphs H_1, \dots, H_k are pairwise disjoint (and may be empty), and $H_0 \cap H_i = \sigma^{-1}(C_i)$ for each i ;
- (N3) every H_i with $i \geq 1$ has a linear decomposition $(V_z^i)_{z \in C_i \cap \sigma(H_0)}$ of width at most k such that $z \in V_z^i$ for all z .

Here, then, is the structure theorem for the graphs without a K^n minor:

Theorem 12.4.11. (Robertson & Seymour 2003)

*For every $n \in \mathbb{N}$ there exists a $k \in \mathbb{N}$ such that every graph G not containing K^n as a minor has a tree-decomposition whose torsos are *k-nearly embeddable* in a surface in which K^n is not embeddable.*

Note that there are only finitely many surfaces in which K^n is not embeddable. The set of those surfaces in the statement of Theorem 12.4.11 could therefore be replaced by just two surfaces: the orientable and the non-orientable surface of maximum genus in this set. Note also that the separators $V_t \cap V_{t'}$ in the tree-decomposition of G (for edges tt' of the decomposition tree) have bounded size, e.g. at most $2k + n$, because they induce complete subgraphs in the torsos and these are *k-nearly embeddable* in one of those two surfaces.

We remark that Theorem 12.4.11 has only a qualitative converse: graphs that admit a decomposition as described can clearly have a K^n minor, but there exists an integer r depending only on n such that none of them has a K^r minor.

Theorem 12.4.11, as stated above, is true also for infinite graphs (Diestel & Thomas 1999). There are also structure theorems for excluding infinite minors, and we state two of these.

nearly
planar

First, the structure theorem for excluding K^{\aleph_0} . Call a graph H *nearly planar* if H has a finite set X of vertices such that $H - X$ can be written as $H_0 \cup H_1$ so that (N1–2) hold with $S = S^2$ (the sphere) and $k = 1$, while (N3) holds with $k = |X|$. (In other words, deleting a bounded number of vertices makes H planar except for a subgraph of bounded linear width sewn on to the unique cuff of $S^2 - 1$.) A tree-decomposition $(T, (V_t)_{t \in T})$ of a graph G has *finite adhesion* if for every edge $tt' \in T$ the set $V_t \cap V_{t'}$ is finite and for every infinite path $t_1 t_2 \dots$ in T the value of $\liminf_{i \rightarrow \infty} |V_{t_i} \cap V_{t_{i+1}}|$ is finite.

adhesion

Unlike its counterpart for K^n , the excluded- K^{\aleph_0} structure theorem has a direct converse. It thus characterizes the graphs without a K^{\aleph_0} minor, as follows:

Theorem 12.4.12. (Diestel, Robertson, Seymour & Thomas 1995–99)
A graph G has no K^{\aleph_0} minor if and only if G has a tree-decomposition of finite adhesion whose torsos are nearly planar.

Finally, a structure theorem for excluding K^{\aleph_0} as a topological minor. Let us say that G has *finite tree-width* if G admits a tree-decomposition $(T, (V_t)_{t \in T})$ into finite parts such that for every infinite path $t_1 t_2 \dots$ in T the set $\bigcup_{j \geq 1} \bigcap_{i \geq j} V_{t_i}$ is finite.

*finite
tree-width*

Theorem 12.4.13. (Diestel, Robertson, Seymour & Thomas 1992–94)
The following assertions are equivalent for connected graphs G :

- (i) G does not contain K^{\aleph_0} as a topological minor;
- (ii) G has finite tree-width;
- (iii) G has a normal spanning tree T such that for every ray R in T there are only finitely many vertices v that can be linked to R by infinitely many paths meeting pairwise only in v .

12.5 The graph minor theorem

Graph properties that are closed under taking minors occur frequently in graph theory. Among the most natural examples are the properties of being embeddable in some fixed surface, such as planarity.

By Kuratowski's theorem, planarity can be expressed by forbidding the minors K^5 and $K_{3,3}$. This is a *good characterization* of planarity in the following sense. Suppose we wish to persuade someone that a certain graph is planar: this is easy (at least intuitively) if we can produce a drawing of the graph. But how do we persuade someone that a graph is non-planar? By Kuratowski's theorem, there is also an easy way to do that: we just have to exhibit an MK^5 or $MK_{3,3}$ in our graph, as an easily checked 'certificate' for non-planarity. Our simple Proposition 12.4.2 is another example of a good characterization: if a graph has tree width < 3 , we can prove this by exhibiting a suitable tree-decomposition; if not, we can produce an MK^4 as evidence.

Theorems that characterize a property \mathcal{P} by a set of forbidden minors are doubtless among the most attractive results in graph theory. As we saw in Proposition 12.4.1, such a characterization exists whenever \mathcal{P} is minor-closed: then $\mathcal{P} = \text{Forb}_{\preceq}(\overline{\mathcal{P}})$, where $\overline{\mathcal{P}}$ is the complement of \mathcal{P} . However, one naturally seeks to make the set of forbidden minors as small as possible. And there is indeed a unique smallest such set: the set

(12.4.1)

$$\mathcal{K}_{\mathcal{P}} := \{ H \mid H \text{ is } \preceq\text{-minimal in } \overline{\mathcal{P}} \}$$

*Kuratowski
set $\mathcal{K}_{\mathcal{P}}$*

satisfies $\mathcal{P} = \text{Forb}_{\preceq}(\mathcal{K}_{\mathcal{P}})$ and is contained in every other set \mathcal{H} such that $\mathcal{P} = \text{Forb}_{\preceq}(\mathcal{H})$. We call $\mathcal{K}_{\mathcal{P}}$ the *Kuratowski set* for \mathcal{P} .

Clearly, the elements of $\mathcal{K}_{\mathcal{P}}$ are incomparable under the minor relation \preceq . Now the *graph minor theorem* of Robertson & Seymour says that any set of \preceq -incomparable graphs must be finite:

graph
minor
theorem

Theorem 12.5.1. (Robertson & Seymour 1986–2004)

The finite graphs are well-quasi-ordered by the minor relation \preceq .

We shall give a sketch of the proof of the graph minor theorem at the end of this section.

Corollary 12.5.2. *The Kuratowski set for any minor-closed graph property is finite.* \square

As a special case of Corollary 12.5.2 we have, at least in principle, a Kuratowski-type theorem for every surface S : the property $\mathcal{P}(S)$ of embeddability in S is characterized by the finite set $\mathcal{K}_{\mathcal{P}(S)}$ of forbidden minors.

Corollary 12.5.3. *For every surface S there exists a finite set of graphs H_1, \dots, H_n such that a graph is embeddable in S if and only if it contains none of H_1, \dots, H_n as a minor.* \square

The proof of Corollary 12.5.3 does not need the full strength of the minor theorem. We shall give a direct proof, which runs as follows. The main step is to prove that the graphs in $\mathcal{K}_{\mathcal{P}(S)}$ do not contain arbitrarily large grids as minors (Lemma 12.5.4). Then their tree-width is bounded (Theorem 12.4.4), so $\mathcal{K}_{\mathcal{P}(S)}$ is well-quasi-ordered (Theorem 12.3.7) and therefore finite.

The proof of Lemma 12.5.4 gives a good impression of the interplay between graph minors and surface topology, which—by way of Theorem 12.4.11, which we could not prove here—is also one of the key ingredients of the proof of the graph minor theorem. Appendix B summarizes the necessary background on surfaces, including a lemma. For convenience (cf. Proposition 1.7.2 (ii)), we shall work with hexagonal rather than square grids.

H^r

faces

canonical

S_1, \dots, S_r

ring R_k

Denote by H^r the plane hexagonal grid whose dual has radius r (Figure 12.5.1). The face corresponding to the central vertex of its dual is its *central face*. (Generally, when we speak of the *faces* of H^r , we mean its hexagonal faces, not its outer face.) A subgrid H^k of H^r is *canonical* if their central faces coincide. We write S_k for the perimeter cycle of the canonical subgrid H^k in H^r ; for example, S_1 is the hexagon bounding the central face of H^r . The *ring* R_k is the subgraph of H^r formed by S_k and S_{k+1} and the edges between them.

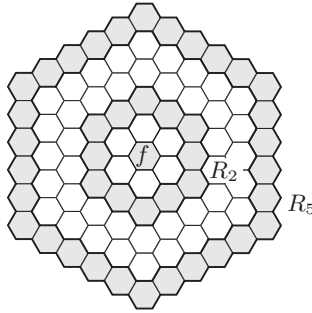


Fig. 12.5.1. The hexagonal grid H^6 with central face f and rings R_2 and R_5

Lemma 12.5.4. *For every surface S there exists an integer r such that no graph that is minimal with the property of not being embeddable in S contains H^r as a topological minor.*

Proof. Let G be a graph that cannot be embedded in S and is minimal with this property. Our proof will run roughly as follows. Since G is minimally not embeddable in S , we can embed it in an only slightly larger surface S' . If G contains a very large H^r grid, then by Lemma B.6 some large H^m subgrid will be flat in S' , that is, the union of its faces in S' will be a disc D' . We then pick an edge e from the middle of this H^m grid and embed $G - e$ in S . Again by Lemma B.6, one of the rings of our H^m will be flat in S . In this ring we can embed the (planar) subgraph of G which our first embedding had placed in D' ; note that this subgraph contains the edge e . The rest of G can then be embedded in S outside this ring much as before, yielding an embedding of all of G in S (a contradiction).

More formally, let $\varepsilon := \varepsilon(S)$ denote the Euler genus of S . Let r be large enough that H^r contains $\varepsilon + 3$ disjoint copies of H^{m+1} , where $m := 3\varepsilon + 4$. We show that G has no TH^r subgraph.

Let $e' = u'v'$ be any edge of G , and choose an embedding σ' of $G - e'$ in S . Choose a face with u' on its boundary, and another with v' on its boundary. Cut a disc out of each face and add a handle between the two holes, to obtain a surface S' of Euler genus $\varepsilon + 2$ (Lemma B.3). Embedding e' along this handle, extend σ' to an embedding of G in S' .

Suppose G has a subgraph $H = TH^r$. Let $f: H^r \rightarrow H$ map the vertices of H^r to the corresponding branch vertices of H , and its edges to the corresponding paths in H between those vertices. Let us show that H^r has a subgrid H^m (not necessarily canonical) whose hexagonal face boundaries correspond (by $\sigma' \circ f$) to circles in S' that bound disjoint open discs there.

By the choice of r , we can find $\varepsilon + 3$ disjoint copies of H^{m+1} in H^r . The canonical subgrids H^m of these H^{m+1} are not only disjoint, but

(4.1.2)
(4.2.2)
(4.3.2)
(App. B)

ε
 r, m

$\sigma': G \hookrightarrow S'$
 H
 f

sufficiently spaced out in H^r that their deletion leaves a tree $T \subseteq H^r$ that sends an edge to each of them (Figure 12.5.2). If each of these H^m has a face whose boundary maps to a circle in S' not bounding a disc there, and \mathcal{C} denotes the set of those $\varepsilon + 3$ circles, then $S' \setminus \bigcup \mathcal{C}$ has a component D_0 whose closure meets every circle in \mathcal{C} : the component containing $(\sigma' \circ f)(T)$. As $\varepsilon(S') = \varepsilon + 2$, this contradicts Lemma B.6.

Hence for one of our copies of H^m in H^r , every hexagon of H^m bounds an open disc in S' . If these discs are not disjoint, then one of them, D say, meets the boundary of another such disc. But since the frontier C of D separates D in S' from the rest of S' , and $\sigma'(H) \setminus C$ is connected, this means that the closure of D contains the entire graph $\sigma'(H)$. Contracting $(\sigma' \circ f)(S_r)$ in $\sigma'(H)$ now yields a 3-connected graph embedded in a disc. By Theorem 4.3.2, its faces correspond to those of H^r/S_r in the plane, i.e. are disjoint discs. Thus, H^m exists as claimed.

From now on, we shall work with this fixed H^m and will no longer consider its supergraph H^r . We write $H' := f(H^m)$ for the corresponding TH^m in G and $C_i := f(S_i)$ for its concentric cycles, the images of the cycles S_i of this H^m ($i = 1, \dots, m$).

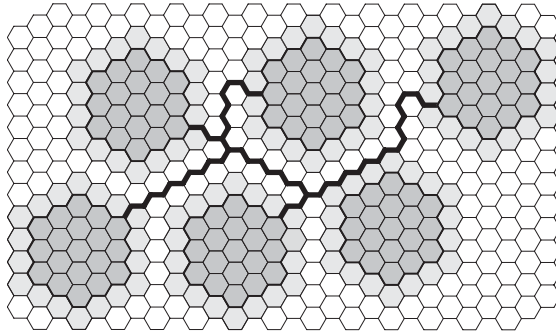


Fig. 12.5.2. Disjoint copies of H^m ($m = 3$) linked up by a tree in the rest of H^r

e
 $\sigma: G - e \hookrightarrow S$ Pick an edge $e = uv$ of C_1 , and choose an embedding σ of $G - e$ in S . As before, Lemma B.6 implies that one of the $\varepsilon + 1$ disjoint rings R_{3i+2} in H^m ($i = 0, \dots, \varepsilon$), R_k say, has the property that its hexagons correspond (by $\sigma \circ f$) to circles in S that bound disjoint open discs there (Figure 12.5.3). Let $R \supseteq (\sigma \circ f)(R_k)$ be the closure in S of the union of those discs, which is a cylinder in S . One of its two boundary circles is the image under σ of the cycle $C := C_{k+1}$ in H' to which f maps the perimeter cycle S_{k+1} of our special ring R_k in H^m .

H'' Let $H'' := f(H^{k+1}) \subseteq G$, where H^{k+1} is canonical in H^m . Recall that $\sigma' \circ f$ maps the hexagons of H^{k+1} to circles in S' bounding disjoint open discs there. The closure in S' of the union of these discs is a disc

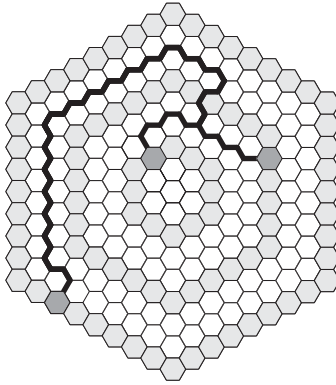


Fig. 12.5.3. A tree linking up hexagons selected from the rings $R_2, R_5, R_8 \dots$

D' in S' , bounded by $\sigma'(C)$. Deleting a small open disc inside D' that does not meet $\sigma'(G)$, we obtain a cylinder $R' \subseteq S'$ that contains $\sigma'(H'')$.

We shall now combine the embeddings $\sigma: G - e \hookrightarrow S$ and $\sigma': G \hookrightarrow S'$ to an embedding $\sigma'': G \hookrightarrow S$, which will contradict the choice of G . Let $\varphi: \sigma'(C) \rightarrow \sigma(C)$ be a homeomorphism between the images of C in S' and in S that commutes with these embeddings, i.e., is such that $\sigma|_C = (\varphi \circ \sigma')|_C$. Then extend this to a homeomorphism $\varphi: R' \rightarrow R$. The idea now is to define σ'' as $\varphi \circ \sigma'$ on the part of G which σ' maps to D' (which includes the edge e on which σ is undefined), and as σ on the rest of G (Fig. 12.5.4).

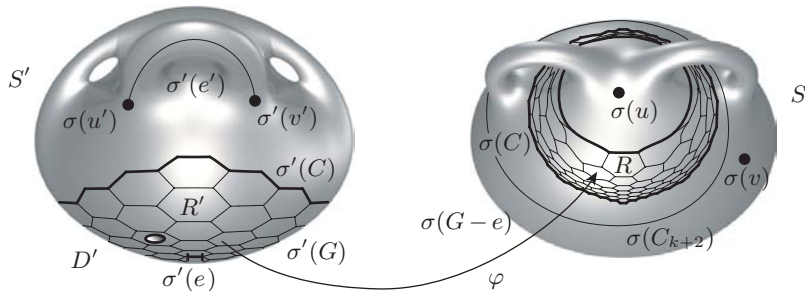


Fig. 12.5.4. Combining $\sigma': G \hookrightarrow S'$ and $\sigma: G - e \hookrightarrow S$ to $\sigma'': G \hookrightarrow S$

To make these two partial maps compatible, we start by defining σ'' on C as $\sigma|_C = (\varphi \circ \sigma')|_C$. Next, we define σ'' separately on the components of $G - C$. Since $\sigma'(C)$ bounds the disc D' in S' , we know that σ' maps each component J of $G - C$ either entirely to D' or entirely to $S' \setminus D'$. On all the components J such that $\sigma'(J) \subseteq D'$, and on all the edges they send to G , we define σ'' as $\varphi \circ \sigma'$. Thus, σ'' embeds these components in R . Since $e \in f(H^k) = H'' - C$, this includes the

component of $G - C$ that contains e .

It remains to define σ'' on the components of $G - C$ which σ' maps to $S' \setminus D'$. As $\sigma'(C_k) \subseteq D'$, these do not meet C_k . Since $\sigma(C \cup C_k)$ is the frontier of R in S , this means that $\sigma(J) \subseteq S \setminus R$ or $\sigma(J) \subseteq R$ for every such component J .

For the component J_0 of $G - C$ that contains C_{k+2} we cannot have $\sigma(J_0) \subseteq R$: as $S_{k+2} \cap R_k = \emptyset$, this would mean that $\sigma(C_{k+2})$ lies in a disc $D \subseteq R$ corresponding to a face of R_k , which is impossible since S_{k+2} sends edges to vertices of S_{k+1} outside the boundary of that face. We thus have $\sigma(J_0) \subseteq S \setminus R$, and define σ'' as σ on J_0 and on all the J_0 - C edges of G .

Next, consider any remaining component J of $G - C$ that sends no edge to C . If $\sigma(J) \subseteq S \setminus R$, we define σ'' on J as σ . If $\sigma(J) \subseteq R$, then J is planar. Since J sends no edge to C , we can have σ'' map J to any open disc in R that has not so far been used by σ'' .

It remains to define σ'' on the components $J \neq J_0$ of $G - C$ which σ' maps to $S' \setminus D'$ and for which G contains a J - C edge. Let \mathcal{J} be the set of all those components J . We shall group them by the way they attach to C , and define σ'' for these groups in turn.

Since $m \geq k + 2$, the disc D' lies inside a larger disc in S' , which is the union of D' and closed discs D'' bounded by the images under $\sigma' \circ f$ of the hexagons in R_{k+1} . By definition of \mathcal{J} , the embedding σ' maps every $J \in \mathcal{J}$ to such a disc D'' (Fig. 12.5.5). On the path P in C such that $\sigma'(P) = \sigma'(C) \cap D''$ (which is the image under f of one or two consecutive edges on S_{k+1}), let v_1, \dots, v_n be the vertices with a neighbour in J_0 , in their natural order along P , and write P_i for the segment of P from v_i to v_{i+1} . For any v_i with $1 < i < n$, pick a v_i - J_0 edge and extend it through J_0 to a path Q from v_i to C_{k+2} (which exists by definition of J_0); let w be its first vertex that σ' maps to the boundary circle of D'' . By Lemma 4.1.2 applied to $\sigma'(v_i Q w)$ and the two arcs joining $\sigma'(v_i)$ to $\sigma'(w)$ along the boundary circle of D'' , there is no arc through D'' that links $\sigma'(P_{i-1})$ to $\sigma'(P_i)$ but avoids $\sigma'(v_i Q w)$. Hence, every $J \in \mathcal{J}$ with $\sigma'(J) \subseteq D''$ has all its neighbours on C in the same P_i , and σ' maps J to the face f_i of the plane graph $\sigma'(G[J_0 \cup C]) \cap D''$ whose boundary contains P_i . We shall define σ'' jointly on all those $J \in \mathcal{J}$ which σ' maps to this f_i , for $i = 1, \dots, n - 1$ in turn.

To do so, we choose an open disc D_i in $S \setminus R$ that has a boundary circle containing $\sigma(P_i)$ and avoids the image of σ'' as defined until now. Such D_i exists in a strip neighbourhood of $\sigma(C)$ in S , because components $J' \in \mathcal{J}$ attaching to a segment $P_j \neq P_i$ of C send no edge to \dot{P}_i . Choose a homeomorphism φ_i from the boundary circle of f_i to that of D_i so that $\sigma|_{P_i} = (\varphi_i \circ \sigma')|_{P_i}$, and extend this to a homeomorphism φ_i from the closure of f_i in S' to the closure of D_i in S . For every $J \in \mathcal{J}$ with $\sigma'(J) \subseteq f_i$, and for all J - C edges of G , define σ'' as $\varphi_i \circ \sigma'$. \square

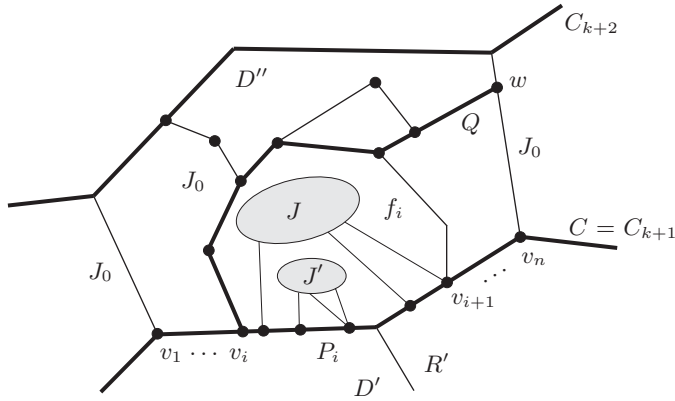


Fig. 12.5.5. Define σ'' jointly for the components $J, J' \in \mathcal{J}$ that attach to the same $P_i \subseteq C$

Proof of Corollary 12.5.3. By their minimality, the graphs in $\mathcal{K}_{\mathcal{P}(S)}$ are incomparable under the minor-relation. If their tree-width is bounded, then $\mathcal{K}_{\mathcal{P}(S)}$ is well-quasi-ordered by the minor relation (Theorem 12.3.7), and hence must be finite. So assume their tree-width is unbounded, and let r be as in Lemma 12.5.4. By Theorem 12.4.4, some $H \in \mathcal{K}_{\mathcal{P}(S)}$ has a grid minor large enough to contain H^r . By Proposition 1.7.2, H^r is a topological minor of H , contrary to the choice of r . \square

(1.7.2)
(12.3.7)
(12.4.4)

We finally come to the proof of the graph minor theorem itself. The complete proof would still fill a book or two, but we are well equipped now to get a good understanding of its main ideas and overall structure. For background on surfaces, we once more refer to Appendix B.

Proof of the graph minor theorem (sketch). We have to show that every infinite sequence

(12.1.3)
(12.2.1)
(12.3.7)
(12.4.4)

$$G_0, G_1, G_2, \dots$$

of finite graphs contains a good pair: two graphs $G_i \preceq G_j$ with $i < j$. We may assume that $G_0 \not\preceq G_i$ for all $i \geq 1$, since G_0 forms a good pair with any graph G_i of which it is a minor. Thus all the graphs G_1, G_2, \dots lie in $\text{Forb}_{\preceq}(G_0)$, and we may use the structure common to these graphs in our search for a good pair.

We have already seen how this works when G_0 is planar: then the graphs in $\text{Forb}_{\preceq}(G_0)$ have bounded tree-width (Theorem 12.4.3) and are therefore well-quasi-ordered by Theorem 12.3.7. In general, we need only consider the cases of $G_0 = K^n$: since $G_0 \preceq K^n$ for $n := |G_0|$, we may assume that $K^n \not\preceq G_i$ for all $i \geq 1$.

The proof now follows the same lines as above: again the graphs in $\text{Forb}_{\preccurlyeq}(K^n)$ can be characterized by their tree-decompositions, and again their tree structure helps, as in Kruskal's theorem, with the proof that they are well-quasi-ordered. The parts in these tree-decompositions are no longer restricted in terms of order now, but they are constrained in more subtle structural terms. Roughly speaking, for every n there exists a finite set \mathcal{S} of surfaces such that every graph without a K^n minor has a tree-decomposition into parts each 'nearly' embeddable in one of the surfaces $S \in \mathcal{S}$; see Theorem 12.4.11. By a generalization of Theorem 12.3.7—and hence of Kruskal's theorem—it now suffices, essentially, to prove that the set of all the parts in these tree-decompositions is well-quasi-ordered: then the graphs decomposing into these parts are well-quasi-ordered, too. Since \mathcal{S} is finite, every infinite sequence of such parts has an infinite subsequence whose members are all (nearly) embeddable in the same surface $S \in \mathcal{S}$. Thus all we have to show is that, given any surface S , all the graphs embeddable in S are well-quasi-ordered by the minor relation.

This is shown by induction on the Euler genus of S , using the same approach as before: if H_0, H_1, H_2, \dots is an infinite sequence of graphs embeddable in S , we may assume that none of the graphs H_1, H_2, \dots contains H_0 as a minor. If $S = S^2$ we are back in the case that H_0 is planar, so the induction starts. For the induction step we now assume that $S \neq S^2$. Again, the exclusion of H_0 as a minor constrains the structure of the graphs H_1, H_2, \dots , this time topologically: each H_i with $i \geq 1$ has an embedding in S which meets some circle $C_i \subseteq S$ that does not bound a disc in S in no more than a bounded number of vertices (and no edges), say in $X_i \subseteq V(H_i)$. (The bound on $|X_i|$ depends on H_0 , but not on H_i .) Cutting along C_i and capping the hole(s), we obtain one or two new surfaces of smaller Euler genus. If the cut produces only one new surface S_i , then our embedding of $H_i - X_i$ still counts as a near-embedding of H_i in S_i (since X_i is small). If this happens for infinitely many i , then infinitely many of the surfaces S_i are also the same, and the induction hypothesis gives us a good pair among the corresponding graphs H_i . On the other hand, if we get two surfaces S'_i and S''_i for infinitely many i (without loss of generality the same two surfaces), then H_i decomposes accordingly into subgraphs H'_i and H''_i embedded in these surfaces, with $V(H'_i \cap H''_i) = X_i$. The set of all these subgraphs taken together is again well-quasi-ordered by the induction hypothesis, and hence so are the pairs (H'_i, H''_i) by Lemma 12.1.3. Using a sharpening of the lemma that takes into account not only the graphs H'_i and H''_i themselves but also how X_i lies inside them, we finally obtain indices i, j not only with $H'_i \preccurlyeq H'_j$ and $H''_i \preccurlyeq H''_j$, but also such that these minor embeddings extend to the desired minor embedding of H_i in H_j —completing the proof of the graph minor theorem.

The graph minor theorem does not extend to graphs of arbitrary cardinality, but it might extend to countable graphs. Whether or not it does appears to be a difficult problem. It may be related to the following intriguing conjecture, which easily implies the graph minor theorem for finite graphs (Exercise 44). Call a graph H a *proper minor* of G if G contains an MH with at least one non-trivial branch set.

Self-minor conjecture. (Seymour 1980s)

Every countably infinite graph is a proper minor of itself.

In addition to its impact on ‘pure’ graph theory, the graph minor theorem has had far-reaching algorithmic consequences. Using their structure theorem for the graphs in $\text{Forb}_{\preceq}(K^n)$, Theorem 12.4.11, Robertson and Seymour have shown that testing for any fixed minor is ‘fast’: for every graph H there is a polynomial-time algorithm⁷ that decides whether or not the input graph contains H as a minor. By the minor theorem, then, every minor-closed graph property \mathcal{P} can be decided in polynomial (even cubic) time: if $\mathcal{K}_{\mathcal{P}} = \{H_1, \dots, H_k\}$ is the corresponding set of forbidden minors, then testing a graph G for membership in \mathcal{P} reduces to testing the k assertions $H_i \preceq G$.

The following example gives an indication of how deeply this algorithmic corollary affects the complexity theory of graph algorithms. Let us call a graph *knotless* if it can be embedded in \mathbb{R}^3 so that none of its cycles forms a non-trivial knot. Before the graph minor theorem, it was an open problem whether knotlessness is decidable, that is, whether any algorithm exists (no matter how slow) that decides for any given graph whether or not that graph is knotless. To this day, no such algorithm is known. The property of knotlessness, however, is easily ‘seen’ to be closed under taking minors: contracting an edge of a graph embedded in 3-space will not create a knot where none had been before. Hence, by the minor theorem, there *exists* an algorithm that decides knotlessness—even in polynomial (cubic) time!

However spectacular such unexpected solutions to long-standing problems may be, viewing the graph minor theorem merely in terms of its corollaries will not do it justice. At least as important are the techniques developed for its proof, the various ways in which minors are handled or constructed. Most of these have not even been touched upon here, yet they seem set to influence the development of graph theory for many years to come.

⁷ indeed a cubic one—although with a typically enormous constant depending on H

Exercises

- 1.⁻ Let \leq be a quasi-ordering on a set X . Call two elements $x, y \in X$ *equivalent* if both $x \leq y$ and $y \leq x$. Show that this is indeed an equivalence relation on X , and that \leq induces a partial ordering on the set of equivalence classes.
2. Let (A, \leq) be a quasi-ordering. For subsets $X \subseteq A$ write

$$\text{Forb}_{\leq}(X) := \{a \in A \mid a \not\leq x \text{ for all } x \in X\}.$$

Show that \leq is a well-quasi-ordering on A if and only if every subset $B \subseteq A$ that is closed under \geq (i.e. such that $x \leq y \in B \Rightarrow x \in B$) can be written as $B = \text{Forb}_{\leq}(X)$ with finite X .

3. Prove Proposition 12.1.1 and Corollary 12.1.2 directly, without using Ramsey's theorem.
4. Given a quasi-ordering (X, \leq) and subsets $A, B \subseteq X$, write $A \leq' B$ if there exists an *order preserving* injection $f: A \rightarrow B$ with $a \leq f(a)$ for all $a \in A$. Does Lemma 12.1.3 still hold if the quasi-ordering considered for $[X]^{<\omega}$ is \leq' ?
- 5.⁻ Show that the relation \leq between rooted trees defined in the text is indeed a quasi-ordering.
6. Show that the finite trees are not well-quasi-ordered by the subgraph relation.
7. The last step of the proof of Kruskal's theorem considers a 'topological' embedding of T_m in T_n that maps the root of T_m to the root of T_n . Suppose we assume inductively that the trees of A_m are embedded in the trees of A_n in the same way, with roots mapped to roots. We thus seem to obtain a proof that the finite rooted trees are well-quasi-ordered by the subgraph relation, even with roots mapped to roots. Where is the error?
8. Are the connected finite graphs well-quasi-ordered by contraction alone (i.e. by taking minors without deleting edges or vertices)?
- 9.⁺ Relax the minor relation by not insisting that branch sets be connected. Show that the finite graphs are well-quasi-ordered by this relation.
- 10.⁺ Show that the finite graphs are not well-quasi-ordered by the topological minor relation.
- 11.⁺ Given $k \in \mathbb{N}$, is the class $\{G \mid G \not\supseteq P^k\}$ well-quasi-ordered by the subgraph relation?
- 12.⁻ Let G be a graph, T a tree, and $\mathcal{V} = (V_t)_{t \in T}$ a family of subsets of $V(G)$. Show that (T, \mathcal{V}) is a tree-decomposition of G if and only if
 - (i) for every $v \in V(G)$ the set $T_v := \{t \mid v \in V_t\}$ induces a subtree of T ;
 - (ii) $T_u \cap T_v \neq \emptyset$ for every edge uv of G .

- 13.⁻ Show that every graph G has a tree-decomposition of width $\text{tw}(G)$ in which no part contains another.
14. Show that a graph has tree-width at most 1 if and only if it is a forest.
15. Let G be a graph, T a set, and $(V_t)_{t \in T}$ a family of subsets of $V(G)$ satisfying (T1) and (T2) from the definition of a tree-decomposition. Show that there exists a tree on T that makes (T3) true if and only if there exists an enumeration t_1, \dots, t_n of T such that for every $k = 2, \dots, n$ there is a $j < k$ satisfying $V_{t_k} \cap \bigcup_{i < k} V_{t_i} \subseteq V_{t_j}$.
(The new condition tends to be more convenient to check than (T3). It can help, for example, with the construction of a tree-decomposition into a given set of parts.)
16. Prove the following converse of Lemma 12.3.1: if (T, \mathcal{V}) satisfies condition (T1) and the statement of the lemma, then (T, \mathcal{V}) is a tree-decomposition of G .
17. Can the tree-width of a subdivision of a graph G be smaller than $\text{tw}(G)$? Can it be larger?
- 18.⁺ Show that if a graph has circumference $k \neq 0$, then its tree-width is at most $k - 1$.
19. Call two separations $\{U_1, U_2\}$ and $\{W_1, W_2\}$ of G *compatible* if we can choose $i, j \in \{1, 2\}$ so that $U_i \subseteq W_j$ and $U_{3-i} \supseteq W_{3-j}$.
(i) Show that the separations $S_e := \{U_1, U_2\}$ in Lemma 12.3.1 are compatible for different choices of the edge $e = t_1 t_2 \in T$.
(ii)⁺ Conversely, show that given a set \mathcal{S} of compatible separations of G there is a tree-decomposition (\mathcal{V}, T) of G such that $\mathcal{S} = \{S_e \mid e \in E(T)\}$.
- 20.⁺ Show that every 2-connected graph has a tree-decomposition $(T, (V_t)_{t \in T})$ such that $|V_t \cap V_{t'}| = 2$ for every edge $tt' \in T$ and all torsos are either 3-connected or a cycle. Conversely, show that every graph with such a tree-decomposition is 2-connected.
(Hint. Try a tree-decomposition defined, as in Exercise 19(ii), by the set of all 2-separations (separations $\{U_1, U_2\}$ such that $|U_1 \cap U_2| = 2$) that are compatible with all other 2-separations.)
21. Apply Theorem 12.3.9 to show that the $k \times k$ grid has tree-width at least k , and find a tree-decomposition of width exactly k .
22. Let \mathcal{B} be a maximum-order bramble in a graph G . Show that every minimum-width tree-decomposition of G has a unique part covering \mathcal{B} .
- 23.⁺ In the second half of the proof of Theorem 12.3.9, let H' be the union of H and the paths P_1, \dots, P_ℓ , let H'' be the graph obtained from H' by contracting each P_i , and let $(T, (W''_t)_{t \in T})$ be the tree-decomposition induced on H'' (as in Lemma 12.3.3) by the decomposition that $(T, (V_t)_{t \in T})$ induces on H' . Is this, after the obvious identification of H'' with H , the same decomposition as the one used in the proof, i.e. is $W''_t = W_t$ for all $t \in T$?

- 24.⁻ Show that any graph with a simplicial tree-decomposition into k -colourable parts is itself k -colourable.
25. Let \mathcal{H} be a set of graphs, and let G be constructed recursively from elements of \mathcal{H} by pasting along complete subgraphs. Show that G has a simplicial tree-decomposition into elements of \mathcal{H} .
26. Use the previous exercise to show that G has no K^5 minor if and only if G has a tree-decomposition in which every torso is either planar or a copy of the Wagner graph W (Figure 7.3.1).
- 27.⁺ Call a graph *irreducible* if it is not separated by any complete subgraph. Every finite graph G can be decomposed into irreducible induced subgraphs, as follows. If G has a separating complete subgraph S , then decompose G into proper induced subgraphs G' and G'' with $G = G' \cup G''$ and $G' \cap G'' = S$. Then decompose G' and G'' in the same way, and so on, until all the graphs obtained are irreducible. By Exercise 25, G has a simplicial tree-decomposition into these irreducible subgraphs. Show that they are uniquely determined if the complete separators were all chosen minimal.
28. If \mathcal{F} is a family of sets, then the graph G on \mathcal{F} with $XY \in E(G) \Leftrightarrow X \cap Y \neq \emptyset$ is called the *intersection graph* of \mathcal{F} . Show that a graph is chordal if and only if it is isomorphic to the intersection graph of a family of (vertex sets of) subtrees of a tree.
29. Show that a graph has a path-decomposition into complete graphs if and only if it is isomorphic to an interval graph. (Interval graphs are defined in Ex. 39, Ch. 5.)
30. (continued)
The *path-width* $\text{pw}(G)$ of a graph G is the least width of a path-decomposition of G . Prove the following analogue of Corollary 12.3.12 for path-width: every graph G satisfies $\text{pw}(G) = \min \omega(H) - 1$, where the minimum is taken over all interval graphs H containing G .
- 31.⁺ Do trees have unbounded path-width?
- 32.⁻ Let \mathcal{P} be a minor-closed graph property. Show that strengthening the notion of a minor (for example, to that of topological minor) increases the set of forbidden minors required to characterize \mathcal{P} .
33. Deduce from the minor theorem that every minor-closed property can be expressed by forbidding finitely many topological minors. Is the same true for every property that is closed under taking topological minors?
- 34.⁻ Show that every horizontal path in the $k \times k$ grid is externally k -connected in that grid.
- 35.⁺ Show that the tree-width of a graph is large if and only if it contains a large externally k -connected set of vertices, with k large. For example, show that graphs of tree-width $< k$ contain no externally $(k+1)$ -connected set of $3k$ vertices, and that graphs containing no externally $(k+1)$ -connected set of $3k$ vertices have tree-width $< 4k$.

36.⁺ (continued)

Find an $\mathbb{N} \rightarrow \mathbb{N}^2$ function $k \mapsto (h, \ell)$ such that every graph with an externally ℓ -connected set of h vertices contains a bramble of order at least k . Deduce the weakening of Theorem 12.3.9 that, given k , every graph of large enough tree-width contains a bramble of order at least k .

A *tangle of order $k \in \mathbb{N}$* in a graph $G = (V, E)$ is a set \mathcal{T} of ordered pairs (A, B) of subsets of V satisfying the following conditions.

- (T1) For every $(A, B) \in \mathcal{T}$, the 2-set $\{A, B\}$ is a separation in G of order $< k$.
- (T2) For every separation $\{A, B\}$ of order $< k$ in G , at least one of (A, B) , (B, A) is an element of \mathcal{T} .
- (T3) If $(A_1, B_1), (A_2, B_2), (A_3, B_3) \in \mathcal{T}$ then $A_1 \cup A_2 \cup A_3 \neq V$.
- (T4) No $(A, B) \in \mathcal{T}$ is such that $A = V$.

37. Deduce from Exercise 35 that every graph of tree-width at least $4k$ has a tangle of order k .

38. Extend Corollary 12.4.10 as follows. Let H be a connected planar graph, let \mathcal{X} be any set of connected graphs including H , and let $\mathcal{H} := \{MX \mid X \in \mathcal{X}\}$. Show that \mathcal{H} has the Erdős-Pósa property, witnessed by the same function f as defined in the proof of Corollary 12.4.10. Explain how it is possible that f depends on H but not on any of the other graphs in \mathcal{X} .

39.⁺ Show that, for every non-planar graph H , the class MH fails to have the Erdős-Pósa property.

(Hint. Embed H in a surface S , and consider only graphs embedded in S .)

40.⁺ Extend Corollary 12.4.10 to disconnected graphs H , or find a counterexample.

41.⁺ Show that the four ingredients to the structure of the graphs in $\text{Forb}_{\preccurlyeq}(K^n)$ as described in Theorem 12.4.11—tree-decomposition, an *apex set* X , genus, and *vortices* H_1, \dots, H_k —are all needed to capture all the graphs in $\text{Forb}_{\preccurlyeq}(K^n)$. More precisely, find examples of graphs in $\text{Forb}_{\preccurlyeq}(K^n)$ showing that Theorem 12.4.11 becomes false if we require in addition that the tree-decomposition has only one part, or that X is always empty, or that S is always the sphere, or that H_1, \dots, H_k are always empty. No exact proofs are required.

42. Without using the minor theorem, show that the chromatic number of the graphs in any \preccurlyeq -antichain is bounded.

43. Let S_g denote the surface obtained from the sphere by adding g handles. Find a lower bound for $|\mathcal{K}_{\mathcal{P}(S)}|$ in terms of g .

(Hint. The smallest g such that a given graph can be embedded in S_g is its *orientable genus*. Use the theorem that the orientable genus of a graph is equal to the sum of the genera of its blocks.)

44. Deduce the graph minor theorem from the self-minor conjecture.

45. Prove Theorem 12.4.13, assuming that G has a normal spanning tree.
46. Let G be a locally finite graph obtained from the $\mathbb{Z} \times \mathbb{Z}$ grid H by adding an infinite set of edges xy with $d_H(x, y)$ unbounded. Show that $G \succ K^{\aleph_0}$. Can you do the same if the distances $d_H(x, y)$ are bounded (but at least 3)?
47. Is the infinite $\mathbb{Z} \times \mathbb{Z}$ grid a minor of the $\mathbb{Z} \times \mathbb{N}$ grid? Is the latter a minor of the $\mathbb{N} \times \mathbb{N}$ grid?
- 48.⁺ Extend Proposition 12.3.11 to infinite graphs not containing an infinite complete subgraph.
49. Using the previous exercise, prove that if every finite subgraph of G has tree-width less than $k \in \mathbb{N}$ then so does G :
 - (i) for countable G , using the infinity lemma;
 - (ii)⁺ for arbitrary G , using Zorn's lemma.
50. Show that no assumption of large finite connectivity can ensure that a countable graph has a K^r minor when $r \geq 5$. However, using the previous exercise show that sufficiently large finite connectivity forces any given planar minor.

Notes

Kruskal's theorem on the well-quasi-ordering of finite trees was first published in J.A. Kruskal, Well-quasi ordering, the tree theorem, and Vászonyi's conjecture, *Trans. Amer. Math. Soc.* **95** (1960), 210–225. Our proof is due to Nash-Williams, who introduced the versatile proof technique of choosing a 'minimal bad sequence'. This technique was also used in our proof of Higman's Lemma 12.1.3.

Nash-Williams generalized Kruskal's theorem to infinite graphs. This extension is much more difficult than the finite case. Its proof introduces as a tool the notion of *better-quasi-ordering*, a concept that has profoundly influenced well-quasi-ordering theory. The graph minor theorem is false for uncountable graphs; this was shown by R. Thomas, A counterexample to 'Wagner's conjecture' for infinite graphs, *Math. Proc. Camb. Phil. Soc.* **103** (1988), 55–57. Whether or not the countable graphs are well-quasi-ordered as minors, and whether the finite (or the countable) graphs are better-quasi-ordered as minors, are related questions that remain wide open. Both are related also to the self-minor conjecture. This, too, was originally intended to include graphs of arbitrary cardinality, but was disproved for uncountable graphs by B. Oporowski, A counterexample to Seymour's self-minor conjecture, *J. Graph Theory* **14** (1990), 521–524.

The notions of tree-decomposition and tree-width were first introduced (under different names) by R. Halin, S -functions for graphs, *J. Geometry* **8** (1976), 171–186. Among other things, Halin showed that grids can have arbitrarily large tree-width. Robertson & Seymour reintroduced the two concepts, apparently unaware of Halin's paper, with direct reference to K. Wagner,

Über eine Eigenschaft der ebenen Komplexe, *Math. Ann.* **114** (1937), 570–590. (This is the seminal paper that introduced simplicial tree-decompositions to prove Theorem 7.3.4; cf. Exercise 26.) Simplicial tree-decompositions are treated in depth in R. Diestel, *Graph Decompositions*, Oxford University Press 1990.

Robertson & Seymour usually refer to the graph minor theorem as *Wagner’s conjecture*. Wagner did indeed discuss this problem in the 1960s with his then students, Halin and Mader, and it is not unthinkable that one of them conjectured a positive solution. Wagner himself always insisted that he did not—even after the graph minor theorem had been proved.

Robertson & Seymour’s proof of the graph minor theorem is given in the numbers IV–VII, IX–XII and XIV–XX of their series of over 20 papers under the common title of *Graph Minors*, most of which appeared in the *Journal of Combinatorial Theory, Series B*, between 1983 and 2004. Of their theorems cited in this chapter, Theorem 12.3.7 is from Graph Minors IV, Theorems 12.4.3 and 12.4.4 are from Graph Minors V, and Theorem 12.4.11 is from Graph Minors XVI. Our short proof of Theorems 12.4.3 and 12.4.4 is from R. Diestel, K.Yu. Gorbunov, T.R. Jensen & C. Thomassen, Highly connected sets and the excluded grid theorem, *J. Combin. Theory B* **75** (1999), 61–73.

Theorem 12.3.9 is due to P.D. Seymour & R. Thomas, Graph searching and a min-max theorem for tree-width, *J. Combin. Theory B* **58** (1993), 22–33. Our proof is a simplification of the original proof. B.A. Reed gives an instructive introductory survey on tree-width and graph minors, including some algorithmic aspects, in (R.A. Bailey, ed) *Surveys in Combinatorics 1997*, Cambridge University Press 1997, 87–162. Reed also introduced the term ‘bramble’; in Seymour & Thomas’s paper, brambles are called ‘screens’.

The obstructions to small tree-width actually used in the proof of the graph minor theorem are not brambles of large order but *tangles*; see Exercise 37. Tangles are more powerful than brambles and well worth studying. See Graph Minors X or Reed’s survey for an introduction to tangles and their relation to brambles and tree-decompositions.

Theorem 12.3.10 is due to R. Thomas, A Menger-like property of tree-width; the finite case, *J. Combin. Theory B* **48** (1990), 67–76. For a short proof see P. Bellenbaum & R. Diestel, Two short proofs concerning tree-decompositions, *Combinatorics, Probability and Computing* **11** (2002), 541–547.

The Kuratowski set for the graphs of tree-width < 4 have been determined by S. Arnborg, D.G. Corneil and A. Proskurowski, Forbidden minors characterization of partial 3-trees, *Discrete Math.* **80** (1990), 1–19. They are: K^5 , the octahedron $K_{2,2,2}$, the 5-prism $C^5 \times K^2$, and the Wagner graph W .

As a forerunner to Theorem 12.4.3, Robertson & Seymour proved its following analogue for path-width (Graph Minors I): excluding a graph H as a minor bounds the path-width of a graph if and only if H is a forest. A short proof of this result, with optimal bounds, can be found in the first edition of this book, or in R. Diestel, Graph Minors I: a short proof of the path width theorem, *Combinatorics, Probability and Computing* **4** (1995), 27–30.

The Kuratowski set $\mathcal{K}_{\mathcal{P}(S)}$ for a given surface S has been determined explicitly for only one surface other than the sphere, the projective plane. It consists of 35 forbidden minors; see D. Archdeacon, A Kuratowski theorem for the projective plane, *J. Graph Theory* **5** (1981), 243–246. It is not difficult to

show that $|\mathcal{K}_{\mathcal{P}(S)}|$ grows rapidly with the genus of S (Exercise 43). An upper bound is given in P.D. Seymour, A bound on the excluded minors for a surface, *J. Combin. Theory B* (to appear).

A survey of finite forbidden minor theorems is given in Chapter 6.1 of R. Diestel, *Graph Decompositions*, Oxford University Press 1990. More recent developments are surveyed in R. Thomas, Recent excluded minor theorems, in (J.D. Lamb & D.A. Preece, eds) *Surveys in Combinatorics 1999*, Cambridge University Press 1999, 201–222. A survey of infinite forbidden minor theorems was given by N. Robertson, P.D. Seymour & R. Thomas, Excluding infinite minors, *Discrete Math.* **95** (1991), 303–319.

The existence of normal spanning trees for graphs with no topological K_{\aleph_0} minor was proved by R. Halin, Simplicial decompositions of infinite graphs, in: (B. Bollobás, ed.) *Advances in Graph Theory, Annals of Discrete Mathematics* **3**, North-Holland 1978. Its strengthening, part (iii) of Theorem 12.4.13, was observed in R. Diestel, The depth-first search tree structure of TK_{\aleph_0} -free graphs, *J. Combin. Theory B* **61** (1994), 260–262. Part (iii) easily implies part (ii), which had been proved independently by N. Robertson, P.D. Seymour & R. Thomas, Excluding infinite clique subdivisions, *Trans. Amer. Math. Soc.* **332** (1992), 211–223. Theorem 12.4.12 was proved in R. Diestel & R. Thomas, Excluding a countable clique, *J. Combin. Theory B* **76** (1999), 41–67; the proof builds on the main result of N. Robertson, P.D. Seymour & R. Thomas, Excluding infinite clique minors, *Mem. Amer. Math. Soc.* **118** (1995).

Our proof of the ‘generalized Kuratowski theorem’, Corollary 12.5.3, was inspired by J. Geelen, B. Richter & G. Salazar, Embedding grids in surfaces, *Europ. J. Combinatorics* **25** (2004), 785–792. An alternative proof, which bypasses Theorem 12.3.7 by proving directly that the graphs in $\mathcal{K}_{\mathcal{P}(S)}$ have bounded order, is given by B. Mohar & C. Thomassen, *Graphs on Surfaces*, Johns Hopkins University Press 2001. Mohar (see there) also developed a set of algorithms, one for each surface, that decide embeddability in that surface in linear time. As a corollary, he obtains an independent and constructive proof of Corollary 12.5.3.

For every graph X , Graph Minors XIII gives an explicit algorithm that decides in cubic time for every input graph G whether $X \preceq G$. The constants in the cubic polynomials bounding the running time of these algorithms depend on X but are constructively bounded from above. For an overview of the algorithmic implications of the Graph Minors series, see Johnson’s NP-completeness column in *J. Algorithms* **8** (1987), 285–303.

The concept of a ‘good characterization’ of a graph property was first suggested by J. Edmonds, Minimum partition of a matroid into independent subsets, *J. Research of the National Bureau of Standards (B)* **69** (1965) 67–72. In the language of complexity theory, a characterization is *good* if it specifies two assertions about a graph such that, given any graph G , the first assertion holds for G if and only if the second fails, and such that each assertion, if true for G , provides a certificate for its truth. Thus every good characterization has the corollary that the decision problem corresponding to the property it characterizes lies in $\text{NP} \cap \text{co-NP}$.

This appendix gives a minimum-fuss summary of the set-theoretic notions and facts, such as Zorn's lemma and transfinite induction, that are used in Chapter 8.

Let A, B be sets. If there exists a bijective map between A and B , we write $|A| = |B|$ and say that A and B have *the same cardinality*. This is clearly an equivalence relation between sets, and we may think of the *cardinality* $|A|$ of A as the equivalence class containing A . We write $|A| \leq |B|$ if there exists an injective map $A \rightarrow B$. This is clearly well-defined, and it is a partial ordering: if there are injective maps $A \rightarrow B$ and $B \rightarrow A$, there is also a bijection $A \rightarrow B$.¹ For every set there exists another that is bigger; for example, $|A| < |B|$ when B is the power set of A , the set of all its subsets.

The natural numbers are defined inductively as $n := \{0, \dots, n-1\}$, starting with $0 := \emptyset$. The usual expression of $|A| = n$ can then be read more formally as an abbreviation for $|A| = |n|$.

A set A is *finite* if there is a natural number n such that $|A| = n$; otherwise it is *infinite*. A is *countable* if $|A| \leq |\mathbb{N}|$, and *countably infinite* if $|A| = |\mathbb{N}|$. A bijection $\mathbb{N} \rightarrow A$ is an *enumeration* of A . If A is infinite then $|\mathbb{N}| \leq |A|$. Thus, $|\mathbb{N}|$ is the smallest infinite cardinality; it is denoted by \aleph_0 . There is also a smallest uncountable cardinality, denoted by \aleph_1 . If $|A| = |\mathbb{R}|$ then A is uncountable, and we say that A has *continuum many* elements. For example, there are continuum many infinite 0–1 sequences. (Whether $|\mathbb{R}|$ is equal to \aleph_1 or greater depends on the axioms of set theory assumed; in our context, this question does not arise.) We remark that if A is infinite and its elements are countable sets, then the union of all these sets is no bigger than A itself: $|\bigcup A| = |A|$.

¹ This is the Cantor-Bernstein theorem; a simple graph-theoretic proof is given in Proposition 8.4.6.

An element x of a partially ordered set X is *minimal* in X if there is no $y \in X$ with $y < x$, and *maximal* if there is no $z \in X$ with $x < z$. A partially ordered set may have one or many elements that are maximal or minimal, or none at all. An *upper bound* in X of a subset $Y \subseteq X$ is any $x \in X$ such that $y \leq x$ for all $y \in Y$.

A *chain* is a partially ordered set in which every two elements are comparable. If (C, \leq) is a chain, and if $x, y \in C$ satisfy $x < y$ but no element z of C is such that $x < z < y$, then x is called the *predecessor* of y in C , and y the *successor* of x . A set of the form $\{x \in C \mid x < z\}$, for a given $z \in C$, is a proper *initial segment* of C .

successor

well-
ordering

A partially ordered set (X, \leq) is *well-founded* if every non-empty subset of X has a minimal element, and a well-founded chain is said to be *well-ordered*. For example, \mathbb{N} , \mathbb{Z} and \mathbb{R} are all chains (with their usual orderings), but only \mathbb{N} is well-ordered. Note that every element x of a well-ordered set X has a successor (unless x is maximal in X): the unique minimal element of $\{y \in X \mid x < y\} \subset X$. However, an element of a well-ordered set need not have a predecessor, even if it is not minimal. An element that has no predecessor is called a *limit*; for example, the number 1 is a limit in the well-ordered set

limit

$$A = \{1 - \frac{1}{n+1} \mid n \in \mathbb{N}\} \cup \{2 - \frac{1}{n+1} \mid n \in \mathbb{N}\}$$

of rationals.

One of the many statements equivalent to the axiom of choice (which we assume throughout) is that for every set X there exists a relation by which X is well-ordered:

Well-ordering theorem. *Every set can be well-ordered.*

Two well-ordered sets are said to have *the same order type* if there is a bijection between them which preserves their orders. Thus \mathbb{N} and the set of even natural numbers have the same order type, but this differs from the order type of the set A defined above. Having the same order type is clearly an equivalence relation, which justifies the term if we think of those order types themselves as equivalence classes.

When one considers properties shared by all well-ordered sets of the same order type, it is convenient to represent each order type by a specially chosen set of that type, its *ordinal*. The ordinal representing the order type of \mathbb{N} , for instance, is by custom denoted as ω ; our example above thus says that the set of even natural numbers has (the) order type (of) ω . Finite chains of the same cardinality always have the same order type; we choose n as the ordinal representing the chains of order n .

ordinals

If an ordinal β has the same order type as a proper initial segment of another ordinal α , we write $\beta < \alpha$. For example, we have $0 \leq n < \omega$ for every natural number n . It can be shown that $<$ defines an ordering, even

a well-ordering, on every set of ordinals. On \mathbb{N} , this ordering coincides with the usual one, so our notation is unambiguous.

Since a set S of ordinals is itself well-ordered, it has an order type—just like any other well-ordered set. If the ordinal α is a strict upper bound for S , then the order type of S is at most α ; it is equal to α if S consists of all the ordinals up to (but excluding) α . In fact, just like the natural numbers, infinite ordinals are usually defined in such a way that α and $\{\beta \mid \beta < \alpha\}$ are actually identical; then our ordering $<$ for ordinals coincides with the relation \in .

This makes it natural to write a well-ordered set S , of order type α say, as a family $S = \{s_\beta \mid \beta < \alpha\}$ with $s_\gamma < s_\beta$ for all $\gamma < \beta < \alpha$. This is common practice when one proves statements about the elements of S by *transfinite induction*, which works as follows.

*transfinite
induction*

Suppose we want to show that every $s \in S$ satisfies some proposition P ; let us write $P(s)$ to express that it does. Just as in ordinary induction we prove, for every $\beta < \alpha$, that *if* P holds for every s_γ with $\gamma < \beta$ *then* P also holds for s_β . In practice, we usually have to distinguish the two cases of β being a limit ordinal or a successor. Checking $P(s_0)$ from first principles, as in ordinary induction, is part of the first case, because 0 counts as a limit and the premise of P_γ for all $\gamma < 0$ is void. The conclusion then is that $P(s_\beta)$ for every $\beta < \alpha$, that is, every $s \in S$ satisfies P .

This is certainly simple—but is it correct? Well, any proper justification of transfinite induction requires a formal treatment of set theory, but so does ordinary induction. Informally, what we have shown is that the set

$$\{\beta < \alpha \mid P(s_\beta) \text{ fails}\}$$

has no least element. Since it is well-ordered, it must therefore be empty, so $P(s_\beta)$ holds for all $\beta < \alpha$.

Similarly, we may define things inductively. Such a *recursive definition* specifies for each ordinal α some object x_α , in a way that may refer to the objects x_β with $\beta < \alpha$ (which we think of as ‘having been defined earlier’). Our definition of the natural numbers at the start of this appendix is a simple example. In practice, the definition of x_α often makes sense only for ordinals α less than some fixed ordinal α^* , although the smallest such α^* may not be known in advance. For example, if the x_α are to be distinct vertices picked recursively from a graph G according to some given rules, it is clear that we shall not be able to find such x_α for all $\alpha < \alpha^*$ when $|\alpha^*| > |G|$, because $\alpha \mapsto x_\alpha$ would be an injective map from α^* to $V(G)$ showing that $|\alpha^*| \leq |G|$. Since there exist ordinals larger than $|G|$, such as any ordinal equivalent to a well-ordering of the power set of $V(G)$, this means that our recursion cannot go on indefinitely, i.e. we shall not be able to define x_α for all ordinals α . We may not know which is the smallest ordinal α at which the recursion gets

*recursive
definition*

stuck, i.e. for which x_α cannot be found in compliance with our rules. But this does not matter: we simply *define* α^* as the first ordinal α for which x_α cannot be found, content ourselves with having defined x_α for all $\alpha < \alpha^*$, and say that our recursion *terminates* at step α^* . (In fact, we usually *want* a recursive definition to terminate. In our example, we might wish to consider the set of all vertices $x \in G$ that got picked by our definition, and this will be the set $\{x_\alpha \mid \alpha < \alpha^*\}$.)

Finally, our recursive definition for x_α may involve choices. In our example, x_α might be required to be a neighbour of some x_β with $\beta < \alpha$, but there may be several such x_β , each with several neighbours that have not yet been picked. This does not cause our recursion to get stuck at step α : we just pick one eligible vertex as x_α , and proceed. In other words, we accept $\{x_\alpha \mid \alpha < \alpha^*\}$ as a properly defined set even though we may not ‘know’ its elements x_α constructively.

Finally, here is a formal statement of Zorn’s lemma:

Zorn’s Lemma. *Let (X, \leq) be a partially ordered set such that every chain in X has an upper bound in X . Then X contains at least one maximal element.*

Note that, in applications of Zorn’s lemma, the relation \leq need not correspond to an intuitive notion of ‘smaller than’. Applied to sets or to graphs, for example, it can stand for ‘ \supseteq ’ just as much as for ‘ \subseteq ’. Then the ‘upper bound’ of a chain \mathcal{C} is typically its overall intersection $\bigcap \mathcal{C}$.

This appendix offers a summary of background information about surfaces, as needed for an understanding of their role in the proof of the graph minor theorem or the proof of the ‘general Kuratowski theorem’ for arbitrary surfaces given in Chapter 12.5. In order to be read at a rigorous level it requires familiarity with some basic definitions of general topology (such as of the product and the identification topology), but no more.

A *surface*, for the purpose of this book, is a compact connected¹ Hausdorff topological space S in which every point has a neighbourhood homeomorphic to the Euclidean plane \mathbb{R}^2 . An *arc*, a *circle*, and a *disc* in S are subsets that are homeomorphic in the subspace topology to the real interval $[0, 1]$, to the unit circle $S^1 = \{x \in \mathbb{R}^2 : \|x\| = 1\}$, and to the unit disc $\{x \in \mathbb{R}^2 : \|x\| \leq 1\}$ or $\{x \in \mathbb{R}^2 : \|x\| < 1\}$, respectively.

The *components* of a subset X of S are the equivalence classes of points in X where two points are *equivalent* if they can be joined by an arc in X . The surface S itself, being connected, has only one component.

The *frontier* of X is the set of all points y in S such that every neighbourhood of y meets both X and $S \setminus X$. The frontier F of X *separates* $S \setminus X$ from X : since $X \cup F$ is closed, every arc from $S \setminus X$ to X has a first point in $X \cup F$, which must lie in F . A component of the frontier of X that is a circle in S is a *boundary circle* of X . A boundary circle of a disc in S is said to *bound* that disc.

There is a fundamental theorem about surfaces, their *classification*. This says that, up to homeomorphism, every surface can be obtained from the sphere $S^2 = \{x \in \mathbb{R}^3 : \|x\| = 1\}$ by ‘adding finitely many handles or finitely many crosscaps’, and that surfaces obtained by adding different numbers of handles or crosscaps are distinct. We shall not need

¹ Throughout this appendix, ‘connected’ means ‘arc-connected’.

surface

arc

circle S^1

disc

component

frontier

*boundary
circle*

sphere S^2

the classification theorem, but to form a picture² let us see what the above operations mean. To *add a handle* to a surface S , we remove two open discs whose closures in S are disjoint, and identify³ their boundary circles with the circles $S^1 \times \{0\}$ and $S^1 \times \{1\}$ of a copy of $S^1 \times [0, 1]$ disjoint from S . To *add a crosscap*, we remove one open disc, and then identify opposite points on its boundary circle in pairs.

In order to see that these operations do indeed give new surfaces, we have to check that every identification point ends up with a neighbourhood homeomorphic to \mathbb{R}^2 . To do this rigorously, let us first look at circles more generally.

A *cylinder* is the product space $S^1 \times [0, 1]$, or any space homeomorphic to it. Its *middle circle* is the circle $S^1 \times \{\frac{1}{2}\}$. A *Möbius strip* is any space homeomorphic to the product space $[0, 1] \times [0, 1]$ after identification of $(1, y)$ with $(0, 1 - y)$ for all $y \in [0, 1]$. Its *middle circle* is the set $\{(x, \frac{1}{2}) \mid 0 < x < 1\} \cup \{p\}$, where p is the point resulting from the identification of $(1, \frac{1}{2})$ with $(0, \frac{1}{2})$. It can be shown⁴ that every circle C in a surface S is the middle circle of a suitable cylinder or Möbius strip N in S , which can be chosen small enough to avoid any given compact subset of $S \setminus C$. If this *strip neighbourhood* is a cylinder, then $N \setminus C$ has two components and we call C *two-sided*; if it is a Möbius strip, then $N \setminus C$ has only one component and we call C *one-sided*.

Using small neighbourhoods inside a strip neighbourhood of the (two-sided) boundary circle of the disc or discs we removed from S in order to attach a crosscap or handle, one can show easily that both operations do produce new surfaces.

Since S is connected, $S \setminus C$ cannot have more components than $N \setminus C$. If $S \setminus C$ has two components, we call C a *separating circle* in S ; if it has only one, then C is *non-separating*. While one-sided circles are obviously non-separating, two-sided circles can be either separating or non-separating. For example, the middle circle of a cylinder added to S as a ‘handle’ is a two-sided non-separating circle in the new surface obtained. When S' is obtained from S by adding a crosscap in place of a disc D , then every arc in S that runs half-way round the boundary circle of D becomes a one-sided circle in S' .

The classification theorem thus has the following corollary:

Lemma B.1. *Every surface other than the sphere contains a non-separating circle.*

² Compare also Figure B.1.

³ This is made precise by the *identification topology*, whose formal definition can be found in any topology book.

⁴ In principle, the strip neighbourhood N is constructed as in the proof of Lemma 4.2.2, using the compactness of C . However since we are not in a piecewise linear setting now, the construction is considerably more complicated.

We shall see below that, in a sense, our two examples of non-separating circles are all there are: cutting a surface along any non-separating circle (and patching up the holes) will always produce a surface with fewer handles or crosscaps.

An *embedding* $G \hookrightarrow S$ of a graph G in S is a map σ that maps the vertices of G to distinct points in S and its edges xy to $\sigma(x)$ – $\sigma(y)$ arcs in S , so that no inner point of such an arc is the image of a vertex or lies on another arc. We then write $\sigma(G)$ for the union of all those points and arcs in S . A *face* of G in S is a component of $S \setminus \sigma(G)$, and the subgraph of G that σ maps to the frontier of this face is its *boundary*. Note that while faces in the sphere are always discs (if G is connected), in general they need not be.

embedding
 $\sigma: G \hookrightarrow S$

face
boundary

One can prove that in every surface one can embed a suitable graph so that every face becomes a disc. The following general version of Euler's theorem 4.2.9 therefore applies to all surfaces:

Theorem B.2. *For every surface S there exists an integer $\chi(S)$ such that whenever a graph G with n vertices and m edges is embedded in S so that there are ℓ faces and every face is a disc, we have*

$$n - m + \ell = \chi(S).$$

This invariant χ of S is its *Euler characteristic*. For computational simplicity we usually work instead with the derived invariant

$$\varepsilon(S) := 2 - \chi(S), \quad \varepsilon(S)$$

the *Euler genus* of S , because χ is negative for most surfaces but ε takes its values in \mathbb{N} (see below). *Euler genus*

Perhaps the most striking feature of Euler's theorem is that it works with almost any graph embedded in S . This makes it easy to see how the Euler genus is affected by the addition of a handle or crosscap.

Indeed, let D and D' be two open discs in S that we wish to remove in order to attach a handle there. Let G be any graph embedded in S so that every face is a disc. If necessary, shift G on S so that D and D' each lie inside a face, f and f' , say. Add cycles C and C' on the boundary circles of D and D' , and join them by an edge to the old boundaries of f and f' , respectively. Then every face of the resulting graph is again a disc, and D and D' are among these. Now remove D and D' , and add a handle with an additional C – C' edge running along it. This operation makes the new handle into one new face, which is a disc. It thus reduces the total number of faces by 1 (since we lost D and D' but gained the new face on the handle) and increases the number of edges by 1, but leaves the number of vertices unchanged. As a result, ε grows by 2.

Similarly, replacing a disc D bounded by a cycle $C \subseteq G$ with a crosscap decreases the number of faces by 1 (since we lose D), but leaves $n - m$ unchanged if we arrange the cycle C in such a way that vertices get identified with vertices when we identify opposite points.

We have thus shown the following:

Lemma B.3.

- (i) *Adding a handle to a surface raises its Euler genus by 2.*
- (ii) *Adding a crosscap to a surface raises its Euler genus by 1.* □

Since the sphere has Euler genus 0 (Theorem 4.2.9), the classification theorem and Lemma B.3 tell us that ε has all its values in \mathbb{N} . We may thus try to prove theorems about surfaces by induction on ε . For the induction step, we could simply undo the addition of a handle or crosscap described earlier, cutting along the new non-separating circle it produced (which runs around the new handle or ‘half-way’ around the crosscap) and restoring the old surface by putting back the disc or discs we removed. A problem with this is that we do not normally know where on our surface this circle lies, say with respect to a given graph embedded in it.

However, the genus-reducing cut-and-paste operation can be carried out with any non-separating circle: we do not have to use one that we know came from a new handle or crosscap. This is an example of a more general technique known as *surgery*, and works as follows.

cutting Let C be a non-separating circle in a surface $S \neq S^2$. To *cut S along C* , we form a new space S' from S by replacing every point $x \in C$ with two points x', x'' and defining the topology on the modified set as follows.⁵ Let N be any strip neighbourhood of C in S , and put $X' := \{x' \mid x \in C\}$ and $X'' := \{x'' \mid x \in C\}$. If N is a cylinder, then $N \setminus C$ has two components N' and N'' , and we choose the neighbourhoods of the new points x' and x'' in S' so that X' and X'' become boundary circles of N' and N'' in S' , respectively, and $N' \cup X'$ and $N'' \cup X''$ become disjoint cylinders in S' . If N is a Möbius strip, we choose these neighbourhoods so that X' and X'' each form an arc in S' and $X' \cup X''$ is a boundary circle of $N \setminus C$ in S' , with $(N \setminus C) \cup X' \cup X''$ forming one cylinder in S' .

capping Finally, we turn S' into a surface by *capping its holes*: for each of the (two or one) boundary circles X' and X'' or $X' \cup X''$ of $S \setminus C$ in S' we take a disc disjoint from S' and identify its boundary circle with X' , X'' or $X' \cup X''$, respectively, so that the space obtained is again a surface.

⁵ The description that follows may sound complicated, but it is not: working in our concrete models of the cylinder and the Möbius strip it is easy to write down an explicit neighbourhood basis that defines a topology with the properties stated. As all we want is to obtain some surface of smaller genus, we do not care about uniqueness (which will follow anyhow from Lemma B.4 and the classification theorem).

Computing how these operations affect the Euler genus of S is again easy, assuming we can embed a graph in S so that every face is a disc and C is the image of a cycle. (This can always be done, but it is not easy to prove.⁶) Indeed, by doubling C we left $n - m$ unchanged, because a cycle has the same number of vertices as edges. So all we changed was ℓ , which increased by 2 in the first case and by 1 in the second.

Lemma B.4. *Let C be any non-separating circle in a surface S , and let S' be obtained from S by cutting along C and capping the hole or holes.*

- (i) *If C is one-sided in S , then $\varepsilon(S') = \varepsilon(S) - 1$.*
- (ii) *If C is two-sided in S , then $\varepsilon(S') = \varepsilon(S) - 2$. □*

Lemma B.4 gives us a large supply of circles to cut along in an induction on the Euler genus. Still, it is sometimes more convenient to cut along a separating circle, and many of these can be used too:

Lemma B.5. *Let C be a separating circle in a surface S , and let S' and S'' be the two surfaces obtained from S by cutting along C and capping the holes. Then*

$$\varepsilon(S) = \varepsilon(S') + \varepsilon(S'').$$

In particular, if C does not bound a disc in S , both S' and S'' have smaller Euler genus than S .

Proof. As before, embed a graph G in S so that every face is a disc and C is the image of a cycle in G , and let $G' \hookrightarrow S'$ and $G'' \hookrightarrow S''$ be the two graphs obtained in the surgery. Thus, G' and G'' both contain a copy of the cycle on C , which we assume to have k vertices and edges. Then, with the obvious notation, we have

$$\begin{aligned} \varepsilon(S') + \varepsilon(S'') &= (2 - n' + m' - \ell') + (2 - n'' + m'' - \ell'') \\ &= 4 - (n + k) + (m + k) - (\ell + 2) \\ &= 2 - n + m - \ell \\ &= \varepsilon(S). \end{aligned}$$

Now if S' (say) is a sphere, then $S' \cap S$ was a disc in S bounded by C . Hence, if C does not bound a disc in S then $\varepsilon(S')$ and $\varepsilon(S'')$ are both non-zero, giving the second statement of the lemma. □

We now apply these techniques to prove a lemma for our direct proof in Chapter 12 of the ‘Kuratowski theorem for arbitrary surfaces’, Corollary 12.5.3.

⁶ Perhaps the simplest proof was given by C. Thomassen, The Jordan-Schoenflies theorem and the classification of surfaces, *Amer. Math. Monthly* **99** (1992), 116–130.

[12.5.4]

Lemma B.6. *Let S be a surface, and let \mathcal{C} be a finite set of disjoint circles in S . Assume that none of these circles bounds a disc in S , and that $S \setminus \bigcup \mathcal{C}$ has a component D_0 whose closure in S meets every circle in \mathcal{C} . Then $\varepsilon(S) \geq |\mathcal{C}|$.*

Proof. We begin with the observation that the closure of D_0 not only meets but even contains every circle $C \in \mathcal{C}$. This is because C has a strip neighbourhood N disjoint from all the other circles in \mathcal{C} (since their union is compact), and each of the (one or two) components of $N \setminus C$ has all of C in its closure. Since D_0 meets, and hence contains, at least one component of $N \setminus C$, its closure contains C .

 $\mathcal{C}_1, \mathcal{C}_2^1, \mathcal{C}_2^2$

Let us partition \mathcal{C} as $\mathcal{C} = \mathcal{C}_1 \cup \mathcal{C}_2^1 \cup \mathcal{C}_2^2$, where the circles in \mathcal{C}_1 are one-sided, those in \mathcal{C}_2^1 are two-sided but non-separating, and those in \mathcal{C}_2^2 are separating. We shall, in turn, cut along all the circles in \mathcal{C}_1 , some $|\mathcal{C}_2^2|$ circles not in \mathcal{C} , and at least half the circles in \mathcal{C}_2^1 . This will give us a sequence S_0, \dots, S_n of surfaces, where $S_0 = S$, and S_{i+1} is obtained from S_i by cutting along a circle C_i and capping the hole(s). Our task will be to ensure that C_i is non-separating in S_i for every $i = 0, \dots, n-1$. Then Lemma B.4 will imply that $\varepsilon(S_{i+1}) \leq \varepsilon(S_i) - 1$ for all i and $\varepsilon(S_{i+1}) \leq \varepsilon(S_i) - 2$ whenever $C_i \in \mathcal{C}_2^1$, giving

 S_0, \dots, S_n
 C_i

$$\varepsilon(S) \geq \varepsilon(S_n) + |\mathcal{C}_1| + |\mathcal{C}_2^2| + 2|\mathcal{C}_2^1|/2 \geq |\mathcal{C}|$$

as desired.

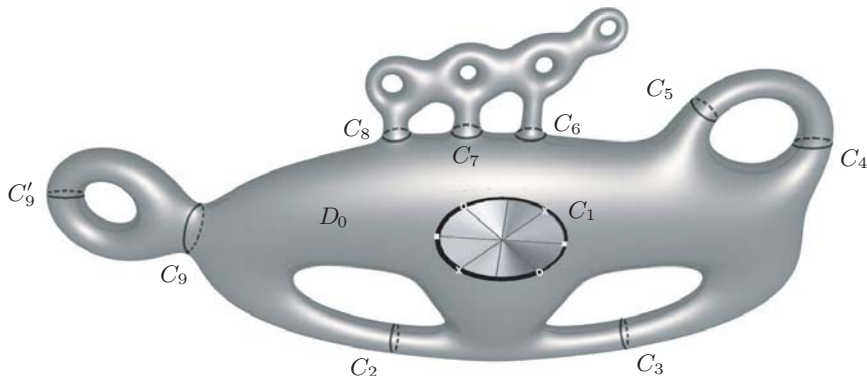


Fig. B.1. Cutting the 1-sided circle C_1 and the 2-sided circles C_2, C_3 and C_5, C_7, C_8 and C'_9 does not separate S

Cutting along the circles in \mathcal{C}_1 (and capping the holes) is straightforward: since these circles are one-sided, they are always non-separating.

Next, we consider the circles in \mathcal{C}_2^2 , such as C_9 in Figure B.1. For every $C \in \mathcal{C}_2^2$, denote by $D(C)$ the component of $S \setminus C$ that does not contain D_0 . Since every circle in \mathcal{C} lies in the closure of D_0 but no

point of $D(C)$ does, these $D(C)$ are also components of $S \setminus \bigcup \mathcal{C}$. In particular, they are disjoint for different C . Thus, each $D(C)$ will also be a component of $S_i \setminus C$, where S_i is the current surface after any surgery performed on the circles in \mathcal{C}_1 and inside $D(C')$ for some $C' \neq C$. Given a fixed circle $C \in \mathcal{C}_2^1$, let S' be the surface obtained from $D(C)$ by capping its hole. Since C does not bound a disc in S , we know that S' is not a sphere and hence contains a non-separating circle C' (Lemma B.1). We choose C' so that it avoids the cap we added to form S' , i.e. so that $C' \subseteq S \setminus C$. Then C' is also non-separating in the current surface S_i (since every point of $S_i \setminus C'$ can be joined by an arc in $S_i \setminus C'$ to C , which is connected), and we may select C' as a circle C_i to cut along.

It remains to select at least half of the circles in \mathcal{C}_2^1 as circles C_i to cut along. We begin by selecting all those whose entire strip neighbourhoods (i.e., both their ‘sides’) lie in D_0 . (In Figure B.1, these are the circles C_2 and C_3 .) These circles C are non-separating also in the surface S_i current before they are cut, because D_0 will lie inside a component of $S_i \setminus C$. Every other $C \in \mathcal{C}_2^1$ lies in the closure also of a component $D(C) \neq D_0$ of $S \setminus \bigcup \mathcal{C}$. (In Figure B.1, these are the circles C_4, \dots, C_8 .) For every component D of $S \setminus \bigcup \mathcal{C}$ we select all but one of the circles $C \in \mathcal{C}_2^1$ with $D(C) = D$ as a cutting circle C_i . Clearly, each of these C_i will be non-separating also in its current surface S_i , and their total number at least $|\mathcal{C}_2^1|/2$. \square

Hints for all the Exercises

Caveat. These hints are intended to set on the right track anyone who has already spent some time over an exercise but somehow failed to make much progress. They are not designed to be particularly intelligible without such an initial attempt, and they will rarely spoil the fun by giving away the key idea. They may, however, narrow one's mind by focusing on what is just one of several possible ways to think about a problem...

Hints for Chapter 1

- 1.− How many edges are there at each vertex?
2. Average degree and edges: consider the vertex degrees. Diameter: how do you determine the distance between two vertices from the corresponding 0–1 sequences? Girth: does the graph have a cycle of length 3? Circumference: partition the d -dimensional cube into cubes of lower dimension and use induction.
3. Consider how the path intersects C . Where can you see cycles, and can they all be short?
- 4.− Can you find graphs for which Proposition 1.3.2 holds with equality?
5. Estimate the distances within G as seen from a central vertex.
6. Count vertices as in the proof of Proposition 1.3.3. For the even case, start with two adjacent vertices.
- 7.+ Consider a longest path P in G . Where do its endvertices have their neighbours? Can $G[P]$ contain a cycle on $V(P)$?
- 8.+ Pick two vertices x, y of maximum distance, and show that many of the distance classes D_i from x have to be large.
- 9.− Assume the contrary, and derive a contradiction.

- 10.⁻ Find two vertices that are linked by two independent paths.
11. For each type of graph, the solution requires separate proofs of (coinciding) upper and a lower bounds. For the cube, use induction on n .
- 12.⁻ Try to find counterexamples for $k = 1$.
- 13.⁺ Rephrase (i) and (ii) as statements about the existence of two $\mathbb{N} \rightarrow \mathbb{N}$ functions. To show the equivalence, express each of these functions in terms of the other. Show that (iii) may hold even if (i) and (ii) do not, and strengthen (iii) to remedy this.
- 14.⁺ Try to imitate the proof assuming $\varepsilon(G) \geq c_k$ instead of condition (ii). Why does this fail, and why does condition (ii) remedy the problem?
15. Show (i) \Rightarrow (ii) \Rightarrow (iii) \Rightarrow (iv) \Rightarrow (i) from the definitions of the relevant concepts.
- 16.⁻ How can we turn distinct neighbours into distinct leaves?
17. Average degree.
18. Theorem 1.5.1.
- 19.⁺ Induction.
20. The easiest solution is to apply induction on $|T|$. What kind of vertex of T will be best to delete in the induction step?
21. Induction on $|T|$ is a possibility, but not the only one.
- 22.⁻ Count the edges.
23. Show that if a graph contains any odd cycle at all it also contains an induced one.
- 24.⁺ Given a graph G , how would you split its vertex set into two parts A and B so that the bipartite graph H defined by the A – B edges of G has minimum degree as large as possible? To find f , apply this method to a suitable subgraph G' of a given graph G' , and determine how large $d(G')$ must be to ensure that $\delta(H) \geq k$.
25. Try to carry the proof for finite graphs over to the infinite case. Where does it fail?
26. Try to imitate the proof of Theorem 1.8.1.
27. Why do *all* the cuts $E(v)$ generate the cut space? Will they still do so if we omit one of them? Or even two?
28. Be clear about what exactly the word ‘minimal’ refers to in its various contexts.
29. Start with the case that the graph considered is a cycle.
- 30.⁺ Consider a set $F \subseteq E$ that meets every cycle in an even number of edges. Contract all edges not in F . What can you say about the structure of the arising multigraph?
31. Given a cycle C to be generated, for which edges e should C_e be among the generators of C ?
32. Given a cut D to be generated, for which edges e should D_e be among the generators of D ?
33. Apply Theorem 1.9.6.

34. Induction on k .
- 35.⁺ Apply induction on $|G|$. Delete a vertex v of odd degree, and apply the induction hypothesis to a suitable modification of $G - v$.

Hints for Chapter 2

1. Recall how an augmenting path turns a given matching into a larger one. Can you reverse this process to obtain an augmenting path from the two matchings?
2. Augmenting paths.
3. Turn the functions into a graph, and consider its components.
4. If there is no matching of A , then by König's theorem few vertices cover all the edges. How can this assumption help you to find a large subset of A with few neighbours?
5. Show that the marriage condition fails in H for $A_1 \cup A_2$. The proof is almost a mirror image of the third proof, with unions and intersections interchanged.
- 6.⁺ If you have $S \subsetneq S' \subseteq A$ with $|S| = |N(S)|$ in the finite case, the marriage condition ensures that $N(S) \subsetneq N(S')$: increasing S makes more neighbours available. Use the fact that this fails when S is infinite.
7. Apply the marriage theorem.
8. Construct a bipartite graph in which A is one side, and the other side consists of a suitable number of copies of the sets A_i . Define the edge set of the graph so that the desired result can be derived from the marriage theorem.
- 9.⁺ Construct chains in the power set lattice of X as follows. For each $k < n/2$, use the marriage theorem to find a 1-1 map φ from the set A of k -subsets to the set B of $(k+1)$ -subsets of X such that $Y \subseteq \varphi(Y)$ for all $Y \in A$.
- 10.⁻ Try C^6 .
- 11.⁻ Change occurs most likely if unhappy vertices can bring it about without having to ask the happy ones. (If philosophy does not help, try K^3 .)
12. Alternating paths.
13. Decide where the leaves should go: in factor-critical components or in S ?
14. By transitivity, every vertex lies in a set S as in Theorem 2.2.3.
15. For the 'if' direction apply Tutte's 1-factor theorem to the graph $G * K^{|G|-2k}$, or use the remarks on maximum-cardinality matchings following Theorem 2.2.3.
- 16.⁻ Corollary 2.2.2.
17. Let G be a bipartite graph that satisfies the marriage condition, with bipartition $\{A, B\}$ say. Reduce the problem to the case of $|A| = |B|$. To verify the premise of Tutte's theorem for a given set $S \subseteq V(G)$, bound $|S|$ from below in terms of the number of components of $G - S$ that contain more vertices from A than from B and vice versa.

- 18.− For the first task, consider a typical non-bipartite graph. For the second, start with any maximal set of independent edges.
19. Where in the proof of Lemma 2.3.1 do we use that $\Delta(G) \leq 3$?
20. Find a subgraph H isomorphic to a cycle or K^2 or K^1 that contains a vertex not adjacent to any vertex in $G - H$. Then apply induction on α .
21. If you cannot spot the error just by reading the proof very carefully (which you should be able to do, really—but this case it is tricky), it is a good idea to test the assertion for extreme cases or small graphs. When you have found a counterexample, go through the proof with this graph in mind and see where exactly it fails.
- 22.− Consider any smallest path cover.
23. Direct all the edges from A to B .
- 24.− Dilworth.
25. Start with the set of minimal elements in P .
26. Think of the elements of A as being smaller than their neighbours in B .
27. Construct a poset from arbitrarily large finite antichains.

Hints for Chapter 3

- 1.− Recall the definitions of ‘separate’ and ‘component’.
2. Describe in words what the picture suggests.
3. Use Exercise 1 to answer the first question. The second requires an elementary calculation, which the figure may already suggest.
4. Only the first part needs arguing; the second then follows by symmetry. Suppose a component of $G - X$ is not met by X' . Where does X' lie in this picture? Remember Exercise 1.
- 5.− How can a block fail to be a maximal 2-connected subgraph? And what else follows then?
6. Deduce the connectedness of the block graph from that of the graph itself, and its acyclicity from the maximality of each block.
7. Prove the statement inductively using Proposition 3.1.3. Alternatively, choose a cycle through one of the two vertices and with minimum distance from the other vertex. Show that this distance cannot be positive.
8. Belonging to the same block is an equivalence relation on the edge set; see Exercise 5.
9. Induction along Proposition 3.1.3.
10. Assuming that G/xy is not 3-connected, distinguish the cases when v_{xy} lies inside or outside a separator of at most 2 vertices.
11. (i)− Consider the edges incident with a smaller separator.
(ii) Induction shows that all the graphs obtained by the construction are cubic and 3-connected. For the converse, consider a maximal subgraph $TH \subseteq G$ such that H is constructible as stated; then show that $H = G$.
- 12.+ If such a finite set exists, then every other 3-connected graph can be

- made into a smaller 3-connected graph by deleting one vertex and suppressing any arising vertices of degree 2. (Why?) For which graphs is this possible?
13. Check the induction.
 14. How big is S ? To recognize the easy remaining case, it helps to have solved the previous exercise first.
 15. Choose the disjoint A – B paths in $L(G)$ minimal.
 16. Consider a longest cycle C . How are the other vertices joined to C ?
 17. Consider a cycle through as many of the k given vertices as possible. If one them is missed, can you re-route the cycle through it?
 18. Consider the graph of the hint. Show that any subset of its vertices that meets all H -paths (but not H) corresponds to a similar subset of $E(G) \setminus E(H)$. What does a pair of independent H -paths in the auxiliary graph correspond to in G ?
 - 19.[–] How many paths can a single K^{2m+1} accomodate?
 20. Choose suitable degrees for the vertices in B .
 - 21.⁺ Let H be the (edgeless) graph on the new vertices. Consider the sets X and F that Mader's theorem provides if G' does not contain $|G|/2$ independent H -paths. If G has no 1-factor, use these to find a suitable set that can play the role of S in Tutte's theorem.
 - 22.[–] If two vertices s, t are separated by fewer than $2k - 1$ vertices, extend $\{s\}$ and $\{t\}$ to k -sets S and T showing that G is not k -linked.
 23. To construct a highly connected graph that is not k -linked, start by writing down the vertices $s_1, \dots, s_k, t_1, \dots, t_k$. By specifying suitable non-edges, make the paths in the required linkage need more vertices in total than there are vertices left in the graph. To make the graph highly connected, add all edges other than the specified non-edges.
 24. Use induction on $2k - |S \cup T|$, where $S := \{s_1, \dots, s_k\}$ and $T := \{t_1, \dots, t_k\}$. For the induction step recall that $\delta(G) \geq 2k - 1$, by Exercise 22.
 25. To construct the TK^r , start by picking the branch vertices and their neighbours.

Hints for Chapter 4

1. Embed the vertices inductively. Where should you *not* put the new vertex?
- 2.[–] Figure 1.6.2.
- 3.[–] Make the given graph connected.
4. This is a generalization of Corollary 4.2.10.
5. Theorem 2.4.4.
6. Imitate the proof of Corollary 4.2.10.
7. Proposition 4.2.7.

- 8.⁻ Express the difference between the two drawings as a formal statement about vertices, faces, and the incidences between them.
9. Combinatorially: use the definition. Topologically: express the relative position of the short (respectively, the long) branches of G' formally as a property of G' which any topological isomorphism would preserve but G lacks.
- 10.⁻ Reflexivity, symmetry, transitivity.
11. Look for a graph whose drawings all look the same, but which admits an automorphism that does not extend to a homeomorphism of the plane. Interpret this automorphism as $\sigma_2 \circ \sigma_1^{-1}$.
- 12.⁺ Star-shape: every inner face contains a point that sees the entire face boundary.
13. Work with plane rather than planar graphs.
14. (i) The set \mathcal{X} may be infinite.
(ii) If Y is a TX , then every TY is also a TX .
- 15.⁻ By the next exercise, any counterexample can be disconnected by at most two vertices.
16. Incorporate the extra condition into the induction hypothesis of the proof. It may help to disallow polygons with 180 degree angles.
17. Number of edges.
18. Use that maximal planar graphs are 3-connected, and that the neighbours of each vertex induce a cycle.
19. If $G = G_1 \cup G_2$ with $G_1 \cap G_2 = \overline{K^2}$, we have a problem. This will go away if we embed a little more than necessary.
20. Use a suitable modification of the given graph G to simulate outerplanarity.
21. Use the fact that $\mathcal{C}(G)$ is the direct sum of $\mathcal{C}(G_1)$ and $\mathcal{C}(G_2)$.
- 22.⁺ Euler.
23. The face boundaries generate $\mathcal{C}(G)$.
- 24.⁺ Solve the previous exercise first.
- 25.⁻ How many vertices does it have?
- 26.⁻ Join two given vertices of the dual by a straight line, and use this to find a path between them in the dual graph.
- 27.⁺ Define the required bijections $F \rightarrow V^*$, $E \rightarrow E^*$, $V \rightarrow F^*$ successively in this order, while at the same time constructing G^* .
28. Solve the previous exercise first.
29. Use the bijections that come with the two duals to define the desired isomorphism and to prove that it is combinatorial.
30. Apply Menger's theorem and Proposition 4.6.1. For (iii), consider a 4-connected graph with six vertices.
31. Apply induction on n , starting with part (i) of the previous exercise.
32. Theorem 1.9.5.
33. This can be proved directly, i.e. without planarity.

Hints for Chapter 5

- 1.− Duality.
- 2.− Whenever more than three countries have some point in common, apply a small local change to the map where this happens.
3. Where does the five colour proof use the fact that v has no more neighbours than there are colours?
4. How can the colourings of different blocks interfere with each other?
- 5.− Use a colouring of G to derive a suitable ordering.
6. Consider how the removal of certain edges may lead the greedy algorithm to use more colours.
7. Describe more precisely how to implement this alternative algorithm. Then, where is the difference to the traditional greedy algorithm?
8. Compare the number of edges in a subgraph H as in Proposition 5.2.2 with the number m of edges in G .
9. Go via minimum degrees.
- 10.− Remove vertices successively until the graph becomes critically k -chromatic. What can you say about the degree of any vertex that remains?
11. Proposition 1.6.1.
- 12.+ Modify colourings of the two sides of a hypothetical cut of fewer than $k - 1$ edges so that they combine to a $(k - 1)$ -colouring of the entire graph (with a contradiction).
13. Proposition 1.3.1.
- 14.− For which graphs with large maximum degree does Proposition 5.2.2 give a particularly small upper bound?
- 15.+ (i) How will v_1 and v_2 be coloured, and how v_n ?
- 15.+ (ii) Consider the subgraph induced by the neighbours of v_n .
- 16.+ For the implication (ii)→(i), consider a maximal spanning directed subgraph D of the given orientation of G that contains no directed cycle. Use the fact that all directed paths in D are short to k -colour its underlying undirected graph, and show that this colouring is even a k -colouring of G .
17. In the induction step, compare the values of $P_G(k)$, $P_{G-e}(k)$ and $P_{G/e}(k)$.
- 18.+ Multiplicities of zeros.
19. Imitate the proof of Theorem 5.2.6.
- 20.− $K_{n,n}$.
21. How are edge colourings related to matchings?
22. Construct a bipartite $\Delta(G)$ -regular graph that contains G as subgraph. It may be necessary to add some vertices.
- 23.+ Induction on k . In the induction step $k \rightarrow k + 1$, consider using several copies of the graph you found for k .
- 24.− Vertex degrees.

25. $K_{n,n}$. To choose n so that $K_{n,n}$ is not even k -choosable, consider lists of k -subsets of a k^2 -set.
- 26.⁻ Vizing's theorem.
27. All you need are the definitions, Proposition 5.2.2, and a standard argument from Chapter 1.2.
- 28.⁺ Try induction on r . In the induction step, you would like to delete one pair of vertices and only one colour from the other vertices' lists. What can you say about the lists if this is impossible? This information alone will enable you to find a colouring directly, without even looking at the graph again.
29. Show that $\chi''(G) \leq \text{ch}'(G) + 2$, and use this to deduce $\chi''(G) \leq \Delta(G) + 3$ from the list colouring conjecture.
- 30.⁻ For the first question, try to construct an oriented graph without a kernel edge by edge. For the second and third question, recall the motivational remarks in the text concerning the notion of a kernel.
- 31.⁺ Call a set S of vertices in a directed graph D a *core* if D contains a directed v - S path for every vertex $v \in D - S$. If, in addition, D contains no directed path between any two vertices of S , call S a *strong core*. Show first that every core contains a strong core. Next, define inductively a partition of $V(D)$ into 'levels' L_0, \dots, L_n such that, for even i , L_i is a suitable strong core in $D_i := D - (L_0 \cup \dots \cup L_{i-1})$, while for odd i , L_i consists of the vertices of D_i that send an edge to L_{i-1} . Show that, if D has no directed odd cycle, the even levels together form a kernel of D .
32. Construct the orientation needed for Lemma 5.4.3 in steps: if, in the current orientation, there are still vertices v with $d^+(v) \geq 3$, reverse the directions of an edge at v and take care of the knock-on effect of this change. If you need to bound the average degree of a bipartite planar graph, remember Euler's formula.
- 33.⁻ Start with a non-perfect graph.
- 34.⁻ Do odd cycles or their complements satisfy (*)?
35. Apply the property of \mathcal{H}_1 to the graphs in \mathcal{H}_2 , and vice versa.
36. König's theorem asserts the existence of a set of vertices meeting every edge. Rephrase perfection as asserting the existence of a set of vertices meeting all colour classes.
37. Look at the complement.
38. Define the colour classes of a given induced subgraph $H \subseteq G$ inductively, starting with the class of all minimal elements.
39. (i) Can the vertices on an induced cycle contain each other as intervals?
(ii) Use the natural ordering of the reals.
40. Compare $\omega(H)$ with $\Delta(G)$ (where $H = L(G)$).
- 41.⁺ Which graphs are such that their line graphs contain no induced cycles of odd length ≥ 5 ? To prove that the edges of such a graph G can be coloured with $\omega(L(G))$ colours, imitate the proof of Vizing's theorem.

42. Use A as a colour class.
- 43.⁺ (i) Induction.
 (ii) Assume that G contains no induced P^3 . Suppose some H has a maximal complete subgraph K and a maximal set A of independent vertices disjoint from K . For each vertex $v \in K$, consider the set of neighbours of v in A . How do these sets intersect? Is there a smallest one?
- 44.⁺ Start with a candidate for the set \mathcal{O} , i.e. a set of maximal complete subgraphs covering the vertex set of G . If all the elements of \mathcal{O} happen to have order $\omega(G)$, how does the existence of \mathcal{A} follow from the perfection of G ? If not, can you expand G (maintaining perfection) so that they do and adapt the \mathcal{A} for the expanded graph to G ?
- 45.⁺ Reduce the general case to the case when all but one of the G_x are trivial; then imitate the proof of Lemma 5.5.5.

Hints for Chapter 6

- 1.⁻ Move the vertices, one by one, from \overline{S} to S . How does the value of $f(S, \overline{S})$ change each time?
2. (i) Trick the algorithm into repeatedly using the middle edge in alternating directions.
 (ii) At any given time during the algorithm, consider for each vertex v the shortest s - v walk that qualifies as an initial segment of an augmenting path. Show for each v that the length of this s - v walk never decreases during the algorithm. Now consider an edge which is used twice for an augmenting path, in the same direction. Show that the second of these paths must have been longer than the first. Now derive the desired bound.
- 3.⁺ For the edge version, define the capacity function so that a flow of maximum value gives rise to sufficiently many edge-disjoint paths. For the vertex version, split every vertex x into two adjacent vertices x^- , x^+ . Define the edges of the new graph and their capacities in such a way that positive flow through an edge x^-x^+ corresponds to the use of x by a path in G .
- 4.⁻ H -flows are nowhere zero, by definition.
- 5.⁻ Use the definition and Proposition 6.1.1.
- 6.⁻ Do subgraphs also count as minors?
- 7.⁻ Try $k = 2, 3, \dots$ in turn. In searching for a k -flow, tentatively fix the flow value through an edge and investigate which consequences this has for the adjacent edges.
8. To establish uniqueness, consider cuts of a special type.
9. Express G as the union of cycles.
10. Combine \mathbb{Z}_2 -flows on suitable subgraphs to a flow on G .
11. Begin by sending a small amount of flow through every edge outside T .

12. View G as the union of suitably chosen cycles.
13. Corollary 6.3.2 and Proposition 6.4.1.
- 14.⁻ Duality.
15. Take as H your favourite graph of large flow number. Can you decrease its flow number by adding edges?
16. Euler.
17. Instead of proving (F2) for g , show more generally that $g(X, \overline{X}) = 0$ for every cut $\overline{E}^*(X, \overline{X})$ of G^* .
- 18.⁺ Theorem 6.5.3.
19. Theorem 6.5.3.
20. (i) Theorem 6.5.3.
(ii) Yes it can. Show, by considering a smallest counterexample, that if every 3-connected cubic planar multigraph is 3-edge-colourable (and hence has a 4-flow), then so is every bridgeless cubic planar multigraph.
- 21.⁺ For the ‘only if’ implication apply Proposition 6.1.1. Conversely, consider a circulation f on G , with values in $\{0, \pm 1, \dots, \pm(k-1)\}$, that respects the given orientation (i.e. is positive or zero on the edge directions assigned by D) and is zero on as few edges as possible. Then show that f is nowhere zero, as follows. If f is zero on $e = st \in E$ and D directs e from t to s , define a network $N = (G, s, t, c)$ such that any flow in N of positive total value contradicts the choice of f , but any cut in N of zero capacity contradicts the property assumed for D .
- 22.⁻ Convert the given multigraph into a graph with the same flow properties.

Hints for Chapter 7

- 1.⁻ Straightforward from the definition.
- 2.⁻ When constructing the graphs, start by fixing the colour classes.
3. It is not difficult to determine an upper bound for $\text{ex}(n, K_{1,r})$. What remains to be proved is that this bound can be achieved for all r and n .
4. Proposition 1.7.2 (ii).
- 5.⁺ What is the maximum number of edges in a graph of the structure given by Theorem 2.2.3 if it has no matching of size k ? What is the optimal distribution of vertices between S and the components of $G - S$? Is there always a graph whose number of edges attains the corresponding upper bound?
6. Consider a vertex $x \in G$ of maximum degree, and count the edges in $G - x$.
7. Choose k and i so that $n = (r-1)k + i$ with $0 \leq i < r-1$. Treat the case of $i = 0$ first, and then show for the general case that $t_{r-1}(n) = \frac{1}{2} \frac{r-2}{r-1} (n^2 - i^2) + \binom{i}{2}$.

8. The bounds given in the hint are the sizes of two particularly simple Turán graphs—which ones?
9. Choose among the m vertices a set of s vertices that are still incident with as many edges as possible.
10. For the first inequality, double the vertex set of an extremal graph for $K_{s,t}$ to obtain a bipartite graph with twice as many edges but still not containing a $K_{s,t}$.
- 11.⁺ For the displayed inequality, count the pairs (x, Y) such that $x \in A$ and $Y \subseteq B$, with $|Y| = r$ and x adjacent to all of Y . For the bound on $\text{ex}(n, K_{r,r})$, use the estimate $(s/t)^t \leq \binom{s}{t} \leq s^t$ and the fact that the function $z \mapsto z^r$ is convex.
12. Assume that the upper density is larger than $1 - \frac{1}{r-1}$. What does this mean precisely, and what does the Erdős-Stone theorem then imply?
13. Proposition 1.2.2 and Corollary 1.5.4.
14. Complete graphs.
- 15.[−] A vertex of high degree is nearly a star.
16. Do more than $\frac{1}{2}(k-1)n$ edges force a subgraph of suitable minimum degree?
- 17.⁺ Consider your favourite graphs with high average degree and low chromatic number. Which trees do they contain induced? Is there some reason to expect that exactly these trees may always be found induced in graphs of large average degree and small chromatic number?
18. All the implications sought are either very easy to prove or follow from material stated in the text (not necessarily in this chapter).
- 19.⁺ Contract a set of the form $\{v \mid d(v_0, v) \leq i\}$.
20. Induction on r .
- 21.[−] Does a large chromatic number force up the average degree? If in doubt, consult Chapter 5.
- 22.⁺ Let $G' \preceq G$ be a minimal minor with $\varepsilon(G') \geq k$. Show that, for every vertex $v \in G'$, the subgraph H of G' induced by the neighbours of v has minimum degree at least k . Can you choose v so that $|H| \leq 2k$?
- 23.⁺ First show that we need only consider graphs G of minimum degree at least 3. Then Corollary 1.3.5 gives us a cycle C of length at most about $2 \log n$. Assuming without loss of generality that G has exactly $n + \lceil 2k(\log k + \log \log k + c) \rceil \geq 3n/2$ edges, bound $\|C\|$ from above in terms of k , and show that, for a suitable choice of c , deleting only this many edges makes the induction step work.
- 24.[−] Imitate the proof of Theorem 7.2.1, replacing r^2 by $\binom{r}{2}$.
- 25.⁺ How can we best make a TK^{2r} fit into a $K_{s,s}$ when we want to keep s small?
26. Which of the graphs constructed as in the hint have the largest average degree?
- 27.[−] What does planarity have to do with minors?
- 28.[−] Consider a suitable supergraph.

- 29.⁻ Apply a theorem from this chapter.
- 30. Induction on the number of construction steps.
- 31. Induction on $|G|$.
- 32. Note the previous exercise.
- 33. Start with a suitable subgraph of large minimum degree. Which result or technique from Section 7.2 can be used to boost its minimum degree further to make suitable input for Theorem 7.2.2?
- 34.⁺ Show by induction on $|G|$ that any 3-colouring of an induced cycle in $G \not\cong K^4$ extends to all of G .
- 35.⁺ Reduce the statement to critical k -chromatic graphs and apply Vizing's theorem.
- 36. Which of the graphs constructed as in Theorem 7.3.4 have the largest average degree?
- 37.⁻ Why would it be impractical to include, say, 1-element sets X, Y in the comparison?
- 38.⁻ Apply the definition of an ϵ -regular pair.
- 39. For the meaning of the word 'about', assume that $|V|$ is large compared with k . For the second task, do not refer to the details of the proof of Theorem 7.1.2, but to the informal explanations follows it.
- 40. For (i) just make M large enough. For (ii) use the analogue of (i) for the graphs considered, putting $k := m$ when the graph is large.

Hints for Chapter 8

- 1.⁻ Count the vertices, 'moving out' from a fixed vertex.
- 2.⁻ Make σ beat σ^i from s_i onwards.
- 3. Let \mathcal{A} be a set of subsets of a countable set A such that $|A' \cap A''| \leq k$ for all distinct $A', A'' \in \mathcal{A}$ and some fixed $k \in \mathbb{N}$. Consider a fixed k -set S . How many sets in \mathcal{A} can contain S ?
- 4.⁻ Consider a ray $v_0 v_1 \dots$. Can it be decreasing, ie such that $v_0 > v_1 > \dots$? If not, can it go down again once it has gone up, ie, can it contain vertices $x_{i-1} < x_i > x_{i+1}$?
- 5.⁻ Construct the paths inductively. Alternatively, use Zorn's lemma to find a maximal set of disjoint A - B paths. Can it be finite?
- 6.⁻ If you cannot make this approach work, describe how it fails.
- 7.⁻ Construct such a graph inductively. Can you do it in one infinite sequence of steps?
- 8. Construct the graph inductively, starting from a vertex or a cycle. To ensure that the final graph has high connectivity, join each new vertex by many edges to the infinite set of vertices yet to be defined.
- 9.⁻ Use the previous exercise.

10. Starting from the definition of the topology on X , describe what it means for a sequence of points in X to converge. What must a sequence look like whose convergent subsequences all determine proper colourings of G ? Can you deduce from the assumptions that such a sequence exists? It may help to look at the infinity lemma for ideas.
- 11.⁺ Apply induction on k .
- 12.⁻ This is a standard compactness proof: use the infinity lemma for countable graphs, and Tychonov's theorem for arbitrary graphs.
13. Apply the infinity lemma. Find a statement about a vertex partition of $G_n = G[v_1, \dots, v_n]$ that implies the corresponding statement for the induced partition of G_{n-1} , and whose truth for the partitions of the G_n induced by a given partition of G implies that this partition of G is as desired.
14. Apply the infinity lemma to a suitably weakened statement about finite subgraphs.
15. For the positive result use the infinity lemma, considering the finite subgraphs spanned by a given finite subset of A and all its neighbours in B . For the counterexample, note that if $S \subsetneq S' \subseteq A$ with $|S| = |N(S)|$ in the finite case, the marriage condition ensures that $N(S) \subsetneq N(S')$: increasing S makes more neighbours available. Use the fact that this can fail when S is infinite.
- 16.⁺ Note that, in order to apply the infinity lemma, it is enough to find in every finite induced subgraph G_n of G a set of independent edges covering those vertices that have no neighbour in $G - G_n$. To find such a set of edges, apply the finite 1-factor theorem to the graph H_n obtained from G_n by adding a large complete graph K joined completely to all those vertices of G_n that have a neighbour in $G - G_n$. If you get stuck, change the parity of $|K|$.
- 17.⁺ Use the material from Chapter 4.3 to make drawings susceptible to an application of the infinity lemma. To construct the final drawing from a ray in the infinity lemma graph, make sure that the partial drawings constructed inductively are really definite drawings in the plane, not merely abstract equivalence types of drawings.
- 18.⁻ Adapt the hint for Exercise 5 to prove the appropriate fan version of Menger's theorem.
19. Construct the TK^{\aleph_0} inductively.
20. Start with the binary tree T_2 , and make its ends thick while keeping the graph countable.
21. You can prove the forward implication either 'from above' by recursively pruning away parts of the tree that are certain not to lie in a subdivided T_2 , or 'from below' by constructing a subdivided T_2 inductively inside the given tree.
22. For (i), note that a ray has countably many subrays. For the forward implication in (iii), prune the given tree recursively by chopping off locally finite subtrees and bounding these; then combine all the bounding

functions obtained into one. It will help in the proof if you make this final function increasing.

- 23.⁺ Does T_{\aleph_1} have such a labelling? If $T \not\cong TT_{\aleph_1}$, construct a labelling of T inductively. Supposing a labelling exists: where in T will the vertices labelled zero lie? Where the vertices labelled 1?
24. Suppose a locally finite connected graph G has three distinct ends. Let S be a finite set of vertices separating these pairwise. Take an automorphism that maps S ‘far away’ into a component of $G - S$. Can you show that the image of S separates this component in such a way that G must have more than three ends?
- 25.⁺ Pick a vertex v . Is its orbit $U = \{v, \sigma(v), \sigma(\sigma(v)), \dots\}$ finite or infinite? To determine the position of U within G , let P be a path from v to $\sigma(v)$ and consider the infinite union $P \cup \sigma(P) \cup \sigma(\sigma(P)) \cup \dots$. Does this, somehow, define an end? And what about the sequence $v, \sigma^{-1}(v), \sigma^{-2}(v), \dots$?
- 26.⁻ Lemma 8.2.2.
27. Lemma 8.2.3.
28. Prove the implication (i) \rightarrow (iv) first.
29. Show that deleting a finite set of vertices never leaves infinitely many components.
30. To construct the normal spanning tree in (i), imitate the proof for countable G . Well-order each of the dispersed sets, concatenate these well-orderings into one well-ordering of $V(G)$, and construct the tree recursively.
- 31.⁻ Normal spanning trees.
- 32.⁺ For simplicity, replace the graph with a spanning tree in it, T say. Which vertices have to appear earlier in the enumeration than others?
33. Imitate the proof of Theorem 8.2.5, choosing all the rays used from the given end. Do the rays constructed also belong to that end? If not, how can this be achieved?
- 34.⁺ Imitate the proof of Theorem 8.2.5. Work with rays rather than double rays whenever possible.
35. The task is to find in any graph G that contains arbitrarily many disjoint MH a locally finite subgraph with the same property. In a first step, find a countable such subgraph G' , and enumerate its vertices. Then use the enumeration to find a locally finite such subgraph $G'' \subseteq G'$ by ensuring that each vertex of G' is used by only finitely many MH .
36. To construct a graph that contains arbitrarily but not infinitely many copies of the modified comb T , start with infinitely many disjoint copies of T . Group these into disjoint sets S_1, S_2, \dots so that S_n is a disjoint union of n copies of T . Then identify vertices from different sets S_n , so as to spoil infinite ‘diagonal’ sets of disjoint copies of T .
37. Fundamental cycles.

38. Unlike in the proof of Theorem 8.2.6, you can use suitable tails of *all* the rays in the (large but finite) set \mathcal{R}_0 as rays Q_n . The part of the proof that start with assumption (*) can thus be replaced by a much simpler algorithm that finds Q_n and an infinite set of disjoint Q_n – $Q_{p(n)}$ paths. To determine how many rays are needed, start with a suitable finite analogue to the infinity lemma: any large enough rooted tree either has a vertex with at least k successors or contains a path of length k .
39. Suppose there is a universal graph G . Construct a locally finite connected graph H whose vertex degrees ‘grow too fast’ for any embedding of H in G .
40. Modify K^{\aleph_0} or the Rado graph. Or try a direct construction.
- 41.[–] Property (*).
- 42.[–] Back-and-forth.
43. Back-and-forth.
44. Find the partition inductively, deleting the edge set of one graph at a time and showing that what remains is still isomorphic to R . How can you ensure that, once all the required edge sets have been deleted, there is no edge left?
- 45.[–] This is a theorem of Cantor. To prove it, use density like property (*).
46. R .
47. For the vertex v in property (*), try putting $v := U$ first. How can this fail? And how can you amend it if it fails? You may wish to use the Axiom of Foundation, by which there is no sequence $x_1 \in \dots \in x_n$ of sets with $n \geq 2$ and $x_1 = x_n$.
48. Look at Exercise 49 and its hint. For locally finite G the sets S'_i are very easy to find, and no normal spanning tree is needed.
- 49.⁺ Use a normal spanning tree to find provisional sets S'_1, S'_2, \dots of arbitrary finite cardinality that have the separation properties required of the S_i . Then use these to find the S_i .
50. Pick $a \in A$, and construct a sequence of waves $\mathcal{W}_1, \mathcal{W}_2, \dots$ that each contain the trivial path $\{a\}$. Define the edges at a so that a is in the boundary of every \mathcal{W}_n , but not in the boundary of the limit wave.
- 51.⁺ The general problem reduces to Lemma 8.4.3, just as in the countable case. Prove the lemma for forests.
- 52.⁺ Starting with \mathcal{P} , recursively define path systems \mathcal{P}_α that link A to more and more of B . In the recursion step, pick an uncovered vertex $b \in B$ and follow the path $Q \in \mathcal{Q}$ containing it back until it hits \mathcal{P}_α , say in $P = a \dots b'$. You could then re-route P to follow Q to b from there, but this would leave b' uncovered. Still, could it be that these changes produce an increase of the covered part of B at limit steps? To prove that it does, can you define an ‘index’ parameter that grows (or decreases) with every step but cannot do so indefinitely? Alternatively, prove and apply a suitable infinite version of the stable marriage theorem (2.1.4).

53. (i) is just compactness. A neat 1-line proof uses Theorem 8.1.3. For (ii), construct a poset from arbitrarily large finite antichains. For (iii), define a bipartite graph as follows. For every point $x \in P$ take two vertices x' and x'' . Then add all edges $x'y''$ such that $x < y$. Now consider a matching M and a vertex cover U in this graph as provided by Theorem 8.4.8. How does M define a partition of P into chains? For how many points x of such a chain can x' or x'' lie in U ?
54. Do the assumptions imply that there exists a 1-factor? If so, can you use it?
55. To ensure that every partial matching can be augmented, give your graph lots of edges. How can you nevertheless prevent a 1-factor?
56. Try to prove, e.g. by compactness, that an infinite factor-critical graph must have a 1-factor. If your proof fails, does it lead you to a construction?
- 57.⁻ Consider first the case that the complete subgraphs of H have finitely bounded order. You may use a result from Section 8.1.
- 58.⁺ For the perfection of G in (ii), show that every subset of T_2 with arbitrarily large finite antichains also has an infinite antichain.
59. For the backwards implication, note that no finite set of vertices separates R from X . Use this to construct the R - X paths inductively, or apply a trivial version of Menger's theorem.
60. A sequentially compact space (one where every infinite sequence of points has a convergent subsequence) is compact if it has a countable basis. If the infinity lemma does not seem to help, look at Lemma 8.2.2.
- 61.⁺ For the compactness proof, use a normal spanning tree and imitate the proof of Proposition 8.5.1.
62. Your answer may depend on whether H is known to be locally finite. Remember that a continuous bijection from a compact space to Hausdorff space is a homeomorphism. For (iii), you may use a theorem from the text.
- 63.⁺ For the first task, scale the lengths of the edges of the tree down to ensure that the total length of a ray starting at the root becomes finite. Then adjust the lengths of the other edges of G , and extend the metric obtained to the ends of G . For the second, notice that for any metric inducing the given topology on $V \cup \Omega$ the sets V_n of vertices at distance at least $1/n$ from every end are closed, and show that these sets cover V as n ranges over the positive integers.
- 64.⁺ To define the topology on \hat{X} , imitate the definition of the usual one-point compactification.
65. You may use that deleting an open interval from the unit circle leaves a connected rest, but that deleting two disjoint open intervals does not. Remember that closed connected subsets of $|G|$ are path-connected.
66. Construct two rays that belong to the same end and start at the same vertex but are otherwise disjoint. This can be done by considering a normal ray and using the fact that none of its vertices is a cutvertex.

67. Recall that, in S^1 , every point has a neighbourhood basis consisting of arcs in \mathbb{R}^2 . Can you show that every arc in C that links two ends must meet an edge? If not, can you show that it meets a vertex? If not, remember the proof of Lemma 8.5.5.
68. Exercise 26.
69. Enumerate the double rays D and D_ℓ in one infinite sequence, and inductively define partial homeomorphisms between these D_ℓ and suitable segments of S^1 . When this is done, extend the partial homeomorphism on the union of all the double rays to the ends of G so as to make the final map continuous.
70. The main assertion to be proved is that every subspace C satisfying the conditions is a circle. Let $A \subseteq C$ be an arc linking two vertices x_0 and y_0 . If v is any vertex in $C \setminus A$, the arc-connectedness of C yields a v - A arc in C , which has a first point on A . By the degree condition assumed, this must be x_0 or y_0 . Starting from an enumeration v_0, v_1, \dots of the vertices in C , construct a 2-way infinite sequence $\dots x_{-2}, x_{-1}, x_0, y_0, y_1, y_2 \dots$ of vertices such that C contains arcs A_i linking x_{-i-1} to x_{-i} and B_i linking y_i to y_{i+1} for all $i \in \mathbb{N}$, so that the union U of A and all these arcs is a homeomorphic copy of $(0, 1)$ in C . Use the connectedness of its ‘tails’ to show that these converge to unique ends in C . Deduce from the degree assumptions that these two ends coincide, and that $\overline{U} = C$ is a circle.
71. Use Lemma 8.5.4. You may also use that every circle contains an edge.
- 72.⁻ Show that if a topological spanning tree is homeomorphic to a space $|T|$ with T a tree, but does not itself have this form, it contains an end which this homeomorphism maps to a point in T (i.e., not to an end). Can you find a topological spanning tree for which this is impossible?
73. Start with a maximal set of disjoint rays.
- 74.⁺ Given a point $\omega \in \overline{A} \setminus A$, pick a sequence v_1, v_2, \dots of vertices in A that converges to ω , and arcs $A_n \subseteq A$ from v_n to v_{n+1} . Then use the infinity lemma to concatenate suitable portions of the A_n to form a continuous function $\alpha: [0, 1] \rightarrow |G|$ that maps $[0, 1)$ to A and 1 to ω . You may use the fact that the image of such a function α contains an arc from $\alpha(0) \in A$ to $\alpha(1) = \omega$.
75. Recall that non-separating induced cycles of a plane graph are face boundaries.
- 76.⁻ How can \overline{T} fail to be a topological spanning tree?
77. Find the circuits greedily, making sure all edges are captured.
78. Check thinness. For an alternative proof, use Theorem 8.5.8 (i) instead of (ii).
- 79.⁺ For the ‘only if’ part, use a theorem from the text. The task in the ‘if’ part is to combine the edge-disjoint circles from Theorem 8.5.8 (ii) into a single continuous image of S^1 . Start with one of those circles, and incorporate the others step by step. Check that the ‘limit map’ $\sigma: S^1 \rightarrow |G|$ is continuous (and defined) on all of S^1 .

- 80.⁺ The conditions are easily seen to be necessary. To prove sufficiency, construct an Euler tour inductively, incorporating at once any finite components arising in the remaining graph. To ensure that all edges get included, enumerate them, and always target the next edge for inclusion. There are two cases. If G has an odd cut, cover those edges first, join up their endvertices in pairs as far as possible, and proceed separately in the two infinite components of the rest. If G has no odd cut, cover its edges inductively by a sequence of finite closed walks, so that each of these meets the next in a vertex. Then find an Euler tour in the union of these cycles.

Hints for Chapter 9

- 1.⁻ Can you colour the edges of K^5 red and green without creating a red or a green triangle? Can you do the same for a K^6 ?
- 2.⁻ Induction on c . In the induction step, unite two of the colour classes.
3. If the chromatic number of a graph is small, does this imply the existence of a large induced $\overline{K^r}$? If so, how large?
- 4.⁺ Choose a well-ordering of \mathbb{R} , and compare it with the natural ordering. Use the fact that countable unions of countable sets are countable.
- 5.⁺ Suppose there are many chords xy , with $x <_T y$ say, whose paths xTy meet pairwise in at least one edge. Find either a large set of such vertices x whose partner vertices y coincide, or a vertex in T with many incomparable vertices y above it, or a long ascending path in T whose maximal vertices t_y on xTy are distinct for many y . Then find a long sequence $x_1 \leq \dots \leq x_n$ of vertices x corresponding to these y , and show that the union of the paths x_iTy_i together with the chords x_iy_i contains many edge-disjoint cycles.
- 6.⁺ The first and second question are easy. To prove the theorem of Erdős and Szekeres, use induction on k for fixed ℓ , and consider in the induction step the last elements of increasing subsequences of length k . Alternatively, apply Dilworth's Theorem.
7. Use the fact that $n \geq 4$ points span a convex polygon if and only if every four of them do.
8. Translate the given k -partition of $\{1, 2, \dots, n\}$ into a k -colouring of the edges of K^n .
9. (i) is easy. For (ii) use the existence of $R(2, k, 3)$.
10. Begin by finding infinitely many sets whose pairwise intersections all have the same size.
11. The exercise offers more information than you need. Consult Chapter 7.2 to see what is relevant.
12. Imitate the proof of Proposition 9.2.1.
13. The lower bound is easy. Given a colouring for the upper bound, consider a vertex and the neighbours joined to it by suitably coloured edges.

- 14.− Given H_1 and H_2 , construct a graph H for which the G of Theorem 9.3.1 satisfies (*).
15. $G[U \rightarrow H]$.
16. Show inductively for $k = 0, \dots, m$ that $\omega(G^k) = \omega(H)$.
- 17.− How exactly does Proposition 9.4.1 fail if we delete K^r from the statement?
18. As an example, prove that Theorem 9.4.5 (ii) is equivalent to Proposition 9.4.2. The other three equivalences are very similar.

Hints for Chapter 10

1. Induction.
2. Consider the union of two colour classes.
3. Induction on k with n fixed; for the induction step consider \overline{G} .
- 4.− What do k -connected graphs look like that satisfy $\chi(G) \geq |G|/k$ but not $\alpha(G) \leq k$?
5. Note that subdividing the edges at a vertex of odd degree is a useful trick to produce non-hamiltonian graphs. To find an example for (ii), apply this trick to a small but highly connected graph.
6. How high can the connectivity of a planar graph be?
- 7.− Recall the definition of a hamiltonian sequence.
- 8.− On which kind of vertices does the Chvátal condition come to bear? To check the validity of the condition for G , first find such a vertex.
9. Consider a k -separator in G^2 . Where do its vertices send their G -edges?
10. Theorem 10.2.1.
11. How does an arbitrary connected graph differ from the kind of graph whose square contains a Hamilton cycle by Fleischner's theorem? How could this difference obstruct the existence of a Hamilton cycle?
- 12.+ In the induction step consider a minimal cut.
- 13.+ How can a Hamilton path $P \in \mathcal{H}$ be modified into another? In how many ways? What has this got to do with the degree in G of the last vertex of P ?

Hints for Chapter 11

- 1.− Consider a fixed choice of m edges on $\{0, 1, \dots, n\}$. What is the probability that $G \in \mathcal{G}(n, p)$ has precisely this edge set?
2. Consider the appropriate indicator random variables, as in the proof of Lemma 11.1.5.
3. Consider the appropriate indicator random variables.
4. Erdős.

5. What would be the measure of the set $\{G\}$ for a fixed G ?
6. Consider the complementary properties.
- 7.⁻ $\mathcal{P}_{2,1}$.
8. Apply Lemma 11.3.2.
9. Induction on $|H|$ with the aid of Exercise 6.
10. Imitate the proof of Lemma 11.2.1.
11. Imitate the proof of Proposition 11.3.1. To bound the probabilities involved, use the inequality $1 - x \leq e^{-x}$ as in the proof of Lemma 11.2.1.
- 12.⁺ (i) Calculate the expected number of isolated vertices, and apply Lemma 11.4.2 as in the proof of Theorem 11.4.3.
(ii) Linearity.
- 13.⁺ Chapter 7.2, the proof of Erdős's theorem, and a bit of Chebyshev.
14. For the first problem modify an increasing property slightly, so that it ceases to be increasing but keeps its threshold function. For the second, look for an increasing property whose probability does not really depend on p .
- 15.⁻ Permutations of $V(H)$.
- 16.⁻ This is a result from the text in disguise.
- 17.⁻ Balance.
18. For $p/t \rightarrow 0$ apply Lemmas 11.1.4 and 11.1.5. For $p/t \rightarrow \infty$ apply Corollary 11.4.4.
19. There are only finitely many trees of order k .
- 20.⁺ Show first that no such threshold function $t = t(n)$ can tend to zero as $n \rightarrow \infty$. Then use Exercise 11.
- 21.⁺ Examine the various steps in the proof of Theorem 11.4.3, identify the two points where it now fails, and repair them. While the first part requires a slightly different tack as a consequence, the second adapts more mechanically.

Hints for Chapter 12

- 1.⁻ Antisymmetry.
2. For the backward implication, assume first that A has an infinite antichain; this case is easier. The proof for other case is not quite as obvious but similar; note that $A = \mathbb{Z}$ is not a counterexample.
3. To prove Proposition 12.1.1, consider an infinite sequence in which every strictly decreasing subsequence is finite. How does the last element of a maximal decreasing subsequence compare with the elements that come after it? For Corollary 12.1.2, start by proving that at least one element forms a good pair with infinitely many later elements.

4. An obvious approach is to try to imitate the proof of Lemma 12.1.3 for \leq' ; if it fails, what is the reason? Alternatively, you might try to modify the injective map produced by Lemma 12.1.3 into an order-preserving one, without losing the property of $a \leq f(a)$ for all a .
- 5.⁻ This is an exercise in precision: ‘easy to see’ is not a proof. . .
6. The trees in any bad sequence must get arbitrarily large. We are thus looking for trees T, T' such that $|T| < |T'|$ but $T \not\leq T'$. Consider some simple examples, and iterate one to a bad sequence.
7. Does the original proof ever map the root of a tree to an ordinary vertex of another tree?
8. Can you extend a given graph G to another graph from which G can be obtained by deletion but not by contraction? Can you iterate this to build an infinite antichain?
- 9.⁺ Can the graphs G in a bad sequence have arbitrarily many independent edges? If not, they have bounded-size subsets of vertices that cover all their edges. (Why?) Consider a subsequence where these vertex sets all induce the same graph, and find a good subsequence therein.
- 10.⁺ When we try to embed a graph TG in another graph H , the branch vertices of the TG can be mapped only to vertices of at least the same degree. Extend a suitable graph G to a similar graph H that does not contain G as a topological minor because these vertices are inconveniently positioned. Then iterate this example to obtain an infinite antichain.
- 11.⁺ It is. One possible proof uses normal spanning trees with labels, and imitates the proof of Kruskal’s theorem.
- 12.⁻ The point about the ‘subtrees’ is that they are connected. Recall our convention that connected graphs are non-empty.
- 13.⁻ Start with any tree-decomposition of least width and modify it in steps.
14. Why are there no cycles of tree-width 1?
15. For the forward implication, apply Corollary 1.5.2. For the converse, use induction on n .
16. To prove (T2), consider the edge e of Figure 12.3.1. Checking (T3) is easy.
17. For the first question, recall Proposition 12.3.6. For the second, try to modify a tree-decomposition of G into one of the TG without increasing its width.
- 18.⁺ Use a normal spanning tree T as the decomposition tree, and let t_1, \dots, t_n be an enumeration of $V(T)$ such that t_1 is the root and all the sets $\{t_1, \dots, t_i\}$ are connected in T . Define the parts V_t inductively for $t = t_1, \dots, t_n$ so as to satisfy the condition in Exercise 15.
19. For (i), translate the compatibility condition to a similar condition on the components of $T - e$ for the two choices of e . For (ii), either find an ingenious way to define the V_t directly, or apply induction on $|\mathcal{S}|$ and delete from \mathcal{S} a separation $\{A, B\}$ with A minimal. In the tree-decomposition corresponding to $\mathcal{S} \setminus \{\{A, B\}\}$, find the part to which

the new part should be joined by orienting the tree edges as in the proof of Lemma 12.3.4.

- 20.⁺ For the first statement, let $H = H_t$ be a torso that is not 3-connected. Show that there exists a cycle $C = v_1 \dots v_k v_1$ with $V(C) \subseteq V(H)$ (but not necessarily $C \subseteq H$) such that, for all $u, v, x, y \in V(C)$, the vertices u and v separate x from y in C if and only if they do so in H . Choose C maximal with respect to subdivision, and show that $H = C$. For the second statement, build the graph up inductively from the torsos of its tree-decomposition, chosen in an order that keeps the partial decomposition tree connected.
21. Modify the proof given in the text that the $k \times k$ grid has tree-width at least $k - 1$.
22. Existence was shown in Theorem 12.3.9; the task is to show uniqueness.
- 23.⁺ Work out an explicit description of the sets W'_t similar to the definition of the W_t , and compare the two.
- 24.⁻ Induction.
25. Induction.
26. Use a result from Chapter 7.3. And don't despair at a subgraph of W !
- 27.⁺ Show that the parts are precisely the maximal irreducible induced subgraphs of G .
28. Exercise 12.
29. For the forward implication, interpret the subpaths of the decomposition path as intervals. Which subpath corresponds naturally to a given vertex of G ?
30. Follow the proof of Corollary 12.3.12.
- 31.⁺ They do. To prove it, show first that every connected graph G contains a path whose deletion decreases the path-width of G . Then apply induction on a suitable set of trees, deleting a suitable path in the induction step.
- 32.⁻ Compare $\mathcal{K}_{\mathcal{P}}$ with its analogue for the stronger notion.
33. To answer the first part, construct for each forbidden minor X a finite set of graphs whose exclusion as topological minors is equivalent to forbidding X as a minor. For the second part you may use Exercise 10.
- 34.⁻ Find the required paths one by one.
- 35.⁺ One direction is just a weakening of Lemma 12.4.5. For the other, imitate the proof of Lemma 12.3.4.
- 36.⁺ Let X be an externally ℓ -connected set of h vertices in a graph G , where h and ℓ are large. Consider a small separator S in G : clearly, most of X will lie in the same component of $G - S$. Try to make these 'large' components, perhaps together with their separators S , into the desired connected vertex sets.
37. A tangle of order k is a way of 'directing' the separations of order $< k$. Direct them towards the set that Exercise 35 provides as a 'certificate' for large tree-width.

38. How much harder does it get to cover all the MX in G when \mathcal{X} and the graphs $X \in \mathcal{X}$ get larger? How does the problem change if we replace \mathcal{X} by the set of its minor-minimal elements?
- 39.⁺ Let S be a surface in which H can be embedded. You may use the fact that the number of copies of H that can be disjointly embedded in S is bounded by some number $n \in \mathbb{N}$. To show that f cannot be defined for $k > n$, consider a candidate $\ell \in \mathbb{N}$ for $f(k)$ and extend a fixed drawing of H on S to a graph H' on S that, after deleting any ℓ vertices, still has an H minor.
- 40.⁺ Find a counterexample.
- 41.⁺ For an example showing that non-trivial tree-decompositions are necessary, use Exercise 31 and the fact that no surface can accommodate unboundedly many disjoint copies of K^5 . For the remaining examples, work with modifications of large grids or grid-like graphs on other surfaces than the sphere.
42. Consult Chapter 7.2 for substructures to be found in graphs of large chromatic number.
43. K^5 .
44. Derive the minor theorem first for connected graphs.
45. Use the separation properties of normal spanning trees proved in Chapter 1.5. If desired, you may use any exercise from Chapter 8.
46. Choose suitable rays in H as branch sets and new edges to join them.
47. For the first question, consider in the $\mathbb{Z} \times \mathbb{Z}$ grid concentric cycles and paths between them, and use the fact that the $\mathbb{Z} \times \mathbb{N}$ grid is planar.
- 48.⁺ The proof of the forward implication differs from the finite case in that we now have to construct the decomposition tree together with the parts. Try to do this inductively, starting with a maximal complete subgraph H as the first part. To extend the decomposition into a component C of $G - H$, consider a vertex in C with as many neighbours in H as possible, and show that these include all the neighbours of C in H .
49. For (i), assume that every finite subgraph of G has a chordal supergraph of clique number at most k , and show that so does G . For (ii), add edges to make G edge-maximal with the property that every finite subgraph has tree-width at most k . Show that this supergraph of G must be chordal.
50. Planarity. You may use any exercise in Chapter 8.

Index

Page numbers in italics refer to definitions; in the case of author names, they refer to theorems due to that author. The alphabetical order ignores letters that stand as variables; for example, ‘ k -chromatic’ is listed under the letter *c*.

- above, *15*
- abstract
 - dual, *105–106*, *108*
 - graph, *3*, *83*, *86*, *92*, *302*
- acyclic, *13–14*, *48*, *134*
- adhesion, *340*, *341*
- adjacency matrix, *28*, *32*
- adjacent, *3*
- Aharoni, R., *217*, *223*, *225*, *226*, *245*, *247*, *248*
- Ahuja, R.K., *161*
- algebraic
 - colouring theory, *137*
 - flow theory, *144–159*, *161*
 - graph theory, *23–28*, *32*
 - planarity criteria, *101–102*
- algorithmic graph theory, *161*, *349*, *355–356*
- almost, *302*, *312–313*
- Alon, N., *10*, *32*, *122*, *137–138*, *314*
- alternating
 - path, *34*, *224*
 - walk, *64*
- Andreae, Th., *207*, *245*, *246*
- antichain, *51*, *53*, *241*, *316*, *388*, *389*
- antihole, *138*
- apex vertices, *340*, *353*
- Appel, K., *137*
- arboricity, *46–49*, *115*, *190*, *235*, *250*
- arc, *84*, *229*, *243*, *247*, *248*, *361*, *385*
 - component, *229*, *243*
 - connected, *229*, *243*, *248*
- Archdeacon, D., *355*
- Arnborg, S., *355*
- articulation point, see *cutvertex*
- at, *2*
- augmenting path
 - for matching, *34*, *51*, *224*, *241*, *371*
 - for network flow, *143*, *160*
- automorphism, *3*, *31*, *215*, *239*, *374*
- average degree, *5*
 - of bipartite planar graph, *376*
- bounded, *273*
- and choice number, *122*
- and chromatic number, *117*, *122*, *169*, *172*, *190*
- and connectivity, *12*
- forcing minors, *163*, *170–171*, *191*, *192–194*
- forcing topological minors, *70*, *169–170*
- and girth, *8*, *9–10*, *301*
- and list colouring, *122*
- and minimum degree, *5–6*
- and number of edges, *5*
- and Ramsey numbers, *273*
- and regularity lemma, *176*, *191*
- back-and-forth technique, *213–214*, *383*
- bad sequence, *316*, *354*

- balanced, 308
- Bauer, 291
- Behzad, M., 138
- Bellenbaum, P., 355
- below, 15
- Berge, C., 128
- Berger, E., 217, 247
- between, 6, 84
- Biggs, N.L., 32
- binary tree, 203, 238
- bipartite graphs, 17–18, 31, 107, 111, 127
 - edge colouring of, 119, 135, 136
 - flow number of cubic, 150
 - forced as subgraph, 169, 183
 - list-chromatic index of, 125–126, 138
 - matching in, 34–39, 222–224
 - in Ramsey theory, 263–264, 272
- Birkhoff, G.D., 137
- block, 55, 108, 372
 - graph, 56, 78, 372
- Böhme, T., 81, 193
- Bollobás, B., 54, 80, 192, 193, 245, 272, 291, 304, 305, 313, 314, 356
- bond, 25, 31, 56, 104–106, 110, 238
 - cycle duality, 104–106, 152–154
 - space, see *cut space*
- Bondy, J.A., 291
- boundary
 - circle, 361
 - of a face, 88–90, 107, 363
 - of a wave, 218
- bounded subset of \mathbb{R}^2 , 86, 361
- bounded graph conjecture, 238, 239, 244–245
- bramble, 322–324, 351, 353, 355
 - number, 324
 - order of, 322
- branch
 - set, 19
 - in tree-decomposition, 325
 - vertex, 20
- Brandt, S., 192
- bridge, 11, 41, 141, 151, 156–157
 - to bridge, 281
- Broersma, 291
- Brooks, R.L., 115, 134
 - theorem, 115, 137
 - list colouring version, 137
- Bruhn, H., 110, 247, 248, 278, 291
- Burr, S.A., 272
- function, 141
- cardinality, 357
- Catlin, P.A., 193
- Cayley, A., 137, 313
- central
 - face in grid, 342
 - vertex, 9, 342, 369
- centre, 17
- certificate, 126, 341, 356, 390
- chain, 15, 51, 53, 241, 358, 360
- Chebyshev inequality, 308, 388
- Cherlin, G., 246
- choice number, 121
 - and average degree, 122
 - of bipartite planar graphs, 135
 - of planar graphs, 122
- k -choosable, 121
- chord, 8
- chordal, 127–128, 136, 326, 352, 391
 - supergraph, 391
- k -chromatic, 111, 134
- chromatic index, 112, 119
 - of bipartite graphs, 119
 - vs. list-chromatic index, 121, 124
 - and maximum degree, 119–121
- chromatic number, 111, 134, 155, 201, 244, 353
 - and K^r -subgraphs, 116–117, 126, 226
 - of almost all graphs, 304
 - and average degree, 117, 122, 169, 172, 190
 - vs. choice number, 121
 - and colouring number, 115
 - and connectivity, 116–117
 - constructions, 117–118, 134, 137
 - in extremal graph theory, 168
 - and flow number, 155
 - forcing minors, 172–175, 190, 191, 193–194
 - forcing short cycles, 117, 301
 - forcing subgraphs, 116–117, 238, 271
 - forcing a triangle, 135, 271
 - and girth, 117, 137, 175, 301
 - as a global phenomenon, 117, 126
 - and maximum degree, 115
 - and minimum degree, 115, 116
 - and number of edges, 114
- chromatic polynomial, 134, 162
- Chudnovsky, M., 128, 138
- Chvátal, V., 256, 278, 279, 291
- circle
 - boundary circle, 361
 - in graph with ends, 106, 230, 231, 361
- Cameron, P.J., 246
- capacity, 142

- one/two-sided, 362
- in surface, 348, 361, 362, 365
- unit circle S^1 , 361
- circuit, 23, 231, 242
- circulation, 140–141, 153, 162
- circumference, 8, 351
 - and connectivity, 79, 276
 - and minimum degree, 8
- class 1 vs. class 2, 121
- classification of surfaces, 361–362
- clique number, 126–133, 263, 326
 - of a random graph, 296
 - threshold function, 312
- closed
 - under addition, 144, 232
 - under infinite sums, 235
 - under isomorphism, 3, 302, 327
 - wrt. minors, 135, 160, 245, 327, 341, 342, 349, 352
 - wrt. subgraphs, 126, 135
 - wrt. supergraphs, 126, 305
 - up or down, in tree-order, 15
 - walk, 10, 22
- closure (of a set), 227
- cocycle, see *cut*
- k -colourable, 111, 121, 201, 325
- colour class, 111
- colour-critical, see *critically k -chromatic*
- colouring, 111–138, 173, 201
 - algorithms, 114, 133
 - and flows, 152–155
 - number, 114, 134, 135, 245
 - plane graphs, 112–113, 152–155
 - in Ramsey theory, 253
 - total, 135, 138
- 3-colour theorem, see *three colour thm.*
- 4-colour theorem, see *four colour thm.*
- 5-colour theorem, see *five colour thm.*
- comb, 196, 242
 - modified, 240
 - star-comb lemma, 204
- combinatorial
 - isomorphism, 93, 94, 107, 108
 - set theory, 250, 272
- Comfort, W.W., 250
- compactness, 201, 227, 229, 242
 - proof technique, 200, 235–237, 238, 245
- comparability graph, 127, 136
- compatible separations, 351
- complement
 - of a bipartite graph, 127, 135
 - of a graph, 4
 - and perfection, 129, 376
- of a property, 327, 341
- complete
 - bipartite graph, 17
 - graph, 3, 150
 - infinite graph, 197, 341
 - matching, see *1-factor*
 - minor, 97, 101, 169–175, 190, 191, 193–194, 340–341, 347–348
 - multipartite graph, 17, 167
 - part of path-decomposition, 352
 - part of tree-decomposition, 326
 - r -partite graph, 17
 - separator, 325, 352
 - subgraph, 117, 126–127, 163–167, 296, 312, 321
 - topological minor, 67–70, 81, 97, 101, 109, 169–170, 172, 175, 190, 194
- complexity theory, 127, 341, 356
- component, 11, 229, 361
- connected, 10
 - arc-connected, 229, 243, 248
 - 2-connected graphs, 55–57, 78, 89, 94, 270, 281
 - 3-connected graphs, 57–62, 78, 89, 96, 97, 102, 269, 270
 - 4-connected graphs, 108, 270, 278
 - k -connected, 11, 12, 67, 79
 - externally, 329, 352
 - infinitely connected, 197, 237, 244
 - minimally connected, 14
 - minimally k -connected, 80
 - semiconnected, 235–236
 - topologically, 229
 - and vertex enumeration, 10, 14
- connectedness, 10, 14
- connectivity, 11, 10–13, 55–81
 - and average degree, 12
 - and chromatic number, 116–117
 - and circumference, 79
 - and edge-connectivity, 12
 - external, 325, 329, 352, 353, 390
 - and girth, 237, 301
 - and Hamilton cycles, 277–278
 - in infinite graphs, 216–226
 - forcing minors, 354
 - and linkability, 70–71, 80, 81
 - and minimum degree, 12, 249
 - and plane duality, 108
 - and plane representation, 96
 - and Ramsey properties, 268–270
 - of a random graph, 303
 - via spanning trees, 46, 54
- k -constructible, 117–118, 134, 137
- contains, 3

- continuum many, 357
- contraction, 18–21
 - and 3-connectedness, 58–59
 - and minors, 18–21
 - in multigraphs, 28–30, 160
 - and tree-width, 320, 321
- convex
 - drawing, 99, 107, 109, 386
 - polygon, 271
- core, 376
- Corneil, D.G., 355
- Cornuejols, G., 138
- countable
 - graph, 2
 - set, 357
- countably infinite, 357
- cover
 - by antichains, 53
 - of a bramble, 322
 - by chains, 51
 - by edges, 136
 - by paths, 49–51, 223
 - by trees, 49, 106, 250
 - by vertices, 33, 34–35, 44–46, 322, 338
- critical, 134
- critically k -chromatic, 134, 375, 380
- crosscap, 362, 364
- cross-edges, 24, 46, 235
- crosses in grid, 322
- crown, 269–270
- cube
 - d -dimensional, 30, 313
 - of a graph, G^3 , 290
- cubic graph, 5
 - connectivity of, 79
 - 1-factor in, 41, 52
 - flow number of, 150, 151, 157, 161, 162
 - multigraph, 44, 52, 157, 282
- cuff, 339
- Curran, S., 54
- cut, 24
 - capacity of, 142, 143
 - cycle duality, 104–106, 152–154
 - edge, see *bridge*
 - even/odd, 233, 243, 244, 249
 - flow across, 141
 - fundamental, 26, 32, 231, 243
 - minimal, 25, 31, 56, 104
 - in network, 142
 - space, 25–28, 31, 32, 101, 105, 249
- cutvertex, 11, 55–56
- cycle, 7–8
 - bond duality, 104–106, 152–154
 - directed, 134, 135
 - disjoint cycles, 44–45
 - double cover conjecture, 157, 160
 - edge-disjoint cycles, 190, 240, 271
 - expected number, 298
 - facial, 101
 - fundamental, 26, 32, 382
 - Hamilton, 160, 275–291
 - infinite, 278, 289
 - induced, 8, 23, 59, 89, 102, 127, 128, 243, 376, 380, 385
 - infinite, 106, 230–231, 249, 278
 - length, 8
 - long, 8, 30, 79, 134
 - in multigraphs, 29
 - non-separating, 59, 89, 102, 243, 385
 - odd, 17, 115, 128, 370, 376
 - with orientation, 152–154
 - short, 10, 117, 171–172, 299–301
 - space, 23–28, 31, 32, 59–62, 101–102, 105, 107, 109, 232–235, 243, 244, 248, 249, 374
 - topological, 232–235, 248, 249
 - threshold function, 311, 313
- cyclomatic number, 23
- cylinder, 362
- Czipszer, J., 249
- Dean, N., 291
- de Bruijn, N.G., 201, 245
- degeneracy, see *colouring number*
- degree, 5
 - of an end, 204, 229, 231, 248
 - at a loop, 29
 - sequence, 278
- deletion, 4
- Δ -system, 271
- dense
 - graphs, 164, 167
 - linear order, 241
- density
 - edge density, 164
 - of pair of vertex sets, 176
 - upper density, 189
- depth-first search tree, 16, 31
- Deuber, W., 258, 273
- diameter, 8–9, 312
 - and girth, 8
 - and radius, 9
- Diestel, R., 110, 193, 216, 228, 233, 235, 244–250, 291, 340, 341, 355, 356
- difference of graphs, 4, 86

- digon, see *double edge*
- digraph, see *directed graph*
- Dilworth, R.P., 51, 53, 241, 372, 386
- Dirac, G.A., 194, 276
- directed
 - cycle, 134, 135
 - edge, 28
 - graph, 28, 49–50, 124, 135, 246, 376
 - path, 49, 134, 375, 376
- direction, 140
- disc, 361
- disconnected, 10
- disjoint graphs, 3
- dispersed, 239
- distance, 8
- dominated, 238, 249
- double
 - counting, 91, 109, 130–131, 298, 309
 - edge, 29, 103
 - ray, 196, 240, 250, 291
 - wheel, 269–270
- down (-closure), 15
- drawing, 2, 83, 92–96, 381
 - convex, 99, 109
 - straight-line, 99, 107
- dual
 - abstract, 105–106, 108
 - and connectivity, 108
 - plane, 103–105, 108
- duality
 - cycles and bonds, 26–28, 104–106, 152
 - flows and colourings, 152–155, 378
 - for infinite graphs, 106, 109, 110
 - of plane multigraphs, 103–106
 - tree-decompositions and brambles, 322
- duplicating a vertex, 129, 166
- edge, 2
 - crossing a partition, 24
 - directed, 28
 - double, 29
 - of a multigraph, 28
 - plane, 86
 - space, 23
 - topological, 226
 - X–Y edge, 2
- edge-chromatic number, see *chromatic index*
- edge colouring, 112, 119–121, 253, 259
 - and flow number, 151
 - and matchings, 135
- ℓ -edge-connected, 12
- edge-connectivity, 12, 46, 67, 79, 134, 150, 197
- edge contraction, 18
 - and 3-connectedness, 58
 - vs. minors, 19
 - in multigraph, 29
- edge cover, 136
- edge density, 5, 6, 164
 - and average degree, 5
 - forcing minors, 170
 - forcing path linkages, 71–77
 - forcing subgraphs, 164–169
 - forcing topological minors, 70, 169
 - and regularity lemma, 176, 191
- edge-disjoint spanning trees, 46–49, 52, 197
- edge-maximal, 4
 - vs. extremal, 165, 173
 - without MK^5 , 174
 - without $TK_{3,3}$, 191
 - without TK^4 , 173
 - without TK^5 , $TK_{3,3}$, 100
- edge space, 23, 31, 101, 232
- Edmonds, J., 53, 225, 356
- embedding
 - of bipartite graphs, 263–265
 - of graphs, 21
 - k -near embedding, 340
 - in the plane, 92, 95–110
 - in S^2 , 85–86, 93
 - self-embedding, 349
 - in surface, 91, 109, 341–349, 353, 356, 363
- empty graph, 2, 11
- end
 - degree, 204, 229, 231, 248
 - in subspaces, 229, 231, 248–249
 - of edge, 2, 28
 - faithful spanning tree, 242
 - of graph, 49, 106, 195, 202–203, 204–212, 226–244, 248–249
 - of path, 6
 - space, 226–237, 242
 - thick/thin, 208–212, 238
 - of topological space, 242
- endpoints of arc, 84, 229
- endvertex, 2, 28
 - terminal vertex, 28
- enumeration, 357
- equivalence
 - in definition of an end, 202, 242
 - of graph invariants, 190
 - of graph properties, 270

- of planar embeddings, 92–96, 106, 107
- of points in topological space, 84, 361
- in quasi-order, 350
- Erdős, P., 45, 53, 117, 137, 167, 169, 185, 192, 193, 194, 201, 213, 216, 217, 244, 245, 246–247, 249, 250, 258, 271, 272, 273, 277, 291, 293–294, 296, 299–301, 306, 308, 314, 387
- Erdős-Menger conjecture, 217, 247
- Erdős-Pósa property, 44, 52, 338–339, 353
- Erdős-Pósa theorem, 45, 53
 - edge version, 190, 271
 - generalization, 338–339
- Erdős-Sós conjecture, 169, 189–190, 193
- Erdős-Stone theorem, 164, 167–168, 186–187, 193
- Euler, L., 22, 32, 91
 - characteristic, 363
 - formula, 91–92, 106, 363, 376
 - genus, 343, 363–366
 - tour, 22, 244, 378, 385
- Eulerian graph, 22
 - infinite, 233, 244, 248, 249–250
- even
 - degree, 22, 39
 - graph, 150, 151, 161, 248
- event, 295
- evolution of random graphs, 305, 313, 314
- exceptional set, 176
- excluded minors, see *forbidden minors*
- existence proof, probabilistic, 137, 293, 297, 299–301
- expanding a vertex, 129
- expectation, 297–298, 307
- exterior face, see *outer face*
- external connectivity, 329, 352, 353
- extremal
 - bipartite graph, 189
 - vs. edge-maximal, 164–165, 173
 - graph theory, 163–194, 248–249
 - graph, 164–166
 - without MK^5 , 174
 - without $TK_{3,3}$, 191
 - without TK^4 , 173
- face, 86, 363
 - central face, 342
 - of hexagonal grid, 342
- facial cycle, 101
- factor, 33
 - 1-factor, 33–43, 52, 216–226, 238, 241
 - 1-factor theorem, 39, 41, 52, 53, 80, 81, 225, 247
 - 2-factor, 39
 - k -factor, 33
- factor-critical, 41, 225, 242, 371, 384
- Fajtlowicz, S., 193
- fan, 66, 238
 - version of Menger's theorem, 66, 238
- finite
 - adhesion, 340, 341
 - graph, 2
 - set, 357
 - tree-width, 341
- finite intersection property, 201
- first order sentence, 303, 314
- first point on frontier, 84
- five colour theorem, 112, 137, 157
 - list version, 122, 138
- five-flow conjecture, 156, 157, 162
- Fleischner, H., 281, 289, 291, 387
- flow, 139–162, 141–142
 - 2-flow, 149
 - 3-flow, 150, 157, 161
 - 4-flow, 150–151, 156–157, 160, 161, 162
 - 6-flow theorem, 157–159, 161, 162
 - k -flow, 147–151, 156–159, 160, 161, 162
 - H -flow, 144–149, 160
 - colouring duality, 152–155, 378
 - conjectures, 156–157, 161, 162
 - group-valued, 144–149, 160, 161–162
 - integral, 142, 144
 - network flow, 141–144, 160, 161, 378
 - number, 147–151, 156, 160, 161
 - in plane graphs, 152–155
 - polynomial, 146, 149, 162
 - total value of, 142
- forbidden minors
 - and chromatic number, 172–175
 - expressed by, 327, 340–349
 - in infinite graphs, 216, 244, 245, 340–341
 - minimal set of, 341, 352, 355
 - planar, 328
 - and tree-width, 327–341
- forcibly hamiltonian, see *hamiltonian sequence*
- forcing
 - MK^r , 169–175, 192–194, 340, 353
 - MK^{R_0} , 341, 354
 - TK^5 , 174, 193
 - TK^r , 70, 169–170, 172, 175, 193–194

- edge-disjoint spanning trees, 46
- Hamilton cycles, 276–278, 281, 289
- high connectivity, 12
- induced trees, 169
- large chromatic number, 117–118
- linkability, 70–72, 81
- long cycles, 8, 30, 79, 134, 275–291
- long paths, 8, 30
- minor with large minimum degree, 171, 193
- short cycles, 10, 171–172, 175, 301
- subgraph, 15, 163–169, 175–194
- tree, 15, 169
- triangle, 135, 271
- Ford, L.R. Jr., 143, 161
- forest, 13, 173, 327
 - minor, 355
 - partitions, 48–49, 53, 250
 - plane, 88, 106
 - topological, 250
 - tree-width of, 327, 351
- four colour problem, 137, 193
- four colour theorem, 112, 157, 161, 172, 174, 191, 278, 290
 - history, 137
- four-flow conjecture, 156–157
- Fraïssé, R., 246
- Frank, A., 80, 161
- Freudenthal, H., 248
 - compactification, 227, 248
 - ends, 242
- Frobenius, F.G., 53
- from ... to, 6
- frontier, 84, 361
- Fulkerson, D.R., 122, 143, 161
- fundamental
 - circuit, 231, 233, 243
 - cocycle, 26, 32
 - cut, 26, 32, 231, 243
 - cycle, 26, 32
- Gale, D., 38
- Gallai, T., 32, 43, 50, 52, 53, 54, 81, 192, 238, 249
- Gallai-Edmonds matching theorem, 41–43, 53, 225, 247
- Galvin, F., 125, 138
- Gasparian, G.S., 129, 138
- Geelen, J., 356
- generated, 233
- genus
 - and colouring, 137
 - Euler genus, 343, 363–366
 - of a graph, 106, 353
 - orientable, 353
 - of a surface, 348
- geometric dual, see *plane dual*
- Georgakopoulos, A., 248
- Gibbons, A., 161
- Gilmore, P.C., 136
- girth, 8
 - and average degree, 9–10, 301
 - and chromatic number, 117, 137, 299–301
 - and connectivity, 81, 237, 301
 - and diameter, 8
 - and minimum degree, 8, 10, 30, 171, 301
 - and minors, 170–172, 191, 193
 - and planarity, 106, 237
 - and topological minors, 172, 175
- Godsil, C., 32
- Golumbic, M.C., 138
- good
 - characterization, 341, 356
 - pair, 316, 347
 - sequence, 316
- Gorbunov, K.Yu., 355
- Göring, F., 81
- Graham, R.L., 272
- graph, 2–4, 28, 30
 - homogeneous, 215, 240, 246
 - invariant, 3, 30, 190, 297
 - minor theorem, 315, 341–348, 342, 349, 354, 355
 - for trees, 317–318
 - partition, 48
 - plane, 86–92, 103–106, 112–113, 122–124, 152–155
 - process, 314
 - property, 3, 212, 270, 302, 312, 327, 342, 356
 - simple, 30
 - universal, 212–216, 213, 240, 246
- graphic sequence, see *degree sequence*
- graph-theoretical isomorphism, 93–94
- greedy algorithm, 114, 124, 133
- grid, 107, 208, 322
 - canonical subgrid, 342
 - hexagonal grid, 208, 209, 342–346
 - minor, 240, 324, 328–338, 354
 - theorem, 328
 - tree-width of, 324, 351, 354
- Grötzsch, H., 113, 137, 157, 161
- group-valued flow, 144–149, 160, 161–162
- Grünwald, T., see *Gallai*
- Gusfield, D., 53

- Guthrie, F., 137
 Gyárfás, A., 169, 190, 194
- Hadwiger, H., 172, 193
 conjecture, 172–175, 191, 193
- Hajnal, A., 244, 245, 249, 250, 258, 272, 273
- Hajós, G., 118, 137, 175
 conjecture, 175, 193
 construction, 117–118
- Haken, W., 137
- Halin, R., 80, 206, 208, 244, 245–246, 354–355, 356
- Hall, P., 36, 51, 53, 224
- Hamilton, W.R., 290
- Hamilton circle, 278, 289, 291
- Hamilton cycle, 275–291
 in G^2 , 281–289
 in G^3 , 290
 in almost all graphs, 305
 and degree sequence, 278–281, 289
 and the four colour theorem, 278
 and 4-flows, 160, 278
 in infinite graph, see *Hamilton circle*
 and minimum degree, 276
 in planar graphs, 278
 power of, 289
 sufficient conditions, 275–281
- Hamilton path, 275, 280–281, 289, 290
- hamiltonian
 graph, 275
 sequence, 279
- handle, 362, 364
- Harant, J., 81
- head, see *terminal vertex*
- Heawood, P.J., 137, 161
- Heesch, H., 137
- height, 15
- hexagonal grid, 208, 209, 342–346
- Higman, D.G., 316, 354
- Hoffman, A.J., 136
- hole, 138
- Holz, M., 247
- homogeneous graphs, 215, 240, 246
- Hoory, S., 10, 32
- Huck, A., 244
- hypergraph, 28
- incidence, 2
 encoding of planar embedding, see *combinatorial isomorphism*
 map, 29
 matrix, 27
- incident, 2, 88
- incomparability graph, 242
- increasing property, 305, 313
- independence number, 126–133
 and connectivity, 276–277
 and covers, 50, 52
 and Hamilton cycles, 276–277
 and long cycles, 134
 and perfection, 132
 of random graph, 296, 312
- independent
 edges, 3, 33–43, 52
 events, 295
 paths, 7, 66–67, 677–69, 370
 vertices, 3, 50, 124, 296
- indicator random variable, 298, 387
- induced subgraph, 3–4, 68, 126, 128, 132, 376
 of almost all graphs, 302, 313
 cycle, 8, 23, 31, 59, 89, 102, 127, 128, 249, 376, 380, 385
 of all imperfect graphs, 129, 135
 of all large connected graphs, 268
 in Ramsey theory, 252, 258–268, 271
 in random graph, 296, 313
 tree, 169, 190
- induction
 transfinite, 198–199, 359
 Zorn's Lemma, 198, 237, 360
- inductive ordering, 199
- infinite
 graphs, 2, 19, 31, 51, 110, 189, 195–250, 253, 278, 289, 291, 305–306, 340–341, 349, 354, 356
 sequence of steps, 197, 206
 set, 357
 basic properties, 197–198
- infinitely connected, 197, 237, 244
- infinity lemma, 200, 245, 383
- initial
 segment, 358
 vertex, 28
- inner
 face, 86
 point, 226
 vertex, 6
- integral
 flow, 142, 144
 function, 142
- interior
 of an arc, $8\frac{1}{2}$
 of a path, \hat{P} , 6–7
- internally disjoint, see *independent*
- intersection, 3

- graph, 352
- interval graph, 127, 136, 352
- into, 319
- invariant, 3
- irreducible graph, 352
- Irving, R.W., 53
- isolated vertex, 5, 313
- isomorphic, 3
- isomorphism, 3
 - of plane graphs, 92–96
- isthmus, see *bridge*
- Itai, A., 54
- Jaeger, F., 162
- Janson, S., 313
- Jensen, T.R., 136, 162, 355
- Johnson, D., 356
- join, 2
- Jónsson, B., 246
- Jordan, C., 84, 86
- Jordan Curve Theorem, 84, 109
- Jung, H.A., 70, 194, 205, 239, 245
- Kahn, J., 138
- Karóński, M., 314
- Kawarabayashi, K., 193
- Kelmans, A.K., 102, 109–110
- Kempe, A.B., 137, 290
- kernel
 - of directed graph, 124, 135
 - of incidence matrix, 27
- Kirchhoff's law, 139, 140
- Klein four-group, 151
- Kleitman, D.J., 137
- knotless graph, 349
- knot theory, 162
- Kochol, M., 149, 162
- Kohayakawa, Y., 194
- Kollár, J., 192
- Komlós, J., 192, 194, 272, 289, 291
- König, D., 35, 53, 119, 200, 245
 - duality theorem, 35, 49, 51, 52, 63, 127, 136, 223
 - infinity lemma, 200, 245
- Königsberg bridges, 21
- Korman, V., 226
- Kostochka, A.V., 170, 192, 273
- Kriesell, 53
- Kruskal, J.A., 317, 354, 389
- Kühn, D., 81, 172, 175, 193, 194, 216, 233, 246–250
- Kuratowski, C., 96–101, 109, 238, 249, 356
 - theorem for higher surfaces, 342
 - type characterization, 107, 270, 341–342, 355–356
- Kuratowski set
 - of graphs, 341–342, 355
 - of graph properties, 270
- Lachlan, A.H., 215, 246
- large wave, 218
- Larman, D.G., 70
- Latin square, 135
- Laviolette, F., 250
- Leader, I.B., 245, 246
- leaf, 13, 15, 31, 204
- lean tree-decomposition, 325
- Lee, O., 54
- length
 - of a cycle, 8
 - of a path, 6, 8
 - of a walk, 10
- level, 15
- limit, 199–200, 358
 - wave, 218
- line (edge), 2
 - graph, 4, 112, 136, 191
 - segment, 84
- linear
 - algebra, 23–28, 59–61, 101–102, 132
 - decomposition, 339–340
 - programming, 161
- Linial, N., 10, 32
- linkable, 219
- linked
 - by an arc, 84
 - by a path, 6
 - k -linked, 69–77, 80, 81, 170
 - vs. k -connected, 69–71, 80, 81
 - tree-decomposition, 325
 - vertices, 6, 84
- list
 - chromatic index, 121, 124–126, 135, 138
 - chromatic number, see *choice number*
 - colouring, 121–126, 137–138
 - bipartite graphs, 124–126, 135
 - Brooks's theorem, 137
 - conjecture, 124, 135, 138
 - k -list-colourable, see *k-choosable*
- Liu, X., 138
- Lloyd, E.K., 32
- locally finite, 196, 248, 249
- logarithms, 1
- loop, 28

- Lovász, L., 53, 129, 132, 137, 138, 192
 Luczak, T., 313, 314
- MacLane, S., 101, 109–110
 Mader, W., 12, 32, 67–69, 80, 81, 170, 190, 192, 193, 355
 Magnanti, T.L., 161
 Maharry, J., 193
 Mani, P., 70
 map colouring, 111–113, 133, 136, 152
 Markov chain, 314
 Markov's inequality, 297, 301, 307, 309
 marriage theorem, 35–36, 39, 51, 53, 223–224, 238, 371
 stable, 38, 53, 126, 383
 matchable, 41, 223
 matching, 33–54
 in bipartite graphs, 34–39, 127
 and edge colouring, 135
 in general graphs, 39–43
 in infinite graphs, 222–226, 241–242, 247–248
 partial, 224, 241
 stable, 38, 51, 52, 126
 of vertex set, 33
 Máté, A., 250, 272
 matroid theory, 54, 110, 356
 max-flow min-cut theorem, 141, 143, 160, 161
 maximal, 4
 acyclic graph, 14
 element, 358, 360
 planar graph, 96, 101, 107, 109, 174, 191, 374
 plane graph, 90, 96
 wave, 218
 maximum degree, 5
 bounded, 184, 256
 and chromatic number, 115
 and chromatic index, 119–121
 and list-chromatic index, 126, 138
 and radius, 9
 and Ramsey numbers, 256–257
 and total chromatic number, 135
 Menger, K., 53, 62–67, 79, 81, 160, 206, 216–226, 241, 246–247
 theorem of, 62–67, 79, 81, 160, 206–207, 216, 217, 238, 246–247
 k -mesh, 329
 metrizable, 228, 242
 Milgram, A.N., 50, 52, 53, 54
 Milner, E.C., 245
 minimal, 4
 connected graph, 14
 k -connected graph, 80
 cut, 25, 31, 56, 104, 152
 element, 358
 non-planar graph, 107
 separator, 78
 set of forbidden minors, 341, 353, 355–356
 minimum degree, 5
 and average degree, 5
 and choice number, 121–122
 and chromatic number, 115, 116–117
 and circumference, 8
 and connectivity, 12, 80, 249
 and edge-connectivity, 12
 forcing Hamilton cycle, 276, 289
 forcing long cycles, 8
 forcing long paths, 8, 30
 forcing short cycles, 10, 171–172, 175, 301
 forcing trees, 15
 and girth, 8, 9, 10, 170–172, 193, 301
 and linkability, 71
 minor, 18–21, 20, 169–172
 $K_{3,3}$, 109, 191
 K^4 , 173, 327
 K^5 , 174, 193, 352
 K^5 and $K_{3,3}$, 96–101
 K^6 , 175
 K^7 , 170, 171, 172, 190, 191, 193–194, 313, 340, 353, 354
 K^{\aleph_0} , 341, 354
 of all large 3- or 4-connected graphs, 269–270
 -closed graph property, 327, 341–349, 352
 excluded, see *forbidden*
 forbidden, 172–175, 216, 244, 327–349, 352, 354–356
 forced, 171, 172, 169–175
 incomplete, 192
 infinite, 197, 207–208, 216, 240, 244, 245, 246, 248–249, 354, 356
 of multigraph, 29
 Petersen graph, 156
 and planarity, 96–101, 107
 proper, 349
 relation, 20, 31, 207, 216, 240, 246, 270, 321, 342
 theorem, 315, 341–349, 342, 354–355
 proof, 342–348
 for trees, 317–318
 vs. topological minor, 20–21, 97
 and WQO, 315–356
 (see also *topological minor*)

- Möbius
 - crown, 269–270
 - ladder, 174
 - strip, 362
- Mohar, B., 109, 137, 193, 356
- moment
 - first, see *Markov's inequality*
 - second, 306–312
- monochromatic (in Ramsey theory)
 - induced subgraph, 257–268
 - (vertex) set, 253–255
 - subgraph, 253, 255–257
- Moore bound, 10, 32
- multigraph, 28–30
 - cubic, 44, 52, 157, 282
 - list chromatic index of, 138
 - plane, 103
- multiple edge, 28
- multiplicity, 248
- Murty, U.S.R., 291
- Myers, J.S., 192

- Nash-Williams, C.St.J.A., 46, 49, 53, 235, 244, 246, 247, 249–250, 291, 354
- k*-near embedding, 340
- nearly planar, 340, 341
- Negropontis, S., 250
- neighbour
 - of a set of vertices, 5
 - of a vertex, 3
- Nešetřil, J., 272, 273
- network, 141–144
 - theory, 161
- Niedermeyer, F., 244, 248
- node (vertex), 2
- normal
 - tree, 15–16, 31, 155, 160, 271, 389
 - in infinite graphs, 205, 228, 232, 239, 242, 245, 341, 356
 - ray, 205, 239, 384
- nowhere
 - dense, 49
 - zero, 144, 162
- null, see *empty*

- obstruction
 - to small tree-width, 322–324, 328–329, 354, 355
- octahedron, 12, 17, 355
- odd
 - component, 39, 238
 - cycle, 17, 115, 128, 135, 138, 370, 376
 - degree, 5, 290, 387
 - on, 2
 - one-factor theorem, 39, 53, 81, 225
 - open Euler tour, 244
 - Oporowski, B., 269, 270, 273, 354
 - order
 - of a bramble, 322
 - of a graph, 2
 - of a mesh or premesh, 329
 - partial, 15, 20, 31, 50–51, 53, 136, 350, 357, 358, 360
 - quasi-, 316
 - of a separation, 11
 - tree-, 15, 31
 - type, 358
 - well-quasi-, 315–317, 342, 350, 354
 - ordinal, 358–359
 - orientable surface, 353
 - plane as, 153
 - orientation, 28, 124, 134, 161, 190, 376
 - cycle with, 152–153
 - oriented graph, 28, 289
 - Orlin, J.B., 161
 - Osthus, D., 81, 172, 175, 193, 194
 - outer face, 86, 93–94, 107
 - outerplanar, 107
 - Oxley, J.G., 93, 110, 250, 269, 270, 273
 - Oxtoby, J.C., 250

 - packing, 33, 44–49, 52, 235, 250
 - Palmer, E.M., 313
 - parallel edges, 29
 - parity, 5, 39, 42, 290
 - part of tree-decomposition, 319
 - partially ordered set, 50–51, 53, 241, 358, 360
 - r*-partite, 17
 - partition, 1, 48, 253
 - pasting, 127, 173, 174, 191, 325, 352
 - path, 6–10, 196
 - a*–*b*-path, 7, 66
 - A*–*B*-path, 7, 62–67, 79, 216–223, 237
 - H*-path, 7, 57, 67–69, 79, 80, 81
 - alternating, 34–35, 37, 63
 - between given pairs of vertices, 69–77
 - connected, 248, 384
 - cover, 49–51, 50, 223, 372
 - decomposition, 339, 352
 - directed, 49
 - disjoint paths, 50, 62–67, 69–77, 217–222
 - edge-disjoint, 46, 66–67, 68–69
 - hamiltonian sequence, 280–281

- independent paths, 7, 66–67, 67–69, 79, 80, 370
- induced, 270
- length, 6
- linkage, 69–77, 81, 373
- long, 8
- width, 352, 355
- perfect, 126–133, 135–136, 137–138, 226
 - graph conjectures, 128
 - graph theorems, 128, 129, 135, 138
 - matching, see *1-factor*
 - strongly, 226, 242
 - weakly, 226, 242
- Petersen, J., 39, 41
- Petersen graph, 156–157
- piecewise linear, 83
- planar, 96–110, 112–113, 122, 216, 328, 338, 341
 - embedding, 92, 96–110
 - nearly planar, 340, 341
- planarity criteria
 - Kelmans, 102
 - Kuratowski, 101
 - MacLane, 101
 - Tutte, 109
 - Whitney, 105
- plane
 - dual, 103
 - duality, 103–106, 108, 152–155
 - graph, 86–92
 - multigraph, 103–106, 108, 152–155
 - triangulation, 90, 91, 161, 325
- Plummer, M.D., 53
- Podewski, K.P., 247, 248
- point (vertex), 2
- pointwise greater, 279
- Polat, N., 248
- polygon, 84
- polygonal arc, 84, 85
- Pósa, L., 45, 53, 258, 273
- power
 - of a graph, 281
 - set, 357
- predecessor, 358
- preferences, 38, 51, 126
- premesh, 329
- Prikry, K., 245
- probabilistic method, 293, 299–302, 314
- projective plane, 355
- proper
 - minor, 349
 - separation, 11
 - subgraph, 3
 - wave, 218
- property, 3, 270, 302
 - of almost all graphs, 302–306, 311–312
 - increasing, 305
 - minor-closed, 327, 352
- Proskurowski, A., 355
- pseudo-random graph, 272
- Pym, J.S., 223, 247
- quasi-ordering, 315–317, 342, 350, 354
- radius, 9
 - and diameter, 9, 30
 - and maximum degree, 9
- Rado, R., 245, 246, 250, 272
 - graph, 214–215, 240, 241, 246, 306
 - Rado's selection lemma, 245
- Ramsey, F.P., 252–255
- Ramsey
 - graph, 258
 - minimal, 257–258
 - numbers, 253, 255, 271, 272–273, 296, 314
- Ramsey theory, 251–273
 - and connectivity, 268–270
 - induced, 258–268
 - infinite, 253–254, 271, 272
- random graph, 170, 175, 255, 293–314, 295
 - evolution, 305, 311, 314
 - infinite, 305–306
 - process, 314
 - uniform model, 314
- random variable, 297
 - indicator r.v., 298, 387
- ray, 196, 200, 204, 206, 239, 240, 242, 341
 - double, 196, 240, 250, 291
 - normal, 205, 239, 384
 - spanning, 291
- recursive definition, 359–360
- reducible configuration, 137
- Reed, B.A., 53, 355
- refining a partition, 1, 178–182
- region, 84–86
 - on S^2 , 86
- regular, 5, 37, 39, 135, 289
- ϵ -regular
 - pair, 176, 191
 - partition, 176
- regularity
 - graph, 184

- inflated, R_s , 256
- lemma, 164, 175–188, 176, 191, 193–194, 272
- Rényi, A., 213, 246, 306, 308, 314
- Richardson, M., 135
- Richter, B., 356
- rigid-circuit, see *chordal*
- Ríha, S., 291
- ring, 342–343
- Robertson, N., 53, 128, 137, 138, 162, 175, 193, 321, 328, 340, 341, 342, 354–355, 356
- Rödl, V., 194, 256, 258, 272–273
- Rónyai, L., 192
- root, 15
- rooted tree, 15, 317, 350
- Rothschild, B.L., 272
- Royle, G.F., 32
- Ruciński, A., 313, 314
- Salazar, G., 356
- Sanders, D.P., 137
- Sárközy, G.N., 289, 291
- saturated, see *edge-maximal*
- Sauer, N., 246
- Schelp, R.H., 210
- Schoenflies, A.M., 86
- Schrijver, A., 53, 80, 81, 138, 161
- Schur, I., 271
- Scott, A.D., 194, 246
- second moment, 306–312, 307
- self-minor conjecture, 349, 353, 354
- semiconnected, 235–236
- separate
 - a graph, 11, 62, 66, 67
 - the plane, 84
- separating circle, 362, 365
- separation, 11
 - compatible, 351
 - order of, 11
 - and tree-decompositions, 320, 351, 353
- separator, 11
- sequential colouring, see *greedy algorithm*
- series-parallel, 191
- set
 - k -set, 1
 - countable, 357
 - countably infinite, 357
 - finite, 357
 - infinite, 357
 - power set, 357
 - system, see *hypergraph*
 - well-founded, 358
- Seymour, P.D., 53, 128, 137, 138, 157, 162, 175, 193, 289, 291, 321, 322, 328, 340, 341, 342, 349, 354, 355, 356
- Shapley, L.S., 38
- Shelah, S., 244, 245, 246, 247
- Shi, N., 246
- shift-graph, 271
- Simonovits, M., 53, 192, 194, 272
- simple
 - basis, 101, 109
 - graph, 30
- simplicial tree-decomposition, 244, 325, 352, 355
- six-flow theorem, 157, 162
- small wave, 218
- snark, 157
 - planar, 157, 161, 278
- Sós, V., 169, 189, 190, 192
- spanned subgraph, 4
- spanning
 - ray, 291
 - subgraph, 4
 - trees, 14, 16
 - edge-disjoint, 46–49
 - end-faithful, 242
 - normal, 15–16, 31, 205, 228, 232, 239, 242, 245, 341, 356
 - number of, 313
 - topological, 49, 231–237, 242, 243, 250, 385
- sparse graphs, 163, 169–172, 191, 194, 255–256, 273
- Spencer, J.H., 272, 314
- Sperner's lemma, 51
- sphere S^2 , 86, 93–95, 361
- spine, 196
- Sprüssel, Ph., 32
- square
 - of a graph, 281–289, 290, 291
 - Latin, 135
- stability number, see *independence number*
- stable
 - marriage, 38, 53, 126, 383
 - matching, 38, 51, 52, 126
 - set, 3
- standard
 - basis, 23
 - subspace, 227, 231, 236, 243
- star, 17, 190, 258, 270
 - centre of, 17
 - induced, 268

- infinite, 204
- shape, 374
- star-comb lemma, 204, 205
- Steffens, K., 224, 247
- Stein, M., 247, 248, 250
- Steinitz, E., 109
- stereographic projection, 85
- Stillwell, J., 109
- Stone, A.H., 167, 183
- straight line segment, 84
- strip neighbourhood, 88, 362
- strong core, 376
- strongly perfect, 226, 242
- subcontraction, see *minor*
- subdividing vertex, 20
- subdivision, 20
- subgraph, 3
 - of all large k -connected graphs, 268–270
 - forced by edge density, 164–169, 175–188, 189, 190, 191
 - of high connectivity, 12
 - induced, 3
 - of large minimum degree, 6, 115, 134
 - spanning, 4
- successor, 358
- Sudakov, B., 273
- sum
 - of edge sets, 23
 - of flows, 149
 - of thin families, 232
- supergraph, 3
- suppressing a vertex, 29
- surface, 339, 342, 343, 361–367
 - surgery on, 364
- surgery on surfaces, 364
 - capping, 364
 - cutting, 364
- symmetric difference, 23, 34, 64
- system of distinct representatives, 51
- Szabó, T., 192
- Szekeres, G., 271
- Szemerédi, E., 176, 192, 194, 256, 272, 289, 291
 - see also *regularity lemma*
- tail
 - of an edge, see *initial vertex*
 - of a ray, 196, 237
- Tait, P.G., 137, 290–291
- tangle, 353, 355
- Tarsi, M., 137
- teeth, 196
- terminal vertex, 28
- thick/thin end, 208–212, 238
- thin
 - end, 208–212, 238
 - family, 232
 - sum, 232
- Thomas, R., 53, 71, 81, 128, 137, 138, 162, 175, 193, 269, 270, 273, 291, 322, 325, 340, 341, 354, 355, 356
- Thomason, A.G., 170, 192, 305
- Thomassé, S., 246
- Thomassen, C., 80, 109, 122, 137, 138, 171, 193, 244, 247, 291, 355, 356, 365
- three colour theorem, 113
- three-flow conjecture, 157
- threshold function, 305–312, 313, 314
- Toft, B., 136, 162
- topological
 - connectedness, 229, 236
 - cycle space, 232–235, 248, 249
 - edge, 226
 - end degree, 229
 - end space, 226–237, 242
 - Euler tour, 244
 - forest, 250
 - isomorphism, 93, 94, 104
 - spanning tree, 49, 231–237, 242, 243, 250, 385
- topological minor, 20
 - $K_{3,3}$, 92, 97, 100, 101, 109, 191
 - K^4 , 59, 173–174, 191, 327
 - K^5 , 92, 97, 100, 101, 109, 174, 193, 352
 - K^5 and $K_{3,3}$, 92, 97, 100, 101, 107, 109
 - K^7 , 70, 165, 169–172, 175, 190, 191, 193–194, 252, 268, 340
 - K^{\aleph_0} , 197, 205, 238, 241, 341, 354
 - of all large 2-connected graphs, 269
 - forced by average degree, 70, 169–172
 - forced by chromatic number, 175
 - forced by girth, 172, 175
 - induced, 170
 - as order relation, 20
 - vs. ordinary minor, 20, 97
 - and planarity, 92, 96–101
 - tree (induced), 169
 - and WQO of general graphs, 350
 - and WQO of trees, 317
- torso, 339–341
- total chromatic number, 135
- total colouring, 135
 - conjecture, 135, 138
- total value of a flow, 142

- touching sets, 322
- t*-tough, 277–278, 290
- toughness conjecture, 278, 289, 290, 291
- tournament, 289
- transfinite induction, 198–199, 359
- transitive graph, 52
- travelling salesman problem, 290
- tree, 13–16
 - binary, 203, 238
 - cover, 46–49
 - as forced substructure, 15, 169, 190
 - level of, 15
 - normal, 15–16, 31, 155, 160, 389
 - infinite, 205, 228, 232, 239, 242, 245, 341, 356
 - order, 15
 - packing, 46–48, 52, 53, 235, 249, 250
 - path-width of, 352
 - spanning, 14, 16, 198, 205
 - topological, 49, 231–237, 242, 243, 250, 385
 - threshold function for, 312
 - well-quasi-ordering of trees, 317–318
- tree-decomposition, 193, 319–326, 340, 341, 351, 354–355
 - induced on minors, 320
 - induced on subgraphs, 320
- lean, 325
- obstructions, 322–324, 328–329, 354, 355
- part of, 319
- simplicial, 325, 339, 352, 355
- width of, 321
- tree-packing theorem, 46, 235
- tree-width, 321–341
 - and brambles, 322–324, 353, 355
 - compactness theorem, 354
 - duality theorem, 322–324
 - finite, 341
 - and forbidden minors, 327–341
 - of grid, 324, 351, 354
 - of a minor, 321
 - obstructions to small, 322–324, 328–329, 354, 355
 - of a subdivision, 351
- triangle, 3
- triangulated, see *chordal*
- triangulation, see *plane triangulation*
- trivial graph, 2
- Trotter, W.T., 256, 272
- Turán, P., 165
 - theorem, 165, 192, 256
 - graph, 165–169, 192, 379
- Tutte, W.T., 39, 46, 53, 57, 58, 59, 80, 102, 109, 144, 147, 155, 161–162, 225, 235, 250, 278, 291
 - condition, 39–40
 - cycle basis theorem, 59, 249
 - decomposition of 2-connected graphs into 3-connected pieces, 57
 - 1-factor theorem, 39, 53, 225
 - flow conjectures, 156–157, 162
 - planarity criterion, 102, 109
 - polynomial, 162
 - tree-packing theorem, 46, 53–54, 235, 250
 - wheel theorem, 58–59, 80
- Tychonoff's theorem, 201, 245, 381
- ubiquitous, 207, 240, 246
 - conjecture, 207, 240, 246
- unbalanced subgraph, 312, 313, 314
- unfriendly partition conjecture, 202, 245
- uniformity lemma, see *regularity lemma*
- union, 3
- unit circle S^1 , 84, 361
- universal graphs, 212–216, 213, 240, 246
- unmatched, 33
- up (-closure), 15
- upper
 - bound, 358
 - density, 189
- Urquhart, A., 137
- valency (degree), 5
- value of a flow, 142
- variance, 307
- Veldman, H.J., 291
- Vella, A., 249
- vertex, 2
 - chromatic number, 111
 - colouring, 111, 114–118
 - connectivity, 11
 - cover, 34, 49–51
 - cut, see *separator*
 - duplication, 166
 - expansion, 129
 - of a plane graph, 86
 - space, 23
 - transitive, 52, 215, 239
- Vince, A., 314
- Vizing, V.G., 119, 137, 138, 376, 377, 380
- Voigt, M., 137–138

- vortex, 340, 353
- Vušković, K., 138
- Wagner, K., 101, 109, 174, 190, 191, 193, 354–355
- ‘Wagner’s Conjecture’, see *graph minor theorem*
- Wagner graph, 174, 325–326, 352
- walk, 10
 - alternating, 64
 - closed, 10
 - length, 10
- wave, 217, 241
 - large, 218
 - limit, 218
 - maximal, 218
 - proper, 218
 - small, 218
- weakly perfect, 226, 242
- well-founded set, 358
- well-ordering, 358, 386
 - theorem, 358
- well-quasi-ordering, 316–356
- Welsh, D.J.A., 162
- wheel, 59, 270
 - theorem, 58–59, 80
- Whitney, H., 81, 96, 105
- width of tree-decomposition, 321
- Wilson, R.J., 32
- Winkler, P., 314
- Wollan, P., 71, 81
- Woodrow, R.E., 215, 246
- Yu, X., 54, 291
- Zehavi, A., 54
- Zorn’s lemma, 198, 237, 360
- Zykov, A.A., 192

Symbol Index

The entries in this index are divided into two groups. Entries involving only mathematical symbols (i.e. no letters except variables) are listed on the first page, grouped loosely by logical function. The entry ‘ $[\]$ ’, for example, refers to the definition of induced subgraphs $H[U]$ on page 4 as well as to the definition of face boundaries $G[f]$ on page 88.

Entries involving fixed letters as constituent parts are listed on the second page, in typographical groups ordered alphabetically by those letters. Letters standing as variables are ignored in the ordering.

\emptyset	2	$\langle \ , \ \rangle$	23
$=$	3	$/$	18, 19, 29
\simeq	3	$\mathcal{C}^\perp, \mathcal{F}^\perp, \dots$	23
\subseteq	3	$\overline{0}, \overline{1}, \overline{2}, \dots$	1
\preceq	317, 357	$(n)_k, \dots$	298
\succ	20	$E(v), E'(w), \dots$	2
$+$	4, 23, 144	$E(X, Y), E'(U, W), \dots$	2
$-$	4, 86, 144	$(e, x, y), (u, v), \dots$	140, 226
\in	2	$\vec{E}, \vec{F}, \vec{C}, \dots$	140, 152, 154
\setminus	86	$\bar{e}, \bar{E}, \bar{F}, \dots$	140
\bigcup	1	$f(X, Y), g(U, W), \dots$	140
\bigcup, \bigcap	3	$G^*, F^*, \bar{e}^*, \dots$	103, 152
$*$	4	G^2, H^3, \dots	281
$[\]$	1, 15	$\overline{G}, \overline{X}, \overline{P}, \dots$	4, 140, 227, 327
$\lceil \rceil$	1, 15	$(S, \overline{S}), \dots$	142
$ \ $	2, 142, 226	$xy, x_1 \dots x_k, \dots$	2, 7
$\parallel \parallel$	2, 176	$xP, Px, xPy, xPyQz, \dots$	7
$[\]$	4, 88, 226	$\dot{P}, \dot{x}Q, \dot{F}, \dots$	7, 84, 226
$[\]^k, [\]^{<\omega}$	1, 316	xTy, \dots	14

\mathbb{F}_2	23	$\text{col}(G)$	114
\mathbb{N}	1, 357	$d(G)$	5
\mathbb{Z}_n	1	$d(v)$	5
		$d^+(v)$	124
\mathcal{C}_G	39	$d(x, y)$	8
$\mathcal{C}(G)$	23, 232	$d(X, Y)$	176
$\mathcal{C}^*(G)$	25, 249	$\text{diam } G$	8
$\mathcal{E}(G)$	23	$\text{ex}(n, H)$	165
$\mathcal{G}(n, p)$	294	$f^*(v)$	103
$\mathcal{K}_{\mathcal{P}}, \mathcal{K}_{\mathcal{P}(S)}$	341, 342	$g(G)$	8
\mathcal{P}_H	308	\bar{i}	1
$\mathcal{P}_{i,j}$	302	$\text{init}(e)$	28
$\mathcal{V}(G)$	23	\log, \ln	1
		$\text{pw}(G)$	352
$C^k, C(S, \omega), \hat{C}_\epsilon(S, \omega)$	8, 227	$q(G)$	39
$E(G)$	2	$\text{rad } G$	9
$E(X)$	297	$t_{r-1}(n)$	165
$F(G)$	86	$\text{ter}(e)$	28
Forb_{\preceq}	327	$\text{tw}(G)$	321
$G(H_1, H_2)$	259	v_e, v_{xy}, v_U	18, 19
K^n	3, 197	$v^*(f)$	103
K_{n_1, \dots, n_r}	17		
K_s^r	17	$\Delta(G)$	5
$L(G)$	4		
MX	19	$\alpha(G)$	126
$N(v), N(U)$	5	$\delta(G)$	5
$N^+(v)$	124	$\varepsilon(G), \varepsilon(S)$	5, 363
P	295	$\kappa(G)$	11
P^k	6	$\kappa_G(H)$	68
P_G	134	$\lambda(G)$	12
$R(H)$	255	$\lambda_G(H)$	68
$R(H_1, H_2)$	255	μ	307
$R(k, c, r)$	255	$\pi : S^2 \setminus \{(0, 0, 1)\} \rightarrow \mathbb{R}^2$	85
$R(r)$	253	$\sigma_k : \mathbb{Z} \rightarrow \mathbb{Z}_k$	147
R_s	184	σ^2	307
S^n	85, 361	$\varphi(G)$	147
T_2	203	χ	111, 363
TX	20	$\chi'(G)$	112
$T^{r-1}(n)$	165	$\chi''(G)$	135
$V(G)$	2	$\omega(G), \omega$	126, 358
		$\Omega(G)$	203
$\text{ch}(G)$	121		
$\text{ch}'(G)$	121	\aleph_0, \aleph_1	357

Reinhard Diestel received a PhD from the University of Cambridge, following research 1983–86 as a scholar of Trinity College under Béla Bollobás. He was a Fellow of St. John’s College, Cambridge, from 1986 to 1990. Research appointments and scholarships have taken him to Bielefeld (Germany), Oxford and the US. He became a professor in Chemnitz in 1994 and has held a chair at Hamburg since 1999.

Reinhard Diestel’s main area of research is graph theory, including infinite graph theory. He has published numerous papers and a research monograph, *Graph Decompositions* (Oxford 1990).