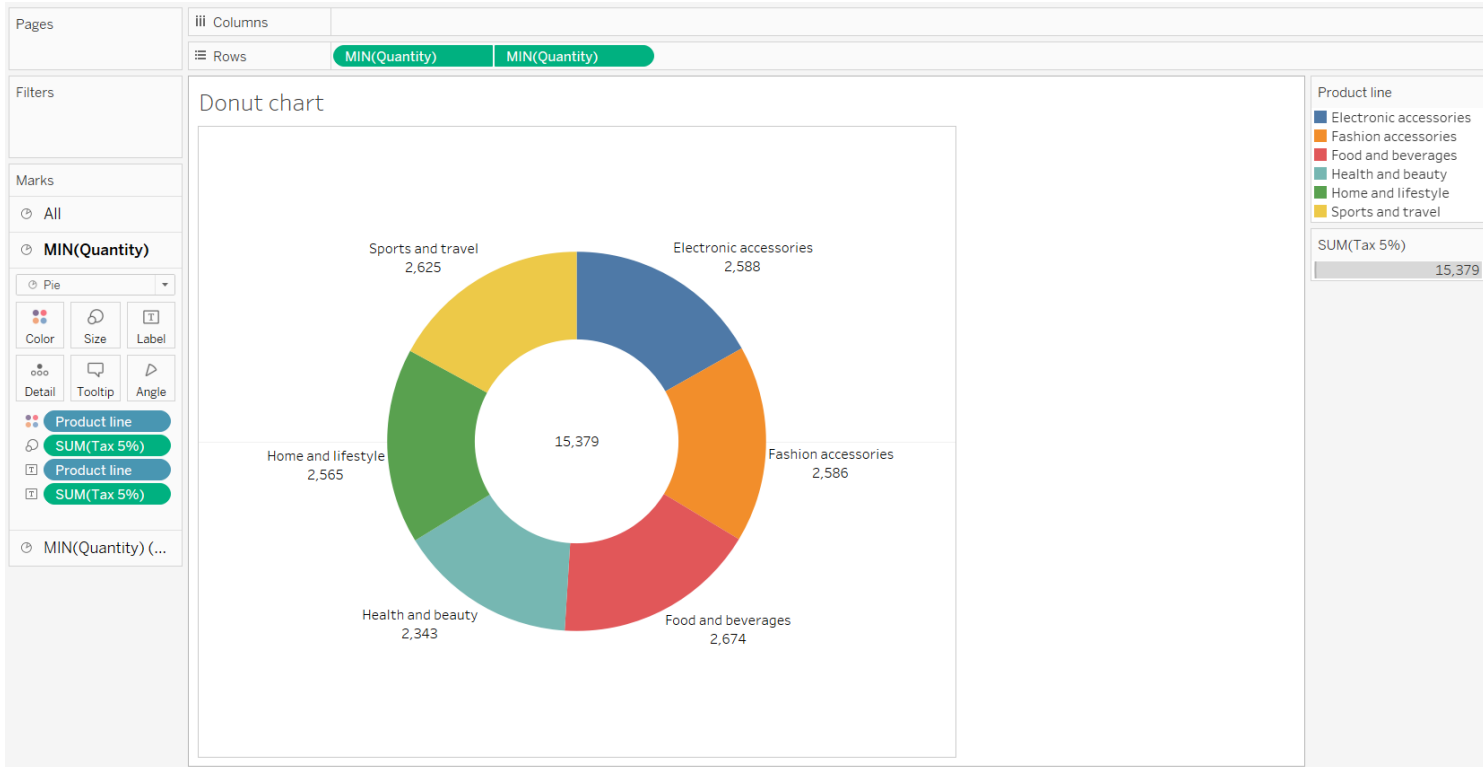
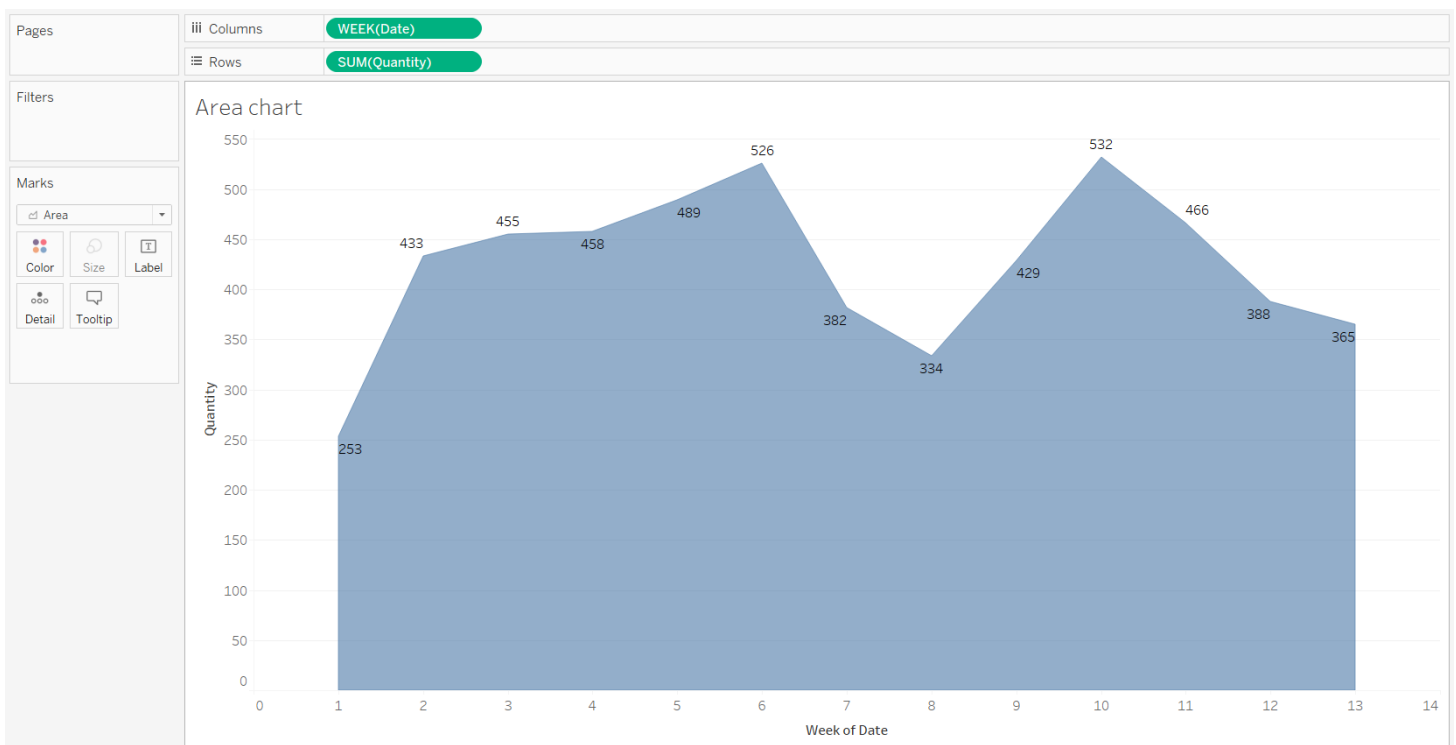


Assignment - 2

Donut Chart:-



Area Chart:-



Text table:-

Pages

Filters

Marks

Measure Values

Columns: WEEK(Date)

Rows: Measure Names

Automatic

Color

Size

Text

Detail

Tooltip

Measure Values

AVG(-ive Quantity)

MEDIAN(Cogs)

CNT(Sheet1)

CNT(Gross Income)

SUM(Gross Margin P..)

SUM(Quantity)

SUM(Rating)

SUM(Tax 5%)

SUM(Total)

SUM(Unit price)

Text table

	Date												
	Week 1	Week 2	Week 3	Week 4	Week 5	Week 6	Week 7	Week 8	Week 9	Week 10	Week 11	Week 12	Week 13
Avg. -ive Quantity	-6	-6	-6	-5	-6	-6	-5	-5	-5	-6	-6	-5	-5
Median Cogs	252	288	254	255	252	226	237	249	251	245	202	283	213
Count of Sheet1	46	72	82	89	83	95	70	64	82	90	84	71	72
Count of Gross Inco..	46	72	82	89	83	95	70	64	82	90	84	71	72
Gross Margin Perce..	219	343	390	424	395	452	333	305	390	429	400	338	343
Quantity	253	433	455	458	489	526	382	334	429	532	466	388	365
Rating	321	500	578	623	591	684	495	468	528	645	558	485	499
Tax 5%	663	1,220	1,309	1,348	1,311	1,401	1,115	948	1,290	1,434	1,199	1,125	1,017
Total	13,929	25,624	27,489	28,306	27,528	29,429	23,405	19,906	27,089	30,109	25,177	23,619	21,355
Unit price	2,543	3,933	4,708	5,232	4,382	4,925	4,111	3,676	4,937	4,851	4,364	4,011	3,998

Highlighted table:-

Pages

Filters

Marks

Columns: WEEK(Date)

Rows: Product line, Gender

Square

Color

Size

Label

Detail

Tooltip

MEDIAN(Total)

MEDIAN(Total)

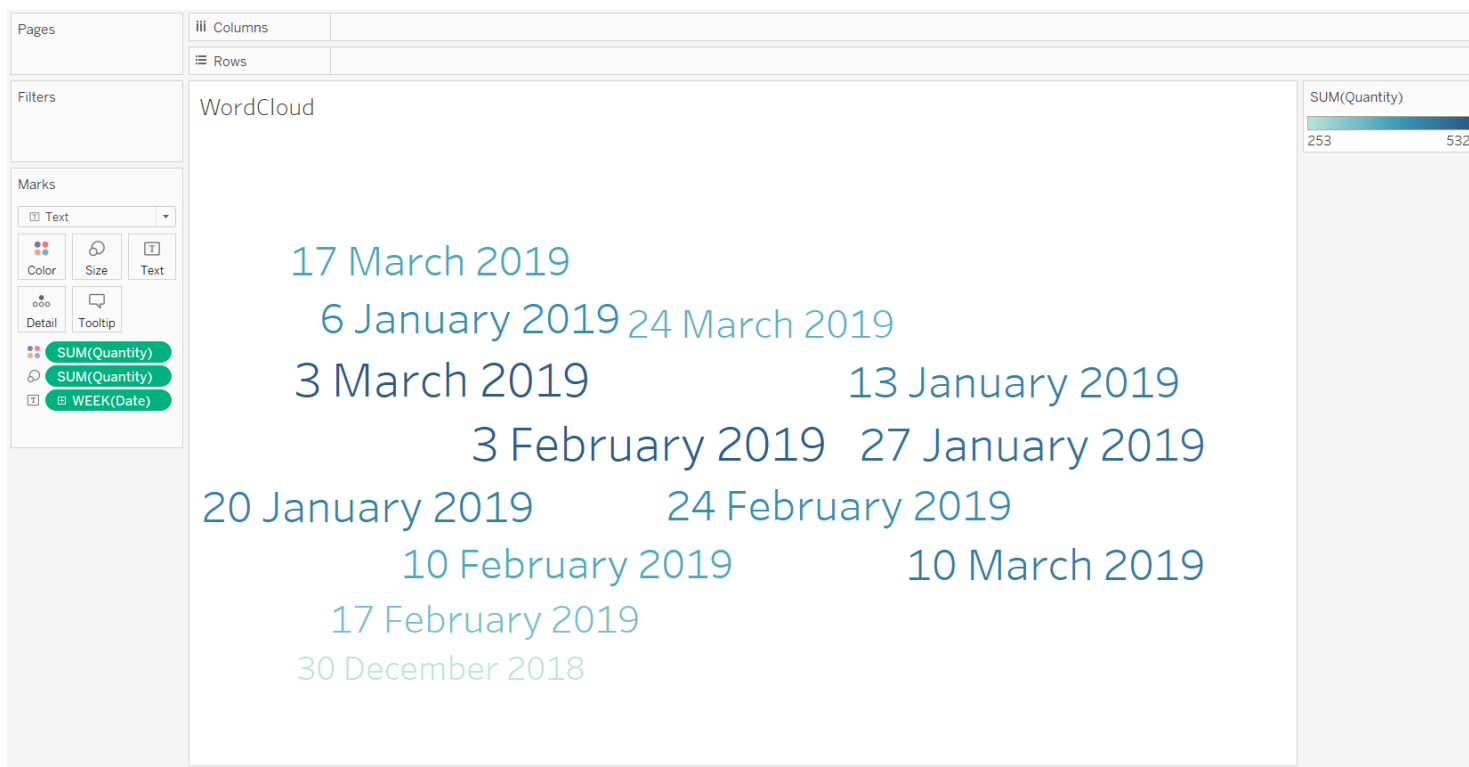
Highlighted table

		Date								
		Week 1	Week 2	Week 3	Week 4	Week 5	Week 6	Week 7	Week 8	Week 9
Electronic accessories	Female	629.8	211.0	235.7	408.4	220.8	220.9	344.4	240.5	428.2
	Male	107.2	708.3	397.2	379.9	179.4	283.4	119.3	550.9	173.2
Fashion accessories	Female	239.6	328.0	154.4	230.4	399.0	239.0	345.0	207.7	306.8
	Male	209.6	277.5	164.7	86.0	431.3	180.6	208.2	233.9	195.7
Food and beverages	Female	481.7	374.4	510.2	304.5	519.5	166.2	482.8	309.9	313.7
	Male	219.9	235.7	159.1	172.2	477.3	230.2	208.7	253.3	182.8
Health and beauty	Female	359.2	76.1	86.7	351.6	173.2	273.1	300.6	290.1	358.1
	Male	132.0	760.4	494.0	288.2	403.9	619.0	282.6	185.1	234.1
Home and lifestyle	Female	352.2	197.1	479.6	509.4	293.2	466.6	415.2	153.7	772.4
	Male	297.1	493.8	402.0	206.8	131.8	190.5	261.8	79.1	255.2
Sports and travel	Female	225.1	152.8	168.0	270.6	150.8	273.7	148.4	440.9	401.3
	Male	146.2	308.5	335.0	348.3	391.8	77.7	116.7	565.5	79.9

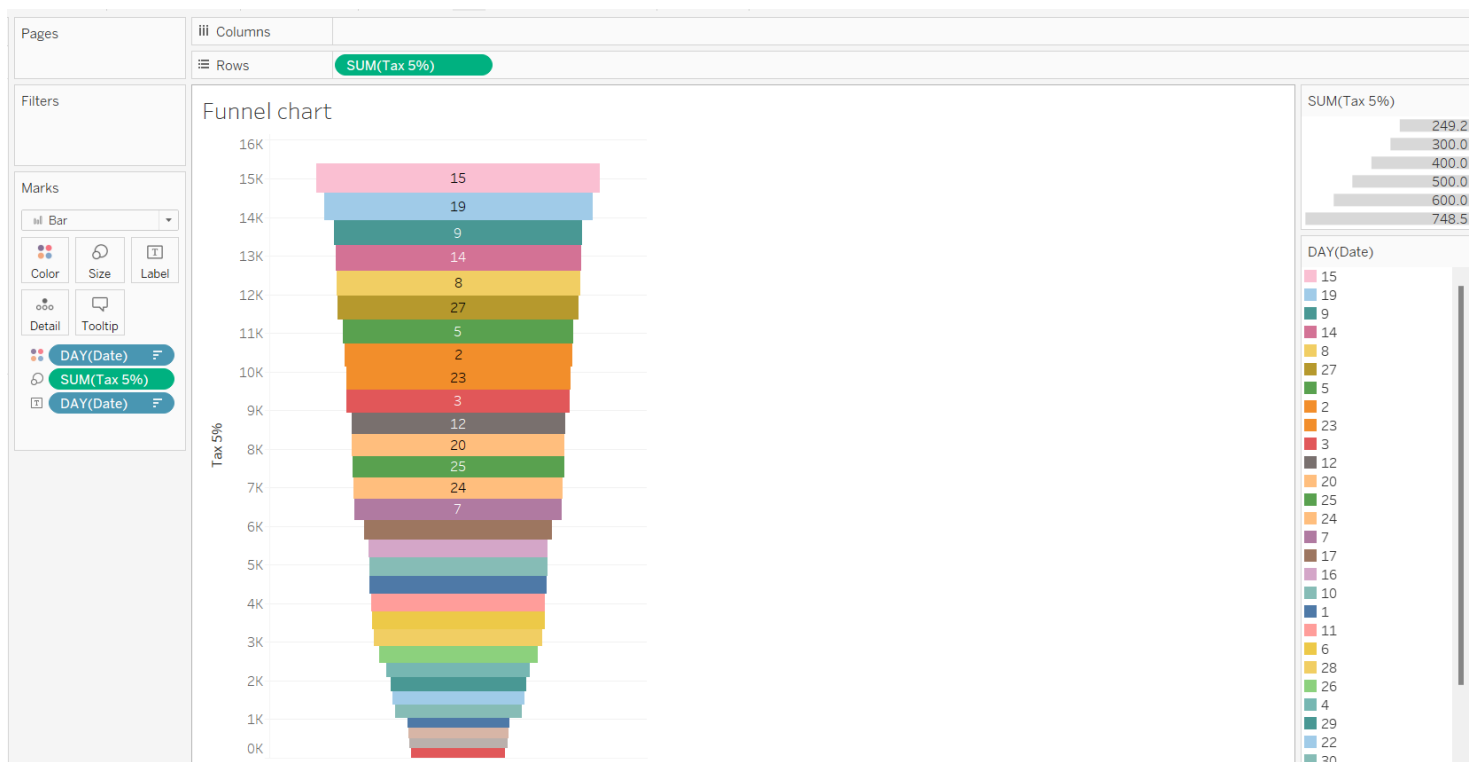
MEDIAN(Total)

76.1772.4

WordCloud:-



Funnel Chart:-



Waterfall:-

