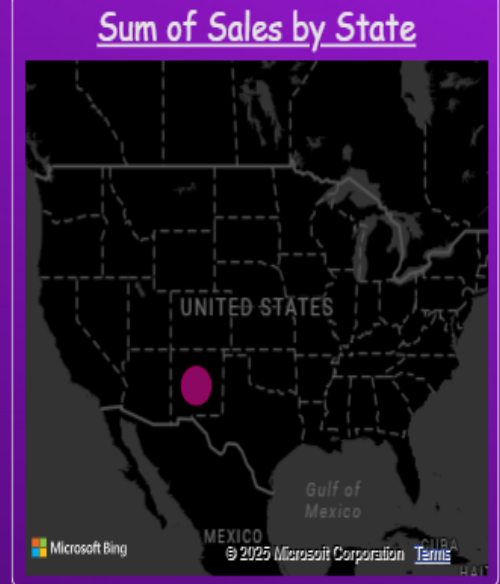
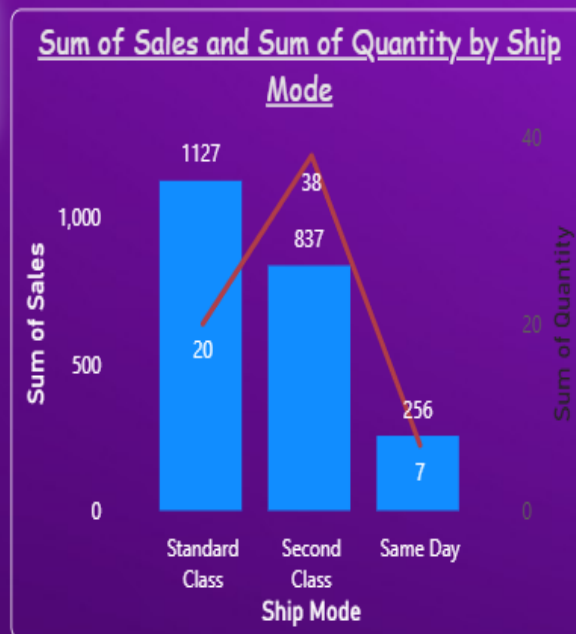
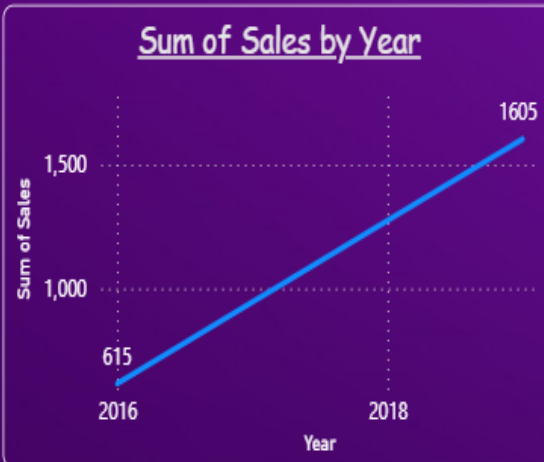
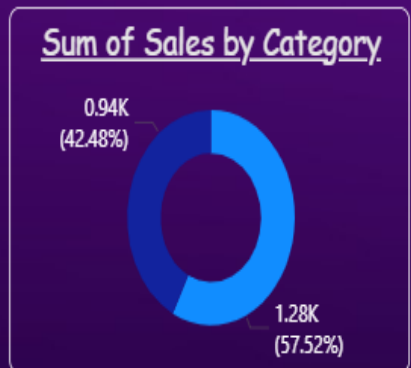
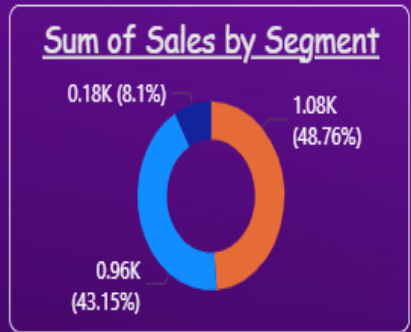
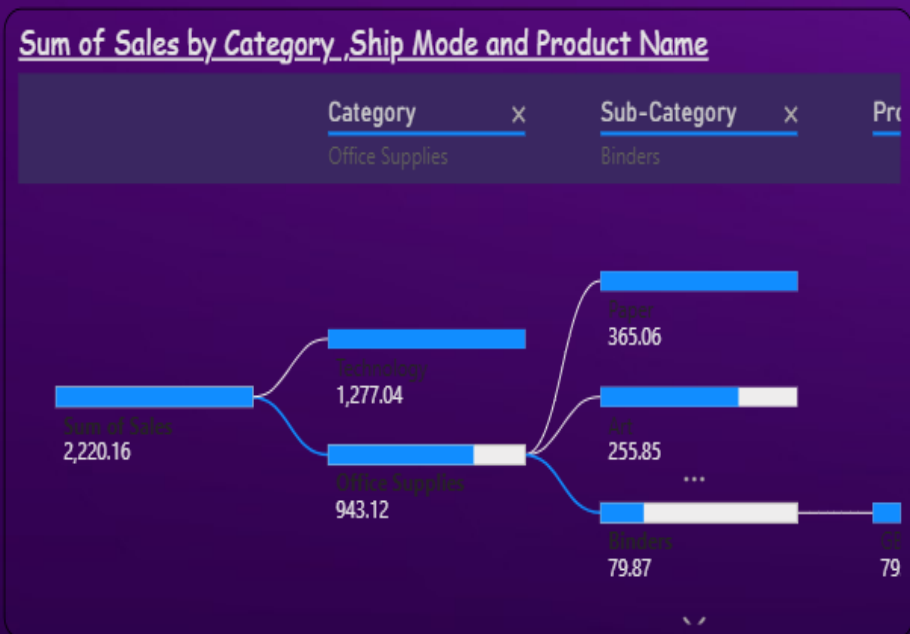


Superstore Sales Report

- ☐ (Blank)
- ☐ Aberdeen
- ☐ Abilene
- ☐ Akron
- ☒ Albuquerque
- ☐ Alexandria
- ☐ Allen
- ☐ Allentown
- ☐ Altoona
- ☐ Amarillo
- ☐ Anaheim
- ☐ Andover
- ☐ Ann Arbor
- ☐ Antioch
- ☐ Apopka
- ☐ Apple Va...
- ☐ Appleton
- ☐ Arlington
- ☐ Arlingto...



Category	West	Total
Office Supplies	943.12	943
Technology	1,277.04	1,277
Total	2,220.16	2,220



Superstore Profit Report

- ☐ (Blank)
- ☐ Alabama
- ☐ Arizona
- ☐ Arkansas
- ☐ California
- ☐ Colorado
- ☐ Connecticut
- ☐ Delaware
- ☐ District of ...
- ☐ Florida
- ☐ Georgia
- ☐ Idaho
- ☐ Illinois
- ☐ India
- ☐ Indiana
- ☐ Iowa
- ☐ Kansas
- ☐ Kentucky
- ☐ Louisiana

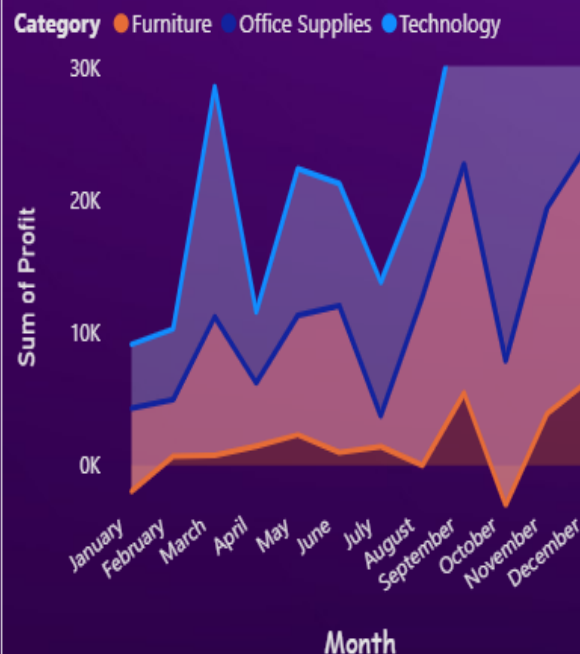
2.3M

Sum of Sales

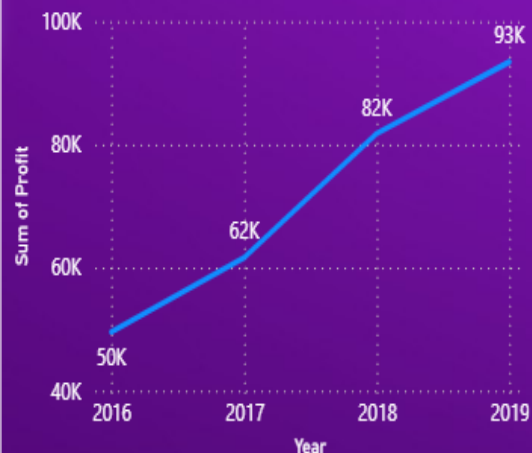
38K

Sum of Quantity

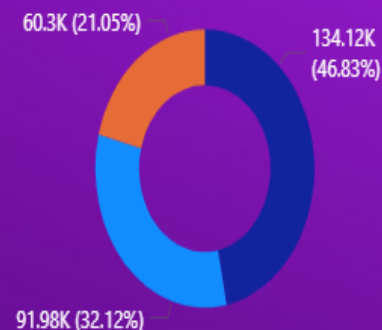
Sum of Profit by Month and Category



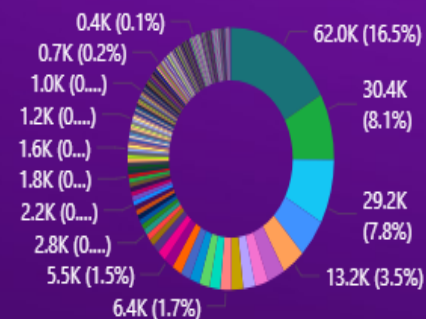
Sum of Profit by Year



Sum of Profit by Segment



Sum of Profit by City



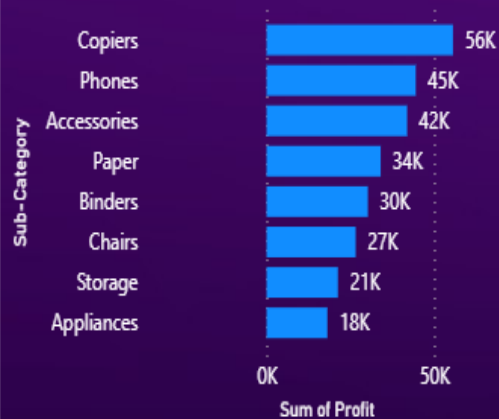
286K

Sum of Profit

2K

Sum of Discount

Sum of Profit by Sub-Category



Sum of Profit by Category

