

Cucumber Report

May 31, 2024, 9:29:05 AM

Start : May 31, 9:20:46.783 AM

End : May 31, 9:29:03.207 AM

Duration : 8 m 16.424 s

Features

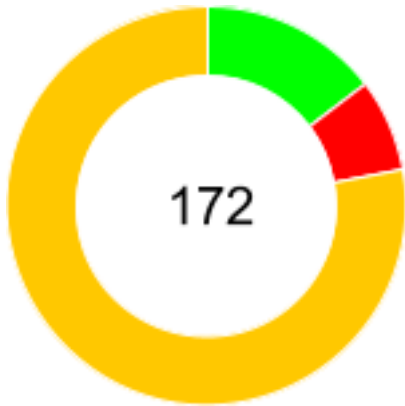
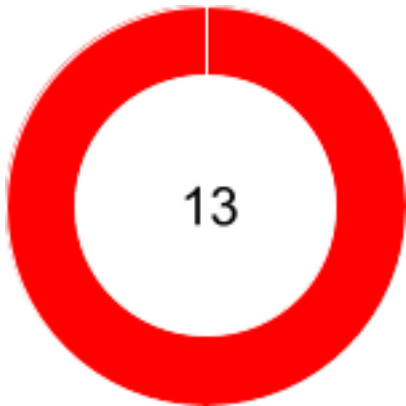
Scenarios

Steps

PASSED - 0
FAILED - 1
SKIPPED - 0

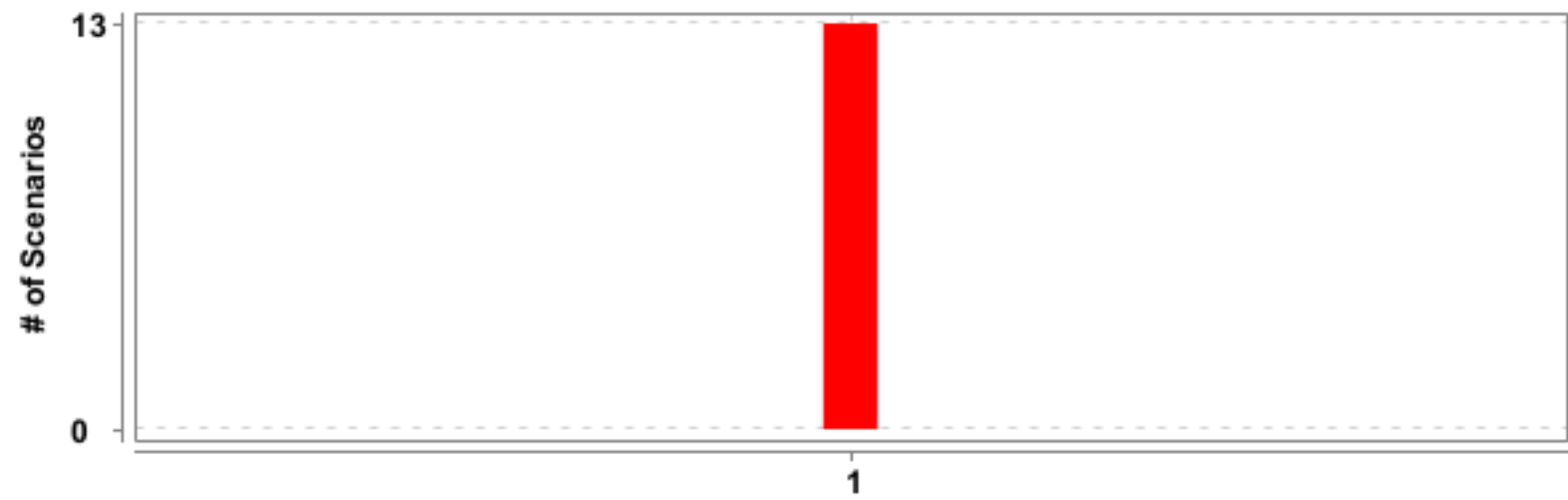
PASSED - 0
FAILED - 13
SKIPPED - 0

PASSED - 25
FAILED - 13
SKIPPED - 134

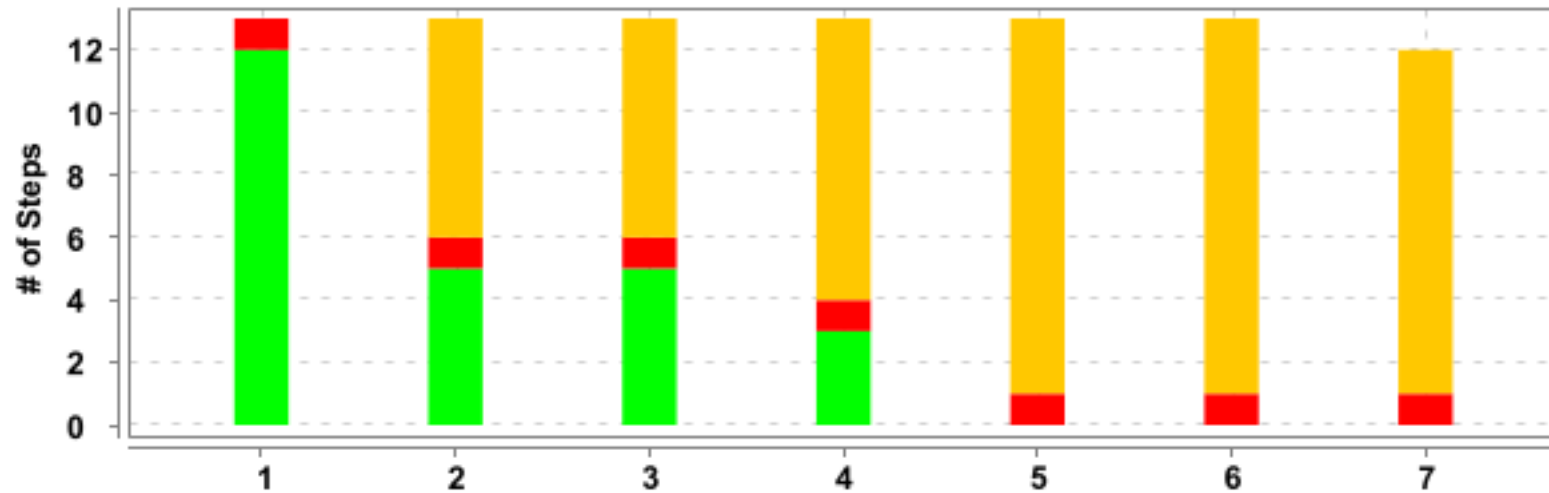


Feature		Scenario				Step			
Name	Duration	T	P	F	S	T	P	F	S
<u>User Management Create Role</u>	8 m 16.424 s	13	0	13	0	172	25	13	134

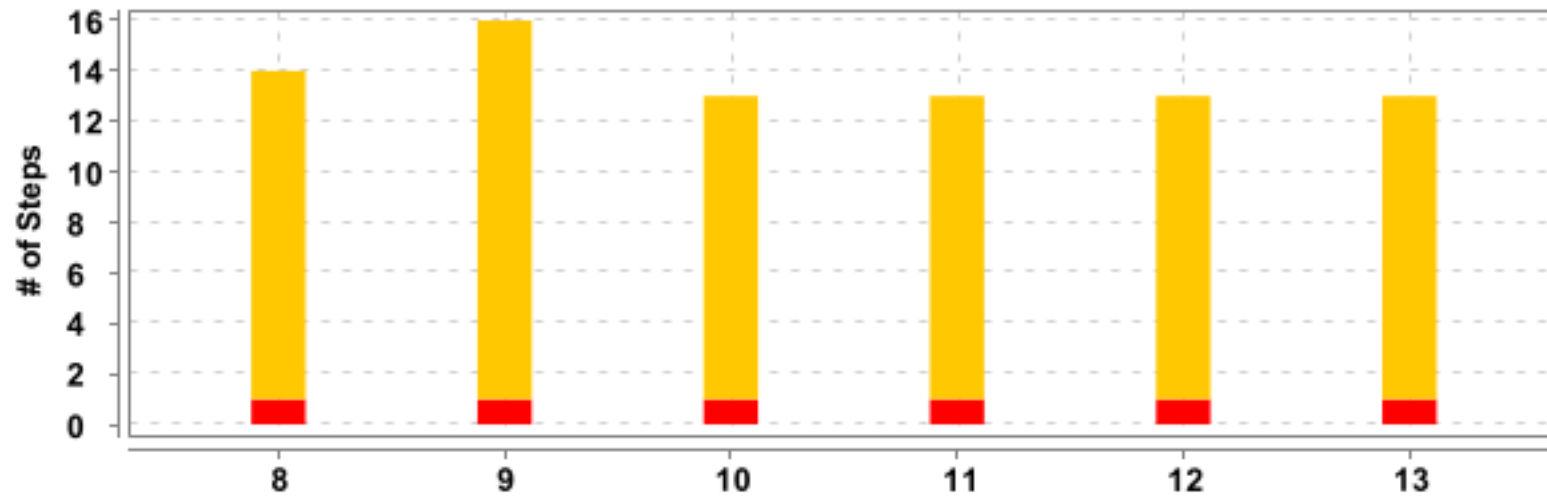
Tag	Scenario				Feature			
Name	T	P	F	S	T	P	F	S
@UsermanagementRoles	13	0	13	0	1	0	1	0
@smoke	7	0	7	0	1	0	1	0
@Tharav	13	0	13	0	1	0	1	0
@regression	13	0	13	0	1	0	1	0
@positive	7	0	7	0	1	0	1	0
@createrole	1	0	1	0	1	0	1	0
@negativerolename	3	0	3	0	1	0	1	0
@negativeroledesc	2	0	2	0	1	0	1	0
@negativesystemrole	1	0	1	0	1	0	1	0
@deleterole	1	0	1	0	1	0	1	0
@Updaterole	1	0	1	0	1	0	1	0
@Roleswithallpermissions	4	0	4	0	1	0	1	0



#	Feature Name	T	P	F	S	Duration
1	User Management Create Role	13	0	13	0	8 m 16.424 s


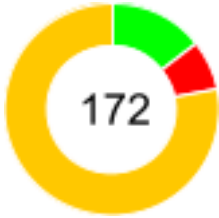


#	Feature Name	Scenario Name	T	P	F	S	Duration
1	<u>User Management Create Role</u>	<u>Verify the user can create a new role</u>	13	12	1	0	1 m 21.837 s
2	<u>User Management Create Role</u>	<u>Verify the Rolename with Empty,Maxlength,Minlength, Consecutive spaces,only fullstop,,at start</u>	13	5	1	7	3 m 4.873 s
3	<u>User Management Create Role</u>	<u>Verify the Rolename with Empty,Maxlength,Minlength, Consecutive spaces,only fullstop,,at start</u>	13	5	1	7	3 m 4.910 s
4	<u>User Management Create Role</u>	<u>Verify the Rolename with Empty,Maxlength,Minlength, Consecutive spaces,only fullstop,,at start</u>	13	3	1	9	44.552 s
5	<u>User Management Create Role</u>	<u>Verify the Roledescription with empty and Maxlength</u>	13	0	1	12	0.020 s
6	<u>User Management Create Role</u>	<u>Verify the Roledescription with empty and Maxlength</u>	13	0	1	12	0.014 s
7	<u>User Management Create Role</u>	<u>Verify the SystemRole with empty select</u>	12	0	1	11	0.016 s

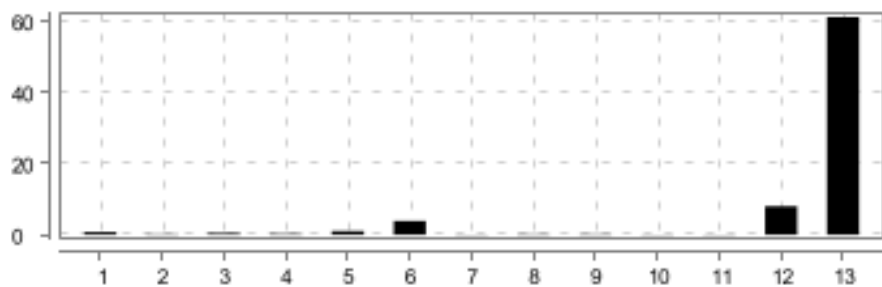
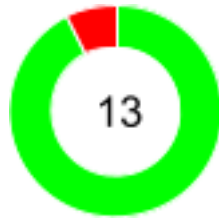


#	Feature Name	Scenario Name	T	P	F	S	Duration
8	<u>User Management Create Role</u>	<u>Verify the user can delete a new role</u>	14	0	1	13	0.017 s
9	<u>User Management Create Role</u>	<u>Verify the user can update a role</u>	16	0	1	15	0.018 s
10	<u>User Management Create Role</u>	<u>Verify the user can create a new role of account admin with all the permissions</u>	13	0	1	12	0.019 s
11	<u>User Management Create Role</u>	<u>Verify the user can create a new role of account admin with all the permissions</u>	13	0	1	12	0.015 s
12	<u>User Management Create Role</u>	<u>Verify the user can create a new role of account admin with all the permissions</u>	13	0	1	12	0.012 s
13	<u>User Management Create Role</u>	<u>Verify the user can create a new role of account admin with all the permissions</u>	13	0	1	12	0.014 s

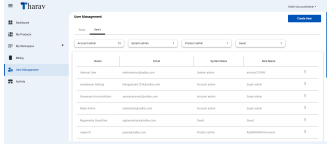
User Management Create Role

FAILED	DURATION - 8 m 16.424 s	Scenarios Total - 13 Pass - 0 Fail - 13 Skip - 0		Steps Total - 172 Pass - 25 Fail - 13 Skip - 134	
/ 9:20:46.783 AM // 9:29:03.207 AM /					

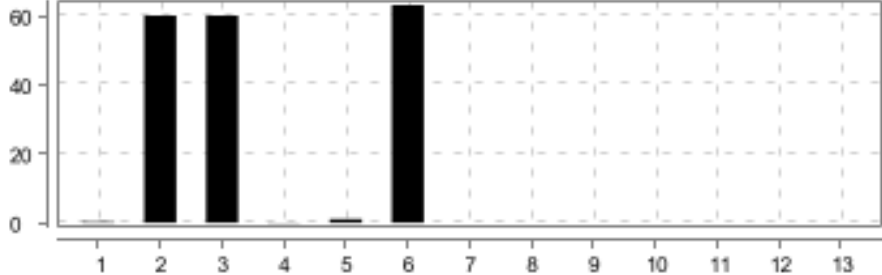
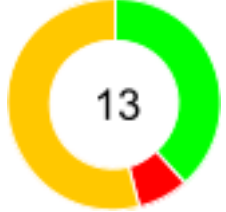
Verify the user can create a new role

<div>FAILED</div> <div>DURATION - 1 m 21.837 s</div>			<div>Steps</div> <div>Total - 13</div> <div>Pass - 12</div> <div>Fail - 1</div> <div>Skip - 0</div>	
/ 9:20:46.788 AM // 9:22:08.625 AM /				
User Management Create Role				
@UsermanagementRoles @smoke @Tharav @regression @positive @creatorole				

#	Step / Hook Details	Status	Duration
1	Given user open the URL for UserManagement	PASSED	0.716 s
2	And Validate the page is Tharav URL for UserManagement	PASSED	0.214 s
3	Given Login in the application with valid credentials	PASSED	0.498 s
4	And click on the UserMangement menu	PASSED	0.287 s
5	Then Validate I can see the usermanagement page	PASSED	1.012 s
6	When click on the create role button	PASSED	3.842 s
7	And Enter the valid Rolename	PASSED	0.142 s
8	And Enter the valid Role Description	PASSED	0.185 s
9	And Select the system role	PASSED	0.172 s
10	And select the permissions	PASSED	0.134 s
11	And click on the create role button to save the role	PASSED	0.071 s
12	Then validate the role name is in the list	PASSED	8.053 s
13	And logout of the application	FAILED	1 m 1.129 s
	java.lang.AssertionError: Expected condition failed: waiting for visibility of element located by By.xpath: //div[@class='col-11'] (tried for 50 second(s) with 500 milliseconds interval)		

#	Step / Hook Details	Status	Duration
	at org.junit.Assert.fail(Assert.java:89) at com.Tharav.stepDefinition.verifyDashboardPage.logout_of_the_application(verifyDashboardPage.java:146) at ?.logout of the application(file:///C:/Nalini/Testing/Nallas/TharavUICucumber/com.tharav.uiautomation/src/test/resources/features/verify_UserManagementPage.feature:21) * Not displayable characters are replaced by '?'.		
	AFTER_STEP - com.Tharav.stepDefinition.commonStepDefinition.attachScreenshot(io.cucumber.java.Scenario) errorscreen 	PASSED	0.135 s

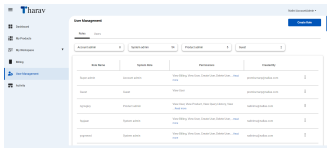
Verify the Rolename with Empty,Maxlength,Minlength,Consecutive spaces,only fullstop,.at start

FAILED DURATION - 3 m 4.873 s / 9:22:08.649 AM // 9:25:13.522 AM / User Management Create Role @UsermanagementRoles @negativerolename @Tharav @regression		Steps Total - 13 Pass - 5 Fail - 1 Skip - 7	
--	--	---	---

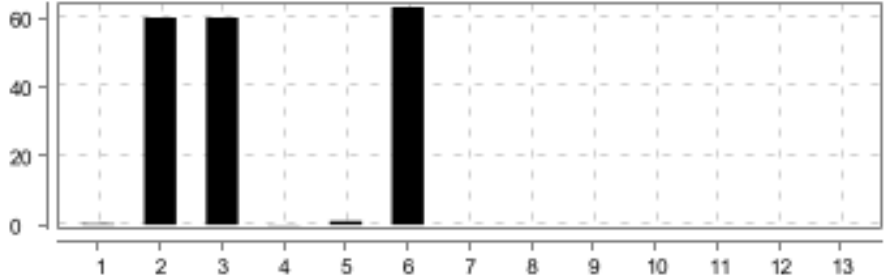
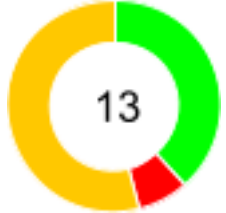
#	Step / Hook Details	Status	Duration
1	Given user open the URL for UserManagement	PASSED	0.313 s
2	And Validate the page is Tharav URL for UserManagement	PASSED	1 m 0.078 s
3	Given Login in the application with valid credentials	PASSED	1 m 0.067 s
4	And click on the UserMangement menu	PASSED	0.086 s
5	Then Validate I can see the usermanagement page	PASSED	1.014 s
6	When click on the create role button org.openqa.selenium.TimeoutException: Expected condition failed: waiting for visibility of element located by By.xpath: //div[@class='col-11'] (tried for 50 second(s) with 500 milliseconds interval) at org.openqa.selenium.support.ui.WebDriverWait.timeoutException(WebDriverWait.java:95) at org.openqa.selenium.support.ui.FluentWait.until(FluentWait.java:272) at com.Tharav.pageObject.UsermangementPage.isdisplaytoastMessage1(UsermangementPage.java:73) at com.Tharav.pageObject.UsermangementPage.clickCreateRole(UsermangementPage.java:93)	FAILED	1 m 3.135 s

#	Step / Hook Details	Status	Duration
	<p>at com.Tharav.stepDefinition.verifyUserManagementSteps.click_on_the_create_role_button(verifyUserManagementSteps.java:112) at ?.click on the create role button(file:///C:/Nalini/Testing/Nallas/TharavUICucumber/com.tharav.uiautomation/src/test/resources/features/verify_UserManagementPage.feature:28)</p> <p>Caused by: org.openqa.selenium.NoSuchElementException: no such element: Unable to locate element: {"method":"xpath","selector":"//div[@class='col-11']"} (Session info: chrome=125.0.6422.113) For documentation on this error, please visit: https://www.seleniumhq.org/exceptions/no_such_element.html Build info: version: '3.141.59', revision: 'e82be7d358', time: '2018-11-14T08:17:03' System info: host: 'LAPTOP-FRFRGCHU', ip: '192.168.86.35', os.name: 'Windows 11', os.arch: 'amd64', os.version: '10.0', java.version: '17.0.5' Driver info: org.openqa.selenium.chrome.ChromeDriver Capabilities {acceptInsecureCerts: false, browserName: chrome, browserVersion: 125.0.6422.113, chrome: {chromedriverVersion: 125.0.6422.141 (4b1e8393712..., userDataDir: C:\Users\ludhay\AppData\Loca...}, fedcm:accounts: true, goog:chromeOptions: {debuggerAddress: localhost:50821}, javascriptEnabled: true, networkConnectionEnabled: false, pageLoadStrategy: normal, platform: WINDOWS, platformName: WINDOWS, proxy: Proxy(), setWindowRect: true, strictFileInteractability: false, timeouts: {implicit: 0, pageLoad: 300000, script: 30000}, unhandledPromptBehavior: dismiss and notify, webauthn:extension:credBlob: true, webauthn:extension:largeBlob: true, webauthn:extension:minPinLength: true, webauthn:extension:prf: true, webauthn:virtualAuthenticators: true} Session ID: 63c561bb77fe44033f12659b2d3ea969 *** Element info: {Using=xpath, value=//div[@class='col-11']}</p> <p>at java.base/jdk.internal.reflect.NativeConstructorAccessorImpl.newInstance0(Native Method) at java.base/jdk.internal.reflect.NativeConstructorAccessorImpl.newInstance(NativeConstructorAccessorImpl.java:77) at java.base/jdk.internal.reflect.DelegatingConstructorAccessorImpl.newInstance(DelegatingConstructorAccessorImpl.java:45) at java.base/java.lang.reflect.Constructor.newInstanceWithCaller(Constructor.java:499) at java.base/java.lang.reflect.Constructor.newInstance(Constructor.java:480) at org.openqa.selenium.remote.http.W3CHttpResponseCodec.createException(W3CHttpResponseCodec.java:187) at org.openqa.selenium.remote.http.W3CHttpResponseCodec.decode(W3CHttpResponseCodec.java:122) at org.openqa.selenium.remote.http.W3CHttpResponseCodec.decode(W3CHttpResponseCodec.java:49) at org.openqa.selenium.remote.HttpCommandExecutor.execute(HttpCommandExecutor.java:158) at org.openqa.selenium.remote.service.DriverCommandExecutor.execute(DriverCommandExecutor.java:83) at org.openqa.selenium.remote.RemoteWebDriver.execute(RemoteWebDriver.java:552) at org.openqa.selenium.remote.RemoteWebDriver.findElement(RemoteWebDriver.java:323) at org.openqa.selenium.remote.RemoteWebDriver.findElementByXPath(RemoteWebDriver.java:428) at org.openqa.selenium.By\$ByXPath.findElement(By.java:353) at org.openqa.selenium.remote.RemoteWebDriver.findElement(RemoteWebDriver.java:315) at org.openqa.selenium.support.ui.ExpectedConditions\$7.apply(ExpectedConditions.java:205) at org.openqa.selenium.support.ui.ExpectedConditions\$7.apply(ExpectedConditions.java:201) at org.openqa.selenium.support.ui.FluentWait.until(FluentWait.java:249) at com.Tharav.pageObject.UsermangementPage.isdisplaytoastMessage1(UsermangementPage.java:73) at com.Tharav.pageObject.UsermangementPage.clickCreateRole(UsermangementPage.java:93) at com.Tharav.stepDefinition.verifyUserManagementSteps.click_on_the_create_role_button(verifyUserManagementSteps.java:112) at java.base/jdk.internal.reflect.NativeMethodAccessorImpl.invoke0(Native Method) at java.base/jdk.internal.reflect.NativeMethodAccessorImpl.invoke(NativeMethodAccessorImpl.java:77) at java.base/jdk.internal.reflect.DelegatingMethodAccessorImpl.invoke(DelegatingMethodAccessorImpl.java:43) at java.base/java.lang.reflect.Method.invoke(Method.java:568) at io.cucumber.java.Invoker.doInvoke(Invoker.java:66) at io.cucumber.java.Invoker.invoke(Invoker.java:24)</p>		

#	Step / Hook Details	Status	Duration
	at io.cucumber.java.AbstractGlueDefinition.invokeMethod(AbstractGlueDefinition.java:47) at io.cucumber.java.JavaStepDefinition.execute(JavaStepDefinition.java:29) at io.cucumber.core.runner.CoreStepDefinition.execute(CoreStepDefinition.java:66) at io.cucumber.core.runner.PickleStepDefinitionMatch.runStep(PickleStepDefinitionMatch.java:63) at io.cucumber.core.runner.ExecutionMode\$1.execute(ExecutionMode.java:10) at io.cucumber.core.runner.TestStep.executeStep(TestStep.java:84) at io.cucumber.core.runner.TestStep.run(TestStep.java:56) at io.cucumber.core.runner.PickleStepTestStep.run(PickleStepTestStep.java:51) at io.cucumber.core.runner.TestCase.run(TestCase.java:84) at io.cucumber.core.runner.Runner.runPickle(Runner.java:75) at io.cucumber.junit.PickleRunners\$NoStepDescriptions.lambda\$run\$0(PickleRunners.java:151) at io.cucumber.core.runtime.CucumberExecutionContext.lambda\$runTestCase\$5(CucumberExecutionContext.java:137) at io.cucumber.core.runtime.RethrowingThrowableCollector.executeAndThrow(RethrowingThrowableCollector.java:23) at io.cucumber.core.runtime.CucumberExecutionContext.runTestCase(CucumberExecutionContext.java:137) at io.cucumber.junit.PickleRunners\$NoStepDescriptions.run(PickleRunners.java:148) at io.cucumber.junit.FeatureRunner.runChild(FeatureRunner.java:144) at io.cucumber.junit.FeatureRunner.runChild(FeatureRunner.java:28) at org.junit.runners.ParentRunner\$4.run(ParentRunner.java:331) at org.junit.runners.ParentRunner\$1.schedule(ParentRunner.java:79) at org.junit.runners.ParentRunner.runChildren(ParentRunner.java:329) at org.junit.runners.ParentRunner.access\$100(ParentRunner.java:66) at org.junit.runners.ParentRunner\$2.evaluate(ParentRunner.java:293) at org.junit.runners.ParentRunner\$3.evaluate(ParentRunner.java:306) at org.junit.runners.ParentRunner.run(ParentRunner.java:413) at io.cucumber.junit.FeatureRunner.run(FeatureRunner.java:137) at io.cucumber.junit.Cucumber.runChild(Cucumber.java:196) at io.cucumber.junit.Cucumber.runChild(Cucumber.java:89) at org.junit.runners.ParentRunner\$4.run(ParentRunner.java:331) at org.junit.runners.ParentRunner\$1.schedule(ParentRunner.java:79) at org.junit.runners.ParentRunner.runChildren(ParentRunner.java:329) at org.junit.runners.ParentRunner.access\$100(ParentRunner.java:66) at org.junit.runners.ParentRunner\$2.evaluate(ParentRunner.java:293) at io.cucumber.core.runtime.CucumberExecutionContext.lambda\$runFeatures\$6(CucumberExecutionContext.java:148) at io.cucumber.core.runtime.CucumberExecutionContext.execute(CucumberExecutionContext.java:163) at io.cucumber.core.runtime.CucumberExecutionContext.runFeatures(CucumberExecutionContext.java:146) at io.cucumber.junit.Cucumber\$StartAndFinishTestRun.evaluate(Cucumber.java:226) at org.junit.runners.ParentRunner\$3.evaluate(ParentRunner.java:306) at org.junit.runners.ParentRunner.run(ParentRunner.java:413) at org.eclipse.jdt.internal.junit4.runner.JUnit4TestReference.run(JUnit4TestReference.java:93) at org.eclipse.jdt.internal.junit.runner.TestExecution.run(TestExecution.java:40) at org.eclipse.jdt.internal.junit.runner.RemoteTestRunner.runTests(RemoteTestRunner.java:529)		

#	Step / Hook Details	Status	Duration
	<pre>at org.eclipse.jdt.internal.junit.runner.RemoteTestRunner.runTests(RemoteTestRunner.java:756) at org.eclipse.jdt.internal.junit.runner.RemoteTestRunner.run(RemoteTestRunner.java:452) at org.eclipse.jdt.internal.junit.runner.RemoteTestRunner.main(RemoteTestRunner.java:210)</pre> <p>* Not displayable characters are replaced by '?'. </p>		
	<p>AFTER_STEP - com.Tharav.stepDefinition.commonStepDefinition.attachScreenshot(io.cucumber.java.Scenario)</p> <p>errorscreen</p> 	PASSED	0.175 s
7	Then Enter the invalid rolename	SKIPPED	0.001 s
8	And Enter the valid Role Description	SKIPPED	0.000 s
9	And Select the system role	SKIPPED	0.000 s
10	And select the permissions	SKIPPED	0.000 s
11	Then click on the create role button to save the role	SKIPPED	0.000 s
12	And validate the inlinealert with the Enter Role Name	SKIPPED	0.000 s
13	And logout of the Tharav application	SKIPPED	0.000 s

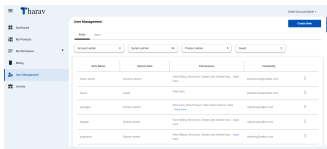
Verify the Rolename with Empty,Maxlength,Minlength,Consecutive spaces,only fullstop,.at start

FAILED DURATION - 3 m 4.910 s / 9:25:13.528 AM // 9:28:18.438 AM / User Management Create Role @UsermanagementRoles @negativerolename @Tharav @regression		Steps Total - 13 Pass - 5 Fail - 1 Skip - 7	
--	---	---	--

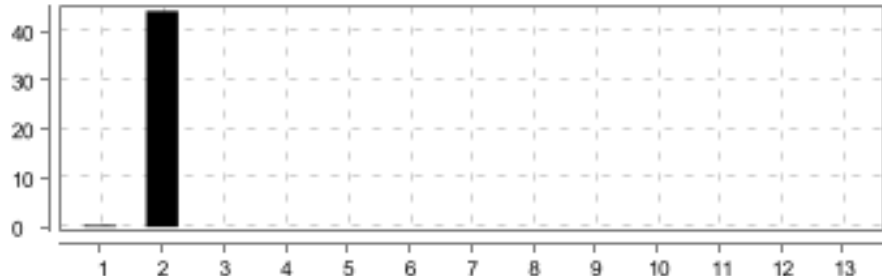
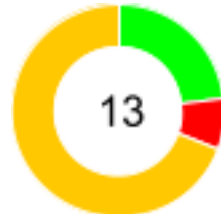
#	Step / Hook Details	Status	Duration
1	Given user open the URL for UserManagement	PASSED	0.255 s
2	And Validate the page is Tharav URL for UserManagement	PASSED	1 m 0.114 s
3	Given Login in the application with valid credentials	PASSED	1 m 0.103 s
4	And click on the UserMangement menu	PASSED	0.147 s
5	Then Validate I can see the usermanagement page	PASSED	1.015 s

#	Step / Hook Details	Status	Duration
6	<p>When click on the create role button</p> <pre> org.openqa.selenium.TimeoutException: Expected condition failed: waiting for visibility of element located by By.xpath: //div[@class='col-11'] (tried for 50 second(s) with 500 milliseconds interval) at org.openqa.selenium.support.ui.WebDriverWait.timeoutException(WebDriverWait.java:95) at org.openqa.selenium.support.ui.FluentWait.until(FluentWait.java:272) at com.Tharav.pageObject.UsermangementPage.isdisplaytoastMessage1(UsermangementPage.java:73) at com.Tharav.pageObject.UsermangementPage.clickCreateRole(UsermangementPage.java:93) at com.Tharav.stepDefinition.verifyUserManagementSteps.click_on_the_create_role_button(verifyUserManagementSteps.java:112) at ?.click on the create role button(file:///C:/Nalini/Testing/Nallas/TharavUICucumber/com.tharav.uiautomation/src/test/resources/features/ verify_UserManagementPage.feature:28) Caused by: org.openqa.selenium.NoSuchElementException: no such element: Unable to locate element: {"method":"xpath","selector":"//div[@class='col-11']"} (Session info: chrome=125.0.6422.113) For documentation on this error, please visit: https://www.seleniumhq.org/exceptions/no_such_element.html Build info: version: '3.141.59', revision: 'e82be7d358', time: '2018-11-14T08:17:03' System info: host: 'LAPTOP-FRFRGCHU', ip: '192.168.86.35', os.name: 'Windows 11', os.arch: 'amd64', os.version: '10.0', java.version: '17.0.5' Driver info: org.openqa.selenium.chrome.ChromeDriver Capabilities {acceptInsecureCerts: false, browserName: chrome, browserVersion: 125.0.6422.113, chrome: {chromedriverVersion: 125.0.6422.141 (4b1e8393712..., userDataDir: C:\Users\udhay\AppData\Loca...}, fedcm:accounts: true, goog:chromeOptions: {debuggerAddress: localhost:50821}, javascriptEnabled: true, networkConnectionEnabled: false, pageLoadStrategy: normal, platform: WINDOWS, platformName: WINDOWS, proxy: Proxy(), setWindowRect: true, strictFileInteractability: false, timeouts: {implicit: 0, pageLoad: 300000, script: 30000}, unhandledPromptBehavior: dismiss and notify, webauthn:extension:credBlob: true, webauthn:extension:largeBlob: true, webauthn:extension:minPinLength: true, webauthn:extension:prf: true, webauthn:virtualAuthenticators: true} Session ID: 63c561bb77fe44033f12659b2d3ea969 *** Element info: {Using=xpath, value=//div[@class='col-11']} at jdk.internal.reflect.GeneratedConstructorAccessor24.newInstance(Unknown Source) at java.base/jdk.internal.reflect.DelegatingConstructorAccessorImpl.newInstance(DelegatingConstructorAccessorImpl.java:45) at java.base/java.lang.reflect.Constructor.newInstanceWithCaller(Constructor.java:499) at java.base/java.lang.reflect.Constructor.newInstance(Constructor.java:480) at org.openqa.selenium.remote.http.W3CHttpResponseCodec.createException(W3CHttpResponseCodec.java:187) at org.openqa.selenium.remote.http.W3CHttpResponseCodec.decode(W3CHttpResponseCodec.java:122) at org.openqa.selenium.remote.http.W3CHttpResponseCodec.decode(W3CHttpResponseCodec.java:49) at org.openqa.selenium.remote.HttpCommandExecutor.execute(HttpCommandExecutor.java:158) at org.openqa.selenium.remote.service.DriverCommandExecutor.execute(DriverCommandExecutor.java:83) at org.openqa.selenium.remote.RemoteWebDriver.execute(RemoteWebDriver.java:552) at org.openqa.selenium.remote.RemoteWebDriver.findElement(RemoteWebDriver.java:323) at org.openqa.selenium.remote.RemoteWebDriver.findElementByXPath(RemoteWebDriver.java:428) at org.openqa.selenium.By\$ByXPath.findElement(By.java:353) at org.openqa.selenium.remote.RemoteWebDriver.findElement(RemoteWebDriver.java:315) at org.openqa.selenium.support.ui.ExpectedConditions\$7.apply(ExpectedConditions.java:205) at org.openqa.selenium.support.ui.ExpectedConditions\$7.apply(ExpectedConditions.java:201) at org.openqa.selenium.support.ui.FluentWait.until(FluentWait.java:249) at com.Tharav.pageObject.UsermangementPage.isdisplaytoastMessage1(UsermangementPage.java:73) at com.Tharav.pageObject.UsermangementPage.clickCreateRole(UsermangementPage.java:93) at com.Tharav.stepDefinition.verifyUserManagementSteps.click_on_the_create_role_button(verifyUserManagementSteps.java:112) </pre>	FAILED	1 m 3.087 s

#	Step / Hook Details	Status	Duration
	at java.base/jdk.internal.reflect.NativeMethodAccessorImpl.invoke0(Native Method) at java.base/jdk.internal.reflect.NativeMethodAccessorImpl.invoke(NativeMethodAccessorImpl.java:77) at java.base/jdk.internal.reflect.DelegatingMethodAccessorImpl.invoke(DelegatingMethodAccessorImpl.java:43) at java.base/java.lang.reflect.Method.invoke(Method.java:568) at io.cucumber.java.Invoker.doInvoke(Invoker.java:66) at io.cucumber.java.Invoker.invoke(Invoker.java:24) at io.cucumber.java.AbstractGlueDefinition.invokeMethod(AbstractGlueDefinition.java:47) at io.cucumber.java.JavaStepDefinition.execute(JavaStepDefinition.java:29) at io.cucumber.core.runner.CoreStepDefinition.execute(CoreStepDefinition.java:66) at io.cucumber.core.runner.PickleStepDefinitionMatch.runStep(PickleStepDefinitionMatch.java:63) at io.cucumber.core.runner.ExecutionMode\$1.execute(ExecutionMode.java:10) at io.cucumber.core.runner.TestStep.executeStep(TestStep.java:84) at io.cucumber.core.runner.TestStep.run(TestStep.java:56) at io.cucumber.core.runner.PickleStepTestStep.run(PickleStepTestStep.java:51) at io.cucumber.core.runner.TestCase.run(TestCase.java:84) at io.cucumber.core.runner.Runner.runPickle(Runner.java:75) at io.cucumber.junit.PickleRunners\$NoStepDescriptions.lambda\$run\$0(PickleRunners.java:151) at io.cucumber.core.runtime.CucumberExecutionContext.lambda\$runTestCase\$5(CucumberExecutionContext.java:137) at io.cucumber.core.runtime.RethrowingThrowableCollector.executeAndThrow(RethrowingThrowableCollector.java:23) at io.cucumber.core.runtime.CucumberExecutionContext.runTestCase(CucumberExecutionContext.java:137) at io.cucumber.junit.PickleRunners\$NoStepDescriptions.run(PickleRunners.java:148) at io.cucumber.junit.FeatureRunner.runChild(FeatureRunner.java:144) at io.cucumber.junit.FeatureRunner.runChild(FeatureRunner.java:28) at org.junit.runners.ParentRunner\$4.run(ParentRunner.java:331) at org.junit.runners.ParentRunner\$1.schedule(ParentRunner.java:79) at org.junit.runners.ParentRunner.runChildren(ParentRunner.java:329) at org.junit.runners.ParentRunner.access\$100(ParentRunner.java:66) at org.junit.runners.ParentRunner\$2.evaluate(ParentRunner.java:293) at org.junit.runners.ParentRunner\$3.evaluate(ParentRunner.java:306) at org.junit.runners.ParentRunner.run(ParentRunner.java:413) at io.cucumber.junit.FeatureRunner.run(FeatureRunner.java:137) at io.cucumber.junit.Cucumber.runChild(Cucumber.java:196) at io.cucumber.junit.Cucumber.runChild(Cucumber.java:89) at org.junit.runners.ParentRunner\$4.run(ParentRunner.java:331) at org.junit.runners.ParentRunner\$1.schedule(ParentRunner.java:79) at org.junit.runners.ParentRunner.runChildren(ParentRunner.java:329) at org.junit.runners.ParentRunner.access\$100(ParentRunner.java:66) at org.junit.runners.ParentRunner\$2.evaluate(ParentRunner.java:293) at io.cucumber.core.runtime.CucumberExecutionContext.lambda\$runFeatures\$6(CucumberExecutionContext.java:148) at io.cucumber.core.runtime.CucumberExecutionContext.execute(CucumberExecutionContext.java:163) at io.cucumber.core.runtime.CucumberExecutionContext.runFeatures(CucumberExecutionContext.java:146)		

#	Step / Hook Details	Status	Duration
	<pre> at io.cucumber.junit.Cucumber\$StartAndFinishTestRun.evaluate(Cucumber.java:226) at org.junit.runners.ParentRunner\$3.evaluate(ParentRunner.java:306) at org.junit.runners.ParentRunner.run(ParentRunner.java:413) at org.eclipse.jdt.internal.junit4.runner.JUnit4TestReference.run(JUnit4TestReference.java:93) at org.eclipse.jdt.internal.junit.runner.TestExecution.run(TestExecution.java:40) at org.eclipse.jdt.internal.junit.runner.RemoteTestRunner.runTests(RemoteTestRunner.java:529) at org.eclipse.jdt.internal.junit.runner.RemoteTestRunner.runTests(RemoteTestRunner.java:756) at org.eclipse.jdt.internal.junit.runner.RemoteTestRunner.run(RemoteTestRunner.java:452) at org.eclipse.jdt.internal.junit.runner.RemoteTestRunner.main(RemoteTestRunner.java:210) </pre> <p>* Not displayable characters are replaced by '?'. </p>		
	AFTER_STEP - com.Tharav.stepDefinition.commonStepDefinition.attachScreenshot(io.cucumber.java.Scenario) errorscreen	PASSED	0.183 s
			
7	Then Enter the invalid rolename min	SKIPPED	0.000 s
8	And Enter the valid Role Description	SKIPPED	0.001 s
9	And Select the system role	SKIPPED	0.000 s
10	And select the permissions	SKIPPED	0.000 s
11	Then click on the create role button to save the role	SKIPPED	0.000 s
12	And validate the inlinealert with the Enter Role Name Min of 3 Characters Required	SKIPPED	0.000 s
13	And logout of the Tharav application	SKIPPED	0.000 s

Verify the Rolename with Empty,Maxlength,Minlength,Consecutive spaces,only fullstop,.at start

<div>FAILED</div> <div>DURATION - 44.552 s</div>			<div>Steps</div> <div>Total - 13</div> <div>Pass - 3</div> <div>Fail - 1</div> <div>Skip - 9</div>	
/ 9:28:18.449 AM // 9:29:03.001 AM /				
User Management Create Role				
@UsermanagementRoles @negativerolename @Tharav @regression				

#	Step / Hook Details	Status	Duration
1	Given user open the URL for UserManagement	PASSED	0.333 s
2	And Validate the page is Tharav URL for UserManagement	PASSED	44.180 s
3	Given Login in the application with valid credentials	PASSED	0.018 s
4	And click on the UserMangement menu	FAILED	0.008 s
	<p>org.openqa.selenium.NoSuchWindowException: no such window: target window already closed from unknown error: web view not found (Session info: chrome=125.0.6422.113) Build info: version: '3.141.59', revision: 'e82be7d358', time: '2018-11-14T08:17:03' System info: host: 'LAPTOP-FRFRGCHU', ip: '192.168.86.35', os.name: 'Windows 11', os.arch: 'amd64', os.version: '10.0', java.version: '17.0.5' Driver info: org.openqa.selenium.chrome.ChromeDriver Capabilities {acceptInsecureCerts: false, browserName: chrome, browserVersion: 125.0.6422.113, chrome: {chromedriverVersion: 125.0.6422.141 (4b1e8393712..., userDataDir: C:\Users\ludhay\AppData\Loca...}, fedcm:accounts: true, goog:chromeOptions: {debuggerAddress: localhost:50821}, javascriptEnabled: true, networkConnectionEnabled: false, pageLoadStrategy: normal, platform: WINDOWS, platformName: WINDOWS, proxy: Proxy(), setWindowRect: true, strictFileInteractability: false, timeouts: {implicit: 0, pageLoad: 300000, script: 30000}, unhandledPromptBehavior: dismiss and notify, webauthn:extension:credBlob: true, webauthn:extension:largeBlob: true, webauthn:extension:minPinLength: true, webauthn:extension:prf: true, webauthn:virtualAuthenticators: true} Session ID: 63c561bb77fe44033f12659b2d3ea969 *** Element info: {Using=xpath, value=//div[contains(text(),'User Management')]} at java.base/jdk.internal.reflect.NativeConstructorAccessorImpl.newInstance0(Native Method) at java.base/jdk.internal.reflect.NativeConstructorAccessorImpl.newInstance(NativeConstructorAccessorImpl.java:77) at java.base/jdk.internal.reflect.DelegatingConstructorAccessorImpl.newInstance(DelegatingConstructorAccessorImpl.java:45) at java.base/java.lang.reflect.Constructor.newInstanceWithCaller(Constructor.java:499) at java.base/java.lang.reflect.Constructor.newInstance(Constructor.java:480) at org.openqa.selenium.remote.http.W3CHttpResponseCodec.createException(W3CHttpResponseCodec.java:187) at org.openqa.selenium.remote.http.W3CHttpResponseCodec.decode(W3CHttpResponseCodec.java:122) at org.openqa.selenium.remote.http.W3CHttpResponseCodec.decode(W3CHttpResponseCodec.java:49) at org.openqa.selenium.remote.HttpCommandExecutor.execute(HttpCommandExecutor.java:158) at org.openqa.selenium.remote.service.DriverCommandExecutor.execute(DriverCommandExecutor.java:83) at org.openqa.selenium.remote.RemoteWebDriver.execute(RemoteWebDriver.java:552) at org.openqa.selenium.remote.RemoteWebDriver.findElement(RemoteWebDriver.java:323) at org.openqa.selenium.remote.RemoteWebDriver.findElementByXPath(RemoteWebDriver.java:428) at org.openqa.selenium.By\$ByXPath.findElement(By.java:353) at org.openqa.selenium.remote.RemoteWebDriver.findElement(RemoteWebDriver.java:315) at com.Tharav.pageObject.UsermangementPage.clickUsermangementMenu(UsermangementPage.java:89) at com.Tharav.stepDefinition.verifyUserManagementSteps.click_on_the_user_mangement_menu(verifyUserManagementSteps.java:92) at ?.click on the UserMangement menu(file:///C:/Nalini/Testing/Nallas/TharavUICucumber/com.tharav.uiautomation/src/test/resources/features/verify_UserManagementPage.feature:26) * Not displayable characters are replaced by '?'. </p>		
	AFTER_STEP - com.Tharav.stepDefinition.commonStepDefinition.attachScreenshot(io.cucumber.java.Scenario)	FAILED	0.005 s
	<p>org.openqa.selenium.NoSuchWindowException: no such window: target window already closed from unknown error: web view not found (Session info: chrome=125.0.6422.113) Build info: version: '3.141.59', revision: 'e82be7d358', time: '2018-11-14T08:17:03' System info: host: 'LAPTOP-FRFRGCHU', ip: '192.168.86.35', os.name: 'Windows 11', os.arch: 'amd64', os.version: '10.0', java.version: '17.0.5' Driver info: org.openqa.selenium.chrome.ChromeDriver Capabilities {acceptInsecureCerts: false, browserName: chrome, browserVersion: 125.0.6422.113, chrome: {chromedriverVersion: 125.0.6422.141 (4b1e8393712..., userDataDir: C:\Users\ludhay\AppData\Loca...}, fedcm:accounts: true, goog:chromeOptions: {debuggerAddress: localhost:50821}, javascriptEnabled: true, networkConnectionEnabled: false, pageLoadStrategy: </p>		

#	Step / Hook Details	Status	Duration
	<p>normal, platform: WINDOWS, platformName: WINDOWS, proxy: Proxy(), setWindowRect: true, strictFileInteractability: false, timeouts: {implicit: 0, pageLoad: 300000, script: 30000}, unhandledPromptBehavior: dismiss and notify, webauthn:extension:credBlob: true, webauthn:extension:largeBlob: true, webauthn:extension:minPinLength: true, webauthn:extension:prf: true, webauthn:virtualAuthenticators: true} Session ID: 63c561bb77fe44033f12659b2d3ea969</p> <p>at java.base/jdk.internal.reflect.NativeConstructorAccessorImpl.newInstance0(Native Method) at java.base/jdk.internal.reflect.NativeConstructorAccessorImpl.newInstance(NativeConstructorAccessorImpl.java:77) at java.base/jdk.internal.reflect.DelegatingConstructorAccessorImpl.newInstance(DelegatingConstructorAccessorImpl.java:45) at java.base/java.lang.reflect.Constructor.newInstanceWithCaller(Constructor.java:499) at java.base/java.lang.reflect.Constructor.newInstance(Constructor.java:480) at org.openqa.selenium.remote.http.W3CHttpResponseCodec.createException(W3CHttpResponseCodec.java:187) at org.openqa.selenium.remote.http.W3CHttpResponseCodec.decode(W3CHttpResponseCodec.java:122) at org.openqa.selenium.remote.http.W3CHttpResponseCodec.decode(W3CHttpResponseCodec.java:49) at org.openqa.selenium.remote.HttpCommandExecutor.execute(HttpCommandExecutor.java:158) at org.openqa.selenium.remote.service.DriverCommandExecutor.execute(DriverCommandExecutor.java:83) at org.openqa.selenium.remote.RemoteWebDriver.execute(RemoteWebDriver.java:552) at org.openqa.selenium.remote.RemoteWebDriver.execute(RemoteWebDriver.java:609) at org.openqa.selenium.remote.RemoteWebDriver.getScreenshotAs(RemoteWebDriver.java:295) at com.Tharav.stepDefinition.commonStepDefinition.attachScreenshot(commonStepDefinition.java:66)</p>		
5	Then Validate I can see the usermanagement page	SKIPPED	0.000 s
6	When click on the create role button	SKIPPED	0.000 s
7	Then Enter the invalid rolename max	SKIPPED	0.000 s
8	And Enter the valid Role Description	SKIPPED	0.000 s
9	And Select the system role	SKIPPED	0.000 s
10	And select the permissions	SKIPPED	0.000 s
11	Then click on the create role button to save the role	SKIPPED	0.000 s
12	And validate the inlinealert with the Role Name max length is not greater than 50	SKIPPED	0.000 s
13	And logout of the Tharav application	SKIPPED	0.000 s

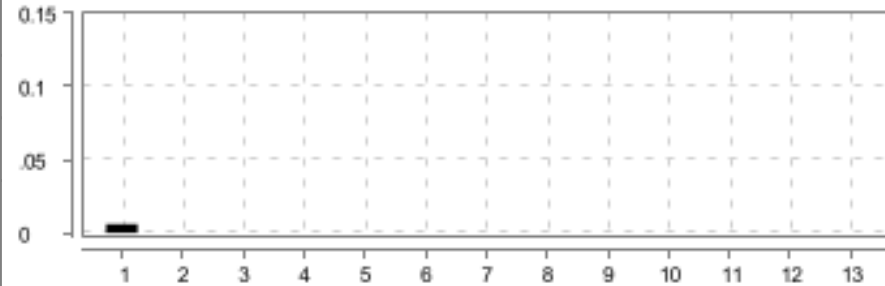
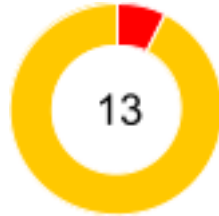
Verify the Roledescription with empty and Maxlength

FAILED DURATION - 0.020 s / 9:29:03.010 AM // 9:29:03.030 AM / User Management Create Role @UsermanagementRoles @negativeroledesc @Tharav @regression		Steps Total - 13 Pass - 0 Fail - 1 Skip - 12	
--	--	--	--

#	Step / Hook Details	Status	Duration
1	<p>Given user open the URL for UserManagement</p> <pre> java.lang.AssertionError: no such window: target window already closed from unknown error: web view not found (Session info: chrome=125.0.6422.113) Build info: version: '3.141.59', revision: 'e82be7d358', time: '2018-11-14T08:17:03' System info: host: 'LAPTOP- FRFRGCHU', ip: '192.168.86.35', os.name: 'Windows 11', os.arch: 'amd64', os.version: '10.0', java.version: '17.0.5' Driver info: org.openqa. selenium.chrome.ChromeDriver Capabilities {acceptInsecureCerts: false, browserName: chrome, browserVersion: 125.0.6422.113, chrome: {chromedriverVersion: 125.0.6422.141 (4b1e8393712..., userDataDir: C:\Users\ludhay\AppData\Loca...}, fedcm:accounts: true, goog:chromeOptions: {debuggerAddress: localhost:50821}, javascriptEnabled: true, networkConnectionEnabled: false, pageLoadStrategy: normal, platform: WINDOWS, platformName: WINDOWS, proxy: Proxy(), setWindowRect: true, strictFileInteractability: false, timeouts: {implicit: 0, pageLoad: 300000, script: 30000}, unhandledPromptBehavior: dismiss and notify, webauthn:extension:credBlob: true, webauthn:extension:largeBlob: true, webauthn:extension:minPinLength: true, webauthn:extension:prf: true, webauthn:virtualAuthenticators: true} Session ID: 63c561bb77fe44033f12659b2d3ea969 at org.junit.Assert.fail(Assert.java:89) at com.Tharav.stepDefinition.verifyUserManagementSteps.user_open_the_url_for_UserManagement(verifyUserManagementSteps.java:45) at ?.user open the URL for UserManagement(file:///C:/Nalini/Testing/Nallas/TharavUICucumber/com.tharav.uiautomation/src/test/resources/ features/verify_UserManagementPage.feature:6) * Not displayable characters are replaced by '?'. </pre>	FAILED	0.008 s
	<p>AFTER_STEP - com.Tharav.stepDefinition.commonStepDefinition.attachScreenshot(io.cucumber.java.Scenario)</p> <pre> org.openqa.selenium.NoSuchWindowException: no such window: target window already closed from unknown error: web view not found (Session info: chrome=125.0.6422.113) Build info: version: '3.141.59', revision: 'e82be7d358', time: '2018-11-14T08:17:03' System info: host: 'LAPTOP-FRFRGCHU', ip: '192.168.86.35', os.name: 'Windows 11', os.arch: 'amd64', os.version: '10.0', java.version: '17.0.5' Driver info: org. openqa.selenium.chrome.ChromeDriver Capabilities {acceptInsecureCerts: false, browserName: chrome, browserVersion: 125.0.6422.113, chrome: {chromedriverVersion: 125.0.6422.141 (4b1e8393712..., userDataDir: C:\Users\ludhay\AppData\Loca...}, fedcm:accounts: true, goog:chromeOptions: {debuggerAddress: localhost:50821}, javascriptEnabled: true, networkConnectionEnabled: false, pageLoadStrategy: normal, platform: WINDOWS, platformName: WINDOWS, proxy: Proxy(), setWindowRect: true, strictFileInteractability: false, timeouts: {implicit: 0, pageLoad: 300000, script: 30000}, unhandledPromptBehavior: dismiss and notify, webauthn:extension:credBlob: true, webauthn:extension:largeBlob: true, webauthn:extension:minPinLength: true, webauthn:extension:prf: true, webauthn:virtualAuthenticators: true} Session ID: 63c561bb77fe44033f12659b2d3ea969 at java.base/jdk.internal.reflect.NativeConstructorAccessorImpl.newInstance0(Native Method) at java.base/jdk.internal.reflect.NativeConstructorAccessorImpl.newInstance(NativeConstructorAccessorImpl.java:77) at java.base/jdk.internal.reflect.DelegatingConstructorAccessorImpl.newInstance(DelegatingConstructorAccessorImpl.java:45) at java.base/java.lang.reflect.Constructor.newInstanceWithCaller(Constructor.java:499) at java.base/java.lang.reflect.Constructor.newInstance(Constructor.java:480) at org.openqa.selenium.remote.http.W3CHttpResponseCodec.createException(W3CHttpResponseCodec.java:187) at org.openqa.selenium.remote.http.W3CHttpResponseCodec.decode(W3CHttpResponseCodec.java:122) at org.openqa.selenium.remote.http.W3CHttpResponseCodec.decode(W3CHttpResponseCodec.java:49) at org.openqa.selenium.remote.HttpCommandExecutor.execute(HttpCommandExecutor.java:158) at org.openqa.selenium.remote.service.DriverCommandExecutor.execute(DriverCommandExecutor.java:83) at org.openqa.selenium.remote.RemoteWebDriver.execute(RemoteWebDriver.java:552) at org.openqa.selenium.remote.RemoteWebDriver.execute(RemoteWebDriver.java:609) at org.openqa.selenium.remote.RemoteWebDriver.getScreenshotAs(RemoteWebDriver.java:295) at com.Tharav.stepDefinition.commonStepDefinition.attachScreenshot(commonStepDefinition.java:66) </pre>	FAILED	0.003 s

#	Step / Hook Details	Status	Duration
2	And Validate the page is Tharav URL for UserManagement	SKIPPED	0.000 s
3	Given Login in the application with valid credentials	SKIPPED	0.000 s
4	And click on the UserMangement menu	SKIPPED	0.000 s
5	Then Validate I can see the usermanagement page	SKIPPED	0.000 s
6	When click on the create role button	SKIPPED	0.000 s
7	And Enter the valid Rolename	SKIPPED	0.000 s
8	And Enter the Invalid Role Description empty	SKIPPED	0.000 s
9	And Select the system role	SKIPPED	0.000 s
10	And select the permissions	SKIPPED	0.001 s
11	Then click on the create role button to save the role	SKIPPED	0.000 s
12	And validate the inlinealert with the Enter the Role Description	SKIPPED	0.001 s
13	And logout of the Tharav application	SKIPPED	0.000 s

Verify the Roledescription with empty and Maxlength

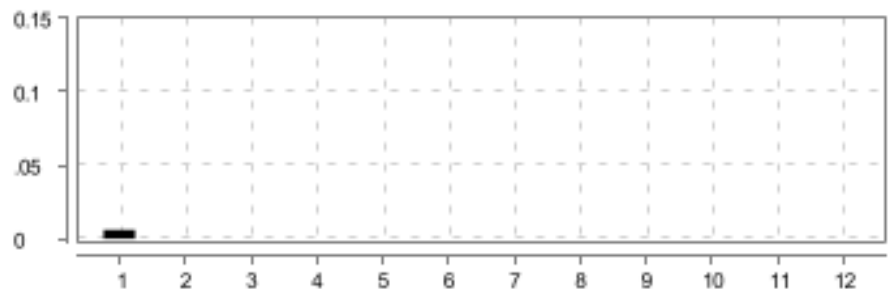

<div>FAILED</div> <div>DURATION - 0.014 s</div>		<div></div>	<div>Steps</div> <div>Total - 13</div> <div>Pass - 0</div> <div>Fail - 1</div> <div>Skip - 12</div>	<div></div>
<div>/ 9:29:03.038 AM // 9:29:03.052 AM /</div>				
<div>User Management Create Role</div>				
<div>@UsermanagementRoles @negativeroledesc @Tharav @regression</div>				

#	Step / Hook Details	Status	Duration
1	Given user open the URL for UserManagement java.lang.AssertionError: no such window: target window already closed from unknown error: web view not found (Session info: chrome=125.0.6422.113) Build info: version: '3.141.59', revision: 'e82be7d358', time: '2018-11-14T08:17:03' System info: host: 'LAPTOP-FRFRGCHU', ip: '192.168.86.35', os.name: 'Windows 11', os.arch: 'amd64', os.version: '10.0', java.version: '17.0.5' Driver info: org.openqa.selenium.chrome.ChromeDriver Capabilities {acceptInsecureCerts: false, browserName: chrome, browserVersion: 125.0.6422.113, chrome: {chromedriverVersion: 125.0.6422.141 (4b1e8393712..., userDataDir: C:\Users\ludhay\AppData\Loca..., fedcm:accounts: true, goog:chromeOptions: {debuggerAddress: localhost:50821}, javascriptEnabled: true, networkConnectionEnabled: false, pageLoadStrategy: normal, platform: WINDOWS, platformName: WINDOWS, proxy: Proxy(), setWindowRect: true, strictFileInteractability: false, timeouts: {implicit: 0, pageLoad: 300000, script: 30000}, unhandledPromptBehavior: dismiss and notify, webauthn:extension:credBlob: true, webauthn:extension:largeBlob: true, webauthn:extension:minPinLength: true, webauthn:extension:prf: true, webauthn:virtualAuthenticators: true} Session ID: 63c561bb77fe44033f12659b2d3ea969 at org.junit.Assert.fail(Assert.java:89)	FAILED	0.006 s

#	Step / Hook Details	Status	Duration
	<p>at com.Tharav.stepDefinition.verifyUserManagementSteps.user_open_the_url_for_UserManagement(verifyUserManagementSteps.java:45) at ?.user open the URL for UserManagement(file:///C:/Nalini/Testing/Nallas/TharavUICucumber/com.tharav.uiautomation/src/test/resources/features/verify_UserManagementPage.feature:6) * Not displayable characters are replaced by '?'. </p>		
	<p>AFTER_STEP - com.Tharav.stepDefinition.commonStepDefinition.attachScreenshot(io.cucumber.java.Scenario)</p> <p>org.openqa.selenium.NoSuchWindowException: no such window: target window already closed from unknown error: web view not found (Session info: chrome=125.0.6422.113) Build info: version: '3.141.59', revision: 'e82be7d358', time: '2018-11-14T08:17:03' System info: host: 'LAPTOP-FRFRGCHU', ip: '192.168.86.35', os.name: 'Windows 11', os.arch: 'amd64', os.version: '10.0', java.version: '17.0.5' Driver info: org.openqa.selenium.chrome.ChromeDriver Capabilities {acceptInsecureCerts: false, browserName: chrome, browserVersion: 125.0.6422.113, chrome: {chromedriverVersion: 125.0.6422.141 (4b1e8393712..., userDataDir: C:\Users\ludhay\AppData\Loca...}, fedcm:accounts: true, goog:chromeOptions: {debuggerAddress: localhost:50821}, javascriptEnabled: true, networkConnectionEnabled: false, pageLoadStrategy: normal, platform: WINDOWS, platformName: WINDOWS, proxy: Proxy(), setWindowRect: true, strictFileInteractability: false, timeouts: {implicit: 0, pageLoad: 300000, script: 30000}, unhandledPromptBehavior: dismiss and notify, webauthn:extension:credBlob: true, webauthn:extension:largeBlob: true, webauthn:extension:minPinLength: true, webauthn:extension:prf: true, webauthn:virtualAuthenticators: true} Session ID: 63c561bb77fe44033f12659b2d3ea969 at java.base/jdk.internal.reflect.NativeConstructorAccessorImpl.newInstance0(Native Method) at java.base/jdk.internal.reflect.NativeConstructorAccessorImpl.newInstance(NativeConstructorAccessorImpl.java:77) at java.base/jdk.internal.reflect.DelegatingConstructorAccessorImpl.newInstance(DelegatingConstructorAccessorImpl.java:45) at java.base/java.lang.reflect.Constructor.newInstanceWithCaller(Constructor.java:499) at java.base/java.lang.reflect.Constructor.newInstance(Constructor.java:480) at org.openqa.selenium.remote.http.W3CHttpResponseCodec.createException(W3CHttpResponseCodec.java:187) at org.openqa.selenium.remote.http.W3CHttpResponseCodec.decode(W3CHttpResponseCodec.java:122) at org.openqa.selenium.remote.http.W3CHttpResponseCodec.decode(W3CHttpResponseCodec.java:49) at org.openqa.selenium.remote.HttpCommandExecutor.execute(HttpCommandExecutor.java:158) at org.openqa.selenium.remote.service.DriverCommandExecutor.execute(DriverCommandExecutor.java:83) at org.openqa.selenium.remote.RemoteWebDriver.execute(RemoteWebDriver.java:552) at org.openqa.selenium.remote.RemoteWebDriver.execute(RemoteWebDriver.java:609) at org.openqa.selenium.remote.RemoteWebDriver.getScreenshotAs(RemoteWebDriver.java:295) at com.Tharav.stepDefinition.commonStepDefinition.attachScreenshot(commonStepDefinition.java:66)</p>	FAILED	0.003 s
2	And Validate the page is Tharav URL for UserManagement	SKIPPED	0.000 s
3	Given Login in the application with valid credentials	SKIPPED	0.000 s
4	And click on the UserMangement menu	SKIPPED	0.000 s
5	Then Validate I can see the usermanagement page	SKIPPED	0.000 s
6	When click on the create role button	SKIPPED	0.000 s
7	And Enter the valid Rolename	SKIPPED	0.000 s
8	And Enter the Invalid Role Description max	SKIPPED	0.000 s
9	And Select the system role	SKIPPED	0.000 s
10	And select the permissions	SKIPPED	0.000 s
11	Then click on the create role button to save the role	SKIPPED	0.000 s

#	Step / Hook Details	Status	Duration
12	And validate the inlinealert with the Role Description max length is not greater than 256	SKIPPED	0.000 s
13	And logout of the Tharav application	SKIPPED	0.000 s

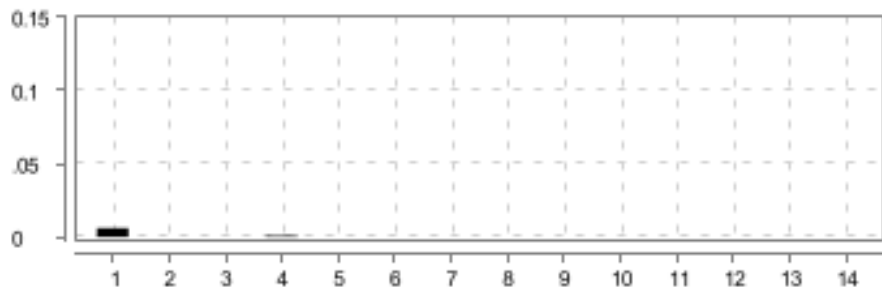
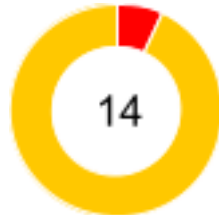
Verify the SystemRole with empty select

<div>FAILED</div> <div>DURATION - 0.016 s</div>		<div></div>	<div>Steps</div> <div>Total - 12</div> <div>Pass - 0</div> <div>Fail - 1</div> <div>Skip - 11</div>	<div></div>
/ 9:29:03.058 AM // 9:29:03.074 AM /				
User Management Create Role				
@UsermanagementRoles @Tharav @regression @negativesystemrole				

#	Step / Hook Details	Status	Duration
1	<p>Given user open the URL for UserManagement</p> <pre>java.lang.AssertionError: no such window: target window already closed from unknown error: web view not found (Session info: chrome=125.0.6422.113) Build info: version: '3.141.59', revision: 'e82be7d358', time: '2018-11-14T08:17:03' System info: host: 'LAPTOP-FRFRGCHU', ip: '192.168.86.35', os.name: 'Windows 11', os.arch: 'amd64', os.version: '10.0', java.version: '17.0.5' Driver info: org.openqa.selenium.chrome.ChromeDriver Capabilities {acceptInsecureCerts: false, browserName: chrome, browserVersion: 125.0.6422.113, chrome: {chromedriverVersion: 125.0.6422.141 (4b1e8393712..., userDataDir: C:\Users\ludhay\AppData\Loca...}, fedcm:accounts: true, goog:chromeOptions: {debuggerAddress: localhost:50821}, javascriptEnabled: true, networkConnectionEnabled: false, pageLoadStrategy: normal, platform: WINDOWS, platformName: WINDOWS, proxy: Proxy(), setWindowRect: true, strictFileInteractability: false, timeouts: {implicit: 0, pageLoad: 300000, script: 30000}, unhandledPromptBehavior: dismiss and notify, webauthn:extension:credBlob: true, webauthn:extension:largeBlob: true, webauthn:extension:minPinLength: true, webauthn:extension:prf: true, webauthn:virtualAuthenticators: true} Session ID: 63c561bb77fe44033f12659b2d3ea969 at org.junit.Assert.fail(Assert.java:89) at com.Tharav.stepDefinition.verifyUserManagementSteps.user_open_the_url_for_UserManagement(verifyUserManagementSteps.java:45) at ?.user open the URL for UserManagement(file:///C:/Nalini/Testing/Nallas/TharavUICucumber/com.tharav.uiautomation/src/test/resources/features/verify_UserManagementPage.feature:6) * Not displayable characters are replaced by '?'. </pre>	FAILED	0.006 s
	<p>AFTER_STEP - com.Tharav.stepDefinition.commonStepDefinition.attachScreenshot(io.cucumber.java.Scenario)</p> <pre>org.openqa.selenium.NoSuchWindowException: no such window: target window already closed from unknown error: web view not found (Session info: chrome=125.0.6422.113) Build info: version: '3.141.59', revision: 'e82be7d358', time: '2018-11-14T08:17:03' System info: host: 'LAPTOP-FRFRGCHU', ip: '192.168.86.35', os.name: 'Windows 11', os.arch: 'amd64', os.version: '10.0', java.version: '17.0.5' Driver info: org.openqa.selenium.chrome.ChromeDriver Capabilities {acceptInsecureCerts: false, browserName: chrome, browserVersion: 125.0.6422.113, chrome: {chromedriverVersion: 125.0.6422.141 (4b1e8393712..., userDataDir: C:\Users\ludhay\AppData\Loca...}, fedcm:accounts: true, goog:chromeOptions: {debuggerAddress: localhost:50821}, javascriptEnabled: true, networkConnectionEnabled: false, pageLoadStrategy: normal, platform: WINDOWS, platformName: WINDOWS, proxy: Proxy(), setWindowRect: true, strictFileInteractability: false, timeouts: {implicit: 0, pageLoad: 300000, script: 30000}, unhandledPromptBehavior: dismiss and notify, webauthn:extension:credBlob: true, </pre>	FAILED	0.004 s

#	Step / Hook Details	Status	Duration
	webauthn:extension:largeBlob: true, webauthn:extension:minPinLength: true, webauthn:extension:prf: true, webauthn:virtualAuthenticators: true} Session ID: 63c561bb77fe44033f12659b2d3ea969 at java.base/jdk.internal.reflect.NativeConstructorAccessorImpl.newInstance0(Native Method) at java.base/jdk.internal.reflect.NativeConstructorAccessorImpl.newInstance(NativeConstructorAccessorImpl.java:77) at java.base/jdk.internal.reflect.DelegatingConstructorAccessorImpl.newInstance(DelegatingConstructorAccessorImpl.java:45) at java.base/java.lang.reflect.Constructor.newInstanceWithCaller(Constructor.java:499) at java.base/java.lang.reflect.Constructor.newInstance(Constructor.java:480) at org.openqa.selenium.remote.http.W3CHttpResponseCodec.createException(W3CHttpResponseCodec.java:187) at org.openqa.selenium.remote.http.W3CHttpResponseCodec.decode(W3CHttpResponseCodec.java:122) at org.openqa.selenium.remote.http.W3CHttpResponseCodec.decode(W3CHttpResponseCodec.java:49) at org.openqa.selenium.remote.HttpCommandExecutor.execute(HttpCommandExecutor.java:158) at org.openqa.selenium.remote.service.DriverCommandExecutor.execute(DriverCommandExecutor.java:83) at org.openqa.selenium.remote.RemoteWebDriver.execute(RemoteWebDriver.java:552) at org.openqa.selenium.remote.RemoteWebDriver.execute(RemoteWebDriver.java:609) at org.openqa.selenium.remote.RemoteWebDriver.getScreenshotAs(RemoteWebDriver.java:295) at com.Tharav.stepDefinition.commonStepDefinition.attachScreenshot(commonStepDefinition.java:66)		
2	And Validate the page is Tharav URL for UserManagement	SKIPPED	0.000 s
3	Given Login in the application with valid credentials	SKIPPED	0.000 s
4	And click on the UserMangement menu	SKIPPED	0.000 s
5	Then Validate I can see the usermanagement page	SKIPPED	0.000 s
6	When click on the create role button	SKIPPED	0.000 s
7	Then Enter the valid Rolename	SKIPPED	0.000 s
8	Then Enter the valid Role Description	SKIPPED	0.000 s
9	And select the permissions	SKIPPED	0.000 s
10	Then click on the create role button to save the role	SKIPPED	0.000 s
11	And validate the inlinealert of systemrole with the Please Select System Roles	SKIPPED	0.000 s
12	And logout of the Tharav application	SKIPPED	0.000 s

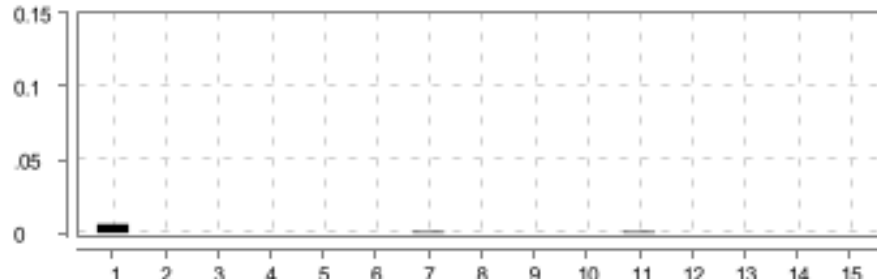
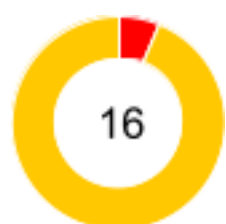
Verify the user can delete a new role

<div>FAILED</div> <div>DURATION - 0.017 s</div>			<div>Steps</div> <div>Total - 14</div> <div>Pass - 0</div> <div>Fail - 1</div> <div>Skip - 13</div>	
/ 9:29:03.080 AM // 9:29:03.097 AM /				
User Management Create Role				
@UsermanagementRoles @smoke @Tharav @regression @positive @deleterole				

#	Step / Hook Details	Status	Duration
1	Given user open the URL for UserManagement java.lang.AssertionError: no such window: target window already closed from unknown error: web view not found (Session info: chrome=125.0.6422.113) Build info: version: '3.141.59', revision: 'e82be7d358', time: '2018-11-14T08:17:03' System info: host: 'LAPTOP-FRFRGCHU', ip: '192.168.86.35', os.name: 'Windows 11', os.arch: 'amd64', os.version: '10.0', java.version: '17.0.5' Driver info: org.openqa.selenium.chrome.ChromeDriver Capabilities {acceptInsecureCerts: false, browserName: chrome, browserVersion: 125.0.6422.113, chrome: {chromedriverVersion: 125.0.6422.141 (4b1e8393712..., userDataDir: C:\Users\ludhay\AppData\Loca...}, fedcm:accounts: true, goog:chromeOptions: {debuggerAddress: localhost:50821}, javascriptEnabled: true, networkConnectionEnabled: false, pageLoadStrategy: normal, platform: WINDOWS, platformName: WINDOWS, proxy: Proxy(), setWindowRect: true, strictFileInteractability: false, timeouts: {implicit: 0, pageLoad: 300000, script: 30000}, unhandledPromptBehavior: dismiss and notify, webauthn:extension:credBlob: true, webauthn:extension:largeBlob: true, webauthn:extension:minPinLength: true, webauthn:extension:prf: true, webauthn:virtualAuthenticators: true} Session ID: 63c561bb77fe44033f12659b2d3ea969 at org.junit.Assert.fail(Assert.java:89) at com.Tharav.stepDefinition.verifyUserManagementSteps.user_open_the_url_for_UserManagement(verifyUserManagementSteps.java:45) at ?.user open the URL for UserManagement(file:///C:/Nalini/Testing/Nallas/TharavUICucumber/com.tharav.uiautomation/src/test/resources/features/verify_UserManagementPage.feature:6) * Not displayable characters are replaced by '?'.	FAILED	0.006 s
	AFTER_STEP - com.Tharav.stepDefinition.commonStepDefinition.attachScreenshot(io.cucumber.java.Scenario) org.openqa.selenium.NoSuchWindowException: no such window: target window already closed from unknown error: web view not found (Session info: chrome=125.0.6422.113) Build info: version: '3.141.59', revision: 'e82be7d358', time: '2018-11-14T08:17:03' System info: host: 'LAPTOP-FRFRGCHU', ip: '192.168.86.35', os.name: 'Windows 11', os.arch: 'amd64', os.version: '10.0', java.version: '17.0.5' Driver info: org.openqa.selenium.chrome.ChromeDriver Capabilities {acceptInsecureCerts: false, browserName: chrome, browserVersion: 125.0.6422.113, chrome: {chromedriverVersion: 125.0.6422.141 (4b1e8393712..., userDataDir: C:\Users\ludhay\AppData\Loca...}, fedcm:accounts: true, goog:chromeOptions: {debuggerAddress: localhost:50821}, javascriptEnabled: true, networkConnectionEnabled: false, pageLoadStrategy: normal, platform: WINDOWS, platformName: WINDOWS, proxy: Proxy(), setWindowRect: true, strictFileInteractability: false, timeouts: {implicit: 0, pageLoad: 300000, script: 30000}, unhandledPromptBehavior: dismiss and notify, webauthn:extension:credBlob: true, webauthn:extension:largeBlob: true, webauthn:extension:minPinLength: true, webauthn:extension:prf: true, webauthn:virtualAuthenticators: true} Session ID: 63c561bb77fe44033f12659b2d3ea969 at java.base/jdk.internal.reflect.NativeConstructorAccessorImpl.newInstance0(Native Method) at java.base/jdk.internal.reflect.NativeConstructorAccessorImpl.newInstance(NativeConstructorAccessorImpl.java:77) at java.base/jdk.internal.reflect.DelegatingConstructorAccessorImpl.newInstance(DelegatingConstructorAccessorImpl.java:45) at java.base/java.lang.reflect.Constructor.newInstanceWithCaller(Constructor.java:499)	FAILED	0.003 s

#	Step / Hook Details	Status	Duration
	at java.base/java.lang.reflect.Constructor.newInstance(Constructor.java:480) at org.openqa.selenium.remote.http.W3CHttpResponseCodec.createException(W3CHttpResponseCodec.java:187) at org.openqa.selenium.remote.http.W3CHttpResponseCodec.decode(W3CHttpResponseCodec.java:122) at org.openqa.selenium.remote.http.W3CHttpResponseCodec.decode(W3CHttpResponseCodec.java:49) at org.openqa.selenium.remote.HttpCommandExecutor.execute(HttpCommandExecutor.java:158) at org.openqa.selenium.remote.service.DriverCommandExecutor.execute(DriverCommandExecutor.java:83) at org.openqa.selenium.remote.RemoteWebDriver.execute(RemoteWebDriver.java:552) at org.openqa.selenium.remote.RemoteWebDriver.execute(RemoteWebDriver.java:609) at org.openqa.selenium.remote.RemoteWebDriver.getScreenshotAs(RemoteWebDriver.java:295) at com.Tharav.stepDefinition.commonStepDefinition.attachScreenshot(commonStepDefinition.java:66)		
2	And Validate the page is Tharav URL for UserManagement	SKIPPED	0.000 s
3	Given Login in the application with valid credentials	SKIPPED	0.000 s
4	And click on the UserMangement menu	SKIPPED	0.001 s
5	Then Validate I can see the usermanagement page	SKIPPED	0.000 s
6	When click on the create role button	SKIPPED	0.000 s
7	And Enter the valid Rolename	SKIPPED	0.000 s
8	And Enter the valid Role Description	SKIPPED	0.000 s
9	And Select the system role	SKIPPED	0.000 s
10	And select the permissions	SKIPPED	0.000 s
11	And click on the create role button to save the role	SKIPPED	0.000 s
12	Then validate the role name is in the list	SKIPPED	0.000 s
13	And click on the Delete option	SKIPPED	0.000 s
14	And logout of the application	SKIPPED	0.000 s

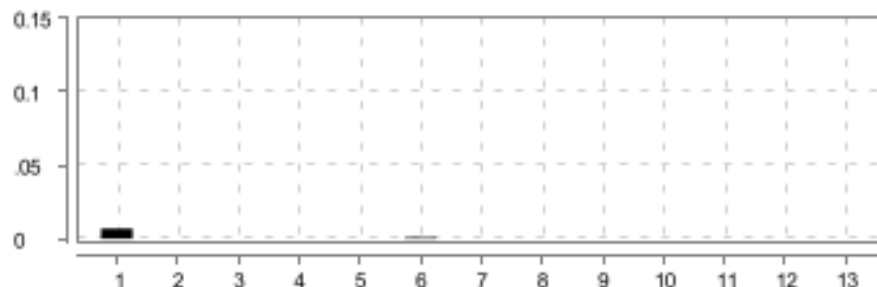
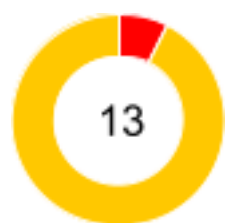
Verify the user can update a role

<div>FAILED</div> <div>DURATION - 0.018 s</div>		<div></div>	<div>Steps</div> <div>Total - 16</div> <div>Pass - 0</div> <div>Fail - 1</div> <div>Skip - 15</div>	<div></div>
<div>/ 9:29:03.102 AM // 9:29:03.120 AM /</div>				
<div>User Management Create Role</div>				
<div>@UsermanagementRoles @Updaterole @smoke</div> <div>@Tharav @regression @positive</div>				

#	Step / Hook Details	Status	Duration
1	<p>Given user open the URL for UserManagement</p> <pre> java.lang.AssertionError: no such window: target window already closed from unknown error: web view not found (Session info: chrome=125.0.6422.113) Build info: version: '3.141.59', revision: 'e82be7d358', time: '2018-11-14T08:17:03' System info: host: 'LAPTOP- FRFRGCHU', ip: '192.168.86.35', os.name: 'Windows 11', os.arch: 'amd64', os.version: '10.0', java.version: '17.0.5' Driver info: org.openqa. selenium.chrome.ChromeDriver Capabilities {acceptInsecureCerts: false, browserName: chrome, browserVersion: 125.0.6422.113, chrome: {chromedriverVersion: 125.0.6422.141 (4b1e8393712..., userDataDir: C:\Users\ludhay\AppData\Loca...}, fedcm:accounts: true, goog:chromeOptions: {debuggerAddress: localhost:50821}, javascriptEnabled: true, networkConnectionEnabled: false, pageLoadStrategy: normal, platform: WINDOWS, platformName: WINDOWS, proxy: Proxy(), setWindowRect: true, strictFileInteractability: false, timeouts: {implicit: 0, pageLoad: 300000, script: 30000}, unhandledPromptBehavior: dismiss and notify, webauthn:extension:credBlob: true, webauthn:extension:largeBlob: true, webauthn:extension:minPinLength: true, webauthn:extension:prf: true, webauthn:virtualAuthenticators: true} Session ID: 63c561bb77fe44033f12659b2d3ea969 at org.junit.Assert.fail(Assert.java:89) at com.Tharav.stepDefinition.verifyUserManagementSteps.user_open_the_url_for_UserManagement(verifyUserManagementSteps.java:45) at ?.user open the URL for UserManagement(file:///C:/Nalini/Testing/Nallas/TharavUICucumber/com.tharav.uiautomation/src/test/resources/ features/verify_UserManagementPage.feature:6) * Not displayable characters are replaced by '?'. </pre>	FAILED	0.006 s
	<p>AFTER_STEP - com.Tharav.stepDefinition.commonStepDefinition.attachScreenshot(io.cucumber.java.Scenario)</p> <pre> org.openqa.selenium.NoSuchWindowException: no such window: target window already closed from unknown error: web view not found (Session info: chrome=125.0.6422.113) Build info: version: '3.141.59', revision: 'e82be7d358', time: '2018-11-14T08:17:03' System info: host: 'LAPTOP-FRFRGCHU', ip: '192.168.86.35', os.name: 'Windows 11', os.arch: 'amd64', os.version: '10.0', java.version: '17.0.5' Driver info: org. openqa.selenium.chrome.ChromeDriver Capabilities {acceptInsecureCerts: false, browserName: chrome, browserVersion: 125.0.6422.113, chrome: {chromedriverVersion: 125.0.6422.141 (4b1e8393712..., userDataDir: C:\Users\ludhay\AppData\Loca...}, fedcm:accounts: true, goog:chromeOptions: {debuggerAddress: localhost:50821}, javascriptEnabled: true, networkConnectionEnabled: false, pageLoadStrategy: normal, platform: WINDOWS, platformName: WINDOWS, proxy: Proxy(), setWindowRect: true, strictFileInteractability: false, timeouts: {implicit: 0, pageLoad: 300000, script: 30000}, unhandledPromptBehavior: dismiss and notify, webauthn:extension:credBlob: true, webauthn:extension:largeBlob: true, webauthn:extension:minPinLength: true, webauthn:extension:prf: true, webauthn:virtualAuthenticators: true} Session ID: 63c561bb77fe44033f12659b2d3ea969 at java.base/jdk.internal.reflect.NativeConstructorAccessorImpl.newInstance0(Native Method) at java.base/jdk.internal.reflect.NativeConstructorAccessorImpl.newInstance(NativeConstructorAccessorImpl.java:77) at java.base/jdk.internal.reflect.DelegatingConstructorAccessorImpl.newInstance(DelegatingConstructorAccessorImpl.java:45) at java.base/java.lang.reflect.Constructor.newInstanceWithCaller(Constructor.java:499) at java.base/java.lang.reflect.Constructor.newInstance(Constructor.java:480) at org.openqa.selenium.remote.http.W3CHttpResponseCodec.createException(W3CHttpResponseCodec.java:187) at org.openqa.selenium.remote.http.W3CHttpResponseCodec.decode(W3CHttpResponseCodec.java:122) at org.openqa.selenium.remote.http.W3CHttpResponseCodec.decode(W3CHttpResponseCodec.java:49) at org.openqa.selenium.remote.HttpCommandExecutor.execute(HttpCommandExecutor.java:158) at org.openqa.selenium.remote.service.DriverCommandExecutor.execute(DriverCommandExecutor.java:83) at org.openqa.selenium.remote.RemoteWebDriver.execute(RemoteWebDriver.java:552) at org.openqa.selenium.remote.RemoteWebDriver.execute(RemoteWebDriver.java:609) at org.openqa.selenium.remote.RemoteWebDriver.getScreenshotAs(RemoteWebDriver.java:295) at com.Tharav.stepDefinition.commonStepDefinition.attachScreenshot(commonStepDefinition.java:66) </pre>	FAILED	0.004 s

#	Step / Hook Details	Status	Duration
2	And Validate the page is Tharav URL for UserManagement	SKIPPED	0.000 s
3	Given Login in the application with valid credentials	SKIPPED	0.000 s
4	And click on the UserMangement menu	SKIPPED	0.000 s
5	Then Validate I can see the usermanagement page	SKIPPED	0.000 s
6	When click on the create role button	SKIPPED	0.000 s
7	And Enter the valid Rolename	SKIPPED	0.001 s
8	And Enter the valid Role Description	SKIPPED	0.000 s
9	And Select the system role	SKIPPED	0.000 s
10	And select the permissions	SKIPPED	0.000 s
11	And click on the create role button to save the role	SKIPPED	0.001 s
12	Then validate the role name is in the list	SKIPPED	0.000 s
13	And click on the update option	SKIPPED	0.000 s
14	And update the Role description and role name	SKIPPED	0.000 s
15	And click on the update role button to save the role	SKIPPED	0.000 s
16	And logout of the application	SKIPPED	0.000 s

Verify the user can create a new role of account admin with all the permissions

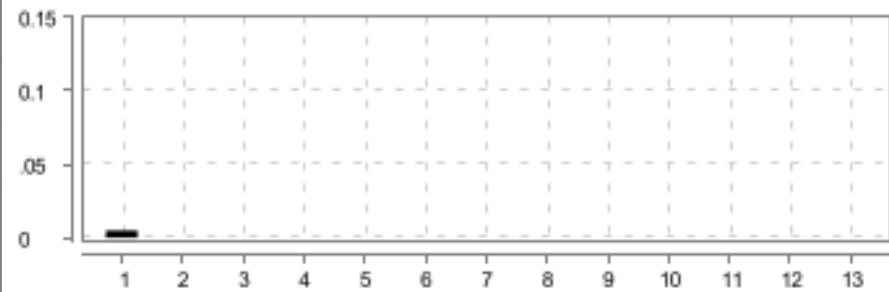
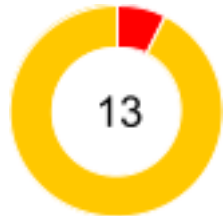
<div>FAILED</div> <div>DURATION - 0.019 s</div>		<div></div>	<div>Steps</div> <div>Total - 13</div> <div>Pass - 0</div> <div>Fail - 1</div> <div>Skip - 12</div>	<div></div>
/ 9:29:03.126 AM // 9:29:03.145 AM /				
User Management Create Role				
@UsermanagementRoles @smoke @Tharav @regression @positive @Roleswithallpermissions				

#	Step / Hook Details	Status	Duration
1	Given user open the URL for UserManagement java.lang.AssertionError: no such window: target window already closed from unknown error: web view not found (Session info: chrome=125.0.6422.113) Build info: version: '3.141.59', revision: 'e82be7d358', time: '2018-11-14T08:17:03' System info: host: 'LAPTOP-FRFRGCHU', ip: '192.168.86.35', os.name: 'Windows 11', os.arch: 'amd64', os.version: '10.0', java.version: '17.0.5' Driver info: org.openqa.selenium.chrome.ChromeDriver Capabilities {acceptInsecureCerts: false, browserName: chrome, browserVersion: 125.0.6422.113, chrome: {chromedriverVersion: 125.0.6422.141 (4b1e8393712..., userDataDir: C:\Users\ludhay\AppData\Loca...}, fedcm:accounts: true, goog:chromeOptions: {debuggerAddress: localhost:50821}, javascriptEnabled: true, networkConnectionEnabled: false, pageLoadStrategy: normal, platform: WINDOWS, platformName: WINDOWS, proxy: Proxy(), setWindowRect: true, strictFileInteractability: false, timeouts: {implicit:	FAILED	0.007 s

#	Step / Hook Details	Status	Duration
	<p>0, pageLoad: 300000, script: 30000}, unhandledPromptBehavior: dismiss and notify, webauthn:extension:credBlob: true, webauthn:extension:largeBlob: true, webauthn:extension:minPinLength: true, webauthn:extension:prf: true, webauthn:virtualAuthenticators: true} Session ID: 63c561bb77fe44033f12659b2d3ea969</p> <p>at org.junit.Assert.fail(Assert.java:89)</p> <p>at com.Tharav.stepDefinition.verifyUserManagementSteps.user_open_the_url_for_UserManagement(verifyUserManagementSteps.java:45)</p> <p>at ?.user open the URL for UserManagement(file:///C:/Nalini/Testing/Nallas/TharavUICucumber/com.tharav.uiautomation/src/test/resources/features/verify_UserManagementPage.feature:6)</p> <p>* Not displayable characters are replaced by '?'.</p>		
	<p>AFTER_STEP - com.Tharav.stepDefinition.commonStepDefinition.attachScreenshot(io.cucumber.java.Scenario)</p> <p>org.openqa.selenium.NoSuchWindowException: no such window: target window already closed from unknown error: web view not found (Session info: chrome=125.0.6422.113) Build info: version: '3.141.59', revision: 'e82be7d358', time: '2018-11-14T08:17:03' System info: host: 'LAPTOP-FRFRGCHU', ip: '192.168.86.35', os.name: 'Windows 11', os.arch: 'amd64', os.version: '10.0', java.version: '17.0.5' Driver info: org.openqa.selenium.chrome.ChromeDriver Capabilities {acceptInsecureCerts: false, browserName: chrome, browserVersion: 125.0.6422.113, chrome: {chromedriverVersion: 125.0.6422.141 (4b1e8393712..., userDataDir: C:\Users\ludhay\AppData\Loca...}, fedcm:accounts: true, goog:chromeOptions: {debuggerAddress: localhost:50821}, javascriptEnabled: true, networkConnectionEnabled: false, pageLoadStrategy: normal, platform: WINDOWS, platformName: WINDOWS, proxy: Proxy(), setWindowRect: true, strictFileInteractability: false, timeouts: {implicit: 0, pageLoad: 300000, script: 30000}, unhandledPromptBehavior: dismiss and notify, webauthn:extension:credBlob: true, webauthn:extension:largeBlob: true, webauthn:extension:minPinLength: true, webauthn:extension:prf: true, webauthn:virtualAuthenticators: true} Session ID: 63c561bb77fe44033f12659b2d3ea969</p> <p>atjdk.internal.reflect.GeneratedConstructorAccessor27.newInstance(Unknown Source)</p> <p>at java.base/jdk.internal.reflect.DelegatingConstructorAccessorImpl.newInstance(DelegatingConstructorAccessorImpl.java:45)</p> <p>at java.base/java.lang.reflect.Constructor.newInstanceWithCaller(Constructor.java:499)</p> <p>at java.base/java.lang.reflect.Constructor.newInstance(Constructor.java:480)</p> <p>at org.openqa.selenium.remote.http.W3CHttpResponseCodec.createException(W3CHttpResponseCodec.java:187)</p> <p>at org.openqa.selenium.remote.http.W3CHttpResponseCodec.decode(W3CHttpResponseCodec.java:122)</p> <p>at org.openqa.selenium.remote.http.W3CHttpResponseCodec.decode(W3CHttpResponseCodec.java:49)</p> <p>at org.openqa.selenium.remote.HttpCommandExecutor.execute(HttpCommandExecutor.java:158)</p> <p>at org.openqa.selenium.remote.service.DriverCommandExecutor.execute(DriverCommandExecutor.java:83)</p> <p>at org.openqa.selenium.remote.RemoteWebDriver.execute(RemoteWebDriver.java:552)</p> <p>at org.openqa.selenium.remote.RemoteWebDriver.execute(RemoteWebDriver.java:609)</p> <p>at org.openqa.selenium.remote.RemoteWebDriver.getScreenshotAs(RemoteWebDriver.java:295)</p> <p>at com.Tharav.stepDefinition.commonStepDefinition.attachScreenshot(commonStepDefinition.java:66)</p>	FAILED	0.003 s
2	And Validate the page is Tharav URL for UserManagement	SKIPPED	0.000 s
3	Given Login in the application with valid credentials	SKIPPED	0.000 s
4	And click on the UserMangement menu	SKIPPED	0.000 s
5	Then Validate I can see the usermanagement page	SKIPPED	0.000 s
6	When click on the create role button	SKIPPED	0.001 s
7	And Enter the valid Rolename	SKIPPED	0.000 s
8	And Enter the valid Role Description	SKIPPED	0.000 s

#	Step / Hook Details	Status	Duration
9	And Select the system role of all roles Account admin	SKIPPED	0.000 s
10	And select all the permissions	SKIPPED	0.000 s
11	And click on the create role button to save the role	SKIPPED	0.000 s
12	Then validate the role name is in the list	SKIPPED	0.000 s
13	And logout of the application	SKIPPED	0.000 s

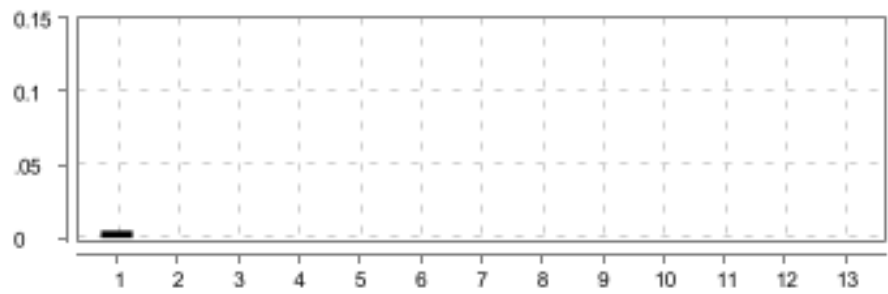
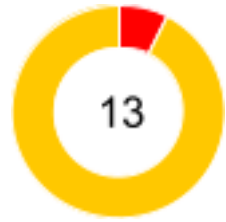
Verify the user can create a new role of account admin with all the permissions

<div>FAILED</div> <div>DURATION - 0.015 s</div>			<div>Steps</div> <div>Total - 13</div> <div>Pass - 0</div> <div>Fail - 1</div> <div>Skip - 12</div>	
/ 9:29:03.150 AM // 9:29:03.165 AM /				
User Management Create Role				
@UsermanagementRoles @smoke @Tharav @regression @positive @Roleswithallpermissions				

#	Step / Hook Details	Status	Duration
1	Given user open the URL for UserManagement <pre>java.lang.AssertionError: no such window: target window already closed from unknown error: web view not found (Session info: chrome=125.0.6422.113) Build info: version: '3.141.59', revision: 'e82be7d358', time: '2018-11-14T08:17:03' System info: host: 'LAPTOP-FRFRGCHU', ip: '192.168.86.35', os.name: 'Windows 11', os.arch: 'amd64', os.version: '10.0', java.version: '17.0.5' Driver info: org.openqa.selenium.chrome.ChromeDriver Capabilities {acceptInsecureCerts: false, browserName: chrome, browserVersion: 125.0.6422.113, chrome: {chromedriverVersion: 125.0.6422.141 (4b1e8393712..., userDataDir: C:\Users\ludhay\AppData\Loca..., fedcm:accounts: true, goog:chromeOptions: {debuggerAddress: localhost:50821}, javascriptEnabled: true, networkConnectionEnabled: false, pageLoadStrategy: normal, platform: WINDOWS, platformName: WINDOWS, proxy: Proxy(), setWindowRect: true, strictFileInteractability: false, timeouts: {implicit: 0, pageLoad: 300000, script: 30000}, unhandledPromptBehavior: dismiss and notify, webauthn:extension:credBlob: true, webauthn:extension:largeBlob: true, webauthn:extension:minPinLength: true, webauthn:extension:prf: true, webauthn:virtualAuthenticators: true} Session ID: 63c561bb77fe44033f12659b2d3ea969 at org.junit.Assert.fail(Assert.java:89) at com.Tharav.stepDefinition.verifyUserManagementSteps.user_open_the_url_for_UserManagement(verifyUserManagementSteps.java:45) at ?.user open the URL for UserManagement(file:///C:/Nalini/Testing/Nallas/TharavUICucumber/com.tharav.uiautomation/src/test/resources/features/verify_UserManagementPage.feature:6) * Not displayable characters are replaced by '?'. </pre>	FAILED	0.005 s
	AFTER_STEP - com.Tharav.stepDefinition.commonStepDefinition.attachScreenshot(io.cucumber.java.Scenario) <pre>org.openqa.selenium.NoSuchWindowException: no such window: target window already closed from unknown error: web view not found (Session info: chrome=125.0.6422.113) Build info: version: '3.141.59', revision: 'e82be7d358', time: '2018-11-14T08:17:03' System info: host: 'LAPTOP-FRFRGCHU', ip: '192.168.86.35', os.name: 'Windows 11', os.arch: 'amd64', os.version: '10.0', java.version: '17.0.5' Driver info: org.openqa.selenium.chrome.ChromeDriver Capabilities {acceptInsecureCerts: false, browserName: chrome, browserVersion: 125.0.6422.113, </pre>	FAILED	0.004 s

#	Step / Hook Details	Status	Duration
	chrome: {chromedriverVersion: 125.0.6422.141 (4b1e8393712..., userDataDir: C:\Users\ludhay\AppData\Loca...}, fedcm:accounts: true, goog:chromeOptions: {debuggerAddress: localhost:50821}, javascriptEnabled: true, networkConnectionEnabled: false, pageLoadStrategy: normal, platform: WINDOWS, platformName: WINDOWS, proxy: Proxy(), setWindowRect: true, strictFileInteractability: false, timeouts: {implicit: 0, pageLoad: 300000, script: 30000}, unhandledPromptBehavior: dismiss and notify, webauthn:extension:credBlob: true, webauthn:extension:largeBlob: true, webauthn:extension:minPinLength: true, webauthn:extension:prf: true, webauthn:virtualAuthenticators: true} Session ID: 63c561bb77fe44033f12659b2d3ea969 atjdk.internal.reflect.GeneratedConstructorAccessor27.newInstance(Unknown Source) atjava.base/jdk.internal.reflect.DelegatingConstructorAccessorImpl.newInstance(DelegatingConstructorAccessorImpl.java:45) atjava.base/java.lang.reflect.Constructor.newInstanceWithCaller(Constructor.java:499) atjava.base/java.lang.reflect.Constructor.newInstance(Constructor.java:480) atorg.openqa.selenium.remote.http.W3CHttpResponseCodec.createException(W3CHttpResponseCodec.java:187) atorg.openqa.selenium.remote.http.W3CHttpResponseCodec.decode(W3CHttpResponseCodec.java:122) atorg.openqa.selenium.remote.http.W3CHttpResponseCodec.decode(W3CHttpResponseCodec.java:49) atorg.openqa.selenium.remote.HttpCommandExecutor.execute(HttpCommandExecutor.java:158) atorg.openqa.selenium.remote.service.DriverCommandExecutor.execute(DriverCommandExecutor.java:83) atorg.openqa.selenium.remote.RemoteWebDriver.execute(RemoteWebDriver.java:552) atorg.openqa.selenium.remote.RemoteWebDriver.execute(RemoteWebDriver.java:609) atorg.openqa.selenium.remote.RemoteWebDriver.getScreenshotAs(RemoteWebDriver.java:295) atcom.Tharav.stepDefinition.commonStepDefinition.attachScreenshot(commonStepDefinition.java:66)		
2	And Validate the page is Tharav URL for UserManagement	SKIPPED	0.000 s
3	Given Login in the application with valid credentials	SKIPPED	0.000 s
4	And click on the UserMangement menu	SKIPPED	0.000 s
5	Then Validate I can see the usermanagement page	SKIPPED	0.000 s
6	When click on the create role button	SKIPPED	0.000 s
7	And Enter the valid Rolename	SKIPPED	0.000 s
8	And Enter the valid Role Description	SKIPPED	0.000 s
9	And Select the system role of all roles System admin	SKIPPED	0.000 s
10	And select all the permissions	SKIPPED	0.000 s
11	And click on the create role button to save the role	SKIPPED	0.000 s
12	Then validate the role name is in the list	SKIPPED	0.000 s
13	And logout of the application	SKIPPED	0.000 s

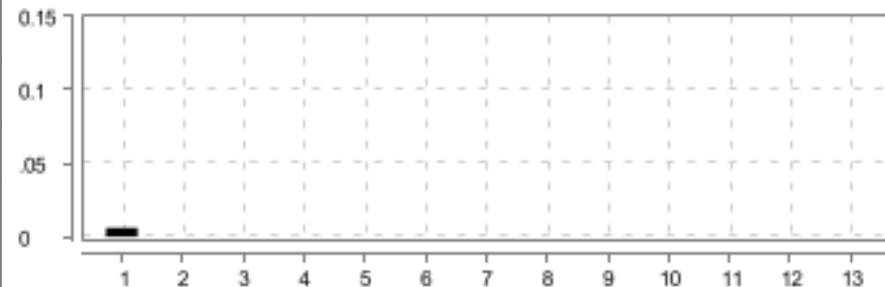
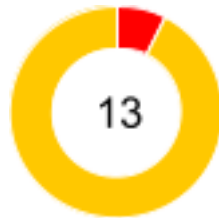
Verify the user can create a new role of account admin with all the permissions

FAILED		DURATION - 0.012 s			Steps Total - 13 Pass - 0 Fail - 1 Skip - 12	
/ 9:29:03.176 AM // 9:29:03.188 AM /						
User Management Create Role						
@UsermanagementRoles @smoke @Tharav @regression @positive @Roleswithallpermissions						

#	Step / Hook Details	Status	Duration
1	Given user open the URL for UserManagement java.lang.AssertionError: no such window: target window already closed from unknown error: web view not found (Session info: chrome=125.0.6422.113) Build info: version: '3.141.59', revision: 'e82be7d358', time: '2018-11-14T08:17:03' System info: host: 'LAPTOP-FRFRGCHU', ip: '192.168.86.35', os.name: 'Windows 11', os.arch: 'amd64', os.version: '10.0', java.version: '17.0.5' Driver info: org.openqa.selenium.chrome.ChromeDriver Capabilities {acceptInsecureCerts: false, browserName: chrome, browserVersion: 125.0.6422.113, chrome: {chromedriverVersion: 125.0.6422.141 (4b1e8393712..., userDataDir: C:\Users\ludhay\AppData\Loca..., fedcm:accounts: true, goog:chromeOptions: {debuggerAddress: localhost:50821}, javascriptEnabled: true, networkConnectionEnabled: false, pageLoadStrategy: normal, platform: WINDOWS, platformName: WINDOWS, proxy: Proxy(), setWindowRect: true, strictFileInteractability: false, timeouts: {implicit: 0, pageLoad: 300000, script: 30000}, unhandledPromptBehavior: dismiss and notify, webauthn:extension:credBlob: true, webauthn:extension:largeBlob: true, webauthn:extension:minPinLength: true, webauthn:extension:prf: true, webauthn:virtualAuthenticators: true} Session ID: 63c561bb77fe44033f12659b2d3ea969 at org.junit.Assert.fail(Assert.java:89) at com.Tharav.stepDefinition.verifyUserManagementSteps.user_open_the_url_for_UserManagement(verifyUserManagementSteps.java:45) at ?.user open the URL for UserManagement(file:///C:/Nalini/Testing/Nallas/TharavUICucumber/com.tharav.uiautomation/src/test/resources/features/verify_UserManagementPage.feature:6) * Not displayable characters are replaced by '?'.	FAILED	0.005 s
	AFTER_STEP - com.Tharav.stepDefinition.commonStepDefinition.attachScreenshot(io.cucumber.java.Scenario) org.openqa.selenium.NoSuchWindowException: no such window: target window already closed from unknown error: web view not found (Session info: chrome=125.0.6422.113) Build info: version: '3.141.59', revision: 'e82be7d358', time: '2018-11-14T08:17:03' System info: host: 'LAPTOP-FRFRGCHU', ip: '192.168.86.35', os.name: 'Windows 11', os.arch: 'amd64', os.version: '10.0', java.version: '17.0.5' Driver info: org.openqa.selenium.chrome.ChromeDriver Capabilities {acceptInsecureCerts: false, browserName: chrome, browserVersion: 125.0.6422.113, chrome: {chromedriverVersion: 125.0.6422.141 (4b1e8393712..., userDataDir: C:\Users\ludhay\AppData\Loca..., fedcm:accounts: true, goog:chromeOptions: {debuggerAddress: localhost:50821}, javascriptEnabled: true, networkConnectionEnabled: false, pageLoadStrategy: normal, platform: WINDOWS, platformName: WINDOWS, proxy: Proxy(), setWindowRect: true, strictFileInteractability: false, timeouts: {implicit: 0, pageLoad: 300000, script: 30000}, unhandledPromptBehavior: dismiss and notify, webauthn:extension:credBlob: true, webauthn:extension:largeBlob: true, webauthn:extension:minPinLength: true, webauthn:extension:prf: true, webauthn:virtualAuthenticators: true} Session ID: 63c561bb77fe44033f12659b2d3ea969 at jdk.internal.reflect.GeneratedConstructorAccessor27.newInstance(Unknown Source) at java.base/jdk.internal.reflect.DelegatingConstructorAccessorImpl.newInstance(DelegatingConstructorAccessorImpl.java:45) at java.base/java.lang.reflect.Constructor.newInstanceWithCaller(Constructor.java:499) at java.base/java.lang.reflect.Constructor.newInstance(Constructor.java:480)	FAILED	0.003 s

#	Step / Hook Details	Status	Duration
	<pre> at org.openqa.selenium.remote.http.W3CHttpResponseCodec.createException(W3CHttpResponseCodec.java:187) at org.openqa.selenium.remote.http.W3CHttpResponseCodec.decode(W3CHttpResponseCodec.java:122) at org.openqa.selenium.remote.http.W3CHttpResponseCodec.decode(W3CHttpResponseCodec.java:49) at org.openqa.selenium.remote.HttpCommandExecutor.execute(HttpCommandExecutor.java:158) at org.openqa.selenium.remote.service.DriverCommandExecutor.execute(DriverCommandExecutor.java:83) at org.openqa.selenium.remote.RemoteWebDriver.execute(RemoteWebDriver.java:552) at org.openqa.selenium.remote.RemoteWebDriver.execute(RemoteWebDriver.java:609) at org.openqa.selenium.remote.RemoteWebDriver.getScreenshotAs(RemoteWebDriver.java:295) at com.Tharav.stepDefinition.commonStepDefinition.attachScreenshot(commonStepDefinition.java:66) </pre>		
2	And Validate the page is Tharav URL for UserManagement	SKIPPED	0.000 s
3	Given Login in the application with valid credentials	SKIPPED	0.000 s
4	And click on the UserMangement menu	SKIPPED	0.000 s
5	Then Validate I can see the usermanagement page	SKIPPED	0.000 s
6	When click on the create role button	SKIPPED	0.000 s
7	And Enter the valid Rolename	SKIPPED	0.000 s
8	And Enter the valid Role Description	SKIPPED	0.000 s
9	And Select the system role of all roles Product admin	SKIPPED	0.000 s
10	And select all the permissions	SKIPPED	0.000 s
11	And click on the create role button to save the role	SKIPPED	0.000 s
12	Then validate the role name is in the list	SKIPPED	0.000 s
13	And logout of the application	SKIPPED	0.000 s

Verify the user can create a new role of account admin with all the permissions

<div>FAILED</div> <div>DURATION - 0.014 s</div>		<div></div>	<div>Steps</div> <div>Total - 13</div> <div>Pass - 0</div> <div>Fail - 1</div> <div>Skip - 12</div>	<div></div>
<div>/ 9:29:03.193 AM // 9:29:03.207 AM /</div>				
<div>User Management Create Role</div>				
<div>@UsermanagementRoles @smoke @Tharav</div> <div>@regression @positive @Roleswithallpermissions</div>				

#	Step / Hook Details	Status	Duration
1	Given user open the URL for UserManagement	FAILED	0.006 s
	java.lang.AssertionError: no such window: target window already closed from unknown error: web view not found (Session info:		

#	Step / Hook Details	Status	Duration
	<p>chrome=125.0.6422.113) Build info: version: '3.141.59', revision: 'e82be7d358', time: '2018-11-14T08:17:03' System info: host: 'LAPTOP-FRFRGCHU', ip: '192.168.86.35', os.name: 'Windows 11', os.arch: 'amd64', os.version: '10.0', java.version: '17.0.5' Driver info: org.openqa.selenium.chrome.ChromeDriver Capabilities {acceptInsecureCerts: false, browserName: chrome, browserVersion: 125.0.6422.113, chrome: {chromedriverVersion: 125.0.6422.141 (4b1e8393712..., userDataDir: C:\Users\ludhay\AppData\Loca...}, fedcm:accounts: true, goog:chromeOptions: {debuggerAddress: localhost:50821}, javascriptEnabled: true, networkConnectionEnabled: false, pageLoadStrategy: normal, platform: WINDOWS, platformName: WINDOWS, proxy: Proxy(), setWindowRect: true, strictFileInteractability: false, timeouts: {implicit: 0, pageLoad: 300000, script: 30000}, unhandledPromptBehavior: dismiss and notify, webauthn:extension:credBlob: true, webauthn:extension:largeBlob: true, webauthn:extension:minPinLength: true, webauthn:extension:prf: true, webauthn:virtualAuthenticators: true} Session ID: 63c561bb77fe44033f12659b2d3ea969</p> <p>at org.junit.Assert.fail(Assert.java:89)</p> <p>at com.Tharav.stepDefinition.verifyUserManagementSteps.user_open_the_url_for_UserManagement(verifyUserManagementSteps.java:45)</p> <p>at ?.user open the URL for UserManagement(file:///C:/Nalini/Testing/Nallas/TharavUICucumber/com.tharav.uiautomation/src/test/resources/features/verify_UserManagementPage.feature:6)</p> <p>* Not displayable characters are replaced by '?'.</p>		
	<p>AFTER_STEP - com.Tharav.stepDefinition.commonStepDefinition.attachScreenshot(io.cucumber.java.Scenario)</p> <p>org.openqa.selenium.NoSuchWindowException: no such window: target window already closed from unknown error: web view not found (Session info: chrome=125.0.6422.113) Build info: version: '3.141.59', revision: 'e82be7d358', time: '2018-11-14T08:17:03' System info: host: 'LAPTOP-FRFRGCHU', ip: '192.168.86.35', os.name: 'Windows 11', os.arch: 'amd64', os.version: '10.0', java.version: '17.0.5' Driver info: org.openqa.selenium.chrome.ChromeDriver Capabilities {acceptInsecureCerts: false, browserName: chrome, browserVersion: 125.0.6422.113, chrome: {chromedriverVersion: 125.0.6422.141 (4b1e8393712..., userDataDir: C:\Users\ludhay\AppData\Loca...}, fedcm:accounts: true, goog:chromeOptions: {debuggerAddress: localhost:50821}, javascriptEnabled: true, networkConnectionEnabled: false, pageLoadStrategy: normal, platform: WINDOWS, platformName: WINDOWS, proxy: Proxy(), setWindowRect: true, strictFileInteractability: false, timeouts: {implicit: 0, pageLoad: 300000, script: 30000}, unhandledPromptBehavior: dismiss and notify, webauthn:extension:credBlob: true, webauthn:extension:largeBlob: true, webauthn:extension:minPinLength: true, webauthn:extension:prf: true, webauthn:virtualAuthenticators: true} Session ID: 63c561bb77fe44033f12659b2d3ea969</p> <p>atjdk.internal.reflect.GeneratedConstructorAccessor27.newInstance(Unknown Source)</p> <p>at java.base/jdk.internal.reflect.DelegatingConstructorAccessorImpl.newInstance(DelegatingConstructorAccessorImpl.java:45)</p> <p>at java.base/java.lang.reflect.Constructor.newInstanceWithCaller(Constructor.java:499)</p> <p>at java.base/java.lang.reflect.Constructor.newInstance(Constructor.java:480)</p> <p>at org.openqa.selenium.remote.http.W3CHttpResponseCodec.createException(W3CHttpResponseCodec.java:187)</p> <p>at org.openqa.selenium.remote.http.W3CHttpResponseCodec.decode(W3CHttpResponseCodec.java:122)</p> <p>at org.openqa.selenium.remote.http.W3CHttpResponseCodec.decode(W3CHttpResponseCodec.java:49)</p> <p>at org.openqa.selenium.remote.HttpCommandExecutor.execute(HttpCommandExecutor.java:158)</p> <p>at org.openqa.selenium.remote.service.DriverCommandExecutor.execute(DriverCommandExecutor.java:83)</p> <p>at org.openqa.selenium.remote.RemoteWebDriver.execute(RemoteWebDriver.java:552)</p> <p>at org.openqa.selenium.remote.RemoteWebDriver.execute(RemoteWebDriver.java:609)</p> <p>at org.openqa.selenium.remote.RemoteWebDriver.getScreenshotAs(RemoteWebDriver.java:295)</p> <p>at com.Tharav.stepDefinition.commonStepDefinition.attachScreenshot(commonStepDefinition.java:66)</p>	FAILED	0.003 s
2	And Validate the page is Tharav URL for UserManagement	SKIPPED	0.000 s
3	Given Login in the application with valid credentials	SKIPPED	0.000 s
4	And click on the UserMangement menu	SKIPPED	0.000 s

#	Step / Hook Details	Status	Duration
5	Then Validate I can see the usermanagement page	SKIPPED	0.000 s
6	When click on the create role button	SKIPPED	0.000 s
7	And Enter the valid Rolename	SKIPPED	0.000 s
8	And Enter the valid Role Description	SKIPPED	0.000 s
9	And Select the system role of all roles Guest	SKIPPED	0.000 s
10	And select all the permissions	SKIPPED	0.000 s
11	And click on the create role button to save the role	SKIPPED	0.000 s
12	Then validate the role name is in the list	SKIPPED	0.000 s
13	And logout of the application	SKIPPED	0.000 s