

Run Instruction

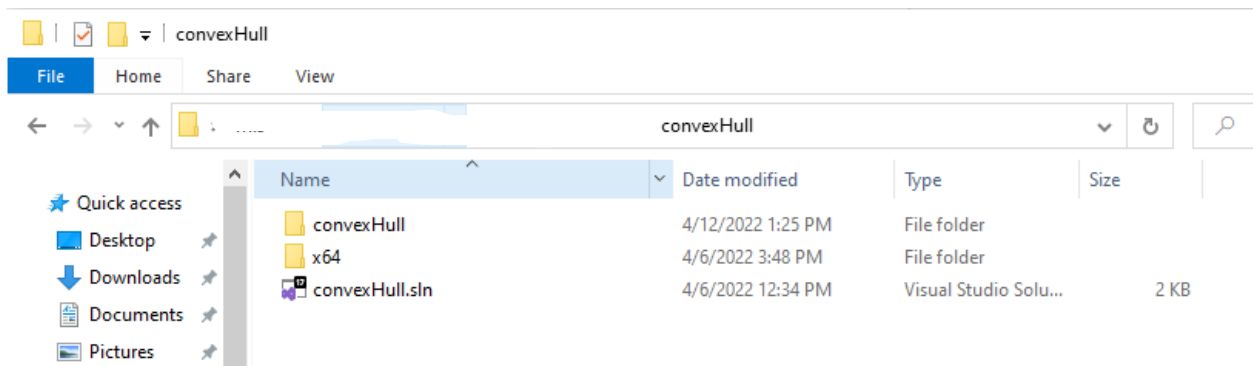
The program is developed using Visual studio 2022 community edition under Windows platform.

Therefore ,

Extract **convexHull.zip**

1. To view The code intuitively

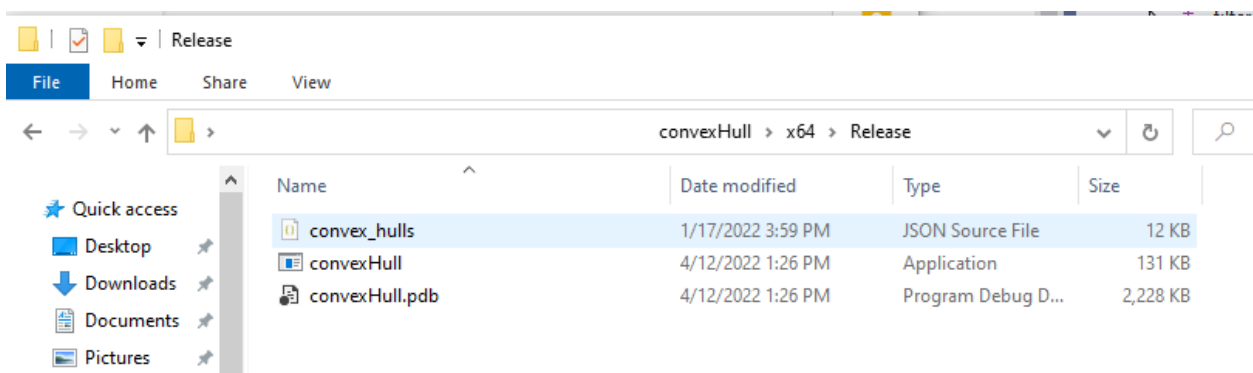
Please Locate , **convexHull.sln**



Open , The **ConvexHull.sln**

2. Run The code from executables

Please Go inside the **x64** Folder.

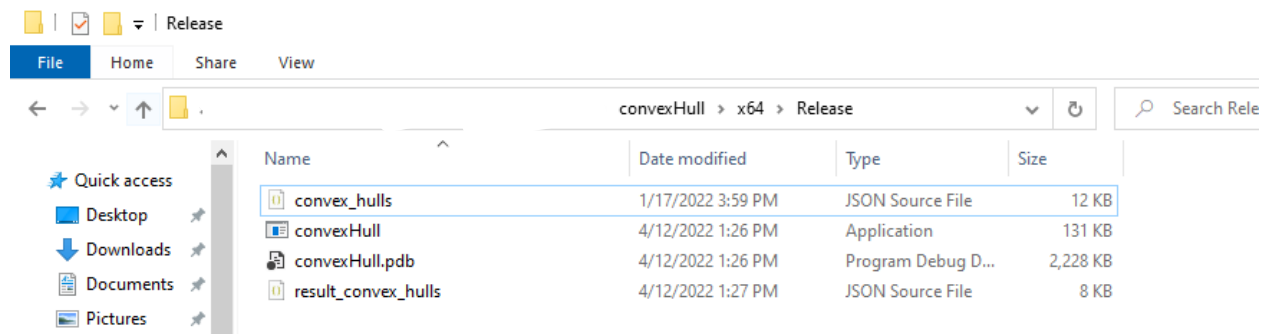


Run the **convexHull.exe** as below

```
C:\Windows\System32\cmd.exe
Microsoft Windows [Version 10.0.19044.1586]
(c) Microsoft Corporation. All rights reserved.

C:\workspace\Test\convexHull\x64\Release>convexHull.exe
```

After That you can find the generated **result_convex_hulls.JSON** File below.



Additional

The code is formatted using Google c++ Style. In Order to do that I used the Standard way of Visual studio provided formatting options like below.

