

# blinkit

India's Last Minute App

Outlet Location Type

All

Outlet Size

All

Item Type

All

\$12,01,681

TOTAL SALES



\$141

AVG SALES



\$4

AVG RATING



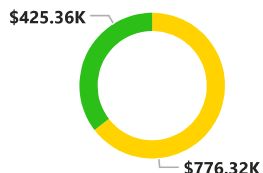
\$8,523

NO OF ITEMS



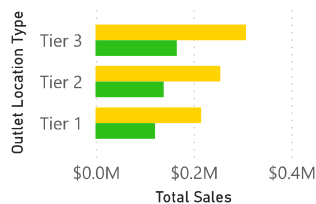
Fat Content

Item... ● Low Fat ● Regular

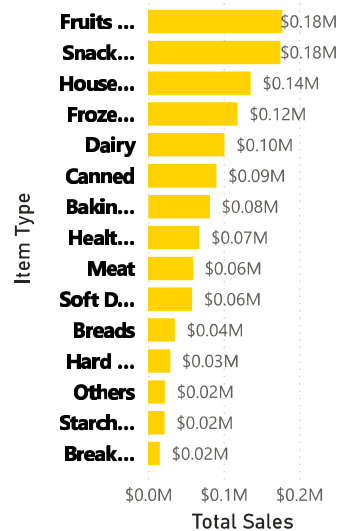


Fat Content

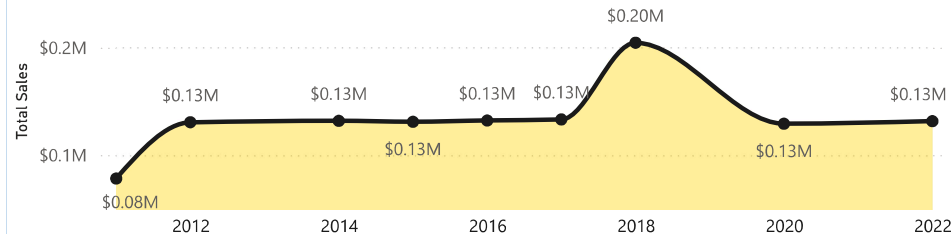
Item ... ● Low Fat ● Regular



Item Type



## OUTLET ESTABLISHMENT

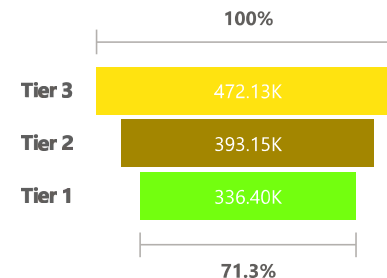


## OUTLET SIZE

Outl... ● Medium ● Small ● High



## OUTLET LOCATION



## OUTLET TYPE

Outlet Type	Total Sales	No of Items	Avg Sales	Avg Rating	Sum of Sales
Grocery Store	\$151.94K	\$1,083	\$140.29	\$4	1,51,939.15
Supermarket Type1	\$787.55K	\$5,577	\$141.21	\$4	7,87,549.89
Supermarket Type2	\$131.48K	\$928	\$141.68	\$4	1,31,477.78
Supermarket Type3	\$130.71K	\$935	\$139.80	\$4	1,30,714.67