



Default Data  
Click to select Universal Analh

17 Sept 2022 - 16 Oct 2022

## Marketing Website Summary

Data From Google Analytics

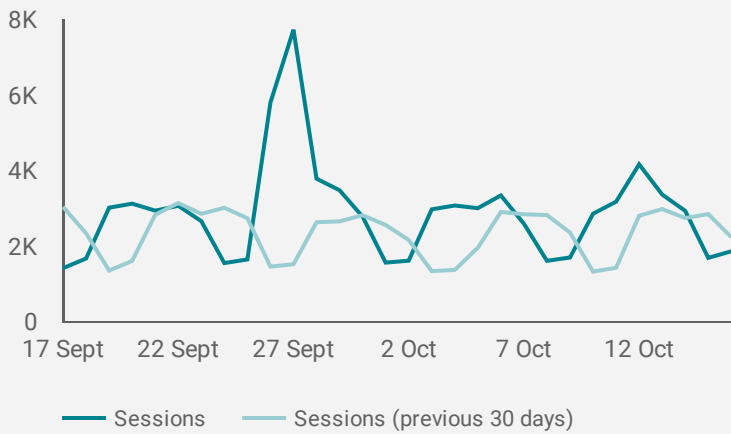
Users  
**63,837**  
↑ 18.2%

Sessions  
**86,510**  
↑ 21.9%

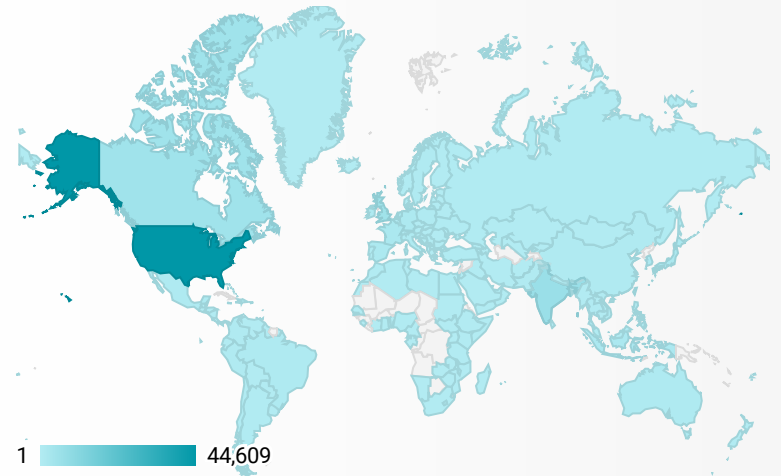
Pageviews  
**511,368**  
↑ 40.6%

Bounce Rate  
**41.3%**  
↓ -4.6%

### How are site sessions trending?

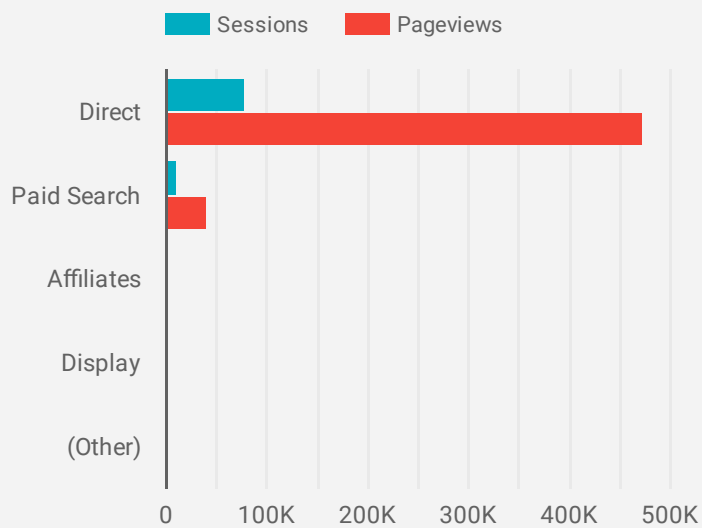


### What are the top countries by sessions?

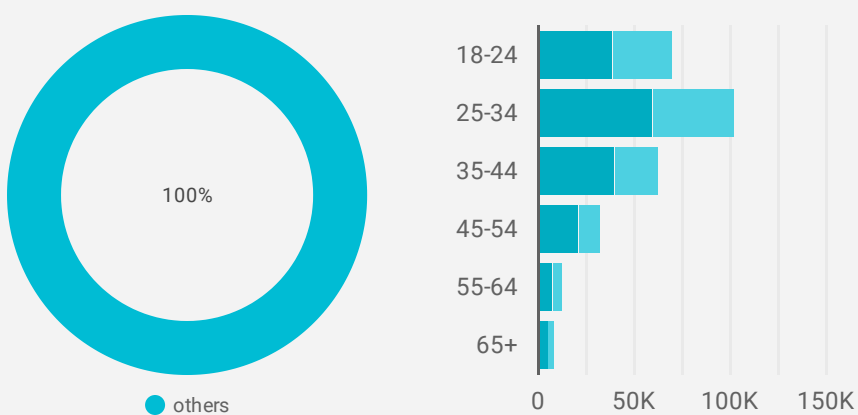


### Which channels are driving engagement?

Goal: Engaged Users



### Engagement by Age & Gender



	Country	Sessions ▾	Pageviews
1.	United States	44,609	
2.	India	6,114	
3.	United Kingdom	4,467	
4.	Canada	4,427	
5.	France	1,657	
6.	Taiwan	1,585	
7.	Japan	1,488	
8.	Indonesia	1,444	
9.	South Korea	1,338	
...	Spain	1,295	
...	Germany	1,291	
...	Netherlands	1,204	
...	Singapore	836	
...	Australia	783	
...	Ireland	760	
...	Brazil	742	
...	Mexico	661	
...	Italy	648	
...	Colombia	562	
...	Poland	529	