



Super Store Sales Dashboard

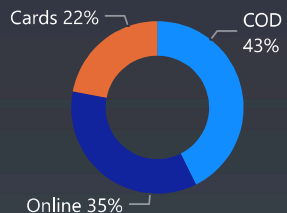
Central

East

South

West

Sales by Payment Mode



Sales

2M

Profit

175K

Quantity

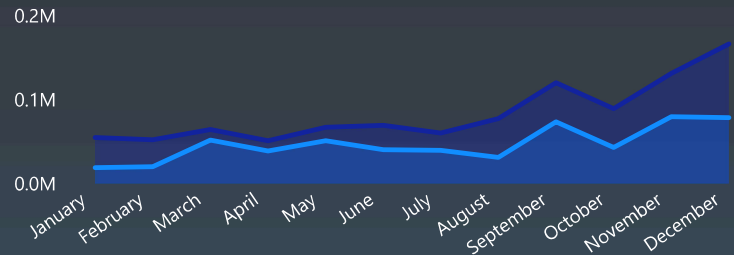
22K

Est. Delivery


4

Monthly Sales YoY

Year ● 2019 ● 2020



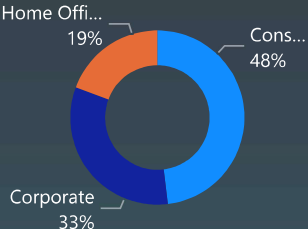
Sales by Ship Mode



Profit and Sales in States

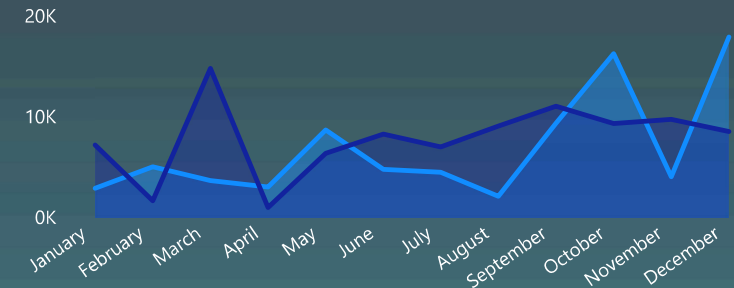


Sales by Segment

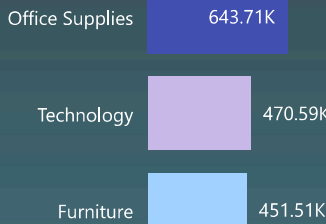


Monthly Profit YoY


Year ● 2019 ● 2020



Sales by Category



Sales by Sub-Category



Sales by Region

