

OCTOBER 19TH, 2019

Tracing Epidemic Outbreaks on Twitter

Social Network Analysis for Doctors without Borders

Kateřina Lesch



Contents

1 Aim of the Project

2 Methodology

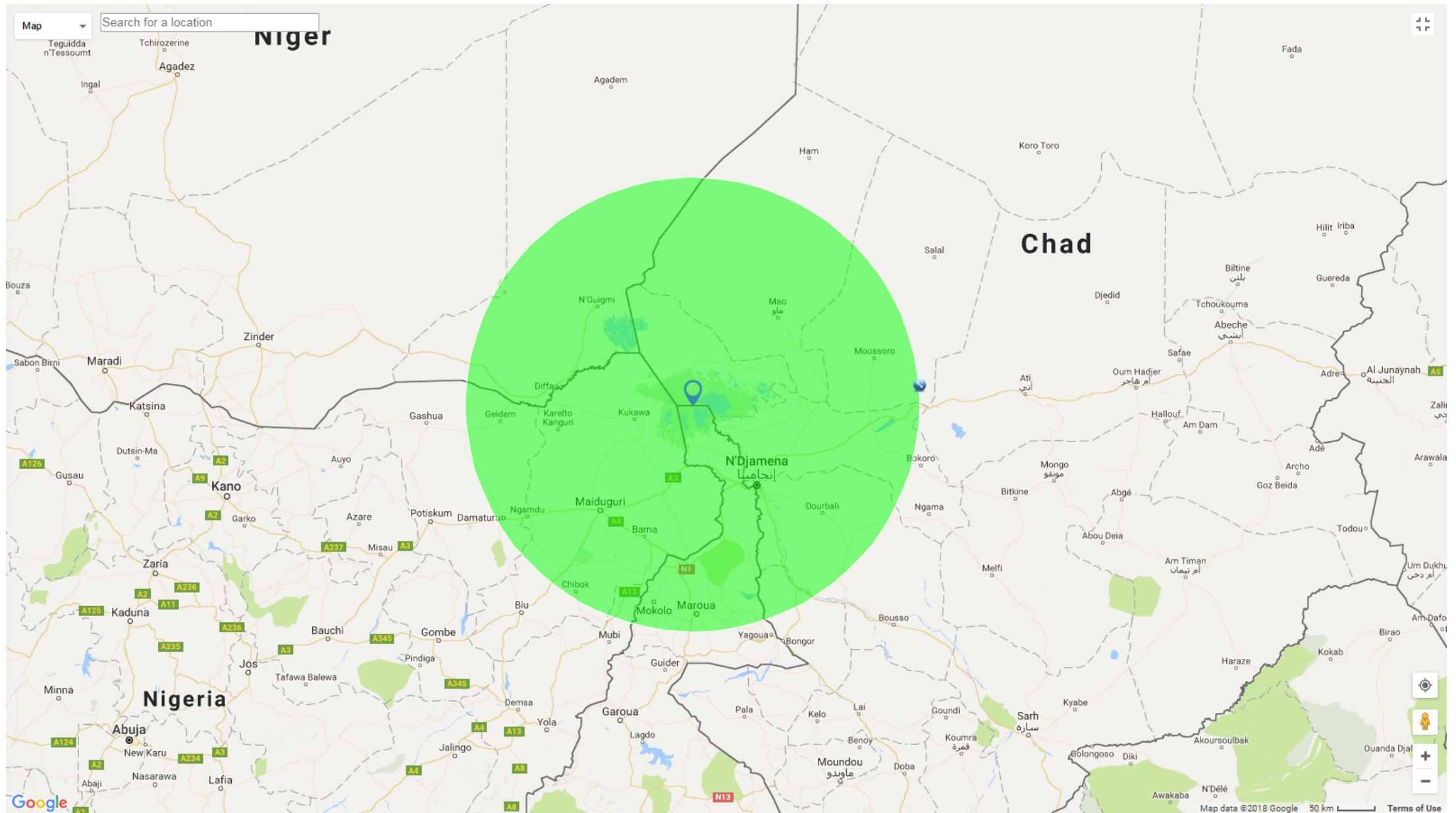
3 Data Processing

4 Demo



Aim of the project:
monitoring disease
outbreaks and
epidemic spreading
with Twitter data

credits: Jan Böhm



Regional cholera outbreak threat in west Africa as cases increase eight-fold in Lake Chad basin



There are an estimated 1.3 - 4 million cases of cholera worldwide each year
BULAWAYO/REUTERS



More than 500 people have died from cholera in the Lake Chad region since the start of the year, representing the worst outbreak to hit the area in four years, the UN said on Wednesday.



Dozens dead in Lake Chad cholera outbreaks

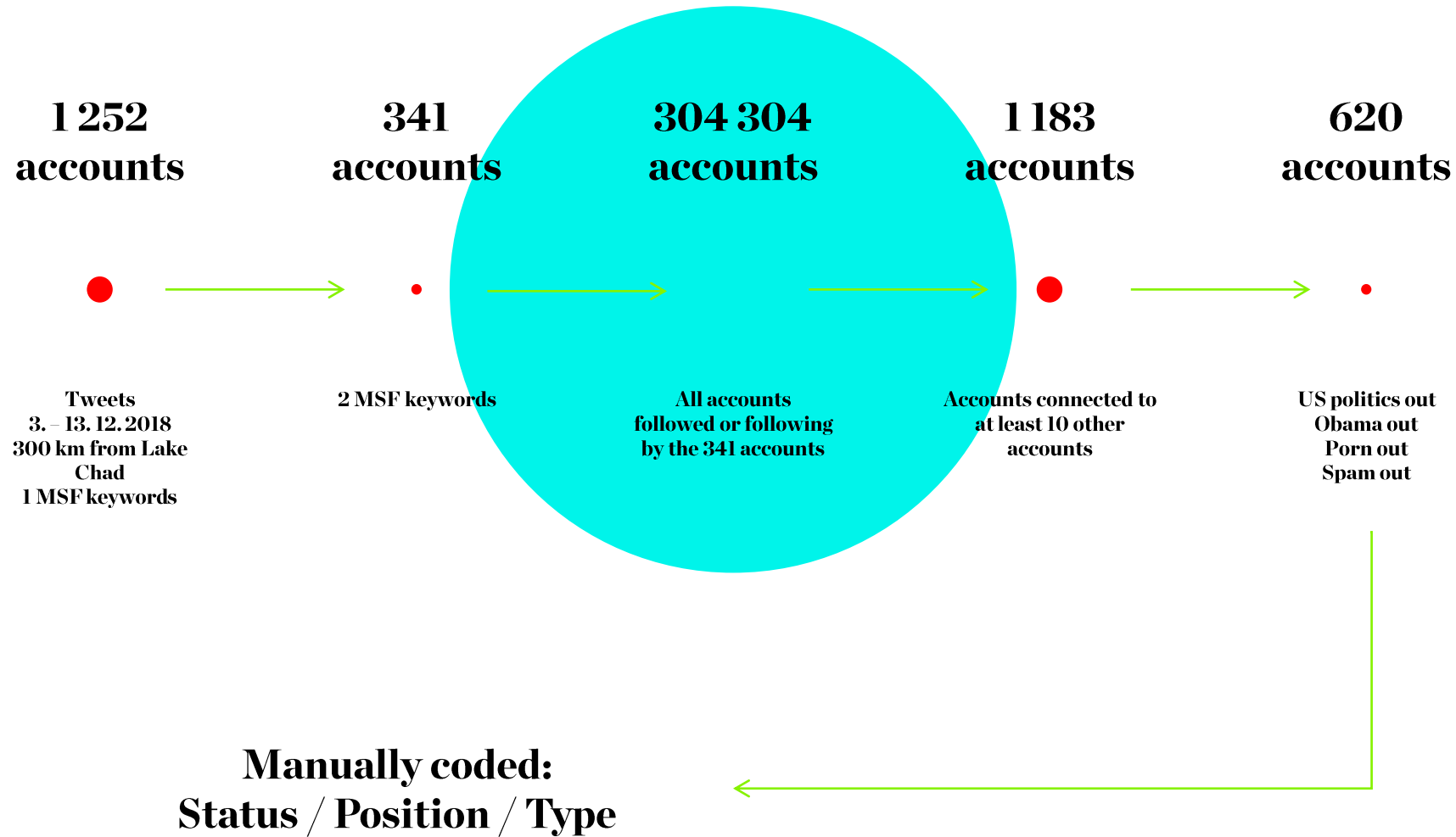


Lake Chad, photo by CAJ News Africa, Chad Bureau

from **EMEKA OKONKWO** in Abuja, Nigeria

ABUJA, (CAJ News) – AN outbreak of cholera has claimed the lives of at least 39 people in the Lake Chad Basin since the beginning of 2019.

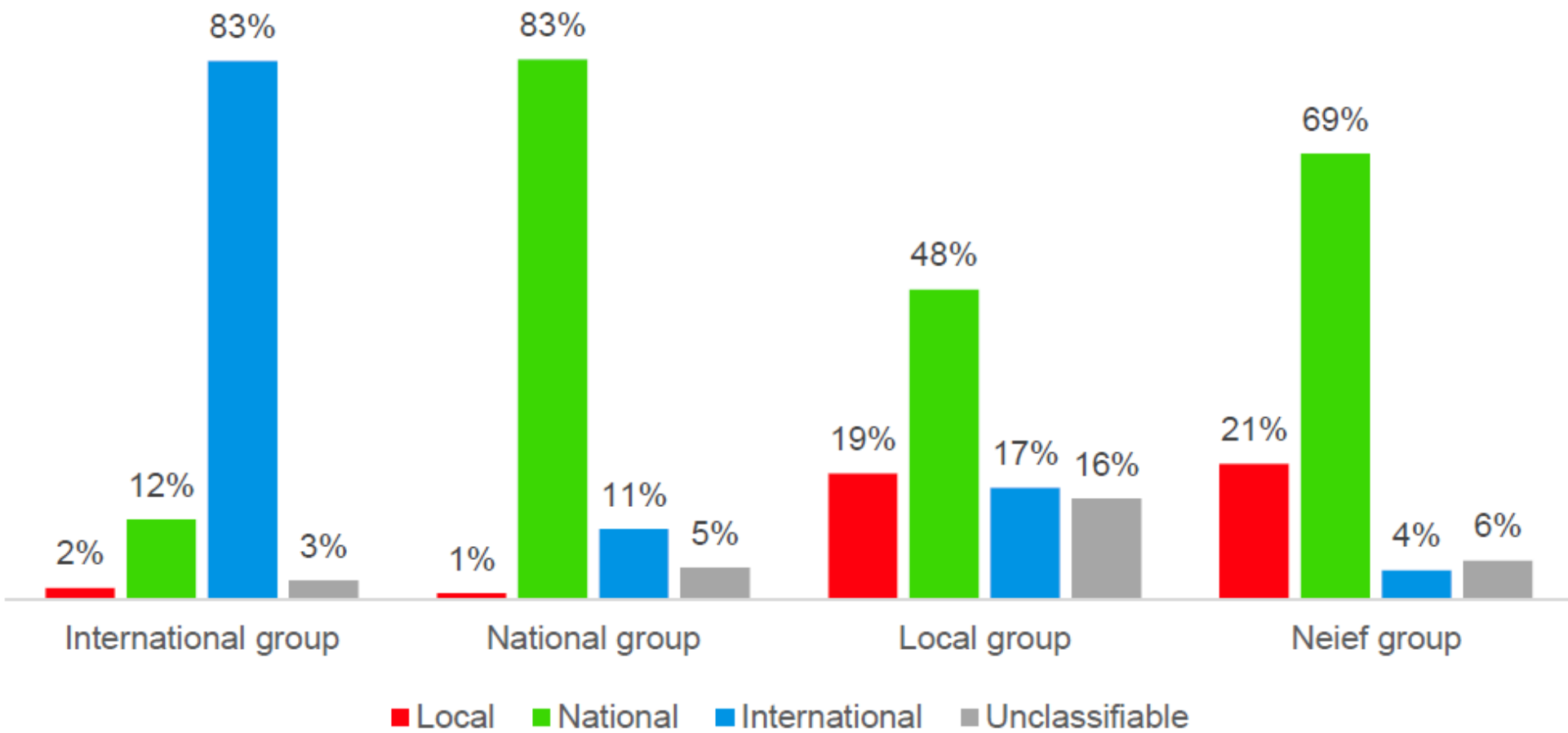
Methodology

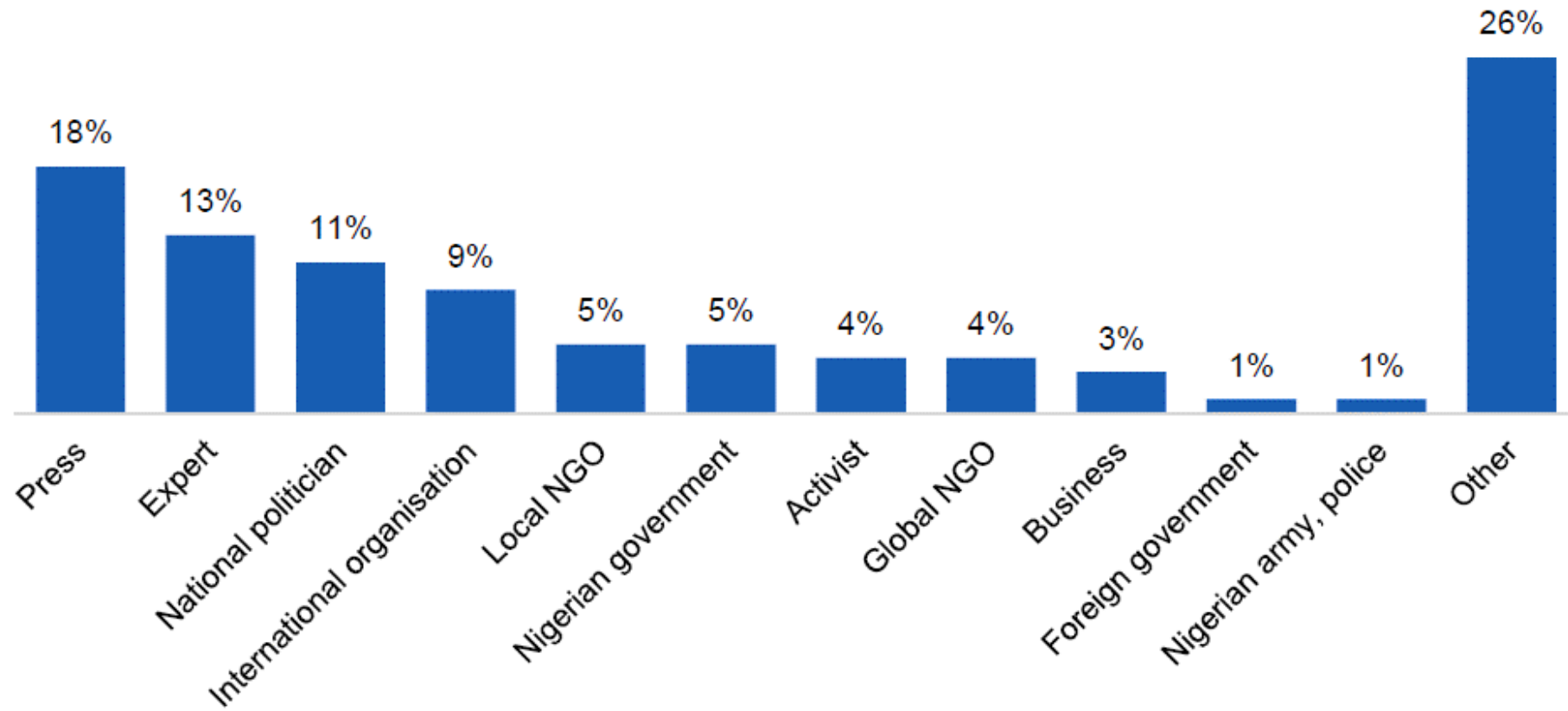


List of keywords

English	French	Arabic	English	French	Arabic
Access	accès	وصول	Insurgency	insurrection	تمرد
Aerial	aérien	جوي	Killed	mort	قتل
Aid	aide humanitaire	إغاثة	Lake Chad	lac Tchad	بحيرة تشاد
Aid worker	travailleur humanitaire	عامل إغاثة	Malaria	Palud	مالاريا
Army	armée	جيش		Malnutrition	سوء التغذية
Assistance	assistance	مساعدة	Mama Nur		
Attack	attaque	هجوم	Medical	médical	طبي
Barnawi		برناوي	Military	militaire	عسكري
Boko		بوكو	Negotiations	négociations	مفاوضات
Boko Haram		بوكو حرام	Nigeriacrisis	Nigeriacrisis	الأزمة النيجيرية
Bomb	bombe	قنبلة/قنبلة		Nutrition	تغذية
Bombardment	bombardement	التصف	Outbreak	épidémie	وباء
Chibok	chibok	شيبوك	Refugees	réfugiés	لاجئين
	enfants	أطفال		sexuel	جنسي
Cholera		كوليرا	Shekau	shekau	شيكاو
Conduct of war	conduite de la guerre	معايير الحرب	Soldier	soldat	جندي
Conflict	conflit	نزاع	Starving	affamé	تجويع أو تضور جوعاً
Crisis	crise	أزمة	Suicide Bomb	attentat suicide	تفجير انتحاري
Delivery	livraison	ولادة	Terrorism	terrorisme	إرهاب
Displaced	déplacés	نازح	Vaccines	vaccins	لقاحات
Displacement	déplacement	نزوح	Violence	violences	عنف
Doctors	médecins	أطباء	War	guerre	حرب
Emergency	urgence	طارئ	Water	eau	ماء
Explosion		إلتجار	Terrosim		إرهاب
Food	alimentation	غذاء	National Politics	politique nationale	السياسات الوطنية
Haram	haram	حرام	Military actions	actions militaires	عمليات عسكرية
Health	santé	صحة	Kidnappings	kidnapping	اختطاف
Hep E	Hep E	التهاب الكبد E	Famine		مجاعة
Hepatitis E	hépatite E	التهاب الكبد E	Developmend	développement	تنمية
Humanitarian	humanitaire	إنساني	Armed Forces	forcées armées	القوات المسلحة
Hungry	faim	جائع	National Police	police nationale	الشرطة الوطنية أو الشرطة المحلية
Hygiene	hygiène	الصحة العامة		Kamikazes	كاميكازي
IDP's	PDI	نازحون		Attentat	التهك
Injured	blessés	مصاب			

credits: Matouš Pilnáček





Twitter API



Two ways to obtain tweets from Twitter

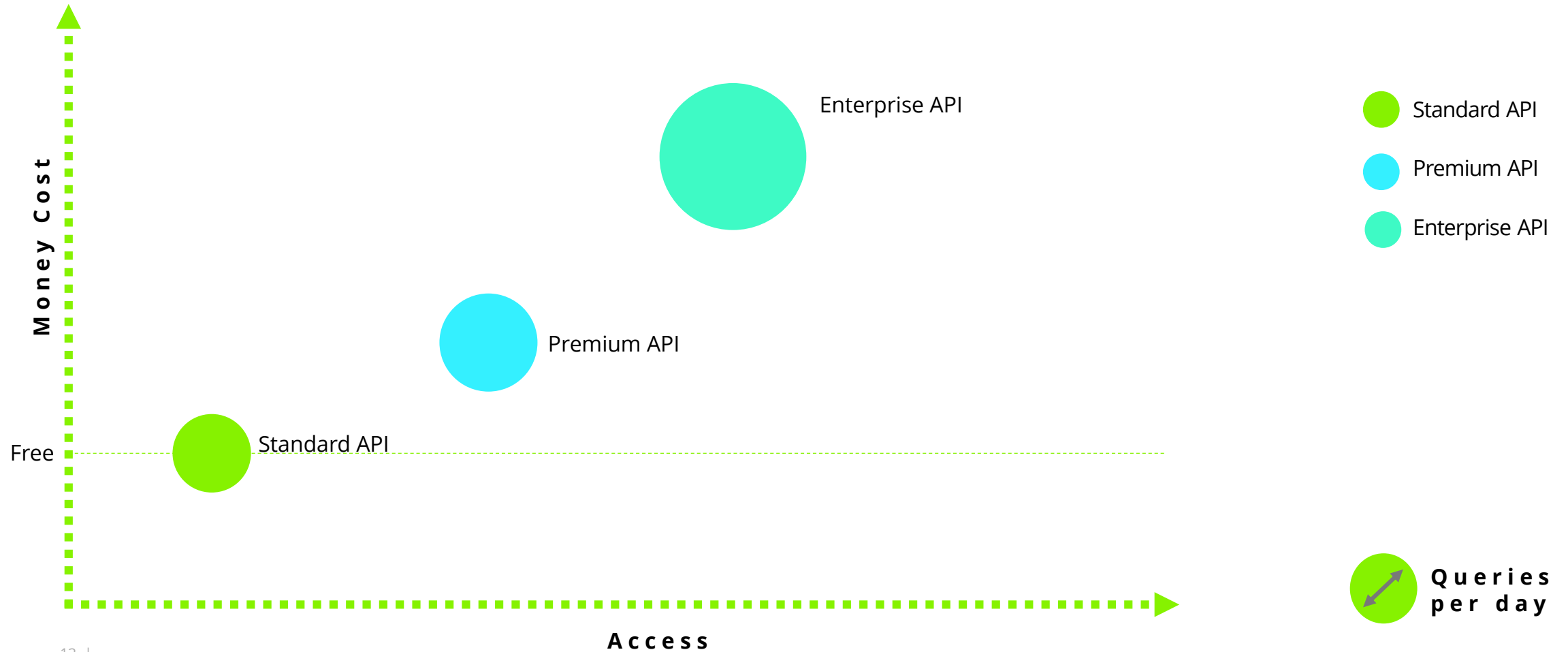
Twitter API with the usage of Twitter Developer's
account

Legal

Scraping the Twitter data with creating query
by building URL

Illegal

Twitter API accounts



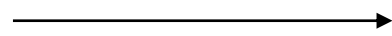
Twitter API accounts

Enterprise API

??? Tweets per request

Twitter does not provide price for enterprise accounts. This data are available if requested

Solution



Download tweets from on-going streaming
(max **2000** accounts
500 keywords)

Tools for Twitter monitoring



```
graph LR; A[Tools for Twitter monitoring] --> B[Twitter API  
PROVIDES ACCESS TO TWITTER]; A --> C[Python  
DOWNLOADS TWEETS AND MAKES  
PREPROCESSING]; A --> D[Relativity  
CREATES SEARCH INDEXES AND  
LOOKUPS THE KEY TERMS]; A --> E[Brainspace  
VISUALIZATION AND SEMANTIC  
ANALYSIS];
```

Twitter API

PROVIDES ACCESS TO TWITTER

Python

**DOWNLOADS TWEETS AND MAKES
PREPROCESSING**

Relativity

**CREATES SEARCH INDEXES AND
LOOKUPS THE KEY TERMS**

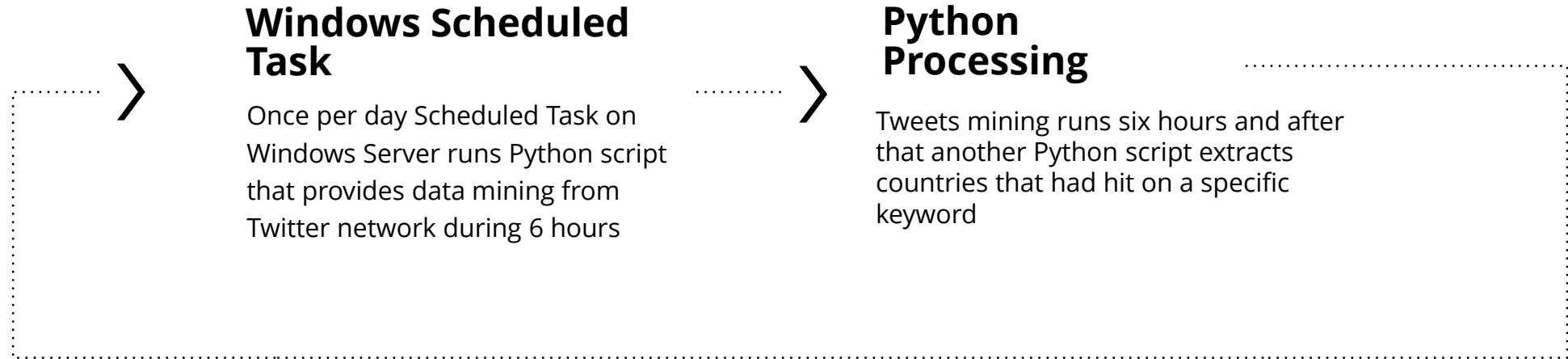
Brainspace

**VISUALIZATION AND SEMANTIC
ANALYSIS**



Data Processing

Process Set Up (First Solution)



**For the POC purposes
this process ran
approximately 4 days**

Twitter API and Python input (First Solution)

Predefined Data

We were asked to download tweets with respect to the list of keywords that was previously given

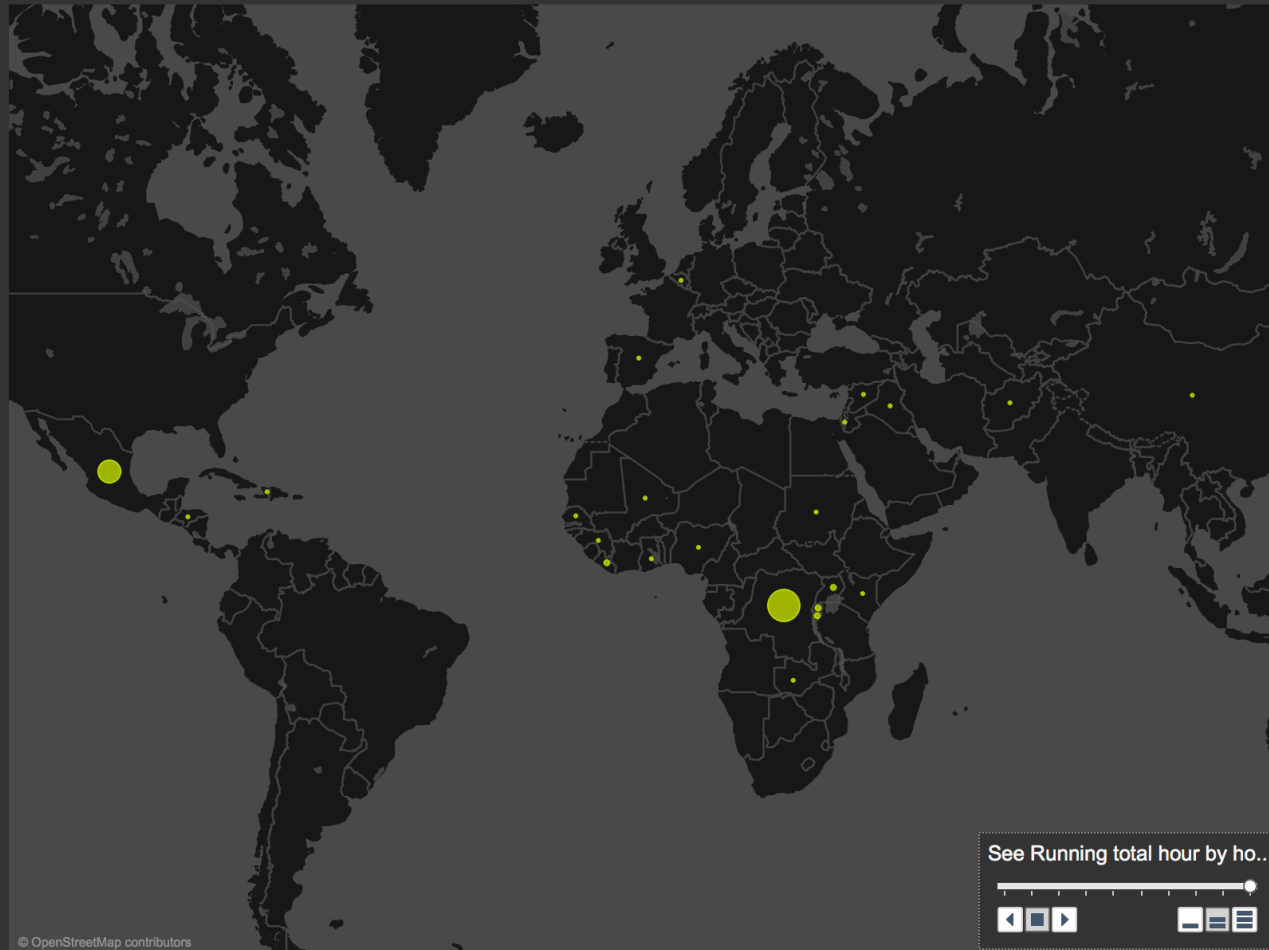
Modified Data

Keywords were filtered due to high noise. Filtering reduced amount of False Positive documents

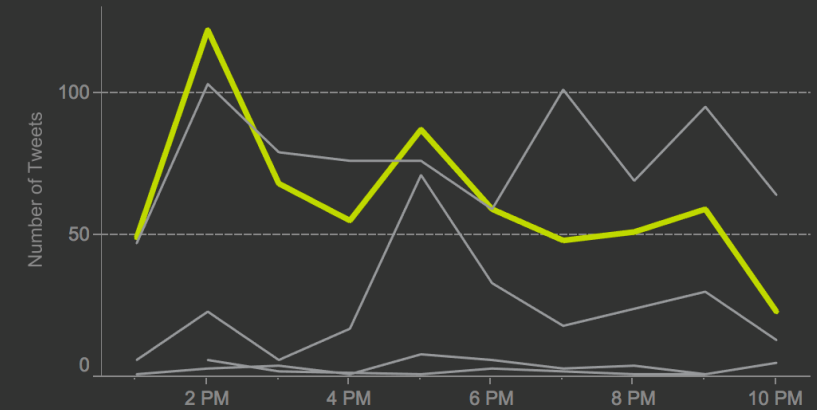
Choose: Disease

Ebola

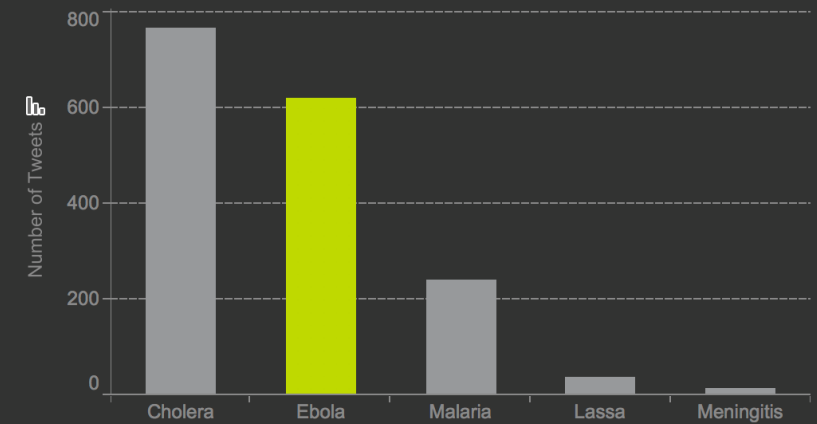
Running total of tweets about **Ebola** | October 22, 2018 10 PM



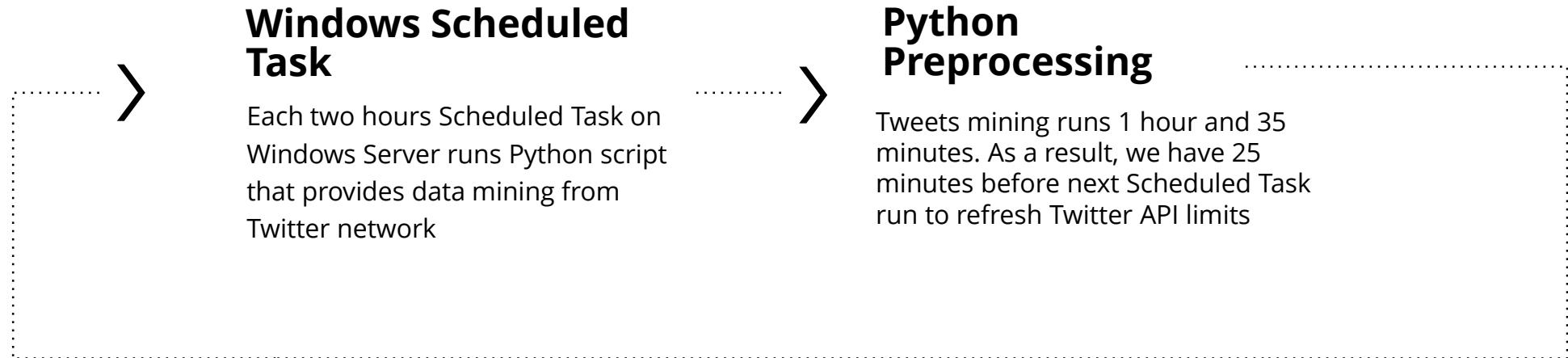
Tweets for **Ebola** in time



Total count of tweets for **Ebola** and Others



Process Set Up (Second Solution)



**For the POC purposes
this process ran
approximately 10 days**

Twitter API and Python input (Second Solution)

Predefined Data

Tweets were downloaded with respect to the list of users that was previously given

Modified Data

Twitter API can filter tweets on the basis of User IDs. Thus we had to find all the User IDs according to the list of Usernames

Data Processing

GIVEN DATA

USERNAME

MODIFIED DATA

USER ID



M B u h a r i

Prof O s i n b a j o

N G R P r e s i d e n t

O m o j u w a

⋮

2 9 3 6 7 1 4 8 4 8

2 9 1 4 4 4 2 8 7 3

2 9 6 4 9 5 0 3 1 3

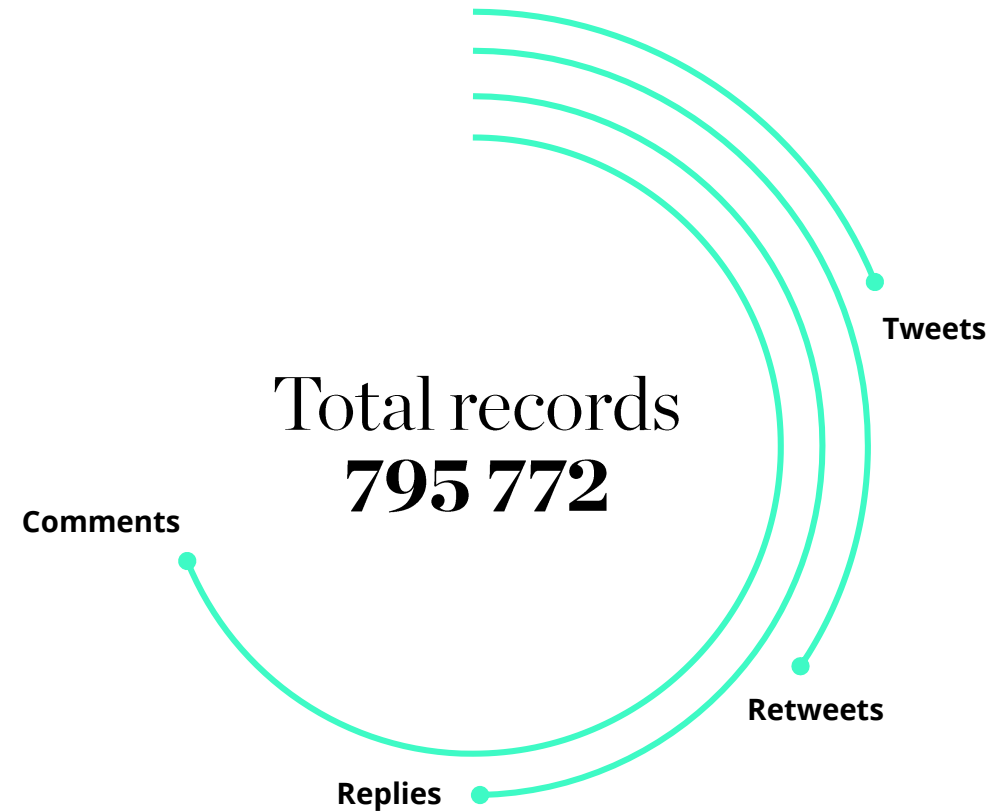
1 1 5 6 2 8 2 2 4

⋮

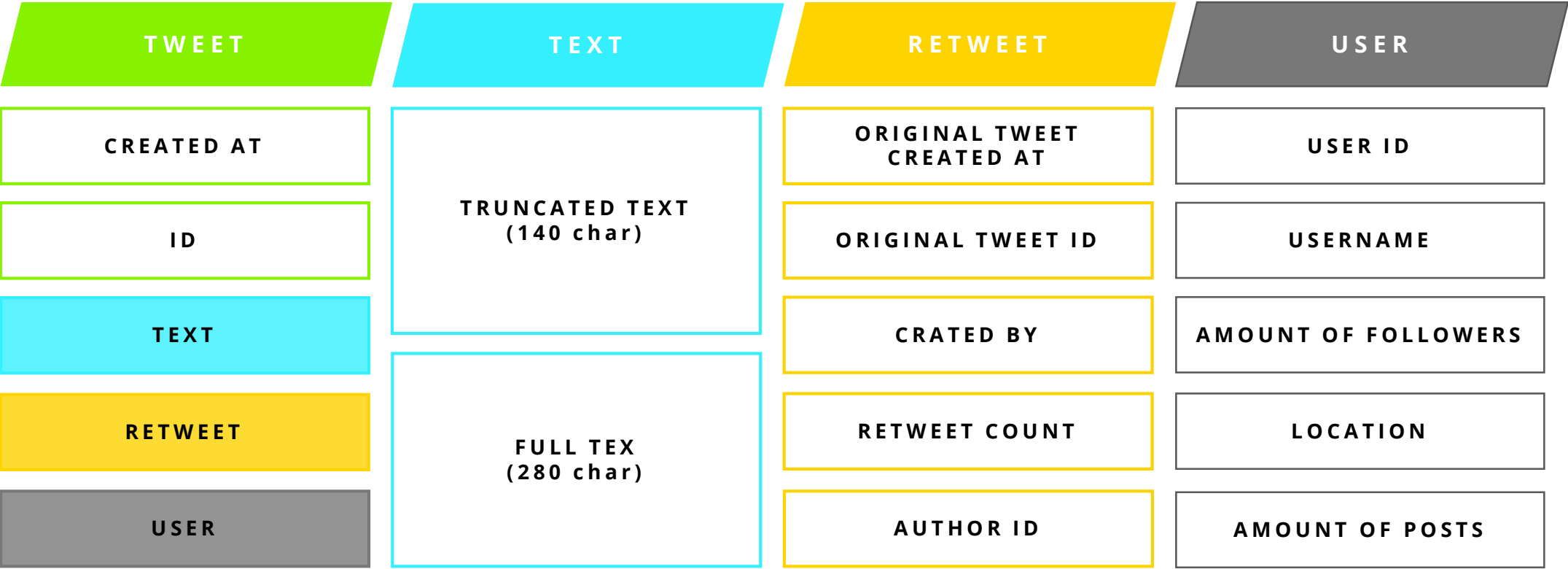
Collected Data

After approximately 10 days of data collection we obtained

- Tweets
- Retweets
- Comments
- Replies



Tweet Structure



Relativity and Brainspace Tandem

Search efficiency

Analytics

Visualization



Relativity is a forensic tool for reviewing legal documents. However, we decided to use it for MSF task purposes

DtSearch index that allows to make fast and efficient key words filtering

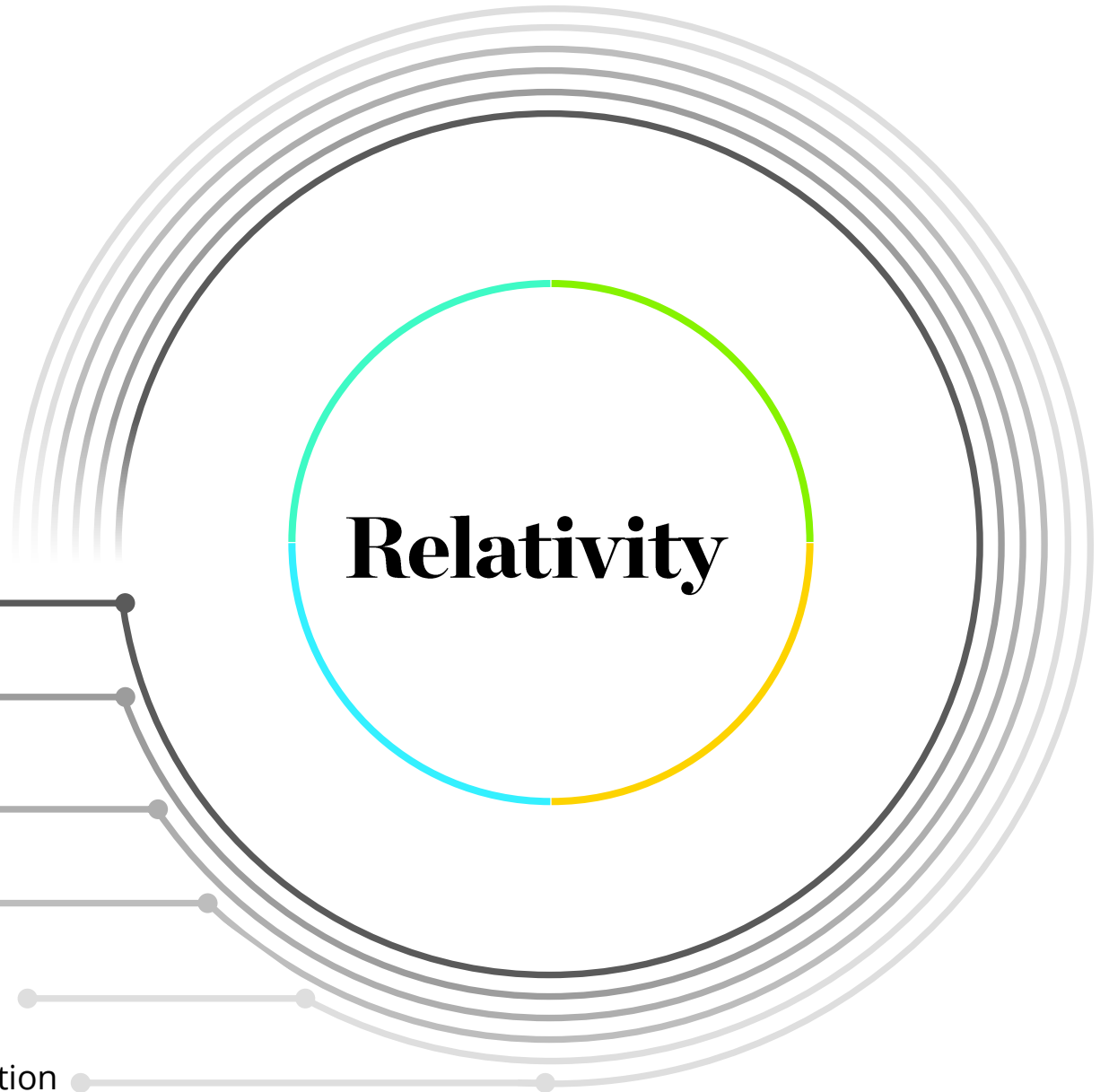
User Interface that displays all needed metadata

Possibility to set up personal view

Create saved searches with many possible conditions

Connection to Brainspace

Visualization





Brainspace™

Brainspace is a forensic tool for processing legal documents. Main difference between Relativity and Brainspace is that Brainspace uses AI algorithms to perform dependencies between text and documents

Context understanding and identification of similar documents

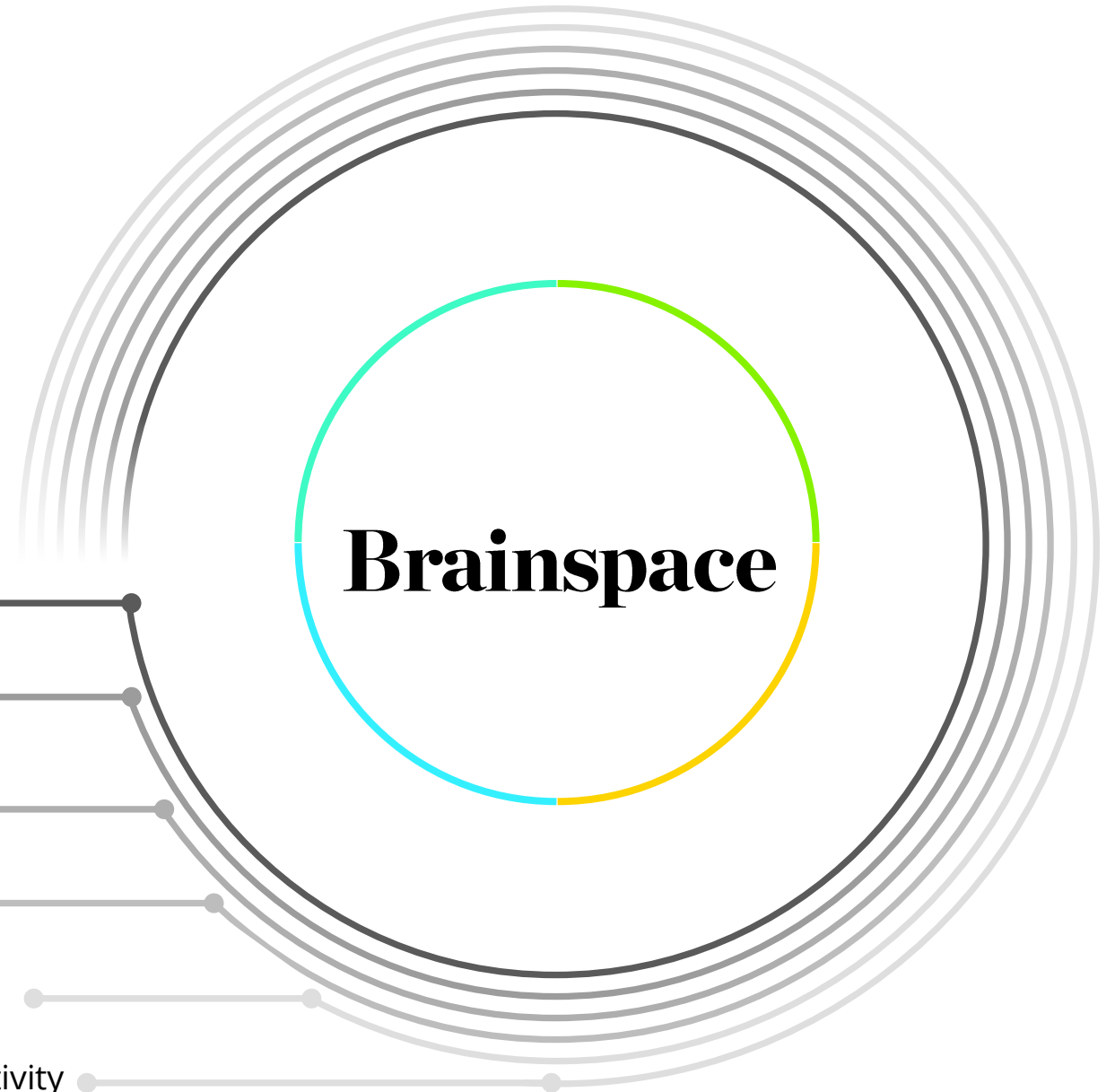
Advanced searches based on context

Anomalies detection

Relevancy distribution for text documents

Visualization

Connection to Relativity



Discussion?

Lets have a look
at demo



Thank you.

**Kateřina Lesch
(Veselovská)**

katerina.lesch@gmail.com



Twitter API accounts

Standard API

100 Tweets per request
15 Requests (max) per 15 minutes
450 Tweets per 15 minutes window
(Tweets from last 7 days)

Premium API

500 Tweets per request
(Full history) →

	Total Requests PER MONTH ?	Month-to-month PRICE PER MONTH ?
Paid		
	Up to 100	\$99.00
	Up to 250	\$224.00
	Up to 500	\$399.00
	Up to 1000	\$774.00
	Up to 2,500	\$1,899.00