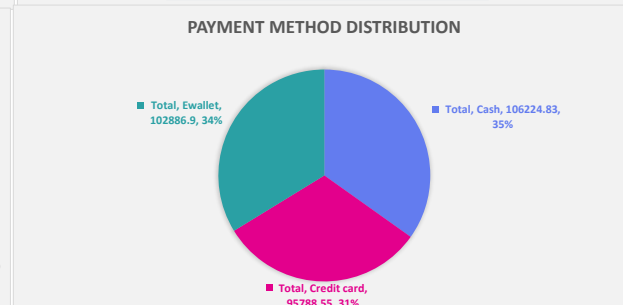
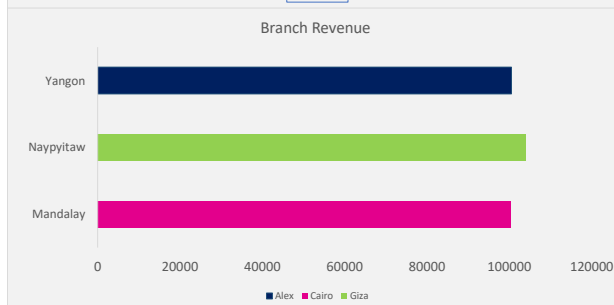
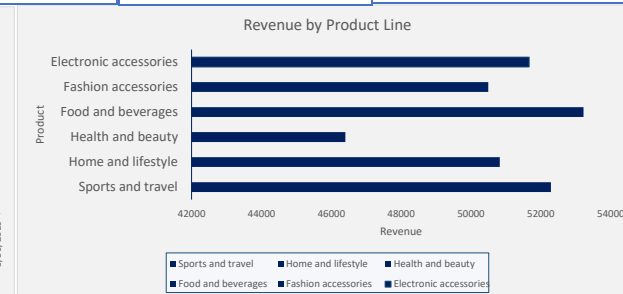
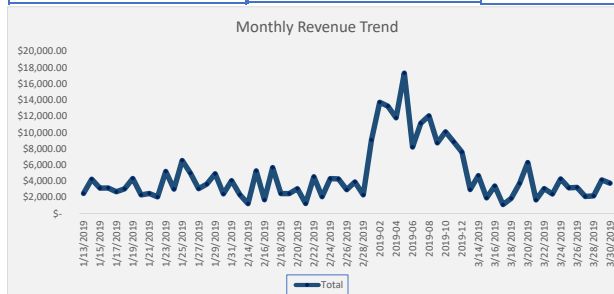


## Supermarket Sales Dashboard

Total Revenue	Total Orders	Avg Order Value	Total Sales
<b>\$304900.28</b>	<b>990</b>	<b>\$307.98</b>	<b>\$320,145.29</b>

Branch	Product line	Payment	Gender	Month
Alex	Electronic accessories	Cash	Female	2/18/2019
	Fashion accessories			2/19/2019
Cairo	Food and beverages	Credit card	Male	2/20/2019
	Health and beauty			2/21/2019
Giza	Home and lifestyle	Ewallet		2/22/2019
	Sports and travel			2/23/2019
				2/24/2019
				2/25/2019
				2/26/2019
				2/27/2019



### Key Insights:

- \*Food and Beverages generate the highest revenue
- \*Naypyitav branch leads in total sales performance
- \*Digital payments(E-wallet & Credit Card)make up 65% of all transactions